COMPACT EXCAVATORS











A LOT ON YOUR PLATE?

DIG IN

With tight lot lines and tighter deadlines, you need to get more out of your "mini." G-Series Compacts deliver big productivity and versatility within a small footprint.



Save your tail

Reduced-tail-swing design makes G-Series machines extra-maneuverable and plenty productive in places with tight spaces.

Dig and go

G-Series Compacts transport easily between jobsites, making them perfect for "dig-and-go" jobs.

All the comfort you need — and then some

With large entryways and virtually unrestricted sightlines, the G-Series' spacious operator stations deliver all the comfort, convenience, and visibility operators need to bring out their best.

Maneuverable muscle

17G's variable-width undercarriage and foldable blade can be hydraulically retracted to navigate narrow pathways and tight quarters, then easily repositioned for solid stability, to work where handwork used to be required.







PUT IT TO WORK

OUR 30G DELIVERS.

Neither too big nor too small for many of our customers' needs, the 30G is well armed to handle a wide range of underground, building, landscaping, and site-development tasks. And it's the perfect addition to most rental fleets.

Just right

Filling the gap between the 26G and 35G, the 30G delivers impressive bucket force, arm force, breakout force, and lift capacity, to power through tough digging conditions.

Go with the flow

More net horsepower allows the 30G to drive a larger hydraulic pump, increasing productive flow. Higher-flow hydraulic pumps power larger attachments more efficiently.

Same proven features

The 30G boasts the productive features customers have come to expect of other G-Series machines, including a wear-compensating quick-coupler, a pattern changer, foldable pedals, and proportional auxiliary hydraulics plumbed to the end of the boom.

Maximum utilization

This capable mini can use many of the same buckets and attachments that customers who own other John Deere compact machines may already have in their fleets.





Comfortable workspace

These spacious operator stations have wide entryways, making entrance and exit easier than ever. Optional cab's front glass is expansive, for exceptional visibility.

Calm, cool, and collected

Automatic, high-velocity bi-level climate-control system with automotive-style adjustable louvers helps keep the glass clear and the operator comfortable.

More efficient operation

Swing boom and foldable travel pedals on the 26G and 30G are positioned to provide efficient operation while maximizing foot room.

Automatic travel speeds

Track speeds automatically slow to low whenever a heavier load is encountered, then return to high when the load normalizes. No pedal or operator activation is required for 26G or 30G high-speed travel.

Choose how you work

Go from backhoe- to excavator-style controls with a twist of your wrist. Control pattern selector valve is conveniently located in a compartment beneath the seat and includes a sight glass that displays the selected pattern.






AS TOUGH AS THEY COME

DISH IT OUT — AND TAKE IT.

Don't let their compact statures fool you. Like their larger G-Series siblings, the 17G, 26G, and 30G are exceptionally capable and durable.





Maintenance-free brakes

Wet-disc swing brake provides long-term maintenance-free performance.

Minimize leaks

O-ring face-seal hydraulic fittings virtually eliminate aggravating and costly leaks.

Backup plan

Self-priming diesel helps you get back up and running quickly should your excavator ever run out of fuel.

Protected motors and cylinders

Heavy-duty side shields deflect material and impacts, protecting propel motors and boom and blade cylinders.

Durable lines and hoses

Steel hydraulic lines are clamped securely. CORDURA® covering on rubber hoses provides extra durability.

Heavy-duty frames

Box-constructed X-frame and track frames provide a rock-solid and stable platform that resists material and dirt buildup.

No costly aftertreatment devices

High-torque fuel-efficient diesels meet EPA Final Tier 4/EU Stage IV emission standards without aftertreatment devices — reducing maintenance and expense.







WORK YOUR CONNECTIONS

THE RIGHT TOOL FOR THE JOB.

Standard equipped with backfill blade, mechanical quick-coupler, and auxiliary hydraulics, plus any of the many optional John Deere attachments available, G-Series Compact Excavators can make a sizable impact on your productivity. And your profitability.

Quick-change artist

Standard selector valve on the 26G and 30G allows the connection of two attachments at the same time. Supply/return oil can be diverted from one to the other by changing the valve position.

Augers

John Deere augers can be equipped with numerous sizes of rock, heavy-duty, standard, and tree/shrub bits.

Backfill blade

Backfill blade adds versatility, enabling these compact excavators to grade and fill. Provides extra stability with attachments or when working on uneven terrain, too.

Hydraulic hammers

Our hydraulic hammers are perfect for quarry or trench work and concrete removal. Use them to break rock, concrete flatwork, and walls; around rebar; or to a precut line.

Wide variety of buckets and attachments

Wedge-style coupler enables quick changes and accepts a wide variety of buckets and attachments, such as hammers, plate compactors, and augers.





Make the most of your investment

Already own some John Deere attachments? D-Series Excavator buckets, hammers, and augers also work on the 17G, 26G, and 30G, as well as other Deere machines.

DON'T SWEAT THE DETAILS

SPEND MORE TIME WORKING, LESS TIME MAINTAINING.

Support where and when you need it

Parts and service are available at over 1,400 John Deere dealers throughout North America.

Easy cooler core cleanout

Hinged door provides wide-open access to the side-by-side oil cooler and radiator. Cooler design resists trash buildup and allows easier core cleanout. Access is quick and convenient.

Common components

The 30G shares many common components — including the engine, fluids, filters, and operator's station (cab or canopy) — with the 35G, simplifying maintenance and repairs.





Auto-idle and auto shutdown

Auto-idle automatically reduces engine speed when hydraulics aren't in use. Auto shutdown further conserves precious fuel.

Optimize power and fuel economy

Power/economy modes optimize power for digging applications and significantly improve fuel efficiency.





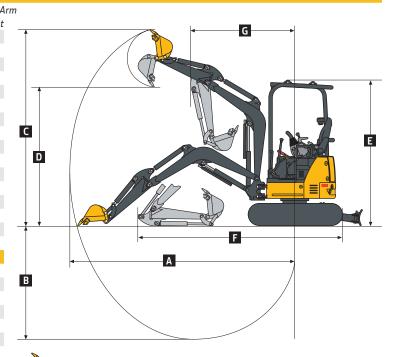
Engine	17G
Manufacturer and Model	Yanmar 3TNV74F
Non-Road Emission Standard	EPA Final Tier 4/EU Stage IV
Displacement	0.99 L (61 cu. in.)
Net Power (ISO 9249)	10.8 kW (14.5 hp) at 2,400 rpm
Powertrain	
Each track independently driven by hydrostatic axial-pistor	n motor connected to 2-stage planetary gear reduction box
Maximum Travel Speed	
Low	2.4 km/h (1.5 mph)
High	4.2 km/h (2.6 mph)
Swing Speed	9.4 rpm
Swing Brake	Spring applied, hydraulically released, automatic
Hydraulics	
Open center with 2 variable-displacement pumps, 1 fixed-g	ear pump, and 1 pilot pump
Pump Flow	
Piston	2 x 19.2 L/m (2 x 5.1 gpm)
Gear	10.98 L/m (2.9 gpm)
Auxiliary Flow	29.9 L/m (7.9 gpm)
Controls	Hydraulic pilot operated for boom, arm, bucket, swing, boom swing, blade, travel, and auxiliary functions
Electrical	
Alternator Rating	40 amp
Work Lights	1 mounted on boom
Undercarriage	
Planetary final drive; 2-speed axial-piston propel motors	
Tracks, Rubber	230 mm (9 in.)
Ground Pressure with Rubber Track	26.6 kPa (3.9 psi)
Upperstructure	
Independent Swing Boom	
Left	70 deg.
Right	50 deg.
Counterweight, Standard	120 kg (265 lb.)
Rear Overhang	40 mm (2 in.)
Serviceability	
Refill Capacities	
Fuel Tank	20.06 L (5.3 gal.)
Cooling System	2.7 L (2.9 qt.)
Engine Oil with Filter	3.10 L (3.3 qt.)
Hydraulic Tank	14.01 L (3.7 gal.)
Operating Weight	
With 0.93-m (3 ft. 1 in.) Standard Arm, Standard	1720 kg (3,790 lb.)

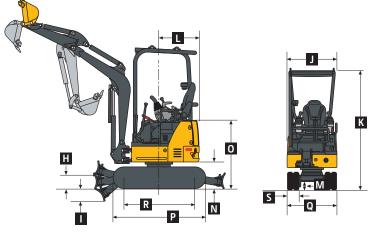
Counterweight, Rubber Track, Full Fuel Tank, and

79-kg (175 lb.) Operator



Operating Dimensions	17G
	0.93-m (3 ft. 1 in.) Standard A
	and Standard Counterweight
A Maximum Digging Reach	3.81 m (12 ft. 6 in.)
B Maximum Digging Depth	2.19 m (7 ft. 2 in.)
C Maximum Cutting Height	3.54 m (11 ft. 7 in.)
D Maximum Dumping Height	2.51 m (8 ft. 3 in.)
E Transport Height	2.38 m (7 ft. 10 in.)
F Overall Length (blade in front)	3.50 m (11 ft. 6 in.)
G Minimum Swing Radius	1.53 m (5 ft. 0 in.)
H Blade Bottom Highest Position	0.29 m (11 in.)
I Blade Bottom Lowest Position	0.23 m (9 in.)
Boom-Swing Pivot-Offset Distance	0.11 m (4 in.)
Offset Distance	
Left	0.36 m (14 in.)
Right	0.56 m (22 in.)
Digging Force	
Bucket	16.0 kN (3,597 lb.)
Arm	8.6 kN (1,933 lb.)
Machine Dimensions	
Blade	
Width	
Minimum	0.98 m (3 ft. 3 in.)
Maximum	1.28 m (4 ft. 2 in.)
Height	260 mm (10.2 in.)
J Upperstructure Width	0.99 m (3 ft. 3 in.)
K Overall Height	2.38 m (7 ft. 10 in.)
L Rear-End Swing Radius	0.68 m (2 ft. 3 in.)
M Minimum Ground Clearance	0.165 m (6 in.)
N Counterweight Height	0.45 m (18 in.)
O Engine Cover Height	1.15 m (3 ft. 9 in.)
P Undercarriage Length	1.57 m (5 ft. 2 in.)
Q Undercarriage Width	
Minimum	0.98 m (3 ft. 3 in.)
Maximum	1.28 m (4 ft. 2 in.)
R Sprocket Center to Idler Center	1.21 m (4 ft. 0 in.)
S Track Shoe Width	0.23 m (9 in.)





Lift Capacities

0.93-m (3 ft. 1 in.) Standard Arm, Standard
Counterweight, and Rubber Track
Ground Level at 3.0-m (10 ft.) Radius

471 kg (1,015 lb.)

Over Side

217 kg (470 lb.)

*Blade down (limited by hydraulics).





Swing Brake Hydraulics Open center with 2 variable-displacement pumps, 1 fixed gear pump, and 1 pilot pump Pump Flow Piston 2 x 36.0 L/m [2 x 79 gpm) Gear 16.28 L/m (4.3 gpm) Auxiliary Flow 46.18 L/m (12.2 gpm) Controls Hydraulic pilot operated for boom, arm, bucket, swing, boom swing, blade, travel, and auxiliary functions Electrical Alternator Rating 40 amp Work Lights 2 halogen, 1 mounted on operator station, and 1 mounted on boom Undercarriage 2-speed axial-piston propel motors Tracks, Rubber 300 mm (12 in.) Ground Pressure with 117-m [3 ft. 10 in.) Standard Arm, Standard Counterweight, and Rubber Track Canopy 25.0 kPa (3.6 psi) Cab 25.9 kPa (3.8 psi) Upperstructure Left 70 deg. 70 deg. Right 60 deg. 60 deg. 70 deg. Right 61 and 208-kg (459 lb.) Standard Counterweight 70 deg. Right 62 deg. 60 deg. 60 deg. Everviceability Refill Capacities Fuel Tank 34.07 L (9.0 gal.) Cooling System 312 L (3.3 qt.) Engine Oil with Filter 369 (3.39 st.) Hydraulic Tank 238 L (3.3 qt.) Engine Oil with Filter 369 (3.39 st.)	Engine	26G					
Displacement	Manufacturer and Model	Yanmar 3TNV80F					
Net Power (ISO 9249) Power (ISO 9249) Power (ISO 9249) Reach track independently driven by hydrostatic axial-piston motor connected to 2-stage planetary gear reduction box Maximum Tirovel Speed Low 2.9 km/h (1.8 mph) High 4.5 km/h (2.8 mph) Swing Speed 9.1 pm Swing Brake 5.7 pm; applied, hydraulically released, automatic	Non-Road Emission Standard	EPA Final Tier 4/EU Stage IV					
Cach track independently driven by hydrostatic axial-piston motor connected to 2-stage planetary gear reduction box Maximum Travel Speed	Displacement	1.267 L (77 cu. in.)					
Each track independently driven by hydrostatic axial-piston motor connected to 2-stage planetary gear reduction box Maximum Travel Speed Low 2.9 km/h (1.8 mph) High 4.5 km/h (2.8 mph) Swing Speed 917 m Swing Brake 5pring applied, hydraulically released, automatic Hydraulics Open center with 2 variable-displacement pumps, 1 fixed gear pump, and 1 pilot pump Pump Flow Piston 2 x 36.0 L/m (2 x 79 gpm) Gear 16.28 L/m (4.3 gpm) Auxiliary Flow 46.18 L/m (12.2 gpm) Controls 46.18 L/m (12.2 gpm) Auxiliary Flow 46.18 L/m (12.2 gpm) Auxiliary Flow 40 amp Work Lights 2 hadgen, 1 mounted on operator station, and 1 mounted on boom Undercarriage 2-speed axial-piston propel motors Tracks, Rubber Ground Pressure with 117-m [3 ft. 10 in.] Standard Arm, Standard Counterweight, and Rubber Track Ganopy 25.0 kPa [3.6 psi) Cab 25.9 kPa [3.8 psi] Upperstructure Left 70 deg. 60 deg. 70 deg. 70 deg. 80 de	Net Power (ISO 9249)	er (ISO 9249) 14.9 kW (20.0 hp) at 2,500 rpm					
Maximum Tavel Speed 2.9 km/h (1.8 mph) High 4.5 km/h (2.8 mph) Swing Speed 91 rpm Swing Brake Spring applied, hydraulically released, automatic Hydraulics Pumpe Flow Piston 2 x 36.0 L/m (2 x 79 gpm) Gear 16.28 L/m (4.3 gpm) Auxiliary Flow 46.18 L/m (12.2 gpm) Controls Hydraulic pilot operated for boom, arm, bucket, swing, boom swing, blade, travel, and auxiliary functions electrical Mork Lights 2 halogen, 1 mounted on operator station, and 1 mourted on boom Mork Rother 3 balogen, 1 mounted on operator station, and 1 mounted on boom Tracks, Rubber 300 mm (12 in.) Ground Pressure with 1.17-m (3 ft. 10 in.) Standard Arm, Standard Counterweight, and Rubber Track 3 50 kPa (3.8 psi) Canopy 2 50 kPa (3.8 psi) Operatucture Conopy and 241-kg (531 lb.) Standard Counterweight 2 do and 208-kg (459 lb.) Standard Counterweight Lieft 70 deg. 70 deg. Right 6 deg. 60 deg. Serviceability 70 deg. 70 deg. Erel Tank 3 4.07 L (9.0 gsl.) 60 deg.	Powertrain						
Low	Each track independently driven by hydrostatic axial-pistor	n motor connected to 2-stage planetary gear reductio	n box				
High 4.5 km/h (2.8 mph) Swing Spede 9.1 rpm Wing applied, hydraulically released, automatic Hydraulically released, automatic Open center with 2 variable-displacement pumps, 1 fixed gear pump, and 1 pilot pump Pump Flow Gear 16.28 L/m (4.3 ppm) Auxiliary Flow 46.18 L/m (12.2 gpm) Controls Hydraulic pilot operated for boom, arm, bucket, swing, boom swing, blade, travel, and auxiliary function Electrica Alternator Rating 40 amp Mork Lights 2 halogen, 1 mounted on operator station, and 1 mounted on boom Undercarriage 2-speed axial-piston propel motors Tracks, Rubber 300 mm (12 in.) Ground Pressure with 117-m [3 ft. 10 in.] Standard Arm 25.0 kPa [3.6 psi] Cangoy Cangoy Cangoy Cangoy Cangoy Cangoy	Maximum Travel Speed						
Swing Speed 91 rpm Swing Brake Spring applied, hydraulically released, automatic Hydraulic Open center with 2 variable-displacement pumps, 1 fixed gear pump, and 1 pilot pump Pump Flow Fixton 2 x 36.0 L/m (2 x 79 gpm) Gear 16.28 L/m (8.3 gpm) 4.0 amp Auxiliary Flow 46.18 L/m (12.2 gpm) Controls Hydraulic pilot operated for boom, arm, bucket, swing, boom swing, blade, travel, and auxiliary function: Electrical Hydraulic pilot operated for boom, arm, bucket, swing, boom swing, blade, travel, and auxiliary function: Electrical 40 amp Morenator Rating 40 amp Work Lights 2 halogen, 1 mounted on operator station, and 1 mounted on boom Undercarriage 2 halogen, 1 mounted on operator station, and 1 mounted on boom Undercarriage 2 halogen, 1 mounted on operator station, and 1 mounted on boom Undercarriage 2 halogen, 1 mounted on operator station, and 1 mounted on boom Undercarriage 2 halogen, 1 mounted on operator station, and 1 mounted on boom Undercarriage 2 halogen, 1 mounted on operator station, and 1 mounted on boom Canopy 2 5.0 kPa (3.6 psi) 6 0 deg Canopy </td <td>Low</td> <td>2.9 km/h (1.8 mph)</td> <td></td>	Low	2.9 km/h (1.8 mph)					
Swring Brake Spring applied, hydraulically released, automatics Hydraulics Open center with 2 variable-displacement pumps, 1 fixed gear pump, and 1 pilot pump Pump Flow Piston 2 x 36.0 L/m (2 x 7.9 gpm) Gear 16.28 L/m (4.3 gpm) Auxiliary Flow 46.18 L/m (12.2 gpm) Controls Hydraulic pilot operated for boom, arm, bucket, swing, boom swing, blade, travel, and auxiliary function Electrical Alternator Rating 40 amp Work Lights 2 halogen, 1 mounted on operator station, and 1 mounted on boom Understrate Lyde axial- piston propel motors Tracks, Rubber 300 mm (12 in.) Ground Pressure with 117-m [3 ft. 10 in.] Standard Arm, Standard Arm, Standard Counterweight, and Rubber Track Cab 25.0 kPa (3.6 psi) Cab 25.0 kPa (3.6 psi) <t< td=""><td>High</td><td>4.5 km/h (2.8 mph)</td><td></td></t<>	High	4.5 km/h (2.8 mph)					
Hydraulics Open center with 2 variable-displacement pumps, 1 fixed gear pump, and 1 pilot pump Pilot pump Flow Piston 2 x 36.0 L/m (2 x 79 gpm) Gear 16.28 L/m (4.3 gpm) Auxiliary Flow 46.18 L/m (12.2 gpm) Controls Hydraulic pilot operated for boom, arm, bucket, swing, boom swing, blade, travel, and auxiliary functions Flettriator Retirator Rating 40 amp Work Lights 2 halogen, 1 mounted on operator station, and 1 mounted on boom Undercarriage 2-speed axial-piston propel motors Tracks, Rubber Ground Pressure with 117-m [3 ft. 10 in.] Standard Arm, Standard Counterweight, and Rubber Track Canopy 25.0 kPa (3.6 psi) Cab 25.9 kPa (3.8 psi) Upperstructure Independent Swing Boom w/ 117-m [3 ft. 10 in.] Standard Arm Arm, 25 yes ped axial-piston propel motors Fericability Refill Capacities Fuel Tank 3-6.07 L [3.0 gal.] Cooling System 31.2 L (3.3 qt.) Hydraulic Tank 28.8 L (3.3 qt.) Hydraulic Tank 28.8 L (3.3 qt.) Hydraulic Tank 28.8 L (3.3 qt.) Operating Weights With 117-m [3 ft. 10 in.] Standard Arm, Rubber Track, Standard Counterweight, Full Fuel Tank, and 79-kg (1751 lb.) Operator George (1870 lb.) Standard Arm, Rubber Track, Standard Counterweight, Full Fuel Tank, and 79-kg (1751 lb.) Operator Genopy 2620 kg (5,780 lb.)	Swing Speed	9.1 rpm					
Open center with 2 variable-displacement pumps, 1 fixed gear pump, and 1 pilot pump Pump Flow Piston 2 x 36.0 L/m (2 x 79 gpm) Gear 16.28 L/m (4.3 gpm) Auxiliary Flow 46.18 L/m (12.2 gpm) Controls 49 days all (2 gpm) Controls 40 amp Mork Lights 40 amp Work Lights 300 mm (12 in.) 2-speed axial-piston propel motors 300 mm (12 in.) Tracks, Rubber 300 mm (12 in.) Ground Pressure with 1.17-m (3 ft. 10 in.) Standard Arm, 55.0 kPa (3.6 psi) Canopy 25.0 kPa (3.6 psi) Cab 25.9 kPa (3.8 psi) Uperstructure Cooling young Journal of the port of the properties of the	Swing Brake	Spring applied, hydraulically released, automatic					
Pump Flow	Hydraulics						
Piston 2 x 36.0 L/m (2 x 7.9 gpm) Gear 16.28 L/m (4.3 gpm) Auxiliary Flow 46.18 L/m (1.2 gpm) Controls Hydraulic pilot operated for boom, arm, bucket, swing, boom swing, blade, travel, and auxiliary function. Electrical Albernator Ratting 40 amp Work Lights 2 halogen, 1 mounted on operator station, and 1 mounted on boom Undercarriage 2-speed axial-piston propel motors Tracks, Rubber 300 mm (12 in.) Ground Pressure with 1.17-m (3 ft. 10 in.) Standard Arm, \$25.0 kPa (3.6 psi) Standard Counterweight, and Rubber Track 25.9 kPa (3.8 psi) Capopy 25.9 kPa (3.8 psi) Cab 25.9 kPa (3.8 psi) Upperstructure 70 deg. Independent Swing Boom w/ 1.17-m (3 ft. 10 in.) Standard Arm Canopy and 241-kg (531 lb.) Standard Counterweight Cab and 208-kg (459 lb.) Standard Counterweight Left 70 deg. 60 deg. Serviceability 8erill Capacities 40 deg. Fuel Tank 34.07 L (9.0 gal.) Cooling System 312 L (3.3 qt.) Engine Oil with Filter 3.69 L (3.9 gt.) Hydraulic Tank	Open center with 2 variable-displacement pumps, 1 fixed go	ear pump, and 1 pilot pump					
Gear 16.28 L/m (4.3 gpm) Auxiliary Flow 46.18 L/m (12.2 gpm) Controls Hydraulic pilot operated for boom, arm, bucket, swing, boom swing, blade, travel, and auxiliary function. Electrical Alternator Rating 40 amp Work Lights 2 halogen, 1 mounted on operator station, and 1 mounted on boom Undercarriage 2-speed axial-piston propel motors Tracks, Rubber 300 mm (12 in.) Ground Pressure with 1,17-m (3 ft. 10 in.) Standard Arm, Standard Counterweight, and Rubber Track Canopy 250 kPa (3.6 psi) Cab 259 kPa (3.8 psi) Upperstructure Independent Swing Boom w/ 1,17-m (3 ft. 10 in.) Standard Arm Left 70 deg. 70 deg. 70 deg. Right 60 deg. 60 deg. Serviceability Refill Capacities Fuel Tank 34,07 L (9.0 gal.) Cooling System 312 L (3.3 qt.) Engine Oil with Filter 369 L (3.9 gt.) Hydraulic Tank 23.85 L (6.3 gal.) Operating Weights With 1,17-m (3 ft. 10 in.) Standard Arm, Rubber Track, Standard Counterweight, Full Fuel Tank, and 79-kg (1751 lb.) Operator Canopy 260 kg (5,780 lb.)	Pump Flow						
Auxiliary Flow 46.18 L/m (12.2 gpm) Controls Hydraulic pilot operated for boom, arm, bucket, swing, boom swing, blade, travel, and auxiliary functions fleetrical Alternator Rating 40 amp Work Lights 2 halogen, 1 mounted on operator station, and 1 mounted on boom Undercarriage 2-speed axial-piston propel motors Tracks, Rubber 300 mm (12 in.) Ground Pressure with 1,17-m (3 ft. 10 in.) Standard Arm, Standard Counterweight, and Rubber Track Canopy 25.0 kPa (3.6 psi) Cab 25.9 kPa (3.8 psi) Upperstructre Independent Swing Boom w/ 1,17-m (3 ft. 10 in.) Standard Arm 40 deg. 70 deg. 80 deg. Serviceability Refill Capacities Fuel Tank 34,07 L (9.0 gal.) Cooling System 312 L (3.3 qt.) Engine Oil with Filter 3.69 L (3.9 qt.) Hydraulic Tank 2500 kg (5,780 lb.) Standard Counterweight, Full Fuel Tank, and 79-kg (175 lb.) Operator Canopy 3600 kg (5,780 lb.)	Piston	2 x 36.0 L/m (2 x 7.9 gpm)					
Controls Hydraulic pilot operated for boom, arm, bucket, swing, boom swing, blade, travel, and auxiliary functions Electrical Alternator Rating 40 amp Work Lights 2 halogen, 1 mounted on operator station, and 1 mounted on boom Undercarriage 2-speed axial-piston propel motors Tracks, Rubber 300 mm (12 in.) Ground Pressure with 1.17-m (3 ft. 10 in.) Standard Arm, Standard Counterweight, and Rubber Track Canopy 25.0 kPa (3.6 psi) Cab 25.9 kPa (3.8 psi) Upperstructue Independent Swing Boom w/ 1.17-m (3 ft. 10 in.) Standard Arm Right 60 deg. 70 deg. Right 60 deg. 60 deg. Serviceability Refill Capacities Fuel Tank 34.07 L (9.0 gal.) Cooling System 3.12 L (3.3 qt.) Engine Oil with Filter 3.69 L (3.9 qt.) Hydraulic Tank 2.38 E L (6.3 gal.) Operating Weights With 1.17-m (3 ft. 10 in.) Standard Arm, Rubber Track, Standard Counterweight, Full Fuel Tank, and 79-kg (175 lb.) Operator Canopy 2620 kg (5,780 lb.)	Gear						
Electrical Alternator Rating Alternative Caspeed axial-piston propel motors Tracks, Rubber Ground Pressure with 1.17-m (3 ft. 10 in.) Standard Arm, Rubber Track Canopy Cab	Auxiliary Flow	46.18 L/m (12.2 gpm)					
Alternator Rating	Controls	Hydraulic pilot operated for boom, arm, bucket, swing, boom swing, blade, travel, and auxiliary functions					
Work Lights 2 halogen, 1 mounted on operator station, and 1 mounted on boom Undercarriage 2-speed axial-piston propel motors Tracks, Rubber 300 mm (12 in.) Ground Pressure with 1.17-m (3 ft. 10 in.) Standard Arm, Standard Counterweight, and Rubber Track 25.0 kPa (3.6 psi) Canopy 25.9 kPa (3.8 psi) Cab 25.9 kPa (3.8 psi) Upperstructure 25.0 kPa (3.6 psi) Left 70 deg. Right 60 deg. 60 deg. 60 deg. Serviceabilty Fuel Tank 34.07 L (9.0 gal.) Cooling System 31.2 L (3.3 qt.) Engine Oil with Filter 3.69 L (3.9 qt.) Hydraulic Tank 3.69 L (3.9 qt.) Hydraulic Tank 3.69 L (3.9 qt.) Operating Weights With 1.17-m (3 ft. 10 in.) Standard Arm, Rubber Track, Standard Counterweight, Full Fuel Tank, and 79-kg (175 lb.) Operator 260 kg (5,780 lb.)	Electrical						
Undercarriage 2-speed axial-piston propel motors Tracks, Rubber 300 mm (12 in.) Ground Pressure with 1.17-m (3 ft. 10 in.) Standard Arm, Standard Counterweight, and Rubber Track Canopy 25.0 kPa (3.6 psi) Cab 25.9 kPa (3.8 psi) Upperstructure Independent Swing Boom w/ 1.17-m (3 ft. 10 in.) Standard Arm Canopy and 241-kg (531 lb.) Standard Counterweight Cab and 208-kg (459 lb.) Standard Counterweight Left 70 deg. 70 deg. Right 60 deg. 60 deg. Serviceability Erel Tank 34.07 L (9.0 gal.) 5.0 gal.) Cooling System 31.2 L (3.3 qt.) 5.0 gal.) Cooling System 31.2 L (3.3 qt.) 5.0 gal.) Hydraulic Tank 2.385 L (6.3 gal.) 5.0 gal. Operating Weights With 1.17-m (3 ft. 10 in.) Standard Arm, Rubber Track, 5.5 kandard Counterweight, Full Fuel Tank, and 79-kg (175 lb.) Operator 2620 kg (5,780 lb.) 5.0 deg.	Alternator Rating	40 amp					
2-speed axial-piston propel motors Tracks, Rubber 300 mm (12 in.) Ground Pressure with 1.17-m (3 ft. 10 in.) Standard Arm, Standard Counterweight, and Rubber Track Canopy 25.0 kPa (3.6 psi) Cab 25.9 kPa (3.8 psi) Upperstructure Independent Swing Boom w/ 1.17-m (3 ft. 10 in.) Standard Arm Canopy and 241-kg (531 lb.) Standard Counterweight Cb and 208-kg (459 lb.) Standard Counterweight Left 70 deg. 70 deg. Right 60 deg. 60 deg. Serviceability Refill Capacities Fuel Tank 34.07 L (9.0 gal.) Cooling System 3.12 L (3.3 qt.) Engine Oil with Filter 3.69 L (3.9 qt.) Hydraulic Tank 23.85 L (6.3 gal.) Operating Weights With 1.17-m (3 ft. 10 in.) Standard Arm, Rubber Track, Standard Counterweight, Full Fuel Tank, and 79-kg (175 lb.) Operator 2620 kg (5,780 lb.)	Work Lights	2 halogen, 1 mounted on operator station, and 1 mounted on boom					
Tracks, Rubber 300 mm (12 in.) Ground Pressure with 1.17-m (3 ft. 10 in.) Standard Arm, Standard Counterweight, and Rubber Track Canopy 25.0 kPa (3.6 psi) Cab 25.9 k Pa (3.8 psi) Upperstructure Independent Swing Boom w/ 1.17-m (3 ft. 10 in.) Standard Arm Canopy and 241-kg (531 lb.) Standard Counterweight Cab and 208-kg (459 lb.) Standard Counterweight Left 70 deg. 70 deg. Right 60 deg. 60 deg. Serviceability Refill Capacities Fuel Tank 34.07 L (9.0 gal.) Cooling System 3.12 L (3.3 qt.) Engine Oil with Filter 3.69 L (3.9 qt.) Hydraulic Tank 23.85 L (6.3 gal.) Operating Weights With 1.17-m (3 ft. 10 in.) Standard Arm, Rubber Track, Standard Counterweight, Full Fuel Tank, and 79-kg (175 lb.) Operator Canopy 2620 kg (5,780 lb.)	Undercarriage						
Ground Pressure with 1.17-m (3 ft. 10 in.) Standard Arm, Standard Counterweight, and Rubber Track Canopy	2-speed axial-piston propel motors						
Standard Counterweight, and Rubber Track Canopy Cab 25.0 kPa (3.6 psi) Cab 25.9 kPa (3.8 psi) Upperstructure Independent Swing Boom w/ 1.17-m (3 ft. 10 in.) Standard Arm (200 pg.) Right 60 deg. 70	Tracks, Rubber	300 mm (12 in.)					
Cab 25.9 kPa (3.8 psi) Upperstructure Independent Swing Boom w/ 1.17-m (3 ft. 10 in.) Standard Arm Canopy and 241-kg (531 lb.) Standard Counterweight 70 deg. 70 deg. Right 70 deg. 70 deg. 60 deg. Serviceability Refil Capacities Fuel Tank 34.07 L (9.0 gal.) 3.12 L (3.3 qt.) 5.12 L (3.3 qt.)							
Upperstructure Independent Swing Boom w/ 1.17-m (3 ft. 10 in.) Standard Arm	Canopy	25.0 kPa (3.6 psi)					
Left 70 deg. 7	Cab	25.9 kPa (3.8 psi)					
Left 70 deg. 70 deg. Right 60 deg. 60 deg. Serviceability Refill Capacities Fuel Tank 34.07 L (9.0 gal.) Cooling System 3.12 L (3.3 qt.) Engine Oil with Filter 3.69 L (3.9 qt.) Hydraulic Tank 23.85 L (6.3 gal.) Operating Weights With 1.17-m (3 ft. 10 in.) Standard Arm, Rubber Track, Standard Counterweight, Full Fuel Tank, and 79-kg (175 lb.) Operator Canopy 2620 kg (5,780 lb.)	Upperstructure						
Right 60 deg. Serviceability Refill Capacities Fuel Tank 34.07 L (9.0 gal.)	Independent Swing Boom w/ 1.17-m (3 ft. 10 in.) Standard Arm	Canopy and 241-kg (531 lb.) Standard Counterweight	Cab and 208-kg (459 lb.) Standard Counterweight				
Serviceability Refill Capacities Fuel Tank 34.07 L (9.0 gal.) Cooling System 3.12 L (3.3 qt.) Engine Oil with Filter 3.69 L (3.9 qt.) Hydraulic Tank 23.85 L (6.3 gal.) Operating Weights With 1.17-m (3 ft. 10 in.) Standard Arm, Rubber Track, Standard Counterweight, Full Fuel Tank, and 79-kg (175 lb.) Operator Canopy 2620 kg (5,780 lb.)	Left	70 deg.	70 deg.				
Refill Capacities Fuel Tank 34.07 L (9.0 gal.) Cooling System 3.12 L (3.3 qt.) Engine Oil with Filter 3.69 L (3.9 qt.) Hydraulic Tank 23.85 L (6.3 gal.) Operating Weights With 1.17-m (3 ft. 10 in.) Standard Arm, Rubber Track, Standard Counterweight, Full Fuel Tank, and 79-kg (175 lb.) Operator Canopy 2620 kg (5,780 lb.)	Right	60 deg.	60 deg.				
Fuel Tank 34.07 L (9.0 gal.) Cooling System 3.12 L (3.3 qt.) Engine Oil with Filter 3.69 L (3.9 qt.) Hydraulic Tank 23.85 L (6.3 gal.) Operating Weights With 1.17-m (3 ft. 10 in.) Standard Arm, Rubber Track, Standard Counterweight, Full Fuel Tank, and 79-kg (175 lb.) Operator Canopy 2620 kg (5,780 lb.)	Serviceability						
Cooling System 3.12 L (3.3 qt.) Engine Oil with Filter 3.69 L (3.9 qt.) Hydraulic Tank 23.85 L (6.3 gal.) Operating Weights With 1.17-m (3 ft. 10 in.) Standard Arm, Rubber Track, Standard Counterweight, Full Fuel Tank, and 79-kg (175 lb.) Operator Canopy 2620 kg (5,780 lb.)	Refill Capacities						
Engine Oil with Filter 3.69 L (3.9 qt.) Hydraulic Tank 23.85 L (6.3 gal.) Operating Weights With 1.17-m (3 ft. 10 in.) Standard Arm, Rubber Track, Standard Counterweight, Full Fuel Tank, and 79-kg (175 lb.) Operator Canopy 2620 kg (5,780 lb.)	Fuel Tank	3					
Hydraulic Tank 23.85 L (6.3 gal.) Operating Weights With 1.17-m (3 ft. 10 in.) Standard Arm, Rubber Track, Standard Counterweight, Full Fuel Tank, and 79-kg (175 lb.) Operator Canopy 2620 kg (5,780 lb.)	Cooling System	3.12 L (3.3 qt.)					
Operating Weights With 1.17-m (3 ft. 10 in.) Standard Arm, Rubber Track, Standard Counterweight, Full Fuel Tank, and 79-kg (175 lb.) Operator Canopy 2620 kg (5,780 lb.)	Engine Oil with Filter	3.69 L (3.9 qt.)					
With 1.17-m (3 ft. 10 in.) Standard Arm, Rubber Track, Standard Counterweight, Full Fuel Tank, and 79-kg (175 lb.) Operator Canopy 2620 kg (5,780 lb.)	Hydraulic Tank	23.85 L (6.3 gal.)					
Standard Counterweight, Full Fuel Tank, and 79-kg (175 lb.) Operator Canopy 2620 kg (5,780 lb.)	Operating Weights						
(175 lb.) Operator Canopy 2620 kg (5,780 lb.)							
Canopy 2620 kg (5,780 lb.)							
· · ·							
Cab 2770 kg (6,110 lb.)	· ·						
	Cab	2770 kg (6,110 lb.)					





Operating Dimensions	26 G					
1.17-m (3 ft. 10 in.) Standard Arm and						
Standard Counterweight	Сапору	Cab				
A Maximum Digging Reach	4.63 m (15 ft. 2 in.)	4.63 m (15 ft. 2 in.)			<u>,</u>	
B Maximum Digging Depth	2.59 m (8 ft. 6 in.)	2.59 m (8 ft. 6 in.)	1			• 1
C Maximum Cutting Height	4.44 m (14 ft. 7 in.)	4.28 m (14 ft. 1 in.)				
D Maximum Dumping Height	3.19 m (10 ft. 6 in.)	3.04 m (10 ft. 0 in.)				
E Transport Height	2.43 m (8 ft. 0 in.)	2.43 m (8 ft. 0 in.)				
F Overall Length						
Blade in Front	4.18 m (13 ft. 9 in.)	4.18 m (13 ft. 9 in.)	1 <u>1</u>			
Blade in Rear	4.48 m (14 ft. 8 in.)	4.48 m (14 ft. 8 in.)	¢			
G Minimum Swing Radius	1.92 m (6 ft. 4 in.)	2.01 m (6 ft. 7 in.)	D	1		
H Blade Bottom Highest Position	0.32 m (13 in.)	0.32 m (13 in.)				
I Blade Bottom Lowest Position	0.32 m (12 in.)	0.32 m (12 in.)				
Boom-Swing Pivot-Offset Distance	0.09 m (3 in.)	0.09 m (3 in.)				
Offset Distance					9	
Left	0.56 m (22 in.)	0.56 m (22 in.)				
Right	0.70 m (28 in.)	0.70 m (28 in.)	1			
Digging Force				\	F	
Bucket	22.21 kN (4,994 lb.)	22.21 kN (4,994 lb.)	<u> </u>		-	Λ
Arm	15.17 kN (3,410 lb.)	15.17 kN (3,410 lb.)	B ├─		Α	
Machine Dimensions						/
Blade						
Width	1.50 m (4 ft. 11 in.)				_ /	/
Height	320 mm (12.6 in.)		-			
1.17-m (3 ft. 10 in.) Standard Arm and						
Standard Counterweight	Сапору	Cab				
J Upperstructure Width	1.39 m (4 ft. 7 in.)	1.42 m (4 ft. 8 in.)				
K Overall Height	2.43 m (8 ft. 0 in.)	2.43 m (8 ft. 0 in.)				
L Rear-End Swing Radius	0.80 m (31 in.)	0.80 m (31 in.)				
M Minimum Ground Clearance	0.30 m (12 in.)	0.30 m (12 in.)	1	W.	← L →	← J
N Counterweight Height	0.53 m (21 in.)	0.53 m (21 in.)				
O Engine Cover Height	1.49 m (4 ft. 11 in.)	1.47 m (4 ft. 10 in.)	·			3
P Undercarriage Length	1.96 m (6 ft. 5 in.)	1.96 m (6 ft. 5 in.)				
Q Undercarriage Width	1.50 m (4 ft. 11 in.)	1.50 m (4 ft. 11 in.)				
R Sprocket Center to Idler Center	1.53 m (5 ft. 0 in.)	1.53 m (5 ft. 0 in.)			Ô	
S Track Shoe Width	0.30 m (12 in.)	0.30 m (12 in.)	775			
			Ö	H		₩ I
				1 - R		S → ← Q
				I K	P N	· Q

Canopy, Over Side

362 kg (781 lb.)

Cab, Over Front*

1201 kg (2,592 lb.)

Cab, Over Side

394 kg (850 lb.)

Counterweight, and Rubber Track
Ground Level at 3.0-m (10 ft.) Radius
*Blade down (limited by hydraulics).

1.17-m (3 ft. 10 in.) Standard Arm, Standard

Lift Capacities

Canopy, Over Front*

1200 kg (2,573 lb.)





Engine	30G	
Manufacturer and Model	Yanmar 3TNV88F-EPHB	
Non-Road Emission Standard	EPA Final Tier 4/EU Stage IV	
Displacement	1.642 L (100.2 cu. in.)	
Net Rated Power (ISO 9249)	17.4 kW (23 hp) at 2,400 rpm	
Powertrain		
2-speed propel with automatic shift		
Maximum Travel Speed		
Low	2.8 km/h (1.7 mph)	
High	4.3 km/h (2.7 mph)	
Swing Speed, Right and Left	9.1 rpm	
Swing Brake	Spring applied, hydraulically released, automatic, di	sc type
Hydraulics		
Open center, pilot operated, with 2 variable-displacement	pumps and single-gear pilot pump	
Maximum Rated Flow		
Main Pumps	2 x 38.4 L/m (2 x 10.1 gpm)	
Pilot Pump	22.8 L/m (6.0 gpm)	
Auxiliary Hydraulics	61.2 L/m (16.2 gpm)	
Controls	Pilot levers; short-stroke, low-effort hydraulic pilot	controls with shutoff lever
Electrical		
Alternator Rating	55 amp	
Work Lights	2 halogen, 1 mounted on operator station, and 1 mo	unted on boom
Undercarriage		
Planetary final drives with axial-piston motors; propel mo	tor shields	
Track-Shoe Width, Standard Configuration	300 mm (11.8 in.)	
Ground Pressure with 300-mm (12 in.) Triple		
Semi-Grouser Shoes		
Canopy	28 kPa (4.1 psi)	
Cab	30 kPa (4.4 psi)	
Upperstructure		
Maximum Boom-Swing Angle	Canopy	Cab
Left	72 deg.	62 deg.
Right	62 deg.	62 deg.
Serviceability		
Refill Capacities		
Fuel Tank	42.0 L (11.1 gal.)	
Engine Coolant	5.0 L (1.3 gal.)	
Engine Oil with Filter	7.2 L (1.9 gal.)	
Travel Gearcase (each; qty. 2)	0.60 L (0.6 qt.)	
Hydraulic System	56.0 L (14.8 gal.)	
Hydraulic Tank	43.0 L (11.4 gal.)	
Operating Weights		
With 328-kg (723 lb.) Counterweight, Standard Front		
Attachments, Full Fuel Tank, and 75-kg (165 lb.) Operator		
300-mm (12 in.) Rubber Track (canopy with operator)	3105 kg (6,850 lb.)	
300-mm (12 in.) Rubber Track (cab with operator)	3275 kg (7,220 lb.)	





Operating Dimensions	30G		
1.17-m (3 ft. 10 in.) Standard Arm and			
Standard Counterweight	Сапору	Cab	
A Maximum Cutting Height	4.62 m (15 ft. 2 in.)	4.42 m (14 ft. 6 in.)	
B Maximum Dumping Height	3.20 m (10 ft. 6 in.)	3.03 m (9 ft. 11 in.)	
C Maximum Digging Depth	2.79 m (9 ft. 2 in.)	2.79 m (9 ft. 2 in.)	
D Maximum Digging Reach	4.89 m (16 ft. 1 in.)	4.89 m (16 ft. 1 in.)	
E Minimum Boom-Swing Radius	1.58 m (5 ft. 2 in.)	1.82 m (6 ft. 0 in.)	
F Transport Length	4.45 m (14 ft. 7 in.)	4.45 m (14 ft. 7 in.)	
Machine Dimensions			
Blade			
Width	1740 mm (5 ft. 9 in.)		A
Height	373 mm (15 in.)		
G Upperstructure Width	1.55 m (5 ft. 1 in.)		B
H Overall Height, Canopy or Cab	2.48 m (8 ft. 2 in.)		
I Track Width	300 mm (12 in.)		
J Undercarriage Width	1.55 m (5 ft. 1 in.)		
K Ground Clearance	280 mm (11 in.)		F
L Tail-Swing Radius (with standard	775 mm (31 in.)		_
arm)			→ D
M Engine Cover Height	1.53 m (5 ft. 0 in.)		
N Maximum Blade Lift Above Ground	360 mm (14 in.)		
O Maximum Blade Drop Below Ground	360 mm (14 in.)		
P Sprocket Center to Idler Center	1.66 m (5 ft. 5 in.)		
Q Undercarriage Length	2.11 m (6 ft. 11 in.)		
R Counterweight Clearance	0.55 m (22 in.)	7	
		-	N P Q P Q P Q P Q P Q P Q P Q P Q P Q P

Lift Capacities

Boldface type indicates hydraulically limited capacities; lightface type indicates stability-limited capacities, in kg (lb.). All lift capacities are based on ISO 10567 (with power boost). Machine situated on firm, level, uniform supporting surface. Total load includes weight of cables, hook, etc. Figures do not exceed 87% of hydraulic capacity or 75% of weight needed to tip machine.

1.17-m (3 ft. 10 in.) Arm, 81.5-kg (180 lb.)				
Bucket, 328-kg (723 lb.) Counterweight,	Canopy, Blade on Ground,	Canopy, Blade on Ground,	Cab, Blade on Ground,	Cab, Blade on Ground,
and 300-mm (12 in.) Track Shoe	Over Front*	Over Side	Over Front*	Over Side
Ground Level at 3.0-m (10 ft.) Radius	1440 kg (3,170 lb.)	480 kg (1,050 lb.)	1440 kg (3,170 lb.)	510 kg (1,124 lb.)
*Blade down (limited by hydraulics)				

Additional equipment

Key: ● Standard ▲ Optional or special

See your John Deere dealer for further information.

26	G 30G	Engine	17G	26G	30G	Undercarriage (continued)	17G	26G	30G	Operator's Station (continued)
•	•	Meets EPA Final Tier 4/EU Stage	•	•	•	2-speed axial-piston propel motors	•	•	•	Instrumentation lights
		IV emissions				Rubber track, 230 mm (9 in.)				Mode selectors (illuminated):
•	•	Engine coolant to –37 deg. C		•	•	Rubber track, 300 mm (12 in.)				Power mode (1) / Eco mode (1)
		(–34 deg. F)				Upperstructure	•			Monitor system: Preheat indicator /
)	•	Engine preheater				360-deg. rotation				Engine oil pressure warning light /
	•	Fan guard	•			Counterweight, 120 kg (265 lb.)				Alternator charge warning light /
	•	Fuel/water separator				Counterweight, cab, 208 kg (459 lb.)				Fuel gauge and low-fuel-level indicator / Engine coolant warning
	•	Full-flow oil filter				Counterweight, canopy, 241 kg (531 lb.)				light and alarm / Hour meter /
	•	Isolation mounted				Counterweight, 328 kg (723 lb.)				Work lights indicator
	•	Key start switch with electric fuel			•	Hinged service-access doors			•	Monitor system: Preheat indicator
		shutoff				ROPS/TOPS/FOPS (canopy)				Engine oil pressure indicator with
	, •	Single dry-type air filter				ROPS/TOPS/FOPS (cab) with heater				alarm / Alternator voltage indicator
)	Under-hood muffler				ROPS/TOPS/FOPS (cab) with air				Fuel gauge and low-fuel-level
	•	Auto-idle				conditioning and heater				indicator / Engine coolant temperatur
	•	Auto shutdown		•		Vandal protection for service doors				gauge and engine coolant temperature
		Hydraulic System				and fuel cap				indicator with alarm / Hour meter / Work lights indicator
		Auxiliary function foot control				Vandal protection for service doors,				Motion alarm with cancel switch
	•	Auxiliary function right-hand		_	_	fuel cap, and toolbox				Work lights switch
		pilot-lever control		•	•	Reduced-tail-swing configuration				Propel levers
•		Auxiliary hydraulic lines to end of boom				Front Attachments				Propel levers and foldable pedals
	A	Auxiliary hydraulic lines with				Arm, 0.93 m (3 ft. 1 in.)				2 travel speeds
		quick-couplers to end of boom				Arm, 1.17 m (3 ft. 10 in.)				2 travel speeds with automatic
	•	Auxiliary selector valve	•			Backfill blade, 0.98 m (3 ft. 3 in.) minimum to 1.28 m (4 ft. 2 in.)				shifting
)	•	Axial-piston swing motor				maximum	•	•	•	Seat belt, 51 mm (2 in.), retractable
		Boom-swing foot control				Backfill blade, 1.50 m (4 ft. 11 in.)			A	Seat belt, 76 mm (3 in.), retractable
)	•	Excavator-to-backhoe control				Backfill blade, 1.74 m (5 ft. 9 in.)	•	•	•	Suspension seat, vinyl, with fore/
	_	pattern change valve				Boom, 1.82 m (6 ft. 0 in.)				aft adjustment
	•	Open center with 2 variable-		•		Boom, 2.10 m (6 ft. 11 in.)				Suspension seat, cloth (cab only)
		displacement pumps, 1 fixed-gear			•	Boom, 2.465 m (8 ft. 1 in.)		•	A	Front screen
		pump, and 1 pilot pump		•		Mechanical quick-coupler				Electrical
)	Hydraulic pilot-operated controls	Ā			Augers: Chain drive / Bits /	•	•	•	12-volt accessory outlet
		for boom, arm, bucket, swing, boom				Bit adapters		•		Alternator, 40 amp
		swing, blade, and travel		•	A	Augers: Planetary / Chain drive /			•	Alternator, 55 amp
	•	Hydraulic pilot-operated controls				Bits / Bit adapters				Low-maintenance battery
		for boom, arm, bucket, swing, boom swing, blade, travel, and auxiliary				Clamp	•	•	•	Blade-type multi-fused circuits
		functions	A	A	A	Hammers: Points / Tools				Positive-terminal battery covers
		Wet-disc swing brake				Quick-coupler buckets: Bucket teeth /				Lights
		Undercarriage				Ditching / Heavy-duty	•			Work lights: 1 mounted on boom
		Hydraulic-adjustable variable width				Operator's Station				Work lights: Halogen / 1 mounted
•		Planetary final drive	•		•	Horn				on operator's station / 1 mounted
		Propel motor shield		•		Hour meter				on boom

While general information, pictures, and descriptions are provided, some illustrations and text may include product options and accessories NOT AVAILABLE in all regions, and in some countries products and accessories may require modifications or additions to ensure compliance with the local regulations of those countries.



