4 foot Round Baler Accumulator - A420R

Equipment for Base Machine

Four Foot Round Baler Accumulator

Code	Attachment Identifier	Description	List Price Suggested USD (\$)
		Select One Code From Each Required Category	
		BASE MACHINE	
		EX-Works Monterrey, Mexico.	
0820P		4 foot Round Baler Accumulator - A420R	14,456.00
		DESTINATION	
0202		North America United States	In Base Price
0184		Canada	No Added Cost
		OPERATOR'S MANUAL AND DECALS	
0409		English (U.S. / Canada ONLY) English operator manual and text free decals.	In Base Price
0413		French (Canada ONLY) French operator manual and text free decals.	No Added Cost
0443		English/Spanish (U.S. Only) English and Spanish operator manual and text free decals.	No Added Cost
0448		English No Text English operator manual and text free decals	No Added Cost
-		BALER CONFIGURATION	
4100		Precutter This accumulator is for the 6 foot diameter, 0 Series MegaWideHC2 machines only. 854, 960 and 990 will not accommodate this accumulator.	152.00
4000		Dry Hay or Silage This accumulator will accommodate the 7, 8, 9 and 0 Series, 6 foot diameter round balers that have a MegaWide pickup and jumbo tires. 854, 960 and 990 balers will not accommodate this accumulator.	No Added Cost

ALLIED SUPPLIER INFORMATION

Camera observation system is not necessary for the A520R and A420R but it is available through your local John Deere Dealer. ToughCam Medium-duty dual-camera observation system (SWVOS7MDCL2B). 7" LCD observation screen. 2 high performance super CMOS cameras.4" LCD camera mount. Will accept up to 3 cameras. 2-25 foot cables and 1-75 foot cable.

4 foot Round Baler Accumulator - A420R

5 foot round baler accumulator - A520R

Equipment for Base Machine

Five Foot Round Baler Accumulator

Code	Attachment Identifier	Description	List Price Suggested USD (\$)
		Select One Code From Each Required Category	
		BASE MACHINE	
		EX-Works Monterrey, Mexico.	
0830P		5 foot round baler accumulator - A520R	15,234.00
		DESTINATION	_
0202		North America United States	In Base Price
0184		Canada	No Added Cost
		OPERATOR'S MANUAL AND DECALS	
0409		English (U.S. / Canada ONLY) English operator manual and text free decals.	In Base Price
0413		French (Canada ONLY) French operator manual and text free decals.	No Added Cost
0443		English/Spanish (U.S. Only) English and Spanish operator manual and text free decals.	No Added Cost
0448		English No Text English operator manual and text free decals	No Added Cost
		BALER CONFIGURATION	
4100		Precutter This accumulator is for the 6 foot diameter, 0 Series MegaWideHC2 machines only. 854, 960 and 990 will not accommodate this accumulator.	152.00
4000		Dry Hay or Silage This accumulator will accommodate the 7, 8, 9 and 0 Series, 6 foot diameter round balers that have a MegaWide pickup and jumbo tires. 854, 960 and 990 balers will not accommodate this accumulator.	No Added Cost

ALLIED SUPPLIER INFORMATION

Camera observation system is not necessary for the A520R and A420R but it is available through your local John Deere Dealer. ToughCam Medium-duty dual-camera observation system (SWVOS7MDCL2B). 7" LCD observation screen. 2 high performance super CMOS cameras.4" LCD camera mount. Will accept up to 3 cameras. 2-25 foot cables and 1-75 foot cable.

5 foot round baler accumulator - A520R

V451R RotoFlow/MaxiCut HC13 Premium variable chamber

Equipment for Base Machine

Frame Full frame design with independant bale chamber Feeding Pickup $2,2~\mathrm{m}$ $(2,12~\mathrm{m}$ DIN) Premium pickup Stainless steel strippers Cam track driven pickup 5 time bars with central spider and ball bearings 6 mm tines Windrow compressor roll and compressor rods Hydraulic pickup lift Adjustable downstop and floating High Capacity (HC) feeding system HC Premium rotor with converging augers on rotor axle 3 Hardox wear plate rotor tines per turn Full width + parallel kinematic drop floor Drop floor controlled from the cab Bale chamber Adjustable bale diameter from 0,8 m to 1.60 m setup on the monitor Bale chamber width: 1.21 m 2 front driven rolls + 1 driven starter roll 2×576 mm width endless belts 2 rubber coated driving rolls Bale density adjustable on monitor Hydraulic pressure gauge on monitor Soft core pressure and diameter fully adjustable on monitor Cleaning rollers for wet conditions Greasable bearings 1-1/4-in Diamonds Heavy series bale chamber & feeder rotor drive chains Automatic chain lubrication (volumetric pump) Fast Release System - Bale unloading Movable side sheets to release bales w/o contact Fast and light tailgate

Rear protective curtain Net binding system Net binding system in front of the machine Self adjusting net roll brake Loading tray Loading capacity: 3 net rolls Compatible with CoverEdge and Edge to Edge net binding 2 plastic stops for non CoverEdge net rolls All settings on display Electrical system ISOBUS baler Monitor support not included Tractor-Baler Automation function activated (compatible with John Deere tractors only - see details below) Transmission Casted gearbox with crossbeam design Cam clutch safety PTO with wide angle, free rotation, and 50 h lubrication interval Axle Straight axle Attaching Adjustable tongue for lower or upper position hitch (turnbuckles) 2-gear jackstand Tractor requirements Minimum tractor hp = 100 hp (no knife - knives not engaged) Minimum tractor hp = 110 hp (13 knives engaged) 1 double-acting SCV is required for tailgate 1 double-acting SCV is required for the pickup

Code	Attachment Identifier	Description	List Price Suggested USD (\$)
		Select One Code From Each Required Category	
		BASE MACHINE	
0921C		V451R RotoFlow/MaxiCut HC13 Premium variable chamber	77,045.00
		DESTINATION	
0184		Canada	No Added Cost
0202		USA	In Base Price
		OPERATOR'S MANUAL	
0409		English	In Base Price
0413		French	No Added Cost
		SHIPPING PREPARATION	
7703		Roll-on/Roll-off (Ro-Ro) shipment	In Base Price

V451R RotoFlow/MaxiCut HC13 Premium variable chamber Continued

Code	Attachment Identifier	Description	List Price Suggested USD (\$)
		SHIPPING PREPARATIONContinued Shipment with dismantled wheels (transportation wheels)	
		ROTOR	
1040		MaxiCut HC 13 Premium 13 knives - 80 mm space between knives 0/13 knives activated on monitor Knives individually spring loaded Knives double heat treated	In Base Price
		GAUGE WHEELS	
1082		Standard (fixed) gauge wheels	In Base Price
1083		Caster gauge wheels	491.00
		TYING SYSTEM	
1430		Net binding only Net system on baler tailgate Loading capacity: 3 net rolls Compatible with CoverEdge and Edge to Edge net binding All settings on display 2 plastic stops for non CoverEdge net rolls	In Base Price
1470		Net + twine binding Net system on baler tailgate Loading capacity: 3 net rolls Compatible with CoverEdge and Edge to Edge net binding All settings from display 2 plastic stops for non CoverEdge net rolls 2 twine arms system Fully adjustable on display Capacity: 10 twine coils (5 on each baler side)	2,114.00
		POWER TAKE-OFF (PTO) DRIVELINE	
		1000 rpm PTO advised for optimized baler capacity/productivity (136 kW capacity vs. 124 kW capacity)	
3513		540 rpm transmission / 124 kW (170 Hp)/ cam clutch/ 6-splines tractor side	In Base Price
3542		1000 rpm transmission / 136 kW (185Hp) / cam clutch/ 21-splines tractor side	No Added Cost
		DISPLAYS	
7309		No monitor delivered with baler Baler MUST be directly connected to ISOBUS tractor No harness included Information similar to Implement 7306 option code (Implement Display 1100) displayed. Tractor-Baler Automation capacity if teamed with compatible John Deere tractor.	No Added Cost
		WHEELS AND TIRES	
3026		500/55-20 tires 2.72 m overall baler width 508 mm width	In Base Price

V451R RotoFlow/MaxiCut HC13 Premium variable chamber Continued

Code	Attachment Identifier	Description	List Price Suggested USD (\$)
		WHEELS AND TIRESContinued 1060 mm diameter	
3034		520/55R22.5 tires 2.72 m overall baler width 515 mm width 1155 mm diameter	1,619.00
3029		600/50-22.5 tires 2.92 m overall baler width 605 mm width 1170 mm diameter	2,147.00
		BRAKING SYSTEM	
7022		No brakes Mandatory to select safety chain (code 9508) with no brake option	In Base Price
		HITCHES	
		To improve turning radius, reduce interference PTO transmission/baler tongue: Angled hitch is recommended when the baler tongue is in upper position (tractor trailer hitch) Straight hitch is recommended when the baler tongue is in lower position (tractor drawbar)	
5070		Clevis hitch For Canada (0184) and United States (0202) only 25 mm pin diameter	In Base Price
		SAFETY CHAIN	
9508		Safety chain Mandatory for Australia, New Zealand, Russia, Kazakhstan, Belarus, USA, and Canada Safety chain is mandatory if no brake option (7022) is selected	81.00
		ROAD LIGHTING	
7806		Road lighting for NA For Canada (0184) and United States (0202) only	625.00
		GREASING	
1580		Manual greasing - centralized greasing banks	In Base Price
1582		Automatic greasing - tank-system 1200 g grease tank capacity - filling through traditional zerk or fast filling system Greasing length and interval fully adjusted on the monitor Tank level message on monitor	1,727.00
		KNIFE SLOT FILLERS	
		Avoids filling knife slots with stones and dust when not cutting (precutter knives retracted). Requires removing precutter knives before installing	
8101		Knife slot fillers for MaxiCut HC13 Premium	221.00

V451R RotoFlow/MaxiCut HC13 Premium variable chamber Continued

Code	Attachment Identifier	Description	List Price Suggested USD (\$)
		KNIFE SLOT FILLERSContinued	
8167		B-WRAP B-Wrap binding system For dry crops (straw, hay, etc.) Protects bales stored outside from rain and snow. Uses net binding system components.	No Added Cost
		Settings on monitor	
0.4.00		BALE EJECTION	745.00
8160		Bale unloading ramp Avoids presence of the bale under the tailgate while closing the chamber MANDATORY to run baler with Tractor-Baler Automation mode	745.00
		BRACKETS	
9732		Monitor support for John Deere 5XXX/6XXX/7XXX series tractors	175.00
9733		Universal monitor support - John Deere 5XXX/6XXX/7XXX series tractors excepted	175.00
8300		CHOCK BLOCKS Wheel chocks	133.00
6300			133.00
9055		MISCELLANEOUS Porte cetalog	No Added Cost
9000		Parts catalog	No Added Cost

C451R MaxiCut HC 25 Premium variable chamber wrapping round baler

Equipment for Base Machine

Frame Full frame design with independent bale chamber Feeding Pickup 2,2 m (2,12 m DIN) Premium pickup Stainless steel strippers Cam track driven pickup 5 tine bars with central spider and ball bearings 6 mm tines Windrow compressor roll and compressor rods Hydraulic pickup lift Adjustable downstop and floating Knife slot fillers High Capacity (HC) feeding system HC Premium rotor with converging augers on rotor axle 3 Hardox rotor tines 25 knives - 40mm space between knives 0/12/13/25 knives activated from monitor (2 independent sets) Knives individually spring loaded Knives double heat treated Full width + parallel kinematic drop floor Drop floor controlled from the cab Bale chamber Adjustable bale diameter from 0,8 m to 1.60 m setup on the monitor Bale chamber width: 1.21 m 2 front driven rolls + 1 driven starter roll 2 x 576 mm width endless belts 2 rubber coated driving rolls Bale density adjustable on monitor Hydraulic pressure gauge on monitor Continuously adjustable soft core set on display

Net binding system
Net binding system in front of the machine
Self adjusting net roll brake
Loading tray
Loading capacity: 3 net rolls
Compatible with CoverEdge and Edge to Edge net

1-1/4" Diamonds Heavy series bale chamber and

Automatic chain lubrication (volumetric pump)

Movable side sheets to release bales w/o contact

Cleaning rollers for wet conditions

Fast Release System - Bale unloading

Greasable bearings

0972C

feeder rotor drive chains

Fast and light tailgate Rear protective curtain binding 2 plastic stops for non CoverEdge net rolls All settings on display

Film wrapping system
TT System Wrapping table
Double satellite up to 40 rpm speed
Adjustable height wrapping arms to wrap bales up to
1,50 m
2 film break sensors
50/50 valve for same overlap when one roll of film
is used

Proportional valve for smooth hydraulic motion 10 + 2 hydraulically foldable film storage brackets Manual control panel on both sides of the machine 50% or 70% film pre-strech rate

Electrical system ISOBUS baler Monitor support not included

Transmission
1000 RPM cast gearbox with crossbeam design
Cam clutch safety
PTO with wide angle, free rotation, and 50 h
lubrication interval
Axle
Tandem axle (independent left/right side motion)
with brakes
Wheel chocks
Attaching
Adjustable tongue with toothed disc for lower or
upper position hitch
2-gear jackstand

Tractor requirements
Minimum tractor hp = 120 hp (no knife - knives not engaged)
Minimum tractor hp = 140 hp (13 knives engaged)
Minimum tractor hp = 160 hp (25 knives engaged)
Power beyond ready, compatible SCV
1 double-acting SCV is required for tailgate and wrapping components (1141/min minimum)
1 double-acting SCV is required for the pickup

145,796.00

Code	Attachment Identifier	Description	List Price Suggested USD (\$)

Select One Code From Each Required Category

BASE MACHINE

	DESTINATION	
0184	Canada	No Added Cost
0207	Saint Pierre and Miguelon	No Added Cost

C451R MaxiCut HC 25 Premium variable chamber wrapping round baler

C451R MaxiCut HC 25 Premium variable chamber wrapping round baler Continued

Code	Attachment Identifier	Description	List Price Suggested USD (\$)
		DESTINATIONContinued	
0202		USA	In Base Price
		OPERATOR'S MANUAL	
0409		English	In Base Price
0413		French	No Added Cost
		SHIPPING PREPARATION	
7703		Roll-on/roll-off (Ro-Ro) shipment Shipment on wheels with code 3033 Shipment with dismantled wheels (transportation wheels) with code 3043	In Base Price
		GAUGE WHEELS	
1082		Standard (fixed) gauge wheels	In Base Price
1083		Caster gauge wheels	491.00
		TYING SYSTEM	
1430		Net binding only Net system on baler tailgate Loading capacity: 3 net rolls Compatible with CoverEdge and Edge to Edge net binding All settings on display 2 plastic stops for non CoverEdge net rolls	In Base Price
		POWER TAKE-OFF (PTO) DRIVELINE	
3542		1000 rpm transmission / 136 kW (185hp) /cam clutch/ 21 splines tractor side	In Base Price
		DISPLAYS	
7312		Greenstar Display 4240 Includes cab wiring harness Compatible with ISOBUS and non ISOBUS tractor Monitor support not included 20.3 cm diagonal touchable color screen Greenstar Display 4240 providing all functions and information including: - feeder information and settings (drop floor and knives position) - bale chamber information and settings (bale/soft core diameter and density) - net information and settings (binding status, number of turns) - transfer information and settings (transfer status, transfer mode) - wrapping information and settings (number of layers, knives parameters, wrapping arms parameters, film breaking) - dumping information and settings (dumping status and mode) - maintenance modes (changing of knives) - John Deere guidance system capacities (through AMS/Farmsight options) - Video capacity (vision pack + JD tractor video capable display or by using PFP17673 bulkhead display harness+cab corner post)	In Base Price
7309		No monitor delivered with baler Baler MUST be directly connected to ISOBUS tractor No harness included	-2,495.00

C451R MaxiCut HC 25 Premium variable chamber wrapping round baler Continued

Code	Attachment Identifier	Description	List Price Suggested USD (\$)
		WHEELS AND TIRES	
3033		500/45-22.5 tires 2.98 m overall machine width 500 mm width 980 mm diameter	In Base Price
3043		620/40R22.5 tires 3.23 m overall machine width 625 mm width 1068 mm diameter	2,461.00
		BRAKING SYSTEM	
7001		Tandem axle hydraulic brake Single hydraulic line - National reception Not EU type approval	In Base Price
7000		Tandem axle air brake	976.00
		HITCHES	
5014		Straight hitch with bushing	In Base Price
		SAFETY CHAIN	
9508		Safety chain Mandatory for Australia (0230), New Zealand (0237), Russia (0096), Kazakhstan (0081), Belarus (0125), USA (0202), and Canada (0184)	In Base Price
		ROAD LIGHTING	
7806		NA road lighting For Canada (0184) and USA (0202)	In Base Price
		GREASING	
1582		Automatic greasing - Tank system 1200 g grease tank capacity - filling through traditional zerk or fast filling system Greasing lentgh and interval fully adjusted on the monitor Tank level message on the monitor	In Base Price
		SMV EMBLEM AND SUPPORT	
8106		Slow-Moving Vehicle (SMV) sign	In Base Price
8167		B-WRAP B-Wrap binding system For dry crops (straw, hay,etc.) Protect bales stored outside from rain and snow. Uses net binding system components. Settings on monitor	No Added Cost
		BALE EJECTION	
8168		Bale tilt Tilt bale by 90° on circular face.	1,977.00

C451R MaxiCut HC 25 Premium variable chamber wrapping round baler Continued

Code	Attachment Identifier	Description	List Price Suggested USD (\$)
		BALE EJECTIONContinued Reduce bale handling and "lock" bale safely when working on slopes. Bale tilt efficiency depends on bale weight, slope angle, and machine height, etc. Accurate settings can be required to optimize bale tilt efficiency. Bale tilt linked to transfer table. Bale tilt automatically stored at the end of each field by table moving to road position.	
8161		Rubber mat for bale tilt Avoids damaging bale edges when tilting the bale on rough soil (stones or hard stems). Must be added to bale tilt option. Cannot be used alone.	934.00
		BRACKETS	
9732		Monitor support for John Deere 5XXX/6XXX/7XXX series tractors	175.00
9733		Universal monitor support - John Deere 5XXX/6XXX/7XXX series tractors excepted	175.00
		LIGHTING	
8089		Vision Pack wrapping baler Include: two rear working lights + one light on dumping area + one light on net system area + 2 lights on side shielding + rear camera + beacon light All lights independently managed from monitor Assembled on baler Do not include dedicated TFT screen Note: For use of rear camera option with different tractor than John Deere 6R tractor with GS3 Command Center, dedicated TFT monitors or adaptation harnesses can be required and are available through parts channel. When GreenStar Display 4240 is connected to John Deere tractor corner post, dedicated PFF17673 bulkhead display harness for video is available through parts channel. Please contact the dealer parts service for complementary information.	1,516.00
		MISCELLANEOUS	
8660		Toolbox Located on front of the baler Can be removed	161.00
		MISCELLANEOUS	
9055		Parts catalog	No Added Cost

V461R RotoFlow/MaxiCut HC13 Premium variable chamber

Equipment for Base Machine

Frame Full frame design with independant bale chamber Pickup $2,2~\mathrm{m}^-$ (2,12 m DIN) Premium pickup Stainless steel strippers Cam track driven pickup 5 time bars with central spider and ball bearings 6 mm tines Windrow compressor roll and compressor rods Hydraulic pickup lift Adjustable downstop and floating $\begin{array}{ll} \mbox{High Capacity (HC) feeding system} \\ \mbox{HC Premium rotor with converging augers on rotor} \end{array}$ axle 3 Hardox wear plate rotor times per turn Full width + parallel kinematic drop floor Drop floor controlled from the cab Bale chamber Adjustable bale diameter from 0,8 m to 1.85 m setup on the monitor Bale chamber width: 1.21 m 2 front driven rolls + 1 driven starter roll 2 x 576 mm width endless belts 2 rubber coated driving rolls Bale density ajustable on monitor Hydraulic pressure gauge on monitor Soft core pressure and diameter fully adjustable on monitor Cleaning rollers for wet conditions Greasable bearings 1-1/4-in Diamonds Heavy series bale chamber and feeder rotor drive chains Automatic chain lubrication (volumetric pump)

Fast Release System - Bale unloading

Fast and light tailgate

Movable side sheets to release bales w/o contact

Rear protective curtain Net binding system Net binding system in front of the machine Self adjusting net roll brake Loading tray Loading capacity: 3 net rolls Compatible with CoverEdge and Edge to Edge net binding 2 plastic stops for non CoverEdge net rolls All settings on display Electrical system ISOBUS baler Monitor support not included Tractor-Baler Automation function activated (compatible with John Deere tractors only - see details below) Transmission Casted gearbox with crossbeam design Cam clutch safety PTO with wide angle, free rotation, and 50 h lubrication interval Axle Straight axle Attaching Adjustable tongue for lower or upper position hitch (turnbuckles) 2-gear jackstand Tractor requirements Minimum tractor hp = 100 hp (no knife - knives not engaged) Minimum tractor hp = 110 hp (13 knives engaged) 1 double-acting SCV is required for tailgate 1 double-acting SCV is required for the pickup

Code	Attachment Identifier	Description	List Price Suggested USD (\$)
		Select One Code From Each Required Category	
		BASE MACHINE	
0951C		V461R RotoFlow/MaxiCut HC13 Premium variable chamber	83,938.00
		DESTINATION	
0184		Canada	No Added Cost
0202		USA	In Base Price
		OPERATOR'S MANUAL	
0409		English	In Base Price
0413		French	No Added Cost
		SHIPPING PREPARATION	
7703		Roll-on/Roll-off (Ro-Ro) shipment	In Base Price

V461R RotoFlow/MaxiCut HC13 Premium variable chamber Continued

Code	Attachment Identifier	Description	List Price Suggested USD (\$)
		SHIPPING PREPARATIONContinued Shipment with dismantled wheels (transportation wheels)	
		ROTOR	
1040		MaxiCut HC 13 Premium 13 knives - 80 mm space between knives 0/13 knives activated on monitor Knives individually spring loaded Knives double heat treated	In Base Price
		GAUGE WHEELS	
1082		Standard (fixed) gauge wheels	In Base Price
1083		Caster gauge wheels	491.00
		TYING SYSTEM	
1430		Net binding only Net system on baler tailgate Loading capacity: 3 net rolls Compatible with CoverEdge and Edge to Edge net binding All settings on display 2 plastic stops for non CoverEdge net rolls	In Base Price
1470		Net + twine binding Net system on baler tailgate Loading capacity: 3 net rolls Compatible with CoverEdge and Edge to Edge net binding All settings from display 2 plastic stops for non CoverEdge net rolls 2 twine arms system Fully adjustable on display Capacity: 10 twine coils (5 on each baler side)	2,114.00
		POWER TAKE-OFF (PTO) DRIVELINE	
		1000 rpm PTO advised for optimized baler capacity/productivity (136 kW capacity vs. 124 kW capacity)	
3513		540 rpm transmission / 124 kW (170 Hp)/ cam clutch/ 6-splines tractor side	In Base Price
3542		1000 rpm transmission / 136 kW (185Hp) / cam clutch/ 21-splines tractor side	No Added Cost
		DISPLAYS	
7309		No monitor delivered with baler Baler MUST be directly connected to ISOBUS tractor No harness included Information similar to Implement 7306 option code (Implement Display 1100) displayed. Tractor-Baler Automation capacity if teamed with compatible John Deere tractor.	No Added Cost
		WHEELS AND TIRES	
3026 500/55-20 tires 2.72 m overall baler width 508 mm width		500/55-20 tires 2.72 m overall baler width	In Base Price

V461R RotoFlow/MaxiCut HC13 Premium variable chamber Continued

	Attachment		List Price Suggested USD (\$)		
Code	Identifier	WHEELS AND TIRESContinued 1060 mm diameter			
3034		520/55R22.5 tires 2.72 m overall baler width 515 mm width 1155 mm diameter			
3029		600/50-22.5 tires 2.92 m overall baler width 605 mm width 1170 mm diameter	2,147.00		
		BRAKING SYSTEM			
7022		No brakes Mandatory to select safety chain (code 9508) with no brake option	In Base Price		
		HITCHES			
		To improve turning radius, reduce interference PTO transmission/baler tongue: Angled hitch is recommended when the baler tongue is in upper position (tractor trailer hitch) Straight hitch is recommended when the baler tongue is in lower position (tractor drawbar)			
5070		Clevis hitch For Canada (0184) and United States (0202) only 25 mm pin diameter	In Base Price		
		SAFETY CHAIN			
9508		Safety chain Mandatory for Australia, New Zealand, Russia, Kazakhstan, Belarus, USA, and Canada Safety chain is mandatory if no brake option (7022) is selected	81.00		
		ROAD LIGHTING			
7806		Road lighting for NA For Canada (0184) and United States (0202) only	625.00		
		GREASING			
1580		Manual greasing - centralized greasing banks	In Base Price		
1582		Automatic greasing - tank-system 1200 g grease tank capacity - filling through traditional zerk or fast filling system Greasing length and interval fully adjusted on the monitor Tank level message on monitor	1,727.00		
		KNIFE SLOT FILLERS			
		Avoids filling knife slots with stones and dust when not cutting (precutter knives retracted). Requires removing precutter knives before installing			
8101		Knife slot fillers for MaxiCut HC13 Premium	221.00		

V461R RotoFlow/MaxiCut HC13 Premium variable chamber Continued

Code	Attachment Identifier	Description	List Price Suggested USD (\$)
		KNIFE SLOT FILLERSContinued	
8167		B-WRAP B-Wrap binding system For dry crops (straw, hay, etc.) Protects bales stored outside from rain and snow. Uses net binding system components.	No Added Cost
		Settings on monitor	
0.4.00		BALE EJECTION	745.00
8160		Bale unloading ramp Avoids presence of the bale under the tailgate while closing the chamber MANDATORY to run baler with Tractor-Baler Automation mode	745.00
		BRACKETS	
9732		Monitor support for John Deere 5XXX/6XXX/7XXX series tractors	175.00
9733		Universal monitor support - John Deere 5XXX/6XXX/7XXX series tractors excepted	175.00
8300		CHOCK BLOCKS Wheel chocks	133.00
6300			133.00
9055		MISCELLANEOUS Porte cetalog	No Added Cost
9000		Parts catalog	No Added Cost

V451R MaxiCut HC 25 Premium variable chamber round baler

Equipment for Base Machine

Frame Full frame design with independent bale chamber Feeding Pickup $2,2~\mathrm{m}$ $(2,12~\mathrm{m}$ DIN) Premium pickup Stainless steel strippers Cam track driven pickup 5 times bars with central spider and ball bearings 6 mm tines Windrow compressor roll and compressor rods Hydraulic pickup lift Adjustable downstop and floating High Capacity (HC) feeding system HC Premium rotor with converging augers on rotor axle 3 Hardox wear plate rotor tines per turn 25 knives - 40 mm space between knives 0/12/13/25 knives activated from monitor (2 independent sets) Knives individually spring loaded Knives double heat treated Full width + parallel kinematic drop floor Drop floor controlled from the cab Bale chamber Adjustable bale diameter from 0,8 m to 1.60 m setup on the monitor Bale chamber width: 1.21 m 2 front driven rolls + 1 driven starter roll 2 x 576 mm width endless belts 2 rubber coated driving rolls Bale density adjsutable on monitor Hydraulic pressure gauge on monitor Soft core pressure and diameter fully adjustable on monitor Cleaning rollers for wet conditions Greasable bearings 1-1/4-in Diamonds Heavy series bale chamber & feeder rotor drive chains Automatic chains lubrication (volumetric pump) Fast Release System - Bale unloading

Movable side sheets to release bales w/o contact Fast and light tailgate Rear protective curtain Net binding system Net binding system in front of the machine Self adjusting net roll brake Loading tray Loading capacity: 3 net rolls Compatible with CoverEdge and Edge to Edge net binding 2 plastic stops for non CoverEdge net rolls All settings on display Electrical system ISOBUS baler Monitor support not included Tractor-Baler Automation function activated (compatible with John Deere tractors only - see details below) Transmission 1000 rpm casted gearbox with crossbeam design Cam clutch safety PTO with wide angle, free rotation, and 50 h lubrication interval Axle Straight axle Attaching Adjustable tongue for lower or upper position hitch (turnbuckles) 2-gear jackstand Tractor requirements Minimum tractor hp = 100 hp (no knife - knives not engaged) Minimum tractor hp = 110 hp (13 knives engaged) Minimum tractor hp = 120 hp (25 knives engaged)

1 double-acting SCV is required for tailgate 1 double-acting SCV is required for the pickup

Code	Attachment Identifier	Description	List Price Suggested USD (\$)
		Select One Code From Each Required Category	
		BASE MACHINE	
0922C		V451R MaxiCut HC 25 Premium variable chamber round baler	81,568.00
		DESTINATION	
0184		Canada	No Added Cost
0202		USA	In Base Price
		OPERATOR'S MANUAL	
0409		English	In Base Price
0413		French	No Added Cost

V451R MaxiCut HC 25 Premium variable chamber round baler Continued

Code	Attachment Identifier	Description	List Price Suggested USD (\$)
		SHIPPING PREPARATION	
7703		Roll-on/roll-off (Ro-Ro) shipment Shipment with dismantled wheels (transportation wheels)	In Base Price
		GAUGE WHEELS	
1082		Standard (fixed) gauge wheels	In Base Price
1083		Caster gauge wheels	491.00
		TYING SYSTEM	
1430		Net binding only Net system on baler tailgate Loading capacity: 3 net rolls Compatible with CoverEdge and Edge to Edge net binding All settings on display 2 plastic stops for non CoverEdge net rolls	In Base Price
1470		Net + twine binding Net system on baler tailgate Loading capacity: 3 net rolls Compatible with CoverEdge and Edge to Edge net binding All settings on display 2 plastic stops for non CoverEdge net rolls 2 twine arms system Fully adjustable on display Capacity: 10 twine coils (5 on each baler side)	2,114.00
		POWER TAKE-OFF (PTO) DRIVELINE	
3541		1000 rpm transmission / 136 KW(185 Hp) / cam clutch/ 6 splines tractor side	In Base Price
3542		1000 rpm transmission / 136 KW (185Hp) / cam clutch/ 21 splines tractor side	No Added Cost
		DISPLAYS	
7309		No monitor delivered with baler Baler MUST be directly connected to ISOBUS tractor No harness included Information similar to Implement 7306 option code (Implement Display 1100) displayed. Tractor-Baler Automation capacity if teamed with compatible John Deere tractor.	No Added Cost
		WHEELS AND TIRES	
3026		500/55-20 tires 2.72 m overall baler width 508 mm width 1060 mm diameter	In Base Price
3034		520/55R22.5 tires 2.72 m overall baler width 515 mm width 1155 mm diameter	1,619.00
3029 600/50-22.5 tires 2.92 m overall baler width 605 mm width 1170 mm diameter		2,147.00	

V451R MaxiCut HC 25 Premium variable chamber round baler Continued

Code	Attachment Identifier	Description	List Price Suggested USD (\$)
		WHEELS AND TIRESContinued	
		BRAKING SYSTEM	
7022		No brakes	In Base Price
		LUTCUES	
		HITCHES To improve turning radius, reduce interference PTO transmission/baler tongue: Angled hitch is recommended when the baler tongue is in upper position (tractor trailer hitch) Straight hitch is recommended when the baler tongue is in lower position (tractor drawbar)	
5070		Clevis hitch 25 mm pin diameter For Canada (0184), and United States (0202) only	In Base Price
		SAFETY CHAIN	
9508		Safety chain Mandatory for Australia, New Zealand, Russia, Kazakhstan, Belarus, USA, and Canada	81.00
		ROAD LIGHTING	
7806		Road lighting for NA For Canada (0184), and United States (0202) only	625.00
		GREASING	
1580		Manual greasing - centralized greasing banks	In Base Price
1582		Automatic greasing - Tank system 1200 g grease tank capacity - filling through traditional zerk or fast filling system Greasing length and interval fully adjusted on the monitor Tank level message on monitor	1,727.00
		KNIFE SLOT FILLERS	
		Avoids filingl knife slots with stones and dust when not cutting (precutter knives retracted). Requires removing precutter knives before installing	
8100		Knife slot fillers for MaxiCut HC25 Premium	422.00
		B-WRAP	
8167		B-Wrap binding system For dry crops (straw, hay, etc) Protects bales stored outside from rain and snow. Uses net binding system components. Settings on monitor	No Added Cost
		BALE EJECTION	
8160		Bale unloading ramp Avoids presence of the bale under the tailgate while closing the chamber	745.00

V451R MaxiCut HC 25 Premium variable chamber round baler Continued

Code	Attachment Identifier	Description	List Price Suggested USD (\$)
		BALE EJECTIONContinued MANDATORY to run baler with Tractor-Baler Automation mode	
		BRACKETS	
9732		Monitor support for John Deere 5XXX/6XXX/7XXX series tractors	175.00
9733		Universal monitor support - John Deere 5XXX/6XXX/7XXX series tractors excepted	175.00
		CHOCK BLOCKS	
8300		Wheel chocks	133.00
		MISCELLANEOUS	
9055		Parts catalog	No Added Cost

V461R MaxiCut HC 25 Premium variable chamber round baler

Equipment for Base Machine

Frame Full frame design with independent bale chamber Pickup $2,2~\mathrm{m}^-$ (2,12 m DIN) Premium pickup Stainless steel strippers Cam track driven pickup 5 times bars with central spider and ball bearings 6 mm tines Windrow compressor roll and compressor rods Hydraulic pickup lift Adjustable downstop and floating High Capacity (HC) feeding system HC Premium rotor with converging augers on rotor axle 3 Hardox wear plate rotor tines per turn 25 knives - 40 mm space between knives 0/12/13/25 knives activated on monitor (2 independant sets) Knives individually spring loaded Knives double heat treated Full width + parallel kinematic drop floor Drop floor controlled from the cab Bale chamber Adjustable bale diameter from 0,8 m to 1.85 m setup on the monitor Bale chamber width: 1.21 m 2 front driven rolls + 1 driven starter roll 2 x 576 mm width endless belts 2 rubber coated driving rolls Bale density adjsytable on monitor Hydraulic pressure gauge on monitor Soft core pressure and diameter fully adjustable on monitor Cleaning rollers for wet conditions Greasable bearings 1-1/4-in Diamonds Heavy series bale chamber & feeder rotor drive chains Automatic chains lubrication (volumetric pump) Fast Release System - Bale unloading

French

0413

Movable side sheets to release bales w/o contact Fast and light tailgate Rear protective curtain Net binding system Net binding system in front of the machine Self adjusting net roll brake Loading tray Loading capacity: 3 net rolls Compatible with CoverEdge and Edge to Edge net binding 2 plastic stops for non CoverEdge net rolls All settings on display Electrical system ISOBUS baler Monitor support not included Tractor-Baler Automation function activated (compatible with John Deere tractors only - see details below) Transmission 1000 rpm casted gearbox with crossbeam design Cam clutch safety PTO with wide angle, free rotation, and 50 h lubrication interval Axle Straight axle Attaching Adjustable tongue for lower or upper position hitch (turnbuckles) 2-gear jackstand Tractor requirements Minimum tractor hp = 100 hp (no knife - knives not engaged) Minimum tractor hp = 110 hp (13 knives engaged)
Minimum tractor hp = 120 hp (25 knives engaged) 1 double-acting SCV is required for tailgate 1 double-acting SCV is required for the pickup

No Added Cost

Code	Attachment Identifier	Description	List Price Suggested USD (\$)
		Select One Code From Each Required Category	
0952C		BASE MACHINE V461R MaxiCut HC 25 Premium variable chamber round baler	90,615.00
00020		V-FOTTC MIDALOGICTIO 20 1 Termium Variable Grambor Touria baret	30,010.00
		DESTINATION	
0184		Canada	No Added Cost
0202		USA	In Base Price
		OPERATOR'S MANUAL	
0409		English	In Base Price

V461R MaxiCut HC 25 Premium variable chamber round baler Continued

Code	Attachment Identifier	Description	List Price Suggested USD (\$)
		SHIPPING PREPARATION	
7703		Roll-on/roll-off (Ro-Ro) shipment Shipment with dismantled wheels (transportation wheels)	In Base Price
		GAUGE WHEELS	
1082		Standard (fixed) gauge wheels	In Base Price
1083		Caster gauge wheels	491.00
		TYING SYSTEM	
1430		Net binding only Net system on baler tailgate Loading capacity: 3 net rolls Compatible with CoverEdge and Edge to Edge net binding All settings on display 2 plastic stops for non CoverEdge net rolls	In Base Price
1470		Net + twine binding 2 twine arms system Fully adjustable on display Capacity: 10 twine coils (5 on each baler side) Net system on baler tailgate Loading capacity: 3 net rolls Compatible with CoverEdge and Edge to Edge net binding All settings on display 2 plastic stops for non CoverEdge net rolls	2,114.00
		POWER TAKE-OFF (PTO) DRIVELINE	
3541		1000 rpm transmission / 136 KW(185 Hp) / cam clutch/ 6 splines tractor side	In Base Price
3542		1000 rpm transmission / 136 KW (185Hp) / cam clutch/ 21 splines tractor side	No Added Cost
		DISPLAYS	
7309		No monitor delivered with baler Information similar to Implement 7306 option code (Implement Display 1100) displayed. Tractor-Baler Automation capacity if teamed with compatible John Deere tractor. Baler MUST be directly connected to ISOBUS tractor No harness included	No Added Cost
		WHEELS AND TIRES	
3026		500/55-20 tires 508 mm width 1060 mm diameter 2.72 m overall baler width	In Base Price
3034		520/55R22.5 tires 515 mm width 1155 mm diameter 2.72 m overall baler width	1,619.00
3029 600/50-22.5 tires 605 mm width 1170 mm diameter 2.92 m overall baler width		2,147.00	

V461R MaxiCut HC 25 Premium variable chamber round baler Continued

Code	Attachment Identifier	Description	List Price Suggested USD (\$)
		WHEELS AND TIRESContinued	
		BRAKING SYSTEM	
7022		No brakes	In Base Price
		HITCHES	
		To improve turning radius, reduce interference PTO transmission/baler tongue: Angled hitch is recommended when the baler tongue is in upper position (tractor trailer hitch) Straight hitch is recommended when the baler tongue is in lower position (tractor drawbar)	
5070		Clevis hitch For Canada (0184), and United States (0202) only 25 mm pin diameter	In Base Price
		SAFETY CHAIN	
9508		Safety chain Mandatory for Australia, New Zealand, Russia, Kazakhstan, Belarus, USA, and Canada	81.00
		ROAD LIGHTING	
7806		Road lighting for NA For Canada (0184), and United States (0202) only	625.00
		GREASING	
1580		Manual greasing - centralized greasing banks	In Base Price
1582		Automatic greasing - Tank system 1200 g grease tank capacity - filling through traditional zerk or fast filling system Greasing length and interval fully adjusted on the monitor Tank level message on monitor	1,727.00
		KNIFE SLOT FILLERS	
		Avoids filingl knife slots with stones and dust when not cutting (precutter knives retracted). Requires removing precutter knives before installing	
8100		Knife slot fillers for MaxiCut HC25 Premium	422.00
		B-WRAP	
8167		B-Wrap binding system Uses net binding system components. Settings on monitor For dry crops (straw, hay, etc) Protects bales stored outside from rain and snow.	No Added Cost
		BALE EJECTION	
8160 Bale unloading ramp MANDATORY to run baler with Tractor-Baler Automation mode		Bale unloading ramp	745.00

V461R MaxiCut HC 25 Premium variable chamber round baler Continued

Code	Attachment Identifier	Description	List Price Suggested USD (\$)
		BALE EJECTIONContinued Avoids presence of the bale under the tailgate while closing the chamber	
		BRACKETS	
9732		Monitor support for John Deere 5XXX/6XXX/7XXX series tractors	175.00
9733		Universal monitor support - John Deere 5XXX/6XXX/7XXX series tractors excepted	175.00
		CHOCK BLOCKS	
8300		Wheel chocks	133.00
		MISCELLANEOUS	
9055		Parts catalog	No Added Cost

560M Round Baler

Equipment for Base Machine

61.6 In. (1565mm) Wide Up to 72 In. (1829mm) Diameter Bale Weighing up to 2200 lb. (998kg)

Eight 7 In. (178mm) Wide, DiamondTough Triple Weave Belts Diamond Tread Friction Surface Belts Mato, Plate-Type Belt Splices

Regular Pickup: 61.4 In. (1.6 M), Inside 71 In. (1.8 M), Flare to Flare Roller Chain with V-Belt Drive Four-Bar Pickup Reel, 96 Teeth Adjustable Contoured Hay Compressors Adjustable Height Control Side Flare Crop Guides

Constant Velocity 540 RPM PTO Tractor Hookup - Free-Rotation, Lockback Collar, Slip Clutch Protected

Adjustable Hydraulic Density Control with Pressure Gauge

Large Feed Opening Powered Roundbar Starter Roll

Staggered Belt Roll

Roll Bearing Protectors

Electric Twine Wrap-Double Arm Adjustable, Self-Activated Visual Twine Movement Indicator Adjustable Twine Guides Eight Ball Twine Storage

14L x 16.1, 8PR Hi-Flotation Tires Adjustable Wheel Spindles

Screw-type Jack

Mechanical Bale Diameter Indicator

Hinged Shields

Hydraulic Gate Lockout

Flashing Warning Lights with Turning Signal

10,000 lbs. (45 kN) Safety Chain

Bale-Trak Pro Monitor/Controller: (Less Mounting Brackets) Monitor Functions:

Gate Latched

Ready Bale Shape Indicators

Near Full Size Alert

Full Bale Alarm

Bale Full-Size

Wrap Started

Oversize Bale Alert

Gate Partially Open-Stop

Display Bale Size Out of Net

Net Cutoff Selection of Twine or Net

On Board Diagnostics

Bale Counter

Low Voltage Indicator

Display Error Codes

Bale Size Calibration

Manual Actuator Movement with Electronic Bypass Controller Functions: Net or Twine Application

Auto Wrap Cycle Control of Bale Size

Control of Twine Spacing/Net Wraps Number of End Wraps End Wrap Location $\,$

Control of Soft Core (Connects to Tractor 3-Terminal Convenience Outlet)

For tractors not equipped with a Convenience Outlet, order AFH210360, 3-Terminal Convenience Outlet Wiring Harness from Parts. Balers equipped with Hydraulic Pickup Lift require tractor with two SCV's

			List Price
	Attachment		Suggested
Code	Identifier	Description	USD (\$)

Select One Code From Each Required Category

BASE MACHINE

2470E 560M Round Baler 46,828.00

DESTINATION

North America

0202 United States In Base Price

560M Round Baler

Code	Attachment Identifier	Description	List Price Suggested USD (\$)
0184		DESTINATIONContinued Canada	No Added Cost
		OPERATOR'S MANUAL AND DECALS	
0409		English	No Added Cost
0443		English/Spanish (U.S. ONLY) English and Spanish operator manual and bilingual decals.	No Added Cost
0413		French (Canada ONLY) French operator manual and text free decals.	No Added Cost
0437		Spanish Spanish operator manual and text free decals.	No Added Cost
0448		English No Text English operator manual and text free decals.	No Added Cost
		BALER CONFIGURATION	
0501		Dry Hay Baler Configuration 560M Dry Hay Baler Configuration COMMON, ADJUSTABLE CLEVIS 2.2M MegaWide Plus Pickup SLIP CLUTCH ALERT BaleTrac Pro Display MegaWide Plus Rotor MegaWide Plus Baffle and Compression Rack TWINE	In Base Price
0502		SILAGE Baler Configuration 560M Silage Baler Configuration SILAGE IDENTIFIER DECALS MAIN FRAME, 5X6 BALER AUGER, 560 SILAGE PARTS TONGUE, COMMON, ADJUSTABLE CLEVIS Bale Trac Pro Display	2,367.00
		POWER TAKE-OFF (PTO) DRIVELINE	
1010		540 rpm Power Take-Off (PTO) Hookup With Slip Clutch	In Base Price
1020		35 mm (1-3/8 in.) 1000 rpm Power Take-Off (PTO) Hookup With Slip Clutch	No Added Cost
1030		45 mm (1-3/4 in.) 1000 rpm Power Take-Off (PTO) Hookup With Cam Clutch With Slip Clutch	158.00
		BALE EJECTION	
4000		Bale Push Bar	1,668.00
4050		Accumulator Ready Accumulator Ready Baler will include Push Bar A-Arms and hardware.	823.00

560M Round Baler

Code	Attachment Identifier	Description	List Price Suggested USD (\$)
		BALE EJECTIONContinued	
4095		Less Push Bar	In Base Price
		WRAPPING SYSTEM	
5500		Surface Wrap CoverEdge Surface Wrap, with Twine	7,313.00
5550		CoverEdge Surface Wrap, Less Twine	5,732.00
5595		Twine Wrap Twine Only, Less CoverEdge Surface Wrap	In Base Price
		WHEELS AND TIRES	
2020		14L x 16.1 in., 8 PR HiFlow tires	In Base Price
2030		21.5L - 16.1 in. Hi-Flotation Tires	1,691.00
		PICKUP	
3000		Regular Pickup Includes Gate Crop Deflector when ordered WITH CoverEdge Surface Wrap (Code 5500). See Gate Crop Deflector Kit (BE31105) in 'Attachments for Field Conversion' section for orders LESS CoverEdge Surface Wrap (Code 5595).	In Base Price
3020		MegaWidePlus Pickup With Slip-Clutch Alert and Compensation Includes Pickup Gauge Wheels, Right and Left. Includes Pickup Gauge Wheels, Right and Left.	4,964.00
		PACKAGE CONFIGURATIONS	
0901		0901 Round Baler Package 560M 0901 Round Baler Package 1. 0501 DRY HAY Baler Configuration 2. 1010 540 RPM PTO Hookup (CV) with Slip Clutch 3. 2020 14L x 16.1, 8PR, Hi-Flo Tires 4. 3000 Regular Pickup with Twine System 5. 4000 Pushbar or 4050 Bale Accumulator Ready or 4095 Less Pushbar 6. 5500 CoverEdge Surface Wrap with Twine	No Added Cost
0902		0902 Round Baler Package 560M 0902 Round Baler Package 1. 0501 DRY HAY Baler Configuration 2. 1010 540 RPM PTO Hookup (CV) with Slip Clutch 3. 2020 14L x 16.1, 8PR, Hi-Flo Tires 4. 3000 Regular Pickup with Twine System 5. 4000 Pushbar or 4050 Bale Accumulator Ready or 4095 Less Pushbar 6. 5550 CoverEdge Surface Wrap Only	No Added Cost
0903		0903 Round Baler Package 560M 0903 Round Baler Package 1. 0501 DRY HAY Baler Configuration 2. 1010 540 RPM PTO Hookup (CV) with Slip Clutch 3. 2020 14L x 16.1, 8PR, Hi-Flo Tires	No Added Cost

560M Round Baler

Code	Attachment Identifier	Description	List Price Suggested USD (\$)
		PACKAGE CONFIGURATIONSContinued 4. 3000 Regular Pickup with Twine System 5. 4000 Pushbar or 4050 Bale Accumulator Ready or 4095 Less Pushbar 6. 5595 Less Surface Wrap - Twine Only	
0904		0904 Round Baler Package 560M 0904 Round Baler Package 1. 0501 DRY HAY Baler Configuration 2. 1010 540 RPM PTO Hookup (CV) with Slip Clutch 3. 2020 14L x 16.1, 8PR, Hi-Flo Tires 4. 3020 MegaWide Pickup 5. 4000 Pushbar or 4050 Bale Accumulator Ready or 4095 Less Pushbar 6. 5500 CoverEdge Surface Wrap with Twine	No Added Cost
0905		0905 Round Baler Package 560M 0905 Round Baler Package 1. 0501 DRY HAY Baler Configuration 2. 1010 540 RPM PTO Hookup (CV) with Slip Clutch 3. 2020 14L x 16.1, 8PR, Hi-Flo Tires 4. 3020 MegaWide Pickup 5. 4000 Pushbar or 4050 Bale Accumulator Ready or 4095 Less Pushbar 6. 5550 CoverEdge Surface Wrap Only	No Added Cost
0906		0906 Round Baler Package 560M 0906 Round Baler Package 1. 0501 DRY HAY Baler Configuration 2. 1010 540 RPM PTO Hookup (CV) with Slip Clutch 3. 2020 14L x 16.1, 8PR, Hi-Flo Tires 4. 3020 MegaWide Pickup 5. 4000 Pushbar or 4050 Bale Accumulator Ready or 4095 Less Pushbar 6. 5595 Less Surface Wrap - Twine Only	No Added Cost
0920		920 Round Baler Package 560M 0920 Round Baler Package 1. 0501 DRY HAY Baler Configuration or 0502 SILAGE Baler Configuration 2. 1010 540 RPM PTO Hookup (CV) with Slip Clutch 3. 2030 21.5 - 16.1 8 Ply Tires 4. 3020 MegaWide Pickup 5. 4000 Pushbar or 4050 Bale Accumulator Ready or 4095 Less Pushbar 6. 5500 CoverEdge Surface Wrap With Twine	No Added Cost
0921		0921 Round Baler Package 560M 0921 Round Baler Package 1. 0501 DRY HAY Baler Configuration or 0502 SILAGE Baler Configuration 2. 1010 540 RPM PTO Hookup (CV) with Slip Clutch 3. 2030 21.5 - 16.1 8 Ply Tires 4. 3020 MegaWide Pickup 5. 4000 Pushbar or 4050 Bale Accumulator Ready or 4095 Less Pushbar 6. 5550 CoverEdge Surface Wrap Only	No Added Cost
0922		0922 Round Baler Package 560M 0922 Round Baler Package 1. 0501 DRY HAY Baler Configuration or 0502 SILAGE Baler Configuration 2. 1020 1 3/8 In. 1000 RPM PTO Hookup (CV) with Slip Clutch 3. 2030 21.5 - 16.1 8 Ply Tires 4. 3020 MegaWide Pickup 5. 4000 Pushbar or 4050 Bale Accumulator Ready or 4095 Less Pushbar 6. 5500 CoverEdge Surface Wrap With Twine	No Added Cost
0923		0923 Round Baler Package 560M 0923 Round Baler Package 1. 0501 DRY HAY Baler Configuration or 0502 SILAGE Baler Configuration 2. 1020 1 3/8 In. 1000 RPM PTO Hookup (CV) with Slip Clutch 3. 2030 21.5 - 16.1 8 Ply Tires	No Added Cost

560M Round Baler

Code	Attachment Identifier	Description	List Price Suggested USD (\$)
		PACKAGE CONFIGURATIONSContinued 4. 3020 MegaWide Pickup 5. 4000 Pushbar or 4050 Bale Accumulator Ready or 4095 Less Pushbar 6. 5550 CoverEdge Surface Wrap Only	
0924		0924 Round Baler Packages 560M 0924 Round Baler Package 1. 0501 DRY HAY Baler Configuration or 0502 SILAGE Baler Configuration 2. 1030 1 3/4 In. 1000 RPM PTO Hookup (CV) with Slip Clutch 3. 2030 21.5 - 16.1 8 Ply Tires 4. 3020 MegaWide Pickup 5. 4000 Pushbar or 4050 Bale Accumulator Ready or 4095 Less Pushbar 6. 5500 CoverEdge Surface Wrap With Twine	No Added Cost
0925		0925 Round Baler Package 560M 0925 Round Baler Package 1. 0501 DRY HAY Baler Configuration or 0502 SILAGE Baler Configuration 2. 1030 1 3/4 In. 1000 RPM PTO Hookup (CV) with Slip Clutch 3. 2030 21.5 - 16.1 8 Ply Tires 4. 3020 MegaWide Pickup 5. 4000 Pushbar or 4050 Bale Accumulator Ready or 4095 Less Pushbar 6. 5550 CoverEdge Surface Wrap Only	No Added Cost
0907		0907 Round Baler Package 560M 0907 Round Baler Package 1. 0501 DRY HAY Baler Configuration 2. 1010 540 RPM PTO Hookup (CV) with Slip Clutch 3. 2030 21.5 - 16.1 8 Ply Tires 4. 3020 MegaWide Pickup 5. 4000 Pushbar or 4050 Bale Accumulator Ready or 4095 Less Pushbar 6. 5595 Less Surface Wrap - Twine Only	No Added Cost
0908		0908 Round Baler Package 560M 0908 Round Baler Package 1. 0501 DRY HAY Baler Configuration 2. 1020 1 3/8 In. 1000 RPM PTO Hookup (CV) with Slip Clutch 3. 2020 14L x 16.1, 8PR, Hi-Flo Tires 4. 3020 MegaWide Pickup 5. 4000 Pushbar or 4050 Bale Accumulator Ready or 4095 Less Pushbar 6. 5500 CoverEdge Surface Wrap With Twine	No Added Cost
0909		0909 Round Baler Package 560M 0909 Round Baler Package 1. 0501 DRY HAY Baler Configuration 2. 1020 1 3/8 In. 1000 RPM PTO Hookup (CV) with Slip Clutch 3. 2020 14L x 16.1, 8PR, Hi-Flo Tires 4. 3020 MegaWide Pickup 5. 4000 Pushbar or 4050 Bale Accumulator Ready or 4095 Less Pushbar 6. 5550 CoverEdge Surface Wrap Only	No Added Cost
0910		0910 Round Baler Package 560M 0910 Round Baler Package 1. 0501 DRY HAY Baler Configuration 2. 1020 1 3/8 In. 1000 RPM PTO Hookup (CV) with Slip Clutch 3. 2020 14L x 16.1, 8PR, Hi-Flo Tires 4. 3020 MegaWide Pickup 5. 4000 Pushbar or 4050 Bale Accumulator Ready or 4095 Less Pushbar 6. 5595 Less Surface Wrap - Twine Only	No Added Cost
0911		0911 Round Baler Package 560M 0911 Round Baler Package 1. 0501 DRY HAY Baler Configuration 2. 1020 1 3/8 In. 1000 RPM PTO Hookup (CV) with Slip Clutch 3. 2030 21.5 - 16.1 8 Ply Tires	No Added Cost

560M Round Baler

Code	Attachment Identifier	Description	List Price Suggested USD (\$)
		PACKAGE CONFIGURATIONSContinued 4. 3020 MegaWide Pickup 5. 4000 Pushbar or 4050 Bale Accumulator Ready or 4095 Less Pushbar 6. 5595 Less Surface Wrap - Twine Only	
		B-WRAP	
8167		B-Wrap Factory Installed B-Wrap Kit	390.00
		DISPLAYS	
9011		Mounting Brackets for Monitor or Display or Controller - 5020, 5025, 6000, 7000, or 8000 Series Cab Tractors For mounting BaleTrak Pro monitor to 5020, 5025, 6000, 6005, 6010, 6015, 6020, 7000, 7010, 7020, or 8000 Series Cab Tractors.	82.00
9012		Mounting Brackets for Monitor or Display Controller - John Deere Sound-Gard Body Cab Tractors For mounting BaleTrak Pro monitor to John Deere tractors with Sound-Gard Body cab.	82.00
		HYDRAULIC PICKUP LIFT	
8100		Hydraulic Pickup Lift with Down Stop Balers with MegaWide Plus Pickup ONLY. Requires tractor equipped with two Selective Control Valve Functions. Balers with Regular Pickup ONLY. Requires tractor equipped with two Selective Control Valve Functions. Balers with MegaWide Plus Pickup ONLY. Requires tractor equipped with two Selective Control Valve Functions.	573.00
		PICKUP	
9002		Gathering Wheels Balers with Regular and MegaTooth Pickup ONLY.	1,813.00
9004		Pickup Gauge Wheels, Right and Left Balers with Regular Pickup ONLY. For Balers with Regular or MegaTooth Pickups.	648.00
		HIGH MOISTURE KITS	
9008		High Moisture Kit 1.52 m (5 ft) Wide. 1.21 m (4 ft) Wide. Includes starter roll scraper knife and #13 roll scraper.	840.00
		SIDE-SHEET ENHANCEMENTS	
9650		Side-Sheet Enhancement Kit Replaceable wear liners made from abrasion resistant steel. Intended for highly abrasive crops such as corn stalks and peanut hay. Includes liners and attaching hardware. Can be used to repair balers with already worn side-sheets.	1,736.00

560M Round Baler

Continued

Code	Attachment Identifier	Description	List Price Suggested USD (\$)
		DENSITY CONTROL	
9014		Variable Core Valve For 466, 566, 467, 567, 468, 568, 469, 569, 460 and 560 Models. Available only for machines ordered with option 5050-Electric Tie.	452.00
		GREASING SYSTEM	
9143		Non Premium Non Precutter Grease Bank X69 RE32314 Non Premium Non Precutter Grease Bank X69	574.00

ALLIED SUPPLIER INFORMATION

FOR TWINE OR BALEBIND-XL, COVEREDGE SURFACE WRAP, OR ZEBRA SURFACE WRAP CONTACT: TAMA USA

P.O. Box 506 Highway 61 & 155 Dubuque, IA 52001 Telephone: (800) 225-8946 Fax: (563) 583-3531

 $FOR\ PLATE\ TYPE\ BELT\ FASTENER\ TOOLING,\ PORTABLE\ BELT\ CUTTER,$

OR PORTABLE BELT SPLICE TOOLING CONTACT:

MATO Corporation 124 Appalachian Drive Beckley, WV 25801 Telephone: (800) 344-6286 Fax: (304) 255-2501

FOR AUTOMATIC CHAIN OILER CONTACT:

Suburban Machine & Manufacturing, Inc.

301 Chelsea Road Monticello, MN 55362 Telephone: (800) 782-5752 (763) 295-5635 Fax: (763) 295-6601 www.gosuburban.com

FOR BALER'S CHOICE PRESERVATIVE, PRESERVATIVE APPLICATOR,

AND NET WRAP LIGHT KIT CONTACT:

Harvest Tec, Inc. P.O. Box 63 Hudson, WI 54016 Telephone: (715) 386-9100 Fax: (715) 386-9509

Refer to the Agricultural Sales Manual for additional information.

CUSTOMER GOLD KEY PROGRAMS

The Gold Key Customer Experience Tour is a personal guided tour that provides you with the unique opportunity to watch a machine similar to the one you are purchasing during its final stages of manufacturing. This tour can be scheduled by visiting goldkey.deere.com, a part of the Dealer Advertising Resources site.

WEAR PARTS BOX

9660 Round Baler Wear Parts Box 2,436.00 25 of the most common wear parts for the John Deere 8, 9 and 0 Series 6 foot diameter balers.

560M Round Baler

Code	Attachment Identifier	Description	List Price Suggested USD (\$)
		WEAR PARTS BOXContinued Comes in a durable box that can be kept in the truck or the shop.	
		ATTACHMENTS FOR FIELD CONVERSION	
	BE32285	Bale Ejection Bale ramp Compatible with 459 Standard Round Baler. Requires 2200 PSI Tractor Hydraulics. Order BE32453 - Auxiliary Take-Up Arms if ordered as field installed attachment. Compatible with 4 ft x 5 ft Balers. Requires 2200 PSI Tractor Hydraulics.	1,852.40
	BE32453	Take up arms 459C Standard and PR Round Balers. Standard and PR Round Balers.	344.30
	BE32277	Baler Isobus Compatibility Tractor battery wiring harness for Non Isobus tractor For 30, 40, 50, 55, 60, or 70 Series Tractors or competitive tractor models without a current ISO Bus wiring harness installed. Requires a 3 terminal convenience outlet. Includes battery (AFH205692) harness and cab harness (AF205697). Due to restricted functionality, harness is recommended for Premium Round Baler use ONLY.	660.00
	BE31105	Crop Deflector Kits Crop deflector kit Included with balers ordered WITH CoverEdge Surface Wrap AND Regular pickup ONLY. Minimizes possible crop buildup in the corners of the rear gate. Recommended when baling cornstalks or other very dry, brittle crops. Can be field-installed on balers, new orders or previously shipped, built without factory-installed deflectors.	521.40
	BE23827	Density Control Variable core valve For all 450M and 550M configurations. For all 460M and 560M configurations. R Spec balers already have the Variable Core from the factory.	497.20
	BE32278	Displays Auxiliary International Standard Organization (ISO) Bus Harness For 6000, 7000, and 8000 Series Tractors without a current International Standard Organization (ISO) Bus wiring harness installed. Requires a 3 terminal convenience outlet. Includes battery harness (AFH205691) and cab harness (AFH205697). Due to restricted functionality harness is recommended for Premium Round Baler Use.	533.50
	BE30007	BaleTrak Pro Monitor less Mounting Brackets (order if second monitor is desired) "7" Series models. 1) Connects to Tractor 3-Terminal Convenience Outlet. For tractors not equipped with a Convenience Outlet, order AE50549, 3-Terminal Convenience Outlet Wiring Harness from Parts. 2) See Attachments for Field Conversion section to order Mounting Brackets.	1,716.00

560M Round Baler

Code	Attachment Identifier	Description	List Price Suggested USD (\$)
	A53254	ATTACHMENTS FOR FIELD CONVERSIONContinued L Mount Bracket "5", "6", "7", "8", "9" and "0" Series models.	52.81
	A54171	Mounting Bracket for Console "5", "6" or "7" Series models.	49.40
	E88560	Mounting Bracket for Monitor, Display, and Controller John Deere Sound-Gard Body Cab Tractors "5", "6", "7" or "8" Series models.	55.72
	BE23863	Mounting Brackets for Monitor, Display, and Controller 5000 or 6000 Series OS Tractors For mounting Electric Twine Control Module only to 5000 or 6000 Series Operator Station Tractor Roll-Over Protective Structure (ROPS). clamps to Roll-Over Protective Structure (ROPS).	97.90
		Ordering instructions for mounting Electric Twine Control Module:	
		For mounting the Electric Twine Control Module in John Deere 5000 (with Cab), 6000 and 7000 series Tractors with ComfortGard Cabs and on all 7000 series Open Station Tractors. Order the following brackets and hardware from parts: A54171, Console Mount Bracket 1 - 19M7784, Screw (M10 by 20) A53254, L Mount Bracket 2 - 19M7784, Screw (M10 by 20)	
		For mounting the Electric Twine Control Module in John Deere Tractors with Sound-Gard Body. Order the following plate and hardware from parts: E88560, Console Plate 2 - 03H1701, Cge. Bolt (.25 by .75) 2 - 24H1657, Washer (.33 by 1.25 by .109) 2 - 14H952, Wing Nut (.25)	
		For mounting the Electric Twine Control Module on Open Station John Deere 5000 and 6000 Series Tractors. Order BE23863, Mounting Brackets (clamps on Roll-Over Protection Structure (ROPS) Support). Also order the following brackets and hardware from parts: A54171, Console Mount Bracket 1 - 19M7784, Screw (M10 x 20) A53254, L Mount Bracket	
	BE23519	Mounting brackets for monitor or display controller - 5020, 5025, 6000, 7000, or 8000 Series Cab Tractors For mounting BaleTrak Pro monitor to 5020, 5025, 6000, 6005, 6010, 6015, 6020, 7000, 7010, 7020, or 8000 Series ComfortGard Cab Tractors.	90.20
	BE23599	Mounting brackets for monitor or display controller - John Deere Sound-Gard body cab tractors "6" or "7" Series models. For mounting BaleTrak Pro, BaleTrak Plus or BaleWatch monitor to John Deere tractors with Sound-Gard Body cab.	90.20
	BE23864	Mounting brackets for monitor or display or controller - 5000 or 5010 Series Cab Tractor For mounting BaleTrak Pro Monitor to 5000 or 5010 series Cab Tractor.	97.90
	BE24231	Mounting brackets for monitor or display or controller - 5020 Series Isolated Open Operator Station (IOOS) Tractors For mounting BaleTrak Pro monitor to 5020 Series Isolated Open Operator Station Tractors ONLY.	126.50

560M Round Baler

Code	Attachment Identifier	Description	List Price Suggested USD (\$)
	BE23840	ATTACHMENTS FOR FIELD CONVERSIONContinued Mounting brackets for monitor or display or controller - 6000 Series OS or 7000 Series Tractor For mounting BaleTrak Pro monitor to 6000 Series Operator Station Tractors (SN148721 and below) or ALL 7000 Series Tractors.	100.10
	BE23862	Mounting brackets for monitor or display or controller - 6000, 6010, 6020 Series OS Tractors For mounting BaleTrak Pro monitor to 6000, 6010, or 6020 Series Open Operator Station Tractors (Standard Models SN148722 and above or Low Profile models SN148787 and above).	188.10
	BE23963	Mounting brackets for monitor or display or controller - 6003, 6005, or 7005 Series OS Tractors "6" or "7" Series models. For mounting BaleTrak Pro monitor to 6403, 6603, 6405, 6605 or 7405 Open Operator Station Tractors.	207.90
	BE32317	Slip Clutch Alert and Automatic Compensation Requires BaleTrak Pro Monitor and MegaWidePlus or MegaTooth pickup. Included in MegaWidePlus (Code 3020) or MegaTooth Pickup (Code 3010) for MY2010 and later models. Included in base equipment for MY2010 and later models. Requires BaleTrak Pro Monitor and MegaWidePlus pickup. Included in MegaWidePlus Pickup (Code 3020) for MY2010 and later models.	346.50
	BE32327	Slip clutch alert and automatic compensation Requires BaleTrak Pro Monitor and MegaWidePlus or MegaTooth pickup. Included in MegaWidePlus (Code 3020) or MegaTooth Pickup (Code 3010) for MY2010 and newer models. Included in base equipment for MY2010 and later models. Requires BaleTrak Pro Monitor and MegaWidePlus pickup. Included in MegaWidePlus Pickup (Code 3020) for MY2010 and newer models.	402.60
	BE23622	Drawbar Rubber Drawbar Shield "6", "7" or "8" Series models.	60.50
	AL81724	Drawbar Drawbar Dropdown Lowers the height of drawbar by approximately 76 mm (3 In.).	503.80
	RE63147	Drawbar Dropdown For 7000 Series John Deere Tractors - 51 mm (2 In.) Drop. Not compatible with Hi-Crop models.	334.40
	TY15133	Fire Extinguisher Fire Extinguisher Mounting Bracket Required for TY25183. Also order four (4) 37M7058 Self-Tapping Screws from Parts. Required to mount TY25183 Fire Extinguisher. Also order (4) 37M7058 Self-Tapping Screws from Parts. Required for TY15132, TY15815, TY24793 or TY25183. Also order (4) 37M7058 Self-Tapping Screws from Parts.	64.16
	AFH207443	Fire Extinguisher Mounting Bracket Required to mount TY25183 Fire Extinguisher. Also order 03M7184, (5) 14M7298, (4) 19M7407, and (4) 24M7024 to mount bracket.	215.43

560M Round Baler

Code	Attachment Identifier	Description	List Price Suggested USD (\$)
	TY25183	ATTACHMENTS FOR FIELD CONVERSIONContinued Fire Extinguisher, Water Type (United States and Canada) Requires TY15133 Mounting Bracket and (4) 37M7058 Self-Tapping Screws from Parts. Requires AFH207443 Mounting Bracket and 03M7184, (5) 14M7298, (4) 19M7407, and (4) 24M7024 to mount bracket. Requires TY15133, Mounting Bracket.	167.86
	BE32712	Gauge Wheels Complete Gauge Wheels, Arms, Hardware and decal for MegaWide Plus pickups Gauge Wheels and Arms for the Mega Wide Plus PIckup	282.70
	BE31132	Gauge Wheel and Tire for Regular, MegaWide Plus and MegaWide HC2 Pickup This is just the wheel and tire that will fit on the Regular, MegaWide Plus and the MegaWide HC2 pickups.	151.80
	RE17282	Harnesses 7-terminal electrical outlet socket For tractor with no rear electrical outlet for implements.	97.90
	AE50549	Convenience Outlet (3-Pin) For use on tractors that do not have a convenience outlet or do not provide the required voltage for BaleTrak Pro Monitors through the tractor's convenience outlet. Wiring Harness connects directly to the battery.	98.02
	AA37254	Harness, Convenience Outlet For adapting "5" and "6" Series monitors/displays/controllers with 3-Terminal female connector to 2-Terminal female tractor convenience outlet. For adapting Electrical Controls to 2-Terminal Convenience Outlet. Not for use with BaleTrak Pro.	145.72
	AE50531	Harness, Convenience Outlet For adapting "5" and "6" Series monitors/displays/controllers with 2-Terminal male connectors to 3-Terminal female tractor convenience outlet.	110.87
	BE24260	Hitches Safety chain for towed equipment, 4535.924 kg (10,000 lb) Order from JD Ottumwa Works.	45.10
	SW700-1510	Hydraulic Pickup Lift Fasse Hydraulic Multiplier Valve 1) For tractors with only one Selective Control Valve (SCV). 2) Includes International Standard Organization (ISO) hydraulic couplers and switch box. 3) For non International Standard Organization (ISO) tractors, appropriate couplers will need to be ordered through Parts.	475.96
	AE52498	Hydraulics Hydraulic Pressure Reduction Kit for High Flow and High Pressure Tractors 435 or 535 Round Balers.	262.07
	BE32686	Knives 14 KNIFE BUNDLE REPLACEMENTS	415.80
	BE32685	21 KNIFE BUNDLE REPLACEMENTS	621.50

560M Round Baler

Code	Attachment Identifier	Description	List Price Suggested USD (\$)
		ATTACHMENTS FOR FIELD CONVERSIONContinued	
	BE24158	Miscellaneous Adjustable twine guide, left side 447/448, 457/458, 457SS/458SS Models Left-hand.	161.70
	BE32259	Auxiliary take-up roller For all 5 foot wide, "6", "7", "8", "9" and "0" Series models. Eliminates flipping and twisting of belts in hilly conditions.	597.30
	BE32258	Auxiliary take-up roller For all 4 foot wide, "6", "7", "8", "9" and "0" Series models except the 459 Standard and 459 and 450E models. Eliminates flipping and twisting of belts in hilly conditions.	587.40
	BE22696	Bale counter Full kit includes bale counter and hardware to mount counter.	69.30
	BE32291	Bale ramp Compatible with 5 ft x 5 ft Balers. Requires 2200 PSI Tractor Hydraulics.	1,602.70
	BE32284	Bale ramp - Spring loaded Compatible with 4 ft x 5 ft Balers. Requires 2200 PSI Tractor Hydraulics.	1,399.20
	BE32448	BaleTrak Pro monitor LESS mounting brackets (order if second monitor is desired) 1) Connects to Tractor 3-Terminal Convenience Outlet. For tractors not equipped with a Convenience Outlet, order AE50549, 3-Terminal Convenience Outlet Wiring Harness from Parts. 2) See Attachments for Field Conversion section to order Mounting Brackets.	1,648.90
	BE32262	Drawbar Shield	60.50
	RE20352	Exterior Convex Rearview Mirror with Mounting Bracket for John Deere Tractors with Sound-Gard Body Order from Waterloo.	197.06
	BE23893	Gathering wheels Balers with Regular and MegaTooth Pickup ONLY. 6, 7, 8, 9 and 0 Series models with Regular and MegaTooth Pickup ONLY.	1,994.30
	BE23828	High moisture kit - 1.2192-m (4-ft.) wide 1.21 m (4-ft) Wide.	924.00
	BE23829	High moisture kit - 1.524-m (5-ft.) wide 1.52 m (5 ft) Wide.	924.00
	AE57344	Hitch Kit for 2 In. Thick Tractor Drawbar For adapting baler hitch to 2 In. thick tractor drawbars.	434.77
	TY16055	Implement Warning Lights	171.71
	AE43296	Lacer Vise for Extra Service Life Belt Fasteners	267.04
	BE23861	Mounting brackets for monitor or display or controller - 5000, 5010, or 5020 Series OS Tractors For mounting BaleTrak Pro monitor to 5000, 5010, or 5020 Series Open Operator Station Tractors (Straddle Mount Open Operator Station ONLY for 5020 Series models).	94.60

560M Round Baler

			List Balan
Code	Attachment Identifier	Description	List Price Suggested USD (\$)
	BE32182	ATTACHMENTS FOR FIELD CONVERSIONContinued PTO Driveline, 1-3/4 In. 1000 RPM Telescoping Tractor Hookup with Slip Clutch For 8 Series Models and Older-435, 535, 466, 466 Silage, 566, 467, 467 Silage, 567, 468, 468 Silage, and 568 Models.	1,929.40
	BE32186	PTO Driveline, 1-3/8 In. 1000 RPM Telescoping Tractor Hookup with Slip Clutch For 8 Series Models and Older-435, 535, 466, 466 Silage, 566, 467, 467 Silage, 567, 468, 468 Silage, and 568 Models.	1,712.70
	BE32185	PTO Driveline, 540 RPM Telescoping Tractor Hookup with Slip Clutch For 8 Series Models and Older - 435, 535, 466, 466 Silage, 566, 467, 467 Silage, 567, 468, 468 Silage and 568 Balers.	1,712.70
	BE31145	Pickup Gauge Wheels, Right and Left "6" or "7" Series models. Balers with Regular or MegaTooth Pickup ONLY.	712.80
	BE24261	Safety chain for towed equipment, 9071.8474 kg (20,000 lb)	93.50
	BE32141	Side-sheet enhancement kit Side enhancement sheets for 467 and 567 round balers only.	1,860.10
	BE31183	Silage special kit - 1.2192-m (4-ft.) wide Includes staggered belt roll auger kit and starter roll scraper knife. Recommended for bailing silage hay and very dry britte crops. For 456, 466, 457, 458 and 468 Models.	1,247.40
	BE24159	Variable core valve	497.20
	BE32298	Variable core valve Available only for machines ordered with option 5050 - Electric Tie.	477.40
	BE32310	Pickup Corn cob filler plates 8, 9 and 0 Series Models only with MegaWide Pickup with Roller Baffle. For improved tooth life and prevention of corn cobs lodging in pickup. Not compatible to the HC2 Precutter feed system.	402.60
	BE32257	Corn stalk compression rack 8, 9 and 0 Series Models only with MegaWide Pickup with Roller Baffle. For improved capacity in chopped (fluffy) cornstalks. This is not compatible to the HC2 Precutter feed systems.	672.10
	BE32241	Hydraulic pickup lift with down stop Balers with Regular Pickup ONLY. 1) Requires tractor equipped with two Selective Control Valve Functions, OR 2) Requires three Tractor Selective Control Valve Functions if baler has Hydraulic Twine Wrap.	625.90
	BE32240	Hydraulic pickup lift with down stop Balers with MegaWidePlus Pickup ONLY. 1) Requires tractor equipped with two Selective Control Valve Functions, OR 2) Requires three Tractor Selective Control Valve Functions if baler has Hydraulic Twine Wrap.	625.90
	BE31133	Regular Pickup Gauge Wheel kit Gauge Wheel and Arm attachment for Regular Pickups only.	324.50

560M Round Baler

Code	Attachment Identifier	Description	List Price Suggested USD (\$)
		ATTACHMENTS FOR FIELD CONVERSION Continued	
	BE32287	Power Take-off (Pto) Driveline Power take-off (PTO) driveline, 34.925-mm (1 3/8-in.) 1000 rpm telescoping tractor hookup with cam clutch 469, 569 premium Baler models.	2,252.80
	BE32271	Power take-off (PTO) driveline, 34.925-mm (1 3/8-in.) 1000 rpm telescoping tractor hookup with slip clutch For 9 Series - 469, 469 Silage, 569 and 559 Silage Balers.	1,811.70
	BE32272	Power take-off (PTO) driveline, 44.45-mm (1 3/4-in.) 1000 rpm telescoping tractor hookup with slip clutch Driveshaft with friction clutch 1 3/4" 1000 RPM - 467, 567, 468, 468S, 568, 569, 569SS	2,007.50
	BE32286	Power take-off (PTO) driveline, 540 rpm telescoping tractor hookup with cam clutch 469, 569 premium Baler models.	2,252.80
	BE32270	Power take-off (PTO) driveline, 540 rpm telescoping tractor hookup with slip clutch For 9 Series - 459, 459 Silage, 559, 559 Silage, 469, 469 Silage, 569 and 569 Silage Balers.	1,823.80
	BE32101	Side-sheet Enhancements Side-sheet enhancement kit For 468, 468 Silage Special, 568, 469, 469 Silage Special, 569, 460M and 560M Dry and Silage configurations. Replaceable wear liners made from abrasion resistant steel. Intended for highly abrasive crops such as corn stalks and peanut hay. Includes liners and attaching hardware. Can be used to repair balers with already worn side-sheets.	1,909.60
	BE32442	Silage Special Kits Silage special kit - 1.2192-m (4-ft.) wide Includes staggered belt roll auger kit and starter roll scraper knife. Recommended for baling Silage hay and very dry brittle crops.	1,885.40
	BE32443	Silage special kit - 1.524-m (5-ft.) wide Includes staggered belt roll auger kit and starter roll scraper knife. Recommended for baling Silage hay and very dry brittle crops.	2,080.10
	BE32551	Surface Wrap Premium b-wrap kit The B-wrap Kit is required to use B-wrap material. Balers must be Model Year 2013 or Model Year 2014, 469 or 569 Premium Round Balers with an International Standard Organization (ISO) BUS monitor. *Note: The Premium B-wrap kit is factory installed on all Model Year 2015, 469 and 569 Premium Round Balers.	474.10
	BE32467	Standard b-wrap kit The B-wrap kit is required to use B-wrap material. Balers must be 7, 8, or 9 Series (non premium) with a BaleTrak Pro monitor. The speed compensation/slip clutch alert kit is also required. This kit will also accommodate 0 Series Round balers. Wiring harnesses for the 0 Series comes from the factory with the B-Wrap integration and not all of this kit will be used for the 0 series balers ONLY. See www.ambraco.com for more details regarding the B-Wrap material only.	474.10

560M Round Baler

Code	Attachment Identifier	Description	List Price Suggested USD (\$)
		ATTACHMENTS FOR FIELD CONVERSION Continued	
	BE24157	Twine Wrap Adjustable twine guides (includes left and right-hand twine guides) <i>Left-hand and right-hand.</i> 547, 557 and 558, 567 and 568 Model.	218.90
	BE31125	Wheels And Tires 21.5 L - 16.1 in. Hi-flotation tire conversion For MegaWide or MegaWidePlus Pickups ONLY. Will cause feeding problems with Regular or MegaTooth Pickups. Includes set of 21.5L-16.1 in. tires/wheels, required 8-bolt hub and spindle assemblies, and attaching parts.	4,516.60

560M Round Baler Continued THIS PAGE INTENTIONALLY LEFT BLANK

560M Precutter Round Baler

Equipment for Base Machine

61.6 In. (1565mm) Wide Up to 72 In. (1829mm) Diameter Bale Weighing up to 2500 lb. (1133kg)

Eight 7 In. (178mm) Wide, DiamondTough Triple Weave

Belts Diamond Tread Friction Surface Belts

Mato, Plate-Type Belt Splices

MegaWide HC2 Feed System:

 $2.2\ \mathrm{M}$ wide pickup Flare to Flare

20 knives Drop floor

Third drive Roll

Centralized grease banks

Driven silage auger

Auxiliary take up roller

External belt guides

Starter roll scraper knife

Roller Chain Four-Bar Pickup Reel

96 Teeth

Adjustable Contoured Hay Compressors

Adjustable Height Control Side Flare Crop Guides

Constant Velocity 1000 RPM PTO Tractor Hookup -

Free-Rotation Lockback Collar

Cut-out Clutch Protected

Adjustable Hydraulic Density Control with Pressure

Gauge

Large Feed Opening Powered Roundbar Starter Roll

Staggered Belt Roll

Roll Bearing Protectors

Electric Twine Wrap-Double Arm Adjustable, Self-Activated Visual Twine Movement Indicator Adjustable Twine Guides Eight Ball Twine Storage

14L x 16.1, 8PR Hi-Flotation Tires Adjustable Wheel

Spindles

Screw-type Jack

Mechanical Bale Diameter Indicator

Hinged Shields

Hydraulic Gate Lockout

Flashing Warning Lights with Turning Signal

10,000 lbs. (45 kN) Safety Chain

Bale-Trak Pro Monitor/Controller: (Less Mounting

Brackets) Monitor Functions:

Gate Latched-Ready Bale Shape Indicators

Near Full Size Alert Full Bale Alarm

Bale Full-Size Wrap Started

Oversize Bale Alert

Gate Partially Open-Stop

Display Bale Size

Out of Net Net Cutoff

Selection of Twine or Net

On Board Diagnostics Bale Counter

Low Voltage Indicator Display Error Codes

Bale Size Calibration

Manual Actuator Movement with Electronic Bypass Controller Functions

Net or Twine Application

Auto Wrap Cycle

Control of Bale Size

Control of Twine Spacing/Net Wraps Number of End

Wraps End Wrap Location

Control of Soft Core (Connects to Tractor

3-Terminal Convenience Outlet)

For tractors not equipped with a Convenience Outlet, order AFH210360, 3-Terminal Convenience Outlet Wiring Harness from Parts. Balers equipped with Hydraulic Pickup Lift require tractor with two

560M Precutter Round Baler

Continued

Code	Attachment Identifier	Description	List Price Suggested USD (\$)
		Select One Code From Each Required Category]
		BASE MACHINE	
2475E		560M Precutter Round Baler	84,132.00
		DESTINATION	
0202		North America United States	In Base Price
0184		Canada	No Added Cost
0400		OPERATOR'S MANUAL AND DECALS	No Added Cook
0409		English	No Added Cost
0443		English/Spanish (U.S. ONLY) English and Spanish operator manual and bilingual decals.	No Added Cost
0413		French (Canada ONLY) French operator manual and text free decals.	No Added Cost
0437		Spanish Spanish operator manual and text free decals.	No Added Cost
0448		English No Text English operator manual and text free decals.	No Added Cost
		BALER CONFIGURATION	
0503		Precutter Baler Configuration 560M Precutter Baler Configuration 20 KNIFE 5X6 SILAGE PRECUTTER 2.2 METER PICKUP HYDRAULIC DROP FLOOR PRECUTTER TONGUE ROUND BALER 1000 RPM PRECUTTER GEARBOX SLIP CLUTCH ALERT MONITOR, BALETRAK PRO PRECUTTER IDENTIFIER DECALS MEGAWIDE PLUS GAUGE WHEEL 3RD ROLL DRIVE 5X6 21.5L-16.1 Tires, Precutter SILAGE PARTS GREASE BANKS NET AND TWINE MAIN DRIVELINE CUT OUT CLUTCH	In Base Price
		POWER TAKE-OFF (PTO) DRIVELINE	

35 mm (1-3/8 in.) 1000 rpm Power Take-Off (PTO) Hookup With Cam Clutch

In Base Price

1020

560M Precutter Round Baler

Continued

Code	Attachment Identifier	Description	List Price Suggested USD (\$)
1030		POWER TAKE-OFF (PTO) DRIVELINEContinued 45 mm (1-3/4 in.) 1000 rpm Power Take-Off (PTO) Hookup With Cam Clutch	158.00
		BALE EJECTION	
4000		Bale Push Bar	1,668.00
4050		Accumulator Ready Accumulator Ready Baler will include Push Bar A-Arms and hardware.	823.00
4095		Less Push Bar	In Base Price
		WRAPPING SYSTEM	
5500		Surface Wrap CoverEdge Surface Wrap, with Twine	In Base Price
		WHEELS AND TIRES	
2030		21.5L - 16.1 in. Hi-Flotation Tires	In Base Price
		PICKUP	
3040		Precutter Pickup 5 FOOT PRECUTTER PICKUP PRECUTTER PICKUP GAUGE WHEELS Feed Unit, 5FT RB PRECUTTER ROTOR Feed Unit, RB PRECUTTER PICKUP DRIVES Feed Unit, RB PRECUTTER ROTOR DRIVES FEED UNIT, BAFFLE Feed Unit, 5FT RB PRECUTTER 20 KNIFE FLOOR	In Base Price
		PACKAGE CONFIGURATIONS	
0935		0935 Round Baler Package 560M 0935 Round Baler Package 1. 0503 PRECUTTER Baler Configuration 2. 1020 1-3/8 In. 1000 RPM PTO Hookup (CV) with Cam Clutch 3. 2030 21.5 L - 16.1 8 Ply 4. 3040 Precutter Pickup 5. 4000 Pushbar or 4050 Bale Accumulator Ready or 4095 Less Pushbar 6. 5500 CoverEdge Surface Wrap with Twine	No Added Cost
0936		0936 Round Baler Package 560M 0936 Round Baler Package 1. 0503 PRECUTTER Baler Configuration 2. 1030 1 3/4 In. 1000 RPM PTO Hookup (CV) with Cam Clutch 3. 2030 21.5 L - 16.1 8 Ply 4. 3040 Precutter Pickup 5. 4000 Pushbar or 4050 Bale Accumulator Ready or 4095 Less Pushbar 6. 5500 CoverEdge Surface Wrap with Twine	No Added Cost
		B-WRAP	
8167		B-Wrap Factory Installed B-Wrap Kit	390.00

Factory Installed B-Wrap Kit

560M Precutter Round Baler

Continued

Code	Attachment Identifier	Description	List Price Suggested USD (\$)
		B-WRAPContinued	
		DISPLAYS	
9011		Mounting Brackets for Monitor or Display or Controller - 5020, 5025, 6000, 7000, or 8000 Series Cab Tractors For mounting BaleTrak Pro monitor to 5020, 5025, 6000, 6005, 6010, 6015, 6020, 7000, 7010, 7020, or 8000 Series Cab Tractors.	82.00
9012		Mounting Brackets for Monitor or Display Controller - John Deere Sound-Gard Body Cab Tractors	82.00
		For mounting BaleTrak Pro monitor to John Deere tractors with Sound-Gard Body cab.	
		KNIFE HOLDER	
8110		Knife Storage Holder Option is only available for the Precutter Configuration	54.00
		KNIVES	
9121		21 Knife Replacement Bundle	565.00
9123		20 Knife-Blank Filler Bundle If the Precutter will not be used to cut and size crop, these blanks can replace the knives to fill the void and keep material out of the floor to allow for easier installation of the knives at a later date.	565.00
		SIDE-SHEET ENHANCEMENTS	
9650		Side-Sheet Enhancement Kit Replaceable wear liners made from abrasion resistant steel. Intended for highly abrasive crops such as corn stalks and peanut hay. Includes liners and attaching hardware. Can be used to repair balers with already worn side-sheets.	1,736.00
		DENSITY CONTROL	
9014		Variable Core Valve For 466, 566, 467, 567, 468, 568, 469, 569, 460 and 560 Models. Available only for machines ordered with option 5050-Electric Tie.	452.00

ALLIED SUPPLIER INFORMATION

FOR TWINE OR BALEBIND-XL, COVEREDGE SURFACE WRAP, OR ZEBRA SURFACE WRAP CONTACT: TAMA USA P.O. Box 506 Highway 61 & 155

Dubuque, IA 52001 Telephone: (800) 225-8946 Fax: (563) 583-3531

FOR PLATE TYPE BELT FASTENER TOOLING, PORTABLE BELT CUTTER, OR PORTABLE BELT SPLICE TOOLING CONTACT:
MATO Corporation
124 Appalachian Drive
Beckley, WV 25801

560M Precutter Round Baler

Continued

Code	Attachment Identifier	Description	List Price Suggested USD (\$)
		ALLIED SUPPLIER INFORMATIONContinued <i>Telephone:</i> (800) 344-6286 <i>Fax:</i> (304) 255-2501	
		FOR AUTOMATIC CHAIN OILER CONTACT: Suburban Machine & Manufacturing, Inc. 301 Chelsea Road Monticello, MN 55362 Telephone: (800) 782-5752 (763) 295-5635 Fax: (763) 295-6601 www.gosuburban.com	
		FOR BALER'S CHOICE PRESERVATIVE, PRESERVATIVE APPLICATOR, AND NET WRAP LIGHT KIT CONTACT: Harvest Tec, Inc. P.O. Box 63 Hudson, WI 54016 Telephone: (715) 386-9100 Fax: (715) 386-9509	
		Refer to the Agricultural Sales Manual for additional information.	
		CUSTOMER GOLD KEY PROGRAMS The Gold Key Customer Experience Tour is a personal guided tour that provides you with the unique opportunity to watch a machine similar to the one you are purchasing during its final stages of manufacturing. This tour can be scheduled by visiting goldkey.deere.com, a part of the Dealer Advertising Resources site.	
9660		WEAR PARTS BOX Round Baler Wear Parts Box 25 of the most common wear parts for the John Deere 8, 9 and 0 Series 6 foot diameter balers. Comes in a durable box that can be kept in the truck or the shop.	2,436.00
		ATTACHMENTS FOR FIELD CONVERSION	
	BE32285	Bale Ejection Bale ramp Compatible with 459 Standard Round Baler. Requires 2200 PSI Tractor Hydraulics. Order BE32453 - Auxiliary Take-Up Arms if ordered as field installed attachment. Compatible with 4 ft x 5 ft Balers. Requires 2200 PSI Tractor Hydraulics.	1,852.40
	BE32453	Take up arms 459C Standard and PR Round Balers. Standard and PR Round Balers.	344.30
	BE32277	Baler Isobus Compatibility Tractor battery wiring harness for Non Isobus tractor For 30, 40, 50, 55, 60, or 70 Series Tractors or competitive tractor models without a current ISO Bus wiring harness installed. Requires a 3 terminal convenience outlet. Includes battery (AFH205692) harness and cab harness (AF205697).	660.00

Due to restricted functionality, harness is recommended for Premium Round Baler use ONLY.

560M Precutter Round Baler

Code	Attachment Identifier	Description	List Price Suggested USD (\$)
		ATTACHMENTS FOR FIELD CONVERSIONContinued	
	BE31105	Crop Deflector Kits Crop deflector kit Included with balers ordered WITH CoverEdge Surface Wrap AND Regular pickup ONLY. Minimizes possible crop buildup in the corners of the rear gate. Recommended when baling cornstalks or other very dry, brittle crops. Can be field-installed on balers, new orders or previously shipped, built without factory-installed deflectors.	521.40
	BE23827	Density Control Variable core valve For all 450M and 550M configurations. For all 460M and 560M configurations. R Spec balers already have the Variable Core from the factory.	497.20
	BE32278	Displays Auxiliary International Standard Organization (ISO) Bus Harness For 6000, 7000, and 8000 Series Tractors without a current International Standard Organization (ISO) Bus wiring harness installed. Requires a 3 terminal convenience outlet. Includes battery harness (AFH205691) and cab harness (AFH205697). Due to restricted functionality harness is recommended for Premium Round Baler Use.	533.50
	BE30007	BaleTrak Pro Monitor less Mounting Brackets (order if second monitor is desired) "7" Series models. 1) Connects to Tractor 3-Terminal Convenience Outlet. For tractors not equipped with a Convenience Outlet, order AE50549, 3-Terminal Convenience Outlet Wiring Harness from Parts. 2) See Attachments for Field Conversion section to order Mounting Brackets.	1,716.00
	A53254	L Mount Bracket "5", "6", "7", "8", "9" and "0" Series models.	52.81
	A54171	Mounting Bracket for Console "5", "6" or "7" Series models.	49.40
	E88560	Mounting Bracket for Monitor, Display, and Controller John Deere Sound-Gard Body Cab Tractors "5", "6", "7" or "8" Series models.	55.72

560M Precutter Round Baler

Code	Attachment Identifier	Description	List Price Suggested USD (\$)
	BE23863	ATTACHMENTS FOR FIELD CONVERSIONContinued Mounting Brackets for Monitor, Display, and Controller 5000 or 6000 Series OS Tractors For mounting Electric Twine Control Module only to 5000 or 6000 Series Operator Station Tractor Roll-Over Protective Structure (ROPS). clamps to Roll-Over Protective Structure (ROPS).	97.90
		Ordering instructions for mounting Electric Twine Control Module:	
		For mounting the Electric Twine Control Module in John Deere 5000 (with Cab), 6000 and 7000 series Tractors with ComfortGard Cabs and on all 7000 series Open Station Tractors. Order the following brackets and hardware from parts: A54171, Console Mount Bracket 1 - 19M7784, Screw (M10 by 20) A53254, L Mount Bracket 2 - 19M7784, Screw (M10 by 20)	
		For mounting the Electric Twine Control Module in John Deere Tractors with Sound-Gard Body.	
		Ody. Oddr the following plate and hardware from parts: E88560, Console Plate 2 - 03H1701, Cge. Bolt (.25 by .75) 2 - 24H1657, Washer (.33 by 1.25 by .109) 2 - 14H952, Wing Nut (.25)	
		For mounting the Electric Twine Control Module on Open Station John Deere 5000 and 6000	
		Series Tractors. Order BE23863, Mounting Brackets (clamps on Roll-Over Protection Structure (ROPS) Support).	
		Also order the following brackets and hardware from parts: A54171, Console Mount Bracket 1 - 19M7784, Screw (M10 x 20) A53254, L Mount Bracket	
	BE23519	Mounting brackets for monitor or display controller - 5020, 5025, 6000, 7000, or 8000 Series Cab Tractors For mounting BaleTrak Pro monitor to 5020, 5025, 6000, 6005, 6010, 6015, 6020, 7000, 7010, 7020, or 8000 Series ComfortGard Cab Tractors.	90.20
	BE23599	Mounting brackets for monitor or display controller - John Deere Sound-Gard body cab tractors "6" or "7" Series models.	90.20
		For mounting BaleTrak Pro, BaleTrak Plus or BaleWatch monitor to John Deere tractors with Sound-Gard Body cab.	
	BE23864	Mounting brackets for monitor or display or controller - 5000 or 5010 Series Cab Tractor For mounting BaleTrak Pro Monitor to 5000 or 5010 series Cab Tractor.	97.90
	BE24231	Mounting brackets for monitor or display or controller - 5020 Series Isolated Open Operator Station (IOOS) Tractors For mounting BaleTrak Pro monitor to 5020 Series Isolated Open Operator Station Tractors ONLY.	126.50
	BE23840	Mounting brackets for monitor or display or controller - 6000 Series OS or 7000 Series Tractor For mounting BaleTrak Pro monitor to 6000 Series Operator Station Tractors (SN148721 and	100.10
		below) or ALL 7000 Series Tractors.	
	BE23862	Mounting brackets for monitor or display or controller - 6000, 6010, 6020 Series OS Tractors For mounting BaleTrak Pro monitor to 6000, 6010, or 6020 Series Open Operator Station Tractors (Standard Models SN148722 and above or Low Profile models SN148787 and above).	188.10

560M Precutter Round Baler

Code	Attachment Identifier	Description	List Price Suggested USD (\$)
	BE23963	ATTACHMENTS FOR FIELD CONVERSIONContinued Mounting brackets for monitor or display or controller - 6003, 6005, or 7005 Series OS Tractors "6" or "7" Series models. For mounting BaleTrak Pro monitor to 6403, 6603, 6405, 6605 or 7405 Open Operator Station Tractors.	207.90
	BE32317	Slip Clutch Alert and Automatic Compensation Requires BaleTrak Pro Monitor and MegaWidePlus or MegaTooth pickup. Included in MegaWidePlus (Code 3020) or MegaTooth Pickup (Code 3010) for MY2010 and later models. Included in base equipment for MY2010 and later models. Requires BaleTrak Pro Monitor and MegaWidePlus pickup. Included in MegaWidePlus Pickup (Code 3020) for MY2010 and later models.	346.50
	BE32327	Slip clutch alert and automatic compensation Requires BaleTrak Pro Monitor and MegaWidePlus or MegaTooth pickup. Included in MegaWidePlus (Code 3020) or MegaTooth Pickup (Code 3010) for MY2010 and newer models. Included in base equipment for MY2010 and later models. Requires BaleTrak Pro Monitor and MegaWidePlus pickup. Included in MegaWidePlus Pickup (Code 3020) for MY2010 and newer models.	402.60
	BE23622	Drawbar Rubber Drawbar Shield "6", "7" or "8" Series models.	60.50
	AL81724	Drawbar Drawbar Dropdown Lowers the height of drawbar by approximately 76 mm (3 In.).	503.80
	RE63147	Drawbar Dropdown For 7000 Series John Deere Tractors - 51 mm (2 In.) Drop. Not compatible with Hi-Crop models.	334.40
	TY15133	Fire Extinguisher Fire Extinguisher Mounting Bracket Required for TY25183. Also order four (4) 37M7058 Self-Tapping Screws from Parts. Required to mount TY25183 Fire Extinguisher. Also order (4) 37M7058 Self-Tapping Screws from Parts. Required for TY15132, TY15815, TY24793 or TY25183. Also order (4) 37M7058 Self-Tapping Screws from Parts.	64.16
	AFH207443	Fire Extinguisher Mounting Bracket Required to mount TY25183 Fire Extinguisher. Also order 03M7184, (5) 14M7298, (4) 19M7407, and (4) 24M7024 to mount bracket.	215.43
	TY25183	Fire Extinguisher, Water Type (United States and Canada) Requires TY15133 Mounting Bracket and (4) 37M7058 Self-Tapping Screws from Parts. Requires AFH207443 Mounting Bracket and 03M7184, (5) 14M7298, (4) 19M7407, and (4) 24M7024 to mount bracket. Requires TY15133, Mounting Bracket.	167.86
	BE32712	Gauge Wheels Complete Gauge Wheels, Arms, Hardware and decal for MegaWide Plus pickups Gauge Wheels and Arms for the Mega Wide Plus PIckup	282.70

560M Precutter Round Baler

Code	Attachment Identifier	Description	List Price Suggested USD (\$)
	BE31132	ATTACHMENTS FOR FIELD CONVERSIONContinued Gauge Wheel and Tire for Regular, MegaWide Plus and MegaWide HC2 Pickup This is just the wheel and tire that will fit on the Regular, MegaWide Plus and the MegaWide HC2 pickups.	151.80
	RE17282	Harnesses 7-terminal electrical outlet socket For tractor with no rear electrical outlet for implements.	97.90
	AE50549	Convenience Outlet (3-Pin) For use on tractors that do not have a convenience outlet or do not provide the required voltage for BaleTrak Pro Monitors through the tractor's convenience outlet. Wiring Harness connects directly to the battery.	98.02
	AA37254	Harness, Convenience Outlet For adapting "5" and "6" Series monitors/displays/controllers with 3-Terminal female connector to 2-Terminal female tractor convenience outlet. For adapting Electrical Controls to 2-Terminal Convenience Outlet. Not for use with BaleTrak Pro.	145.72
	AE50531	Harness, Convenience Outlet For adapting "5" and "6" Series monitors/displays/controllers with 2-Terminal male connectors to 3-Terminal female tractor convenience outlet.	110.87
	BE24260	Hitches Safety chain for towed equipment, 4535.924 kg (10,000 lb) Order from JD Ottumwa Works.	45.10
	SW700-1510	Hydraulic Pickup Lift Fasse Hydraulic Multiplier Valve 1) For tractors with only one Selective Control Valve (SCV). 2) Includes International Standard Organization (ISO) hydraulic couplers and switch box. 3) For non International Standard Organization (ISO) tractors, appropriate couplers will need to be ordered through Parts.	475.96
	AE52498	Hydraulics Hydraulic Pressure Reduction Kit for High Flow and High Pressure Tractors 435 or 535 Round Balers.	262.07
	BE32686	Knives 14 KNIFE BUNDLE REPLACEMENTS	415.80
	BE32685	21 KNIFE BUNDLE REPLACEMENTS	621.50
	BE24158	Miscellaneous Adjustable twine guide, left side 447/448, 457/458, 457SS/458SS Models Left-hand.	161.70
	BE32259	Auxiliary take-up roller For all 5 foot wide, "6", "7", "8", "9" and "0" Series models. Eliminates flipping and twisting of belts in hilly conditions.	597.30

560M Precutter Round Baler

0.1.	Attachment	Parastricture.	List Price Suggested
Code	Identifier	Description	USD (\$)
	BE32258	ATTACHMENTS FOR FIELD CONVERSIONContinued Auxiliary take-up roller For all 4 foot wide, "6", "7", "8", "9" and "0" Series models except the 459 Standard and 459 and 450E models. Eliminates flipping and twisting of belts in hilly conditions.	587.40
	BE22696	Bale counter Full kit includes bale counter and hardware to mount counter.	69.30
	BE32291	Bale ramp Compatible with 5 ft x 5 ft Balers. Requires 2200 PSI Tractor Hydraulics.	1,602.70
	BE32284	Bale ramp - Spring loaded Compatible with 4 ft x 5 ft Balers. Requires 2200 PSI Tractor Hydraulics.	1,399.20
	BE32448	BaleTrak Pro monitor LESS mounting brackets (order if second monitor is desired) 1) Connects to Tractor 3-Terminal Convenience Outlet. For tractors not equipped with a Convenience Outlet, order AE50549, 3-Terminal Convenience Outlet Wiring Harness from Parts. 2) See Attachments for Field Conversion section to order Mounting Brackets.	1,648.90
	DESCOO	Drawbay Chield	CO FO
	BE32262	Drawbar Shield	60.50
	RE20352	Exterior Convex Rearview Mirror with Mounting Bracket for John Deere Tractors with Sound-Gard Body Order from Waterloo.	197.06
	BE23893	Gathering wheels Balers with Regular and MegaTooth Pickup ONLY. 6, 7, 8, 9 and 0 Series models with Regular and MegaTooth Pickup ONLY.	1,994.30
	BE23828	High moisture kit - 1.2192-m (4-ft.) wide 1.21 m (4 ft) Wide.	924.00
	BE23829	High moisture kit - 1.524-m (5-ft.) wide $1.52\ m\ (5\ ft)\ Wide.$	924.00
	AE57344	Hitch Kit for 2 In. Thick Tractor Drawbar For adapting baler hitch to 2 In. thick tractor drawbars.	434.77
	TY16055	Implement Warning Lights	171.71
	AE43296	Lacer Vise for Extra Service Life Belt Fasteners	267.04
	BE23861	Mounting brackets for monitor or display or controller - 5000, 5010, or 5020 Series OS Tractors For mounting BaleTrak Pro monitor to 5000, 5010, or 5020 Series Open Operator Station Tractors (Straddle Mount Open Operator Station ONLY for 5020 Series models).	94.60
	BE32182	PTO Driveline, 1-3/4 In. 1000 RPM Telescoping Tractor Hookup with Slip Clutch For 8 Series Models and Older-435, 535, 466, 466 Silage, 566, 467, 467 Silage, 567, 468, 468 Silage, and 568 Models.	1,929.40
	BE32186	PTO Driveline, 1-3/8 In. 1000 RPM Telescoping Tractor Hookup with Slip Clutch For 8 Series Models and Older-435, 535, 466, 466 Silage, 566, 467, 467 Silage, 567, 468, 468 Silage, and 568 Models.	1,712.70

560M Precutter Round Baler

Code	Attachment Identifier	Description	List Price Suggested USD (\$)
	BE32185	ATTACHMENTS FOR FIELD CONVERSIONContinued PTO Driveline, 540 RPM Telescoping Tractor Hookup with Slip Clutch For 8 Series Models and Older - 435, 535, 466, 466 Silage, 566, 467, 467 Silage, 567, 468, 468 Silage and 568 Balers.	1,712.70
	BE31145	Pickup Gauge Wheels, Right and Left "6" or "7" Series models. Balers with Regular or MegaTooth Pickup ONLY.	712.80
	BE24261	Safety chain for towed equipment, 9071.8474 kg (20,000 lb)	93.50
	BE32141	Side-sheet enhancement kit Side enhancement sheets for 467 and 567 round balers only.	1,860.10
	BE31183	Silage special kit - 1.2192-m (4-ft.) wide Includes staggered belt roll auger kit and starter roll scraper knife. Recommended for bailing silage hay and very dry britte crops. For 456, 466, 457, 458 and 468 Models.	1,247.40
	BE24159	Variable core valve	497.20
	BE32298	Variable core valve Available only for machines ordered with option 5050 - Electric Tie.	477.40
	BE32241	Pickup Hydraulic pickup lift with down stop Balers with Regular Pickup ONLY. 1) Requires tractor equipped with two Selective Control Valve Functions, OR 2) Requires three Tractor Selective Control Valve Functions if baler has Hydraulic Twine Wrap.	625.90
	BE32240	Hydraulic pickup lift with down stop Balers with MegaWidePlus Pickup ONLY. 1) Requires tractor equipped with two Selective Control Valve Functions, OR 2) Requires three Tractor Selective Control Valve Functions if baler has Hydraulic Twine Wrap.	625.90
	BE31133	Regular Pickup Gauge Wheel kit Gauge Wheel and Arm attachment for Regular Pickups only.	324.50
	BE32287	Power Take-off (Pto) Driveline Power take-off (PTO) driveline, 34.925-mm (1 3/8-in.) 1000 rpm telescoping tractor hookup with cam clutch 469, 569 premium Baler models.	2,252.80
	BE32271	Power take-off (PTO) driveline, 34.925-mm (1 3/8-in.) 1000 rpm telescoping tractor hookup with slip clutch For 9 Series - 469, 469 Silage, 569 and 559 Silage Balers.	1,811.70
	BE32272	Power take-off (PTO) driveline, 44.45-mm (1 3/4-in.) 1000 rpm telescoping tractor hookup with slip clutch Driveshaft with friction clutch 1 3/4" 1000 RPM - 467, 567, 468, 468S, 568, 569, 569SS	2,007.50
	BE32286	Power take-off (PTO) driveline, 540 rpm telescoping tractor hookup with cam clutch 469, 569 premium Baler models.	2,252.80

560M Precutter Round Baler

	Attachment		List Price Suggested
Code	Identifier	Description	USD (\$)
	BE32270	ATTACHMENTS FOR FIELD CONVERSIONContinued Power take-off (PTO) driveline, 540 rpm telescoping tractor hookup with slip clutch For 9 Series - 459, 459 Silage, 559, 559 Silage, 469, 469 Silage, 569 and 569 Silage Balers.	1,823.80
	BE32101	Side-sheet Enhancements Side-sheet enhancement kit For 468, 468 Silage Special, 568, 469, 469 Silage Special, 569, 460M and 560M Dry and Silage configurations. Replaceable wear liners made from abrasion resistant steel. Intended for highly abrasive crops such as corn stalks and peanut hay. Includes liners and attaching hardware. Can be used to repair balers with already worn side-sheets.	1,909.60
	BE32442	Silage Special Kits Silage special kit - 1.2192-m (4-ft.) wide Includes staggered belt roll auger kit and starter roll scraper knife. Recommended for baling Silage hay and very dry brittle crops.	1,885.40
	BE32443	Silage special kit - 1.524-m (5-ft.) wide Includes staggered belt roll auger kit and starter roll scraper knife. Recommended for baling Silage hay and very dry brittle crops.	2,080.10
	BE32551	Surface Wrap Premium b-wrap kit The B-wrap Kit is required to use B-wrap material. Balers must be Model Year 2013 or Model Year 2014, 469 or 569 Premium Round Balers with an International Standard Organization (ISO) BUS monitor. *Note: The Premium B-wrap kit is factory installed on all Model Year 2015, 469 and 569 Premium Round Balers. See www.ambraco.com for more details regarding the B-Wrap material only.	474.10
	BE32467	Standard b-wrap kit The B-wrap kit is required to use B-wrap material. Balers must be 7, 8, or 9 Series (non premium) with a BaleTrak Pro monitor. The speed compensation/slip clutch alert kit is also required. This kit will also accommodate 0 Series Round balers. Wiring harnesses for the 0 Series comes from the factory with the B-Wrap integration and not all of this kit will be used for the 0 series balers ONLY. See www.ambraco.com for more details regarding the B-Wrap material only.	474.10
	BE24157	Twine Wrap Adjustable twine guides (includes left and right-hand twine guides) <i>Left-hand and right-hand.</i> 547, 557 and 558, 567 and 568 Model.	218.90
	BE31125	Wheels And Tires 21.5 L - 16.1 in. Hi-flotation tire conversion For MegaWide or MegaWidePlus Pickups ONLY. Will cause feeding problems with Regular or MegaTooth Pickups. Includes set of 21.5L-16.1 in. tires/wheels, required 8-bolt hub and spindle assemblies, and attaching parts.	4,516.60

560M PR Round Baler

Equipment for Base Machine

61.6 In. (1565mm) Wide Up to 72 In. (1829mm) Diameter Bale Weighing up to 2400 lb. (1089kg)

Eight 7 In. (178mm) Wide, DiamondTough Triple Weave Belts Diamond Tread Friction Surface Belts Mato, Plate-Type Belt Splices

MegaWidePlus Plus Pickup:

78 In. (2.0 M), Inside 87 In. (2.2 M), Flare to Flare

Chain Drive Four-Bar Pickup Reel (four left and four right)

120 Teeth

Adjustable Hay Compressors Adjustable Height Control Side Flare Crop Guides

Pickup Gauge Wheels

Right and Left Adjustable Roller Baffle

Automatic Slip Clutch Alert and Speed Compensation

Constant Velocity PTO Hookup - Free-Rotation, Lockback Collar, Slip Clutch Protected

Adjustable Hydraulic Density Control with Pressure Gauge

Large Feed Opening Powered Roundbar Starter Roll

Staggered Belt Roll

Roll Bearing Protectors

Electric Twine Wrap-Double Arm Adjustable, Self-Activated Visual Twine Movement Indicator Adjustable Twine Guides Eight Ball Twine Storage

Adjustable Wheel Spindles

Screw-type Jack

Mechanical Bale Diameter Indicator

Hinged Shields

Hydraulic Gate Lockout

Flashing Warning Lights with Turning Signal

10,000 lbs. (45 kN) Safety Chain

Bale-Trak Pro Monitor/Controller: (Less Mounting Brackets) Monitor Functions:

Gate Latched-Ready

Bale Shape Indicators

Near Full Size Alert

Full Bale Alarm

Bale Full-Size

Wrap Started

Oversize Bale Alert

Gate Partially Open-Stop

Display Bale Size

Out of Net

Net Cutoff Selection of Twine or Net

On Board Diagnostics Bale Counter

Low Voltage Indicator

Display Error Codes

Bale Size Calibration

Manual Actuator Movement with Electronic Bypass Controller Functions

Net or Twine Application Auto Wrap Cycle Control of Bale Size Control of Twine Spacing/Net Wraps Number of End Wraps End Wrap Location

Control of Soft Core (Connects to Tractor 3-Terminal Convenience Outlet)

For Tractors not Equipped with a Convenience Outlet, Order AFH210360, 3-Terminal Convenience Outlet Wiring Harness from Parts.

Balers Equipped with Hydraulic Pickup Lift Require Tractor with Two SCV's.

			List Price
	Attachment		Suggested
Code	Identifier	Description	USD (\$)

Select One Code From Each Required Category

BASE MACHINE

2471E 560M PR Round Baler 60,747.00

560M PR Round Baler

Code	Attachment Identifier	Description	List Price Suggested USD (\$)
		DESTINATION	
0202		North America United States	In Base Price
0184		Canada	No Added Cost
		OPERATOR'S MANUAL AND DECALS	
0409		English	No Added Cost
0443		English/Spanish (U.S. ONLY) English and Spanish operator manual and bilingual decals.	No Added Cost
0413		French (Canada ONLY) French operator manual and text free decals.	No Added Cost
		BALER CONFIGURATION	
0501		Dry Hay Baler Configuration 560M Dry Hay Baler Configuration COMMON, ADJUSTABLE CLEVIS 2.2M MegaWide Plus Pickup SLIP CLUTCH ALERT BaleTrac Pro Display MegaWide Plus Rotor MegaWide Plus Baffle and Compression Rack TWINE	In Base Price
0502		SILAGE Baler Configuration 560M Silage Baler Configuration SILAGE IDENTIFIER DECALS MAIN FRAME, 5X6 BALER AUGER, 560 SILAGE PARTS TONGUE, COMMON, ADJUSTABLE CLEVIS Bale Trac Pro Display	2,367.00
		POWER TAKE-OFF (PTO) DRIVELINE	
1010		540 rpm Power Take-Off (PTO) Hookup With Slip Clutch	In Base Price
1020		35 mm (1-3/8 in.) 1000 rpm Power Take-Off (PTO) Hookup With Slip Clutch	No Added Cost
		BALE EJECTION	
4000		Bale Push Bar	In Base Price
		WRAPPING SYSTEM	
5500		Surface Wrap CoverEdge Surface Wrap, with Twine	In Base Price

560M PR Round Baler

Continued

Code	Attachment Identifier	Description	List Price Suggested USD (\$)
		WHEELS AND TIRES	
2020		14L x 16.1 in., 8 PR HiFlow tires	In Base Price
2030		21.5L - 16.1 in. Hi-Flotation Tires	1,691.00
		PICKUP	
3020		MegaWidePlus Pickup With Slip-Clutch Alert and Compensation Includes Pickup Gauge Wheels, Right and Left. Includes Pickup Gauge Wheels, Right and Left.	In Base Price
		PACKAGE CONFIGURATIONS	
0950		0950 Round Baler Package 560M PR 0950 Round Baler Package 1. 0501 DRY HAY Baler Configuration 2. 1010 540 RPM PTO Hookup (CV) with Slip Clutch 3. 2030 21.5 - 16.1 8 Ply Tires 4. 3020 MegaWide Pickup 5. 4000 Pushbar 6. 5500 CoverEdge Surface Wrap with Twine 7. 8100 Factory Installed Hyd. Pickup Lift	No Added Cost
0951		0951 Round Baler Package 560M PR 0951 Round Baler Package 1. 0501 DRY HAY Baler Configuration 2. 1020 1 3/8 In. 1000 RPM PTO Hookup (CV) with Slip Clutch 3. 2030 21.5 - 16.1 8 Ply Tires 4. 3020 MegaWide Pickup 5. 4000 Pushbar 6. 5500 CoverEdge Surface Wrap with Twine 7. 8100 Factory Installed Hyd. Pickup Lift	No Added Cost
0953		0953 Round Baler Package 560M PR 0953 Round Baler Package 1. 0501 DRY HAY Baler Configuration 2. 1010 540 RPM PTO Hookup (CV) with Slip Clutch 3. 2020 14L x 16.1 8 Ply Tires 4. 3020 MegaWide Pickup 5. 4000 Push Bar 6. 5500 CoverEdge Surface Wrap with Twine 7. 8100 Factory Installed Hyd. Pickup Lift	No Added Cost
0955		0955 Round Baler Package 560M PR 0955 Round Baler 1. 0502 SILAGE Baler Configuration 2. 1020 1 3/8 In. 1000 RPM PTO Hookup (CV) with Slip Clutch 3. 2030 21.5 - 16.1 8 Ply Tires 4. 3020 MegaWide Pickup 5. 4000 Pushbar 6. 5500 CoverEdge Surface Wrap with Twine 7. 8100 Factory Installed Hyd. Pickup Lift	No Added Cost

DISPLAYS

9011

Mounting Brackets for Monitor or Display or Controller - 5020, 5025, 6000, 7000, or 8000

For mounting BaleTrak Pro monitor to 5020, 5025, 6000, 6005, 6010, 6015, 6020, 7000, 7010, 7020, or 8000 Series Cab Tractors.

560M PR Round Baler

Continued

Code	Attachment Identifier	Description	List Price Suggested USD (\$)
		HYDRAULIC PICKUP LIFT	
8100		Hydraulic Pickup Lift with Down Stop Balers with MegaWide Plus Pickup ONLY. Requires tractor equipped with two Selective Control Valve Functions. Balers with Regular Pickup ONLY. Requires tractor equipped with two Selective Control Valve Functions. Balers with MegaWide Plus Pickup ONLY. Requires tractor equipped with two Selective Control Valve Functions.	573.00
9014		DENSITY CONTROL Variable Core Valve For 466, 566, 467, 567, 468, 568, 469, 569, 460 and 560 Models. Available only for machines ordered with option 5050-Electric Tie.	452.00

ALLIED SUPPLIER INFORMATION

FOR TWINE OR BALEBIND-XL, COVEREDGE SURFACE WRAP, OR ZEBRA SURFACE WRAP CONTACT:

TAMA USA P.O. Box 506 Highway 61 & 155 Dubuque, IA 52001 Telephone: (800) 225-8946 Fax: (563) 583-3531

FOR PLATE TYPE BELT FASTENER TOOLING, PORTABLE BELT CUTTER,

OR PORTABLE BELT SPLICE TOOLING CONTACT:

MATO Corporation 124 Appalachian Drive Beckley, WV 25801 Telephone: (800) 344-6286 Fax: (304) 255-2501

FOR AUTOMATIC CHAIN OILER CONTACT:

Suburban Machine & Manufacturing, Inc.

301 Chelsea Road Monticello, MN 55362 Telephone: (800) 782-5752 (763) 295-5635 Fax: (763) 295-6601

www.gosuburban.com

FOR BALER'S CHOICE PRESERVATIVE, PRESERVATIVE APPLICATOR,

AND NET WRAP LIGHT KIT CONTACT:

Harvest Tec, Inc. P.O. Box 63 Hudson, WI 54016 Telephone: (715) 386-9100 Fax: (715) 386-9509

Refer to the Agricultural Sales Manual for additional information.

CUSTOMER GOLD KEY PROGRAMS

The Gold Key Customer Experience Tour is a personal guided tour that provides you with the unique opportunity to watch a machine similar to the one you are purchasing during its final stages of manufacturing. This tour can be scheduled by visiting goldkey.deere.com, a part of the Dealer Advertising Resources site.

560M PR Round Baler

Code	Attachment Identifier	Description	List Price Suggested USD (\$)
		ATTACHMENTS FOR FIELD CONVERSION	
	BE32285	Bale Ejection Bale ramp Compatible with 459 Standard Round Baler. Requires 2200 PSI Tractor Hydraulics. Order BE32453 - Auxiliary Take-Up Arms if ordered as field installed attachment. Compatible with 4 ft x 5 ft Balers. Requires 2200 PSI Tractor Hydraulics.	1,852.40
	BE32453	Take up arms 459C Standard and PR Round Balers. Standard and PR Round Balers.	344.30
	BE32277	Baler Isobus Compatibility Tractor battery wiring harness for Non Isobus tractor For 30, 40, 50, 55, 60, or 70 Series Tractors or competitive tractor models without a current ISO Bus wiring harness installed. Requires a 3 terminal convenience outlet. Includes battery (AFH205692) harness and cab harness (AF205697). Due to restricted functionality, harness is recommended for Premium Round Baler use ONLY.	660.00
	BE31105	Crop Deflector Kits Crop deflector kit Included with balers ordered WITH CoverEdge Surface Wrap AND Regular pickup ONLY. Minimizes possible crop buildup in the corners of the rear gate. Recommended when baling cornstalks or other very dry, brittle crops. Can be field-installed on balers, new orders or previously shipped, built without factory-installed deflectors.	521.40
	BE23827	Density Control Variable core valve For all 450M and 550M configurations. For all 460M and 560M configurations. R Spec balers already have the Variable Core from the factory.	497.20
	BE32278	Displays Auxiliary International Standard Organization (ISO) Bus Harness For 6000, 7000, and 8000 Series Tractors without a current International Standard Organization (ISO) Bus wiring harness installed. Requires a 3 terminal convenience outlet. Includes battery harness (AFH205691) and cab harness (AFH205697). Due to restricted functionality harness is recommended for Premium Round Baler Use.	533.50
	BE30007	BaleTrak Pro Monitor less Mounting Brackets (order if second monitor is desired) "7" Series models. 1) Connects to Tractor 3-Terminal Convenience Outlet. For tractors not equipped with a Convenience Outlet, order AE50549, 3-Terminal Convenience Outlet Wiring Harness from Parts. 2) See Attachments for Field Conversion section to order Mounting Brackets.	1,716.00
	A53254	L Mount Bracket "5", "6", "7", "8", "9" and "0" Series models.	52.81
	A54171	Mounting Bracket for Console "5", "6" or "7" Series models.	49.40

560M PR Round Baler

Code	Attachment Identifier	Description	List Price Suggested USD (\$)
	E88560	ATTACHMENTS FOR FIELD CONVERSIONContinued Mounting Bracket for Monitor, Display, and Controller John Deere Sound-Gard Body Cab Tractors "5", "6", "7" or "8" Series models.	55.72
	BE23863	Mounting Brackets for Monitor, Display, and Controller 5000 or 6000 Series OS Tractors For mounting Electric Twine Control Module only to 5000 or 6000 Series Operator Station Tractor Roll-Over Protective Structure (ROPS). clamps to Roll-Over Protective Structure (ROPS).	97.90
		Ordering instructions for mounting Electric Twine Control Module:	
		For mounting the Electric Twine Control Module in John Deere 5000 (with Cab), 6000 and 7000 series Tractors with ComfortGard Cabs and on all 7000 series Open Station Tractors. Order the following brackets and hardware from parts: A54171, Console Mount Bracket 1 - 19M7784, Screw (M10 by 20) A53254, L Mount Bracket 2 - 19M7784, Screw (M10 by 20)	
		For mounting the Electric Twine Control Module in John Deere Tractors with Sound-Gard Body. Order the following plate and hardware from parts:	
		E88560, Console Plate 2 - 03H1701, Cge. Bolt (.25 by .75) 2 - 24H1657, Washer (.33 by 1.25 by .109) 2 - 14H952, Wing Nut (.25)	
		For mounting the Electric Twine Control Module on Open Station John Deere 5000 and 6000 Series Tractors. Order BE23863, Mounting Brackets (clamps on Roll-Over Protection Structure (ROPS) Support).	
		Also order the following brackets and hardware from parts: A54171, Console Mount Bracket 1 - 19M7784, Screw (M10 x 20) A53254, L Mount Bracket	
	BE23519	Mounting brackets for monitor or display controller - 5020, 5025, 6000, 7000, or 8000 Series Cab Tractors	90.20
		For mounting BaleTrak Pro monitor to 5020, 5025, 6000, 6005, 6010, 6015, 6020, 7000, 7010, 7020, or 8000 Series ComfortGard Cab Tractors.	
	BE23599	Mounting brackets for monitor or display controller - John Deere Sound-Gard body cab tractors "6" or "7" Series models.	90.20
		For mounting BaleTrak Pro, BaleTrak Plus or BaleWatch monitor to John Deere tractors with Sound-Gard Body cab.	
	BE23864	Mounting brackets for monitor or display or controller - 5000 or 5010 Series Cab Tractor For mounting BaleTrak Pro Monitor to 5000 or 5010 series Cab Tractor.	97.90
	BE24231	Mounting brackets for monitor or display or controller - 5020 Series Isolated Open Operator Station (IOOS) Tractors For mounting BaleTrak Pro monitor to 5020 Series Isolated Open Operator Station Tractors ONLY.	126.50
	BE23840	Mounting brackets for monitor or display or controller - 6000 Series OS or 7000 Series Tractor	100.10
		For mounting BaleTrak Pro monitor to 6000 Series Operator Station Tractors (SN148721 and below) or ALL 7000 Series Tractors.	

560M PR Round Baler

Code	Attachment Identifier	Description	List Price Suggested USD (\$)
	BE23862	ATTACHMENTS FOR FIELD CONVERSIONContinued Mounting brackets for monitor or display or controller - 6000, 6010, 6020 Series OS Tractors For mounting BaleTrak Pro monitor to 6000, 6010, or 6020 Series Open Operator Station Tractors (Standard Models SN148722 and above or Low Profile models SN148787 and above).	188.10
	BE23963	Mounting brackets for monitor or display or controller - 6003, 6005, or 7005 Series OS Tractors "6" or "7" Series models. For mounting BaleTrak Pro monitor to 6403, 6603, 6405, 6605 or 7405 Open Operator Station Tractors.	207.90
	BE32317	Slip Clutch Alert and Automatic Compensation Requires BaleTrak Pro Monitor and MegaWidePlus or MegaTooth pickup. Included in MegaWidePlus (Code 3020) or MegaTooth Pickup (Code 3010) for MY2010 and later models. Included in base equipment for MY2010 and later models. Requires BaleTrak Pro Monitor and MegaWidePlus pickup. Included in MegaWidePlus Pickup (Code 3020) for MY2010 and later models.	346.50
	BE32327	Slip clutch alert and automatic compensation Requires BaleTrak Pro Monitor and MegaWidePlus or MegaTooth pickup. Included in MegaWidePlus (Code 3020) or MegaTooth Pickup (Code 3010) for MY2010 and newer models. Included in base equipment for MY2010 and later models. Requires BaleTrak Pro Monitor and MegaWidePlus pickup. Included in MegaWidePlus Pickup (Code 3020) for MY2010 and newer models.	402.60
	BE23622	Drawbar Rubber Drawbar Shield "6", "7" or "8" Series models.	60.50
	AL81724	Drawbar Drawbar Dropdown Lowers the height of drawbar by approximately 76 mm (3 In.).	503.80
	RE63147	Drawbar Dropdown For 7000 Series John Deere Tractors - 51 mm (2 In.) Drop. Not compatible with Hi-Crop models.	334.40
	TY15133	Fire Extinguisher Fire Extinguisher Mounting Bracket Required for TY25183. Also order four (4) 37M7058 Self-Tapping Screws from Parts. Required to mount TY25183 Fire Extinguisher. Also order (4) 37M7058 Self-Tapping Screws from Parts. Required for TY15132, TY15815, TY24793 or TY25183. Also order (4) 37M7058 Self-Tapping Screws from Parts.	64.16
	AFH207443	Fire Extinguisher Mounting Bracket Required to mount TY25183 Fire Extinguisher. Also order 03M7184, (5) 14M7298, (4) 19M7407, and (4) 24M7024 to mount bracket.	215.43
	TY25183	Fire Extinguisher, Water Type (United States and Canada) Requires TY15133 Mounting Bracket and (4) 37M7058 Self-Tapping Screws from Parts. Requires AFH207443 Mounting Bracket and 03M7184, (5) 14M7298, (4) 19M7407, and (4) 24M7024 to mount bracket. Requires TY15133, Mounting Bracket.	167.86

560M PR Round Baler

Code	Attachment Identifier	Description	List Price Suggested USD (\$)
		ATTACHMENTS FOR FIELD CONVERSION Continued	
	BE32712	Gauge Wheels Complete Gauge Wheels, Arms, Hardware and decal for MegaWide Plus pickups Gauge Wheels and Arms for the Mega Wide Plus PIckup	282.70
	BE31132	Gauge Wheel and Tire for Regular, MegaWide Plus and MegaWide HC2 Pickup This is just the wheel and tire that will fit on the Regular, MegaWide Plus and the MegaWide HC2 pickups.	151.80
	RE17282	Harnesses 7-terminal electrical outlet socket For tractor with no rear electrical outlet for implements.	97.90
	AE50549	Convenience Outlet (3-Pin) For use on tractors that do not have a convenience outlet or do not provide the required voltage for BaleTrak Pro Monitors through the tractor's convenience outlet. Wiring Harness connects directly to the battery.	98.02
	AA37254	Harness, Convenience Outlet For adapting "5" and "6" Series monitors/displays/controllers with 3-Terminal female connector to 2-Terminal female tractor convenience outlet. For adapting Electrical Controls to 2-Terminal Convenience Outlet. Not for use with BaleTrak Pro.	145.72
	AE50531	Harness, Convenience Outlet For adapting "5" and "6" Series monitors/displays/controllers with 2-Terminal male connectors to 3-Terminal female tractor convenience outlet.	110.87
	BE24260	Hitches Safety chain for towed equipment, 4535.924 kg (10,000 lb) Order from JD Ottumwa Works.	45.10
	SW700-1510	Hydraulic Pickup Lift Fasse Hydraulic Multiplier Valve 1) For tractors with only one Selective Control Valve (SCV). 2) Includes International Standard Organization (ISO) hydraulic couplers and switch box. 3) For non International Standard Organization (ISO) tractors, appropriate couplers will need to be ordered through Parts.	475.96
	AE52498	Hydraulics Hydraulic Pressure Reduction Kit for High Flow and High Pressure Tractors 435 or 535 Round Balers.	262.07
	BE32686	Knives 14 KNIFE BUNDLE REPLACEMENTS	415.80
	BE32685	21 KNIFE BUNDLE REPLACEMENTS	621.50
	BE24158	Miscellaneous Adjustable twine guide, left side 447/448, 457/458, 457SS/458SS Models Left-hand.	161.70

560M PR Round Baler

Code	Attachment Identifier	Description	List Price Suggested USD (\$)
	BE32259	ATTACHMENTS FOR FIELD CONVERSIONContinued Auxiliary take-up roller For all 5 foot wide, "6", "7", "8", "9" and "0" Series models. Eliminates flipping and twisting of belts in hilly conditions.	597.30
	BE32258	Auxiliary take-up roller For all 4 foot wide, "6", "7", "8", "9" and "0" Series models except the 459 Standard and 459 and 450E models. Eliminates flipping and twisting of belts in hilly conditions.	587.40
	BE22696	Bale counter Full kit includes bale counter and hardware to mount counter.	69.30
	BE32291	Bale ramp Compatible with 5 ft x 5 ft Balers. Requires 2200 PSI Tractor Hydraulics.	1,602.70
	BE32284	Bale ramp - Spring loaded Compatible with 4 ft x 5 ft Balers. Requires 2200 PSI Tractor Hydraulics.	1,399.20
	BE32448	BaleTrak Pro monitor LESS mounting brackets (order if second monitor is desired) 1) Connects to Tractor 3-Terminal Convenience Outlet. For tractors not equipped with a Convenience Outlet, order AE50549, 3-Terminal Convenience Outlet Wiring Harness from Parts. 2) See Attachments for Field Conversion section to order Mounting Brackets.	1,648.90
	BE32262	Drawbar Shield	60.50
	RE20352	Exterior Convex Rearview Mirror with Mounting Bracket for John Deere Tractors with Sound-Gard Body Order from Waterloo.	197.06
	BE23893	Gathering wheels Balers with Regular and MegaTooth Pickup ONLY. 6, 7, 8, 9 and 0 Series models with Regular and MegaTooth Pickup ONLY.	1,994.30
	BE23828	High moisture kit - 1.2192-m (4-ft.) wide 1.21 m (4 ft) Wide.	924.00
	BE23829	High moisture kit - 1.524-m (5-ft.) wide 1.52 m (5 ft) Wide.	924.00
	AE57344	Hitch Kit for 2 In. Thick Tractor Drawbar For adapting baler hitch to 2 In. thick tractor drawbars.	434.77
	TY16055	Implement Warning Lights	171.71
	AE43296	Lacer Vise for Extra Service Life Belt Fasteners	267.04
	BE23861	Mounting brackets for monitor or display or controller - 5000, 5010, or 5020 Series OS Tractors For mounting BaleTrak Pro monitor to 5000, 5010, or 5020 Series Open Operator Station Tractors (Straddle Mount Open Operator Station ONLY for 5020 Series models).	94.60
	BE32182	PTO Driveline, 1-3/4 In. 1000 RPM Telescoping Tractor Hookup with Slip Clutch For 8 Series Models and Older-435, 535, 466, 466 Silage, 566, 467, 467 Silage, 567, 468, 468 Silage, and 568 Models.	1,929.40

560M PR Round Baler

Code	Attachment Identifier	Description	List Price Suggested USD (\$)
	BE32186	ATTACHMENTS FOR FIELD CONVERSIONContinued PTO Driveline, 1-3/8 In. 1000 RPM Telescoping Tractor Hookup with Slip Clutch For 8 Series Models and Older-435, 535, 466, 466 Silage, 566, 467, 467 Silage, 567, 468, 468 Silage, and 568 Models.	1,712.70
	BE32185	PTO Driveline, 540 RPM Telescoping Tractor Hookup with Slip Clutch For 8 Series Models and Older - 435, 535, 466, 466 Silage, 566, 467, 467 Silage, 567, 468, 468 Silage and 568 Balers.	1,712.70
	BE31145	Pickup Gauge Wheels, Right and Left "6" or "7" Series models. Balers with Regular or MegaTooth Pickup ONLY.	712.80
	BE24261	Safety chain for towed equipment, 9071.8474 kg (20,000 lb)	93.50
	BE32141	Side-sheet enhancement kit Side enhancement sheets for 467 and 567 round balers only.	1,860.10
	BE31183	Silage special kit - 1.2192-m (4-ft.) wide Includes staggered belt roll auger kit and starter roll scraper knife. Recommended for bailing silage hay and very dry britte crops. For 456, 466, 457, 458 and 468 Models.	1,247.40
	BE24159	Variable core valve	497.20
	BE32298	Variable core valve Available only for machines ordered with option 5050 - Electric Tie.	477.40
	BE32310	Pickup Corn cob filler plates 8, 9 and 0 Series Models only with MegaWide Pickup with Roller Baffle. For improved tooth life and prevention of corn cobs lodging in pickup. Not compatible to the HC2 Precutter feed system.	402.60
	BE32257	Corn stalk compression rack 8, 9 and 0 Series Models only with MegaWide Pickup with Roller Baffle. For improved capacity in chopped (fluffy) cornstalks. This is not compatible to the HC2 Precutter feed systems.	672.10
	BE32241	Hydraulic pickup lift with down stop Balers with Regular Pickup ONLY. 1) Requires tractor equipped with two Selective Control Valve Functions, OR 2) Requires three Tractor Selective Control Valve Functions if baler has Hydraulic Twine	625.90
	BE32240	Wrap. Hydraulic pickup lift with down stop Balers with MegaWidePlus Pickup ONLY. 1) Requires tractor equipped with two Selective Control Valve Functions, OR 2) Requires three Tractor Selective Control Valve Functions if baler has Hydraulic Twine Wrap.	625.90
	BE31133	Regular Pickup Gauge Wheel kit Gauge Wheel and Arm attachment for Regular Pickups only.	324.50

560M PR Round Baler

Code	Attachment Identifier	Description	List Price Suggested USD (\$)
		ATTACHMENTS FOR FIELD CONVERSIONContinued	
	BE32287	Power Take-off (Pto) Driveline Power take-off (PTO) driveline, 34.925-mm (1 3/8-in.) 1000 rpm telescoping tractor hookup with cam clutch 469, 569 premium Baler models.	2,252.80
	BE32271	Power take-off (PTO) driveline, 34.925-mm (1 3/8-in.) 1000 rpm telescoping tractor hookup with slip clutch For 9 Series - 469, 469 Silage, 569 and 559 Silage Balers.	1,811.70
	BE32272	Power take-off (PTO) driveline, 44.45-mm (1 3/4-in.) 1000 rpm telescoping tractor hookup with slip clutch Driveshaft with friction clutch 1 3/4" 1000 RPM - 467, 567, 468, 468S, 568, 569, 569SS	2,007.50
	BE32286	Power take-off (PTO) driveline, 540 rpm telescoping tractor hookup with cam clutch 469, 569 premium Baler models.	2,252.80
	BE32270	Power take-off (PTO) driveline, 540 rpm telescoping tractor hookup with slip clutch For 9 Series - 459, 459 Silage, 559, 559 Silage, 469, 469 Silage, 569 and 569 Silage Balers.	1,823.80
	BE32101	Side-sheet Enhancements Side-sheet enhancement kit For 468, 468 Silage Special, 568, 469, 469 Silage Special, 569, 460M and 560M Dry and Silage configurations. Replaceable wear liners made from abrasion resistant steel. Intended for highly abrasive crops such as corn stalks and peanut hay. Includes liners and attaching hardware. Can be used to repair balers with already worn side-sheets.	1,909.60
	BE32442	Silage Special Kits Silage special kit - 1.2192-m (4-ft.) wide Includes staggered belt roll auger kit and starter roll scraper knife. Recommended for baling Silage hay and very dry brittle crops.	1,885.40
	BE32443	Silage special kit - 1.524-m (5-ft.) wide Includes staggered belt roll auger kit and starter roll scraper knife. Recommended for baling Silage hay and very dry brittle crops.	2,080.10
	BE32551	Surface Wrap Premium b-wrap kit The B-wrap Kit is required to use B-wrap material. Balers must be Model Year 2013 or Model Year 2014, 469 or 569 Premium Round Balers with an International Standard Organization (ISO) BUS monitor. *Note: The Premium B-wrap kit is factory installed on all Model Year 2015, 469 and 569 Premium Round Balers.	474.10
	BE32467	Standard b-wrap kit The B-wrap kit is required to use B-wrap material. Balers must be 7, 8, or 9 Series (non premium) with a BaleTrak Pro monitor. The speed compensation/slip clutch alert kit is also required. This kit will also accommodate 0 Series Round balers. Wiring harnesses for the 0 Series comes from the factory with the B-Wrap integration and not all of this kit will be used for the 0 series balers ONLY. See www.ambraco.com for more details regarding the B-Wrap material only.	474.10

560M PR Round Baler

Code	Attachment Identifier	Description	List Price Suggested USD (\$)
		ATTACHMENTS FOR FIELD CONVERSION Continued	
	BE24157	Twine Wrap Adjustable twine guides (includes left and right-hand twine guides) <i>Left-hand and right-hand.</i> 547, 557 and 558, 567 and 568 Model.	218.90
	BE31125	Wheels And Tires 21.5 L - 16.1 in. Hi-flotation tire conversion For MegaWide or MegaWidePlus Pickups ONLY. Will cause feeding problems with Regular or MegaTooth Pickups. Includes set of 21.5L-16.1 in. tires/wheels, required 8-bolt hub and spindle assemblies, and attaching parts.	4,516.60

560R Round Baler

Equipment for Base Machine

61.6 In. (1565mm) Wide Up to 72 In. (1829mm) Diameter Bale Weighing up to 2400 lb. (1089kg)

Eight 7 In. (178mm) Wide, DiamondTough Triple Weave Belts Diamond Tread Friction Surface Belts

Mato, Plate-Type Belt Splices

Premium MegaWidePlus Pickup

78 In. (2.0 M), Inside 87 In. (2.2 M), Flare to

Chain Drive Four-Bar Pickup Reel (four left and

four right)

120 Teeth

Adjustable Hay Compressors

Adjustable Height Control

Side Flare Crop Guides

Larger Cam and Cam Bearings than the MegaWide Plus

Larger Spider Gears with Bearings than the MegaWide

Plus

Pickup Gauge Wheels

Right and Left Adjustable Roller Baffle

Cut out Clutch Alert and Speed Compensation

Constant Velocity 540 RPM PTO Tractor Hookup

Free-Rotation

Lockback Collar

Cut out Clutch Protected

Adjustable Hydraulic Density Control with Pressure

Large Feed Opening Powered Roundbar Starter Roll

Staggered Belt

Roll Bearing Protectors

Electric Twine Wrap-Double Arm Adjustable

Self-Activated Visual Twine Movement Indicator

Adjustable Twine Guides Eight Ball Twine Storage

21.5L x 16.1, 8 PR Hi-Flotation Tires

Screw-type Jack

Mechanical Bale Diameter Indicator

Hydraulic Gate Lockout

Flashing Warning Lights with Turning Signal

10,000 lbs. (45 kN) Safety Chain

Hydraulic Pickup Lift

Variable Core Valve Factory Installed

Grease Bank

Surface Wrapping System CoverEdge Surface Wrap with

Twine System Factory Installed

B-Wrap Kit and Software

LESS ISO Bus display, display can be ordered (Less Mounting Brackets) Display Functions:

Gate Latched-Ready

Bale Shape Indicators

Near Full Size Alert

Full Bale Alarm

Bale Full-Size

Wrap Started

Oversize Bale Alert

Gate Partially Open-Stop

Display Bale Size

Out of Net

Net Cutoff

Third Bale Shape Sensor

Selection of Twine or Net

On Board Diagnostics

Bale Counter

Low Voltage Indicator Display

Error Codes

Bale Size Calibration

Controller Functions

Net or Twine Application

Auto Wrap Cycle Control of Bale Size

Control of Twine Spacing/Net Wraps Number of End

Wraps End Wrap Location

Control of Soft Core

Tractor Baler Automation Baler Automation

Hydraulic pickup lift, the tractor must be equipped

with two SCV's.

560R Round Baler

Cada	Attachment	December	List Price Suggested
Code	Identifier	Description	USD (\$)
		Coloct One Code From Fool Descriped Cotegory	
		Select One Code From Each Required Category	
		BASE MACHINE	
2480E		560R Round Baler	68,383.00
		DESTINATION	
0202		North America United States	In Base Price
0184		Canada	No Added Cost
		OPERATOR'S MANUAL AND DECALS	
0409		English	No Added Cost
0443		English/Spanish (U.S. ONLY) English and Spanish operator manual and bilingual decals.	No Added Cost
0413		French (Canada ONLY) French operator manual and text free decals.	No Added Cost
0437		Spanish Spanish operator manual and text free decals.	No Added Cost
0448		English No Text English operator manual and text free decals.	No Added Cost
		BALER CONFIGURATION	
0501		Dry Hay Baler Configuration 560R Dry Hay Baler Configuration Level 4 ROLLS W/NET 2.2M MEGAWIDE HD - Level 4 Wheel Kit - MegaWide Plus gauge wheel kit Level 4 Driveline SLIP Clutch PROTECTION 21.5L-16.1 Tires TONGUE, COMMON, ADJUSTABLE CLEVIS GREASE BANKS Hydraulic Pick-up Lift Baffle and Compressor Rack 2 YEAR 12,000 BALE WARRANTY ISO BUS ELECTRONICS TRACTOR BALER AUTOMATION MAIN DRIVELINE CUT OUT CLUTCH PROTECTION	In Base Price
		POWER TAKE-OFF (PTO) DRIVELINE	
1010		540 rpm Power Take-Off (PTO) Hookup With Cam Clutch	In Base Price
1020		35 mm (1-3/8 in.) 1000 rpm Power Take-Off (PTO) Hookup	In Base Price

560R Round Baler

Code	Attachment Identifier	Description	List Price Suggested USD (\$)
		POWER TAKE-OFF (PTO) DRIVELINEContinued With Cam Clutch	
1030		45 mm (1-3/4 in.) 1000 rpm Power Take-Off (PTO) Hookup With Cam Clutch	158.00
		BALE EJECTION	
4000		Bale Push Bar For balers that will utilize Tractor Baler Automation a pushbar MUST be ordered with the machine.	1,668.00
4050		Accumulator Ready Tractor Baler Automation will not work with the A520R and A420R Accumulator. Accumulator Ready Baler will include Push Bar A-Arms and hardware.	823.00
4095		Less Push Bar For balers that will utilize Tractor Baler Automation a pushbar MUST be ordered with the machine.	In Base Price
		WRAPPING SYSTEM	
5500		Surface Wrap CoverEdge Surface Wrap, with Twine	In Base Price
5550		CoverEdge Surface Wrap, Less Twine	-1,591.00
		DISPLAYS	
1820		Less GreenStar Display	In Base Price
1825		GreenStar 3 2630 Display Does not include display harness (PF90687). Display shipped separately.	5,895.00
1826		4240 Universal Display Does not include display harness (BE32277).	2,495.00
		PACKAGE CONFIGURATIONS	
0901		0901 Round Baler Package 560R 0901 Round Baler Package 1. 0501 DRY HAY Baler Configuration 2. 1010 540 RPM PTO Hookup (CV) with Cam Clutch 3. 1820 Less Display or 1823 BE32288 GS1800 Display or 1825 BE32315 GS3 2630 Display 4. 4000 Pushbar or 4050 Bale Accumulator Ready or 4095 Less Pushbar 5. 5500 CoverEdge Surface Wrap with Twine	No Added Cost
0902		0902 Round Baler Package 560R 0902 Round Baler Package 1. 0501 DRY HAY Baler Configuration 2. 1010 540 RPM PTO Hookup (CV) with Cam Clutch 3. 1820 Less Display or 1823 BE32288 GS1800 Display or 1825 BE32315 GS3 2630 Display 4. 4000 Pushbar or 4050 Bale Accumulator Ready or 4095 Less Pushbar 5. 5550 Coveredge Surface Wrap ONLY	No Added Cost
0903		0903 Round Baler Package	No Added Cost

560R Round Baler

Code	Attachment Identifier	Description	List Price Suggested USD (\$)
		PACKAGE CONFIGURATIONSContinued 560R 0903 Round Baler Package 1. 0501 DRY HAY Baler Configuration 2. 1020 1-3/8 In. 1000 RPM PTO Hookup (CV) with Cam Clutch 3. 1820 Less Display or 1823 BE32288 GS1800 Display or 1825 BE32315 GS3 2630 Display 4. 4000 Pushbar or 4050 Bale Accumulator Ready or 4095 Less Pushbar 5. 5500 CoverEdge Surface Wrap with Twine	
0904		0904 Round Baler Package 560R 0904 Round Baler Package 1. 0501 DRY HAY Baler Configuration 2. 1020 1-3/8 In. 1000 RPM PTO Hookup (CV) with Cam Clutch 3. 1820 Less Display or 1823 BE32288 GS1800 Display or 1825 BE32315 GS3 2630 Display 4. 4000 Pushbar or 4050 Bale Accumulator Ready or 4095 Less Pushbar 5. 5550 Coveredge Surface Wrap ONLY	No Added Cost
0905		0905 Round Baler Package 560R 0905 Round Baler Package 1. 0501 DRY HAY Baler Configuration 2. 1030 1 3/4 In. 1000 RPM PTO Hookup (CV) with Cam Clutch 3. 1820 Less Display or 1823 BE32288 GS1800 Display or 1825 BE32315 GS3 2630 Display 4. 4000 Pushbar or 4050 Bale Accumulator Ready or 4095 Less Pushbar 5. 5500 CoverEdge Surface Wrap with Twine	No Added Cost
0906		0906 Round Baler Package 560R 0906 Round Baler Package 1. 0501 DRY HAY Baler Configuration 2. 1030 1 3/4 In. 1000 RPM PTO Hookup (CV) with Cam Clutch 3. 1820 Less Display or 1823 BE32288 GS1800 Display or 1825 BE32315 GS3 2630 Display 4. 4000 Pushbar or 4050 Bale Accumulator Ready or 4095 Less Pushbar 5. 5550 Coveredge Surface Wrap ONLY	No Added Cost
		BRACKETS	
9748		ISOBUS Display Mounting Bracket For 30, 40, 50, 55, 60, or 70 Series Tractors.	183.00
9749		ISOBUS Display Mounting Bracket For 6000, 7000, and 8000 Series Tractors.	183.00
9750		HARNESSES Auxiliary ISOBUS Harness For 30, 40, 50, 55, 60, or 70 Series Tractors or competitive tractor models without a current ISOBUS wiring harness installed. Requires a 3 terminal convenience outlet. Includes battery (AFH205692) harness and cab harness (AF205697). Due to restricted functionality, harness is recommended for Premium Round Baler use ONLY.	637.00
9008		HIGH MOISTURE KITS High Moisture Kit 1.52 m (5 ft) Wide. 1.21 m (4 ft) Wide. Includes starter roll scraper knife and #13 roll scraper.	840.00
9650		SIDE-SHEET ENHANCEMENTS Side-Sheet Enhancement Kit	1,736.00
			.,. 22.00

560R Round Baler

Continued

List Price Attachment Suggested Code Identifier Description USD (\$)

SIDE-SHEET ENHANCEMENTS ... Continued...

Replaceable wear liners made from abrasion resistant steel. Intended for highly abrasive crops such as corn stalks and peanut hay. Includes liners and attaching hardware. Can be used to repair balers with already worn side-sheets.

ALLIED SUPPLIER INFORMATION

FOR TWINE OR BALEBIND-XL, COVEREDGE SURFACE WRAP, OR ZEBRA SURFACE WRAP CONTACT: TAMA USA P.O. Box 506 Highway 61 & 155

Dubuque, IA 52001 Telephone: (800) 225-8946 Fax: (563) 583-3531

FOR PLATE TYPE BELT FASTENER TOOLING, PORTABLE BELT CUTTER,

OR PORTABLE BELT SPLICE TOOLING CONTACT:

MATO Corporation 124 Appalachian Drive Beckley, WV 25801 Telephone: (800) 344-6286 Fax: (304) 255-2501

FOR AUTOMATIC CHAIN OILER CONTACT:

Suburban Machine & Manufacturing, Inc.

301 Chelsea Road Monticello, MN 55362 Telephone: (800) 782-5752 (763) 295-5635 Fax: (763) 295-6601 www.gosuburban.com

FOR BALER'S CHOICE PRESERVATIVE, PRESERVATIVE APPLICATOR,

AND NET WRAP LIGHT KIT CONTACT:

Harvest Tec, Inc. P.O. Box 63 Hudson, WI 54016 Telephone: (715) 386-9100 Fax: (715) 386-9509

Refer to the Agricultural Sales Manual for additional information.

CUSTOMER GOLD KEY PROGRAMS

The Gold Key Customer Experience Tour is a personal guided tour that provides you with the unique opportunity to watch a machine similar to the one you are purchasing during its final stages of manufacturing. This tour can be scheduled by visiting goldkey.deere.com, a part of the Dealer Advertising Resources site.

WEAR PARTS BOX

9660

Round Baler Wear Parts Box 2,436.00

25 of the most common wear parts for the John Deere 8, 9 and 0 Series 6 foot diameter balers. Comes in a durable box that can be kept in the truck or the shop.

ATTACHMENTS FOR FIELD CONVERSION

560R Round Baler

Code	Attachment Identifier	Description	List Price Suggested USD (\$)
		ATTACHMENTS FOR FIELD CONVERSIONContinued	
	BE32285	Bale Ejection Bale ramp Compatible with 459 Standard Round Baler. Requires 2200 PSI Tractor Hydraulics. Order BE32453 - Auxiliary Take-Up Arms if ordered as field installed attachment. Compatible with 4 ft x 5 ft Balers. Requires 2200 PSI Tractor Hydraulics.	1,852.40
	BE32453	Take up arms 459C Standard and PR Round Balers. Standard and PR Round Balers.	344.30
	BE32277	Baler Isobus Compatibility Tractor battery wiring harness for Non Isobus tractor For 30, 40, 50, 55, 60, or 70 Series Tractors or competitive tractor models without a current ISO Bus wiring harness installed. Requires a 3 terminal convenience outlet. Includes battery (AFH205692) harness and cab harness (AF205697). Due to restricted functionality, harness is recommended for Premium Round Baler use ONLY.	660.00
	BE31105	Crop Deflector Kits Crop deflector kit Included with balers ordered WITH CoverEdge Surface Wrap AND Regular pickup ONLY. Minimizes possible crop buildup in the corners of the rear gate. Recommended when baling cornstalks or other very dry, brittle crops. Can be field-installed on balers, new orders or previously shipped, built without factory-installed deflectors.	521.40
	BE23827	Density Control Variable core valve For all 450M and 550M configurations. For all 460M and 560M configurations. R Spec balers already have the Variable Core from the factory.	497.20
	BE32278	Displays Auxiliary International Standard Organization (ISO) Bus Harness For 6000, 7000, and 8000 Series Tractors without a current International Standard Organization (ISO) Bus wiring harness installed. Requires a 3 terminal convenience outlet. Includes battery harness (AFH205691) and cab harness (AFH205697). Due to restricted functionality harness is recommended for Premium Round Baler Use.	533.50
	BE30007	BaleTrak Pro Monitor less Mounting Brackets (order if second monitor is desired) "7" Series models. 1) Connects to Tractor 3-Terminal Convenience Outlet. For tractors not equipped with a Convenience Outlet, order AE50549, 3-Terminal Convenience Outlet Wiring Harness from Parts. 2) See Attachments for Field Conversion section to order Mounting Brackets.	1,716.00
	A53254	L Mount Bracket "5", "6", "7", "8", "9" and "0" Series models.	52.81
	A54171	Mounting Bracket for Console "5", "6" or "7" Series models.	49.40

560R Round Baler

Code	Attachment Identifier	Description	List Price Suggested USD (\$)
	E88560	ATTACHMENTS FOR FIELD CONVERSIONContinued Mounting Bracket for Monitor, Display, and Controller John Deere Sound-Gard Body Cab Tractors "5", "6", "7" or "8" Series models.	55.72
	BE23863	Mounting Brackets for Monitor, Display, and Controller 5000 or 6000 Series OS Tractors For mounting Electric Twine Control Module only to 5000 or 6000 Series Operator Station Tractor Roll-Over Protective Structure (ROPS). clamps to Roll-Over Protective Structure (ROPS).	97.90
		Ordering instructions for mounting Electric Twine Control Module:	
		For mounting the Electric Twine Control Module in John Deere 5000 (with Cab), 6000 and 7000 series Tractors with ComfortGard Cabs and on all 7000 series Open Station Tractors. Order the following brackets and hardware from parts: A54171, Console Mount Bracket 1 - 19M7784, Screw (M10 by 20) A53254, L Mount Bracket 2 - 19M7784, Screw (M10 by 20)	
		For mounting the Electric Twine Control Module in John Deere Tractors with Sound-Gard Body. Order the following plate and hardware from parts:	
		E88560, Console Plate 2 - 03H1701, Cge. Bolt (.25 by .75) 2 - 24H1657, Washer (.33 by 1.25 by .109) 2 - 14H952, Wing Nut (.25)	
		For mounting the Electric Twine Control Module on Open Station John Deere 5000 and 6000 Series Tractors. Order BE23863, Mounting Brackets (clamps on Roll-Over Protection Structure (ROPS) Support).	
		Also order the following brackets and hardware from parts: A54171, Console Mount Bracket 1 - 19M7784, Screw (M10 x 20) A53254, L Mount Bracket	
	BE23519	Mounting brackets for monitor or display controller - 5020, 5025, 6000, 7000, or 8000 Series Cab Tractors	90.20
		For mounting BaleTrak Pro monitor to 5020, 5025, 6000, 6005, 6010, 6015, 6020, 7000, 7010, 7020, or 8000 Series ComfortGard Cab Tractors.	
	BE23599	Mounting brackets for monitor or display controller - John Deere Sound-Gard body cab tractors "6" or "7" Series models.	90.20
		For mounting BaleTrak Pro, BaleTrak Plus or BaleWatch monitor to John Deere tractors with Sound-Gard Body cab.	
	BE23864	Mounting brackets for monitor or display or controller - 5000 or 5010 Series Cab Tractor For mounting BaleTrak Pro Monitor to 5000 or 5010 series Cab Tractor.	97.90
	BE24231	Mounting brackets for monitor or display or controller - 5020 Series Isolated Open Operator Station (IOOS) Tractors For mounting BaleTrak Pro monitor to 5020 Series Isolated Open Operator Station Tractors ONLY.	126.50
	BE23840	Mounting brackets for monitor or display or controller - 6000 Series OS or 7000 Series Tractor	100.10
		For mounting BaleTrak Pro monitor to 6000 Series Operator Station Tractors (SN148721 and below) or ALL 7000 Series Tractors.	

560R Round Baler

Code	Attachment Identifier	Description	List Price Suggested USD (\$)
	BE23862	ATTACHMENTS FOR FIELD CONVERSIONContinued Mounting brackets for monitor or display or controller - 6000, 6010, 6020 Series OS Tractors For mounting BaleTrak Pro monitor to 6000, 6010, or 6020 Series Open Operator Station Tractors (Standard Models SN148722 and above or Low Profile models SN148787 and above).	188.10
	BE23963	Mounting brackets for monitor or display or controller - 6003, 6005, or 7005 Series OS Tractors "6" or "7" Series models. For mounting BaleTrak Pro monitor to 6403, 6603, 6405, 6605 or 7405 Open Operator Station Tractors.	207.90
	BE32317	Slip Clutch Alert and Automatic Compensation Requires BaleTrak Pro Monitor and MegaWidePlus or MegaTooth pickup. Included in MegaWidePlus (Code 3020) or MegaTooth Pickup (Code 3010) for MY2010 and later models. Included in base equipment for MY2010 and later models. Requires BaleTrak Pro Monitor and MegaWidePlus pickup. Included in MegaWidePlus Pickup (Code 3020) for MY2010 and later models.	346.50
	BE32327	Slip clutch alert and automatic compensation Requires BaleTrak Pro Monitor and MegaWidePlus or MegaTooth pickup. Included in MegaWidePlus (Code 3020) or MegaTooth Pickup (Code 3010) for MY2010 and newer models. Included in base equipment for MY2010 and later models. Requires BaleTrak Pro Monitor and MegaWidePlus pickup. Included in MegaWidePlus Pickup (Code 3020) for MY2010 and newer models.	402.60
	BE23622	Drawbar Rubber Drawbar Shield "6", "7" or "8" Series models.	60.50
	AL81724	Drawbar Drawbar Dropdown Lowers the height of drawbar by approximately 76 mm (3 In.).	503.80
	RE63147	Drawbar Dropdown For 7000 Series John Deere Tractors - 51 mm (2 In.) Drop. Not compatible with Hi-Crop models.	334.40
	TY15133	Fire Extinguisher Fire Extinguisher Mounting Bracket Required for TY25183. Also order four (4) 37M7058 Self-Tapping Screws from Parts. Required to mount TY25183 Fire Extinguisher. Also order (4) 37M7058 Self-Tapping Screws from Parts. Required for TY15132, TY15815, TY24793 or TY25183. Also order (4) 37M7058 Self-Tapping Screws from Parts.	64.16
	AFH207443	Fire Extinguisher Mounting Bracket Required to mount TY25183 Fire Extinguisher. Also order 03M7184, (5) 14M7298, (4) 19M7407, and (4) 24M7024 to mount bracket.	215.43
	TY25183	Fire Extinguisher, Water Type (United States and Canada) Requires TY15133 Mounting Bracket and (4) 37M7058 Self-Tapping Screws from Parts. Requires AFH207443 Mounting Bracket and 03M7184, (5) 14M7298, (4) 19M7407, and (4) 24M7024 to mount bracket. Requires TY15133, Mounting Bracket.	167.86

560R Round Baler

Code	Attachment Identifier	Description	List Price Suggested USD (\$)
		ATTACHMENTS FOR FIELD CONVERSION Continued	
	BE32712	Gauge Wheels Complete Gauge Wheels, Arms, Hardware and decal for MegaWide Plus pickups Gauge Wheels and Arms for the Mega Wide Plus PIckup	282.70
	BE31132	Gauge Wheel and Tire for Regular, MegaWide Plus and MegaWide HC2 Pickup This is just the wheel and tire that will fit on the Regular, MegaWide Plus and the MegaWide HC2 pickups.	151.80
	RE17282	Harnesses 7-terminal electrical outlet socket For tractor with no rear electrical outlet for implements.	97.90
	AE50549	Convenience Outlet (3-Pin) For use on tractors that do not have a convenience outlet or do not provide the required voltage for BaleTrak Pro Monitors through the tractor's convenience outlet. Wiring Harness connects directly to the battery.	98.02
	AA37254	Harness, Convenience Outlet For adapting "5" and "6" Series monitors/displays/controllers with 3-Terminal female connector to 2-Terminal female tractor convenience outlet. For adapting Electrical Controls to 2-Terminal Convenience Outlet. Not for use with BaleTrak Pro.	145.72
	AE50531	Harness, Convenience Outlet For adapting "5" and "6" Series monitors/displays/controllers with 2-Terminal male connectors to 3-Terminal female tractor convenience outlet.	110.87
	BE24260	Hitches Safety chain for towed equipment, 4535.924 kg (10,000 lb) Order from JD Ottumwa Works.	45.10
	SW700-1510	Hydraulic Pickup Lift Fasse Hydraulic Multiplier Valve 1) For tractors with only one Selective Control Valve (SCV). 2) Includes International Standard Organization (ISO) hydraulic couplers and switch box. 3) For non International Standard Organization (ISO) tractors, appropriate couplers will need to be ordered through Parts.	475.96
	AE52498	Hydraulics Hydraulic Pressure Reduction Kit for High Flow and High Pressure Tractors 435 or 535 Round Balers.	262.07
	BE32686	Knives 14 KNIFE BUNDLE REPLACEMENTS	415.80
	BE32685	21 KNIFE BUNDLE REPLACEMENTS	621.50
	BE24158	Miscellaneous Adjustable twine guide, left side 447/448, 457/458, 457SS/458SS Models Left-hand.	161.70

560R Round Baler

Code	Attachment Identifier	Description	List Price Suggested USD (\$)
	BE32259	ATTACHMENTS FOR FIELD CONVERSIONContinued Auxiliary take-up roller For all 5 foot wide, "6", "7", "8", "9" and "0" Series models. Eliminates flipping and twisting of belts in hilly conditions.	597.30
	BE32258	Auxiliary take-up roller For all 4 foot wide, "6", "7", "8", "9" and "0" Series models except the 459 Standard and 459 and 450E models. Eliminates flipping and twisting of belts in hilly conditions.	587.40
	BE22696	Bale counter Full kit includes bale counter and hardware to mount counter.	69.30
	BE32291	Bale ramp Compatible with 5 ft x 5 ft Balers. Requires 2200 PSI Tractor Hydraulics.	1,602.70
	BE32284	Bale ramp - Spring loaded Compatible with 4 ft x 5 ft Balers. Requires 2200 PSI Tractor Hydraulics.	1,399.20
	BE32448	BaleTrak Pro monitor LESS mounting brackets (order if second monitor is desired) 1) Connects to Tractor 3-Terminal Convenience Outlet. For tractors not equipped with a Convenience Outlet, order AE50549, 3-Terminal Convenience Outlet Wiring Harness from Parts. 2) See Attachments for Field Conversion section to order Mounting Brackets.	1,648.90
	BE32262	Drawbar Shield	60.50
	RE20352	Exterior Convex Rearview Mirror with Mounting Bracket for John Deere Tractors with Sound-Gard Body Order from Waterloo.	197.06
	BE23893	Gathering wheels Balers with Regular and MegaTooth Pickup ONLY. 6, 7, 8, 9 and 0 Series models with Regular and MegaTooth Pickup ONLY.	1,994.30
	BE23828	High moisture kit - 1.2192-m (4-ft.) wide 1.21 m (4 ft) Wide.	924.00
	BE23829	High moisture kit - 1.524-m (5-ft.) wide 1.52 m (5 ft) Wide.	924.00
	AE57344	Hitch Kit for 2 In. Thick Tractor Drawbar For adapting baler hitch to 2 In. thick tractor drawbars.	434.77
	TY16055	Implement Warning Lights	171.71
	AE43296	Lacer Vise for Extra Service Life Belt Fasteners	267.04
	BE23861	Mounting brackets for monitor or display or controller - 5000, 5010, or 5020 Series OS Tractors For mounting BaleTrak Pro monitor to 5000, 5010, or 5020 Series Open Operator Station Tractors (Straddle Mount Open Operator Station ONLY for 5020 Series models).	94.60
	BE32182	PTO Driveline, 1-3/4 In. 1000 RPM Telescoping Tractor Hookup with Slip Clutch For 8 Series Models and Older-435, 535, 466, 466 Silage, 566, 467, 467 Silage, 567, 468, 468 Silage, and 568 Models.	1,929.40

560R Round Baler

Code	Attachment Identifier	Description	List Price Suggested USD (\$)
	BE32186	ATTACHMENTS FOR FIELD CONVERSIONContinued PTO Driveline, 1-3/8 In. 1000 RPM Telescoping Tractor Hookup with Slip Clutch For 8 Series Models and Older-435, 535, 466, 466 Silage, 566, 467, 467 Silage, 567, 468, 468 Silage, and 568 Models.	1,712.70
	BE32185	PTO Driveline, 540 RPM Telescoping Tractor Hookup with Slip Clutch For 8 Series Models and Older - 435, 535, 466, 466 Silage, 566, 467, 467 Silage, 567, 468, 468 Silage and 568 Balers.	1,712.70
	BE31145	Pickup Gauge Wheels, Right and Left "6" or "7" Series models. Balers with Regular or MegaTooth Pickup ONLY.	712.80
	BE24261	Safety chain for towed equipment, 9071.8474 kg (20,000 lb)	93.50
	BE32141	Side-sheet enhancement kit Side enhancement sheets for 467 and 567 round balers only.	1,860.10
	BE31183	Silage special kit - 1.2192-m (4-ft.) wide Includes staggered belt roll auger kit and starter roll scraper knife. Recommended for bailing silage hay and very dry britte crops. For 456, 466, 457, 458 and 468 Models.	1,247.40
	BE24159	Variable core valve	497.20
	BE32298	Variable core valve Available only for machines ordered with option 5050 - Electric Tie.	477.40
	BE32310	Pickup Corn cob filler plates 8, 9 and 0 Series Models only with MegaWide Pickup with Roller Baffle. For improved tooth life and prevention of corn cobs lodging in pickup. Not compatible to the HC2 Precutter feed system.	402.60
	BE32257	Corn stalk compression rack 8, 9 and 0 Series Models only with MegaWide Pickup with Roller Baffle. For improved capacity in chopped (fluffy) cornstalks. This is not compatible to the HC2 Precutter feed systems.	672.10
	BE32241	Hydraulic pickup lift with down stop Balers with Regular Pickup ONLY. 1) Requires tractor equipped with two Selective Control Valve Functions, OR 2) Requires three Tractor Selective Control Valve Functions if baler has Hydraulic Twine Wrap.	625.90
	BE32240	Hydraulic pickup lift with down stop Balers with MegaWidePlus Pickup ONLY. 1) Requires tractor equipped with two Selective Control Valve Functions, OR 2) Requires three Tractor Selective Control Valve Functions if baler has Hydraulic Twine Wrap.	625.90
	BE32287	Power Take-off (Pto) Driveline Power take-off (PTO) driveline, 34.925-mm (1 3/8-in.) 1000 rpm telescoping tractor hookup with cam clutch 469, 569 premium Baler models.	2,252.80

560R Round Baler

Code	Attachment Identifier	Description	List Price Suggested USD (\$)
	BE32271	ATTACHMENTS FOR FIELD CONVERSIONContinued Power take-off (PTO) driveline, 34.925-mm (1 3/8-in.) 1000 rpm telescoping tractor hookup with slip clutch For 9 Series - 469, 469 Silage, 569 and 559 Silage Balers.	1,811.70
	BE32273	Power take-off (PTO) driveline, 44.45-mm (1 3/4-in.) 1000 rpm telescoping tractor hookup with cam clutch 469 and 569 Premium balers only	2,431.00
	BE32272	Power take-off (PTO) driveline, 44.45-mm (1 3/4-in.) 1000 rpm telescoping tractor hookup with slip clutch Driveshaft with friction clutch 1 3/4" 1000 RPM - 467, 567, 468, 468S, 568, 569, 569SS	2,007.50
	BE32286	Power take-off (PTO) driveline, 540 rpm telescoping tractor hookup with cam clutch 469, 569 premium Baler models.	2,252.80
	BE32270	Power take-off (PTO) driveline, 540 rpm telescoping tractor hookup with slip clutch For 9 Series - 459, 459 Silage, 559, 559 Silage, 469, 469 Silage, 569 and 569 Silage Balers.	1,823.80
	BE32101	Side-sheet Enhancements Side-sheet enhancement kit For 468, 468 Silage Special, 568, 469, 469 Silage Special, 569, 460M and 560M Dry and Silage configurations. Replaceable wear liners made from abrasion resistant steel. Intended for highly abrasive crops such as corn stalks and peanut hay. Includes liners and attaching hardware. Can be used to repair balers with already worn side-sheets.	1,909.60
	BE32442	Silage Special Kits Silage special kit - 1.2192-m (4-ft.) wide Includes staggered belt roll auger kit and starter roll scraper knife. Recommended for baling Silage hay and very dry brittle crops.	1,885.40
	BE32443	Silage special kit - 1.524-m (5-ft.) wide Includes staggered belt roll auger kit and starter roll scraper knife. Recommended for baling Silage hay and very dry brittle crops.	2,080.10
	BE32551	Surface Wrap Premium b-wrap kit The B-wrap Kit is required to use B-wrap material. Balers must be Model Year 2013 or Model Year 2014, 469 or 569 Premium Round Balers with an International Standard Organization (ISO) BUS monitor. *Note: The Premium B-wrap kit is factory installed on all Model Year 2015, 469 and 569 Premium Round Balers.	474.10
	BE32467	Standard b-wrap kit The B-wrap kit is required to use B-wrap material. Balers must be 7, 8, or 9 Series (non premium) with a BaleTrak Pro monitor. The speed compensation/slip clutch alert kit is also required. This kit will also accommodate 0 Series Round balers. Wiring harnesses for the 0 Series comes from the factory with the B-Wrap integration and not all of this kit will be used for the 0 series balers ONLY. See www.ambraco.com for more details regarding the B-Wrap material only.	474.10
	BE24157	Twine Wrap Adjustable twine guides (includes left and right-hand twine guides) <i>Left-hand and right-hand.</i> 547, 557 and 558, 567 and 568 Model.	218.90

560R Round Baler

Code	Attachment Identifier	Description	List Price Suggested USD (\$)
		ATTACHMENTS FOR FIELD CONVERSIONContinued	
	BE31125	Wheels And Tires 21.5 L - 16.1 in. Hi-flotation tire conversion For MegaWide or MegaWidePlus Pickups ONLY. Will cause feeding problems with Regular or MegaTooth Pickups. Includes set of 21.5L-16.1 in. tires/wheels, required 8-bolt hub and spindle assemblies, and attaching parts.	4,516.60

560R Round Baler Continued THIS PAGE INTENTIONALLY LEFT BLANK

560R Precutter Round Baler

Equipment for Base Machine

61.6 In. (1565mm) Wide Up to 72 In. (1829mm) Diameter Bale Weighing up to 2500 lb. (1089kg)

Eight 7 In. (178mm) Wide, DiamondTough Triple Weave Belts Diamond Tread Friction Surface Belts

Mato, Plate-Type Belt Splices
Premium MegaWide HC2 Feed System

78 In. (2.0 M), Inside 87 In. (2.2 M), Flare to

Flare,

20 knives Drop floor

Third drive Roll

a . 1' 1

Centralized grease banks

Driven silage auger

Auxiliary take up roller

External belt guides

Starter roll scraper knife

Chain Drive Four-Bar Pickup Reel (four left and

four right)

120 Teeth

Adjustable Hay Compressors

Adjustable Height Control

Side Flare Crop Guides

Larger Cam and Cam Bearings than the MegaWidePlus

pickup

Larger Spider Gears with Bearings than the

MegaWidePlus pickup

Pickup Gauge Wheels, Right and Left

Adjustable Roller Baffle

Automatic Cut out Clutch Alert and Speed

Compensation

Constant Velocity 1000 RPM PTO Tractor Hookup -

Free-Rotation

Lockback Collar

Cut out Clutch Protected

Adjustable Hydraulic Density Control with Pressure

Gauge

Large Feed Opening Powered Roundbar Starter

Roll Staggered Belt Roll

Roll Bearing Protectors

Electric Twine Wrap-Double Arm Adjustable, Self-Activated Visual Twine Movement Indicator Adjustable Twine Guides Eight Ball Twine Storage

21.5L x 16.1, 8 PR Hi-Flotation Tires

Screw-type Jack

Mechanical Bale Diameter Indicator

Hydraulic Gate Lockout

Flashing Warning Lights with Turning Signal

10,000 lbs. (45 kN) Safety Chain

Hydraulic Pickup Lift

Variable Core Valve Factory Installed

Grease Bank

Surface Wrapping System CoverEdge Surface Wrap with

Twine System

Factory Installed B-Wrap Kit and Software

LESS ISO Bus display, display can be ordered (Less

Mounting Brackets) Display Functions:

Gate Latched-Ready
Bale Shape Indicators
Near Full Size Alert
Full Bale Alarm

Bale Full-Size
Wrap Started

Oversize Bale Alert

Gate Partially Open-Stop

Display Bale Size

Out of Net Net Cutoff

Third Bale Shape Sensor Selection of Twine or Net

On Board Diagnostics

Bale Counter

Low Voltage Indicator
Display Error Codes
Bale Size Calibration

Controller Functions Net or Twine Application

Auto Wrap Cycle Control of Bale Size

Control of Twine Spacing/Net Wraps Number of End

Wraps End Wrap Location

Control of Soft Core

Tractor Baler Automation Baler Automation

Activation

Hydraulic pickup lift, the tractor must be equipped

with two SCV's.

560R Precutter Round Baler

Code	Attachment Identifier	Description	List Price Suggested USD (\$)
		Select One Code From Each Required Category	
		BASE MACHINE	
2485E		560R Precutter Round Baler	90,611.00
		DESTINATION	
0202		North America United States	In Base Price
0202			
0184		Canada	No Added Cost
		OPERATOR'S MANUAL AND DECALS	
0409		English	No Added Cost
0443		English/Spanish (U.S. ONLY) English and Spanish operator manual and bilingual decals.	No Added Cost
0413		French (Canada ONLY) French operator manual and text free decals.	No Added Cost
0437		Spanish Spanish operator manual and text free decals.	No Added Cost
0448		English No Text English operator manual and text free decals.	No Added Cost
		BALER CONFIGURATION	
0503		Precutter Baler Configuration 560R Precutter Baler Configuration 20 KNIFE 5X6 SILAGE PRECUTTER 2.2 METER PICKUP HYDRAULIC DROP FLOOR PRECUTTER TONGUE ROUND BALER 1000 RPM PRECUTTER GEARBOX SLIP CLUTCH ALERT PRECUTTER IDENTIFIER DECALS MEGAWIDE PLUS GAUGE WHEEL 3RD ROLL DRIVE 5X6 21.5L-16.1 Tires, Precutter SILAGE PARTS GREASE BANKS NET AND TWINE MAIN DRIVELINE CUT OUT CLUTCH PROTECTION ISOBUS ELECTRONICS LEVEL 4 PICKUP COMPONENTS 2 YEAR/12,000 BALE WARRANTY TRACTOR BALER AUTOMATION	In Base Price

560R Precutter Round Baler

Code	Attachment Identifier	Description	List Price Suggested USD (\$)
		POWER TAKE-OFF (PTO) DRIVELINE	
1020		35 mm (1-3/8 in.) 1000 rpm Power Take-Off (PTO) Hookup With Cam Clutch	In Base Price
1030		45 mm (1-3/4 in.) 1000 rpm Power Take-Off (PTO) Hookup With Cam Clutch	158.00
		BALE EJECTION	
4000		Bale Push Bar For balers that will utilize Tractor Baler Automation a pushbar MUST be ordered with the machine.	1,668.00
4050		Accumulator Ready Accumulator Ready Baler will include Push Bar A-Arms and hardware. Tractor Baler Automation will not work with the A520R and A420R Accumulator.	823.00
4095		Less Push Bar For balers that will utilize Tractor Baler Automation a pushbar MUST be ordered with the machine.	In Base Price
		WRAPPING SYSTEM	
5500		Surface Wrap CoverEdge Surface Wrap, with Twine	In Base Price
		DISPLAYS	
1820		Less GreenStar Display	In Base Price
1825		GreenStar 3 2630 Display Does not include display harness (PF90687). Display shipped separately.	5,895.00
1826		4240 Universal Display Does not include display harness (BE32277).	2,495.00
		PACKAGE CONFIGURATIONS	
0935		0935 Round Baler Package 560R 0935 Round Baler Package 1. 0503 PRECUTTER Baler Configuration 2. 1020 1-3/8 In. 1000 RPM PTO Hookup (CV) with Cam Clutch 3. 1820 Less Display or 1823 BE32288 GS1800 Display or 1825 BE32315 GS3 2630 Display 4. 4000 Pushbar or 4050 Bale Accumulator Ready or 4095 Less Pushbar 5. 5500 CoverEdge Surface Wrap with Twine	No Added Cost
0936		0936 Round Baler Package 560R 0936 Round Baler Package 1. 0503 PRECUTTER Baler Configuration 2. 1030 1 3/4 In. 1000 RPM PTO Hookup (CV) with Cam Clutch 3. 1820 Less Display or 1823 BE32288 GS1800 Display or 1825 BE32315 GS3 2630 Display 4. 4000 Pushbar or 4050 Bale Accumulator Ready or 4095 Less Pushbar 5. 5500 CoverEdge Surface Wrap with Twine	No Added Cost

560R Precutter Round Baler

Continued

Code	Attachment Identifier	Description	List Price Suggested USD (\$)
		BRACKETS	
9748		ISOBUS Display Mounting Bracket For 30, 40, 50, 55, 60, or 70 Series Tractors.	183.00
9749		ISOBUS Display Mounting Bracket For 6000, 7000, and 8000 Series Tractors.	183.00
		HARNESSES	
9750		Auxiliary ISOBUS Harness For 30, 40, 50, 55, 60, or 70 Series Tractors or competitive tractor models without a current ISOBUS wiring harness installed. Requires a 3 terminal convenience outlet. Includes battery (AFH205692) harness and cab harness (AF205697). Due to restricted functionality, harness is recommended for Premium Round Baler use ONLY.	637.00
		KNIFE HOLDER	
8110		Knife Storage Holder Option is only available for the Precutter Configuration	54.00
		KNIVES	
9121		21 Knife Replacement Bundle	565.00
9123		20 Knife-Blank Filler Bundle If the Precutter will not be used to cut and size crop, these blanks can replace the knives to fill the void and keep material out of the floor to allow for easier installation of the knives at a later date.	565.00
9650		SIDE-SHEET ENHANCEMENTS Side-Sheet Enhancement Kit Replaceable wear liners made from abrasion resistant steel. Intended for highly abrasive crops such as corn said and peanut hay. Includes liners and attaching hardware. Can be used to	1,736.00
		repair balers with already worn side-sheets.	

ALLIED SUPPLIER INFORMATION

FOR TWINE OR BALEBIND-XL, COVEREDGE SURFACE WRAP, OR ZEBRA SURFACE WRAP CONTACT: TAMA USA

P.O. Box 506 Highway 61 & 155 Dubuque, IA 52001 Telephone: (800) 225-8946 Fax: (563) 583-3531

 $FOR\ PLATE\ TYPE\ BELT\ FASTENER\ TOOLING,\ PORTABLE\ BELT\ CUTTER,$

OR PORTABLE BELT SPLICE TOOLING CONTACT:

MATO Corporation 124 Appalachian Drive Beckley, WV 25801 Telephone: (800) 344-6286 Fax: (304) 255-2501

FOR AUTOMATIC CHAIN OILER CONTACT: Suburban Machine & Manufacturing, Inc.

560R Precutter Round Baler

Code	Attachment Identifier	Description	List Price Suggested USD (\$)
		ALLIED SUPPLIER INFORMATIONContinued 301 Chelsea Road Monticello, MN 55362 Telephone: (800) 782-5752 (763) 295-5635 Fax: (763) 295-6601 www.gosuburban.com FOR BALER'S CHOICE PRESERVATIVE, PRESERVATIVE APPLICATOR, AND NET WRAP LIGHT KIT CONTACT: Harvest Tec, Inc. P.O. Box 63 Hudson, WI 54016 Telephone: (715) 386-9100 Fax: (715) 386-9509 Refer to the Agricultural Sales Manual for additional information.	
		CUSTOMER GOLD KEY PROGRAMS	
		The Gold Key Customer Experience Tour is a personal guided tour that provides you with the unique opportunity to watch a machine similar to the one you are purchasing during its final stages of manufacturing. This tour can be scheduled by visiting goldkey.deere.com, a part of the Dealer Advertising Resources site.	
		WEAR PARTS BOX	
9660		Round Baler Wear Parts Box 25 of the most common wear parts for the John Deere 8, 9 and 0 Series 6 foot diameter balers. Comes in a durable box that can be kept in the truck or the shop.	2,436.00
		ATTACHMENTS FOR FIELD CONVERSION	
	BE32285	Bale Ejection Bale ramp Compatible with 459 Standard Round Baler. Requires 2200 PSI Tractor Hydraulics. Order BE32453 - Auxiliary Take-Up Arms if ordered as field installed attachment. Compatible with 4 ft x 5 ft Balers. Requires 2200 PSI Tractor Hydraulics.	1,852.40
	BE32453	Take up arms 459C Standard and PR Round Balers. Standard and PR Round Balers.	344.30
	BE32277	Baler Isobus Compatibility Tractor battery wiring harness for Non Isobus tractor For 30, 40, 50, 55, 60, or 70 Series Tractors or competitive tractor models without a current ISO Bus wiring harness installed. Requires a 3 terminal convenience outlet. Includes battery (AFH205692) harness and cab harness (AF205697). Due to restricted functionality, harness is recommended for Premium Round Baler use ONLY.	660.00

560R Precutter Round Baler

Code	Attachment Identifier	Description	List Price Suggested USD (\$)
		ATTACHMENTS FOR FIELD CONVERSIONContinued	
	BE31105	Crop Deflector Kits Crop deflector kit Included with balers ordered WITH CoverEdge Surface Wrap AND Regular pickup ONLY. Minimizes possible crop buildup in the corners of the rear gate. Recommended when baling cornstalks or other very dry, brittle crops. Can be field-installed on balers, new orders or previously shipped, built without factory-installed deflectors.	521.40
	BE23827	Density Control Variable core valve For all 450M and 550M configurations. For all 460M and 560M configurations. R Spec balers already have the Variable Core from the factory.	497.20
	BE32278	Displays Auxiliary International Standard Organization (ISO) Bus Harness For 6000, 7000, and 8000 Series Tractors without a current International Standard Organization (ISO) Bus wiring harness installed. Requires a 3 terminal convenience outlet. Includes battery harness (AFH205691) and cab harness (AFH205697). Due to restricted functionality harness is recommended for Premium Round Baler Use.	533.50
	BE30007	BaleTrak Pro Monitor less Mounting Brackets (order if second monitor is desired) "7" Series models. 1) Connects to Tractor 3-Terminal Convenience Outlet. For tractors not equipped with a Convenience Outlet, order AE50549, 3-Terminal Convenience Outlet Wiring Harness from Parts. 2) See Attachments for Field Conversion section to order Mounting Brackets.	1,716.00
	A53254	L Mount Bracket "5", "6", "7", "8", "9" and "0" Series models.	52.81
	A54171	Mounting Bracket for Console "5", "6" or "7" Series models.	49.40
	E88560	Mounting Bracket for Monitor, Display, and Controller John Deere Sound-Gard Body Cab Tractors "5", "6", "7" or "8" Series models.	55.72

560R Precutter Round Baler

Code	Attachment Identifier	Description	List Price Suggested USD (\$)
	BE23863	ATTACHMENTS FOR FIELD CONVERSIONContinued Mounting Brackets for Monitor, Display, and Controller 5000 or 6000 Series OS Tractors For mounting Electric Twine Control Module only to 5000 or 6000 Series Operator Station Tractor Roll-Over Protective Structure (ROPS). clamps to Roll-Over Protective Structure (ROPS).	97.90
		Ordering instructions for mounting Electric Twine Control Module:	
		For mounting the Electric Twine Control Module in John Deere 5000 (with Cab), 6000 and 7000 series Tractors with ComfortGard Cabs and on all 7000 series Open Station Tractors. Order the following brackets and hardware from parts: A54171, Console Mount Bracket 1 - 19M7784, Screw (M10 by 20) A53254, L Mount Bracket 2 - 19M7784, Screw (M10 by 20)	
		For mounting the Electric Twine Control Module in John Deere Tractors with Sound-Gard Body.	
		Ody. Oddr the following plate and hardware from parts: E88560, Console Plate 2 - 03H1701, Cge. Bolt (.25 by .75) 2 - 24H1657, Washer (.33 by 1.25 by .109) 2 - 14H952, Wing Nut (.25)	
		For mounting the Electric Twine Control Module on Open Station John Deere 5000 and 6000	
		Series Tractors. Order BE23863, Mounting Brackets (clamps on Roll-Over Protection Structure (ROPS) Support).	
		Also order the following brackets and hardware from parts: A54171, Console Mount Bracket 1 - 19M7784, Screw (M10 x 20) A53254, L Mount Bracket	
	BE23519	Mounting brackets for monitor or display controller - 5020, 5025, 6000, 7000, or 8000 Series Cab Tractors For mounting BaleTrak Pro monitor to 5020, 5025, 6000, 6005, 6010, 6015, 6020, 7000, 7010, 7020, or 8000 Series ComfortGard Cab Tractors.	90.20
	BE23599	Mounting brackets for monitor or display controller - John Deere Sound-Gard body cab tractors "6" or "7" Series models.	90.20
		For mounting BaleTrak Pro, BaleTrak Plus or BaleWatch monitor to John Deere tractors with Sound-Gard Body cab.	
	BE23864	Mounting brackets for monitor or display or controller - 5000 or 5010 Series Cab Tractor For mounting BaleTrak Pro Monitor to 5000 or 5010 series Cab Tractor.	97.90
	BE24231	Mounting brackets for monitor or display or controller - 5020 Series Isolated Open Operator Station (IOOS) Tractors For mounting BaleTrak Pro monitor to 5020 Series Isolated Open Operator Station Tractors ONLY.	126.50
	BE23840	Mounting brackets for monitor or display or controller - 6000 Series OS or 7000 Series Tractor For mounting BaleTrak Pro monitor to 6000 Series Operator Station Tractors (SN148721 and	100.10
		below) or ALL 7000 Series Tractors.	
	BE23862	Mounting brackets for monitor or display or controller - 6000, 6010, 6020 Series OS Tractors For mounting BaleTrak Pro monitor to 6000, 6010, or 6020 Series Open Operator Station Tractors (Standard Models SN148722 and above or Low Profile models SN148787 and above).	188.10

560R Precutter Round Baler

Code	Attachment Identifier	Description	List Price Suggested USD (\$)
	BE23963	ATTACHMENTS FOR FIELD CONVERSIONContinued Mounting brackets for monitor or display or controller - 6003, 6005, or 7005 Series OS Tractors "6" or "7" Series models. For mounting BaleTrak Pro monitor to 6403, 6603, 6405, 6605 or 7405 Open Operator Station Tractors.	207.90
	BE32317	Slip Clutch Alert and Automatic Compensation Requires BaleTrak Pro Monitor and MegaWidePlus or MegaTooth pickup. Included in MegaWidePlus (Code 3020) or MegaTooth Pickup (Code 3010) for MY2010 and later models. Included in base equipment for MY2010 and later models. Requires BaleTrak Pro Monitor and MegaWidePlus pickup. Included in MegaWidePlus Pickup (Code 3020) for MY2010 and later models.	346.50
	BE32327	Slip clutch alert and automatic compensation Requires BaleTrak Pro Monitor and MegaWidePlus or MegaTooth pickup. Included in MegaWidePlus (Code 3020) or MegaTooth Pickup (Code 3010) for MY2010 and newer models. Included in base equipment for MY2010 and later models. Requires BaleTrak Pro Monitor and MegaWidePlus pickup. Included in MegaWidePlus Pickup (Code 3020) for MY2010 and newer models.	402.60
	BE23622	Drawbar Rubber Drawbar Shield "6", "7" or "8" Series models.	60.50
	AL81724	Drawbar Drawbar Dropdown Lowers the height of drawbar by approximately 76 mm (3 In.).	503.80
	RE63147	Drawbar Dropdown For 7000 Series John Deere Tractors - 51 mm (2 In.) Drop. Not compatible with Hi-Crop models.	334.40
	TY15133	Fire Extinguisher Fire Extinguisher Mounting Bracket Required for TY25183. Also order four (4) 37M7058 Self-Tapping Screws from Parts. Required to mount TY25183 Fire Extinguisher. Also order (4) 37M7058 Self-Tapping Screws from Parts. Required for TY15132, TY15815, TY24793 or TY25183. Also order (4) 37M7058 Self-Tapping Screws from Parts.	64.16
	AFH207443	Fire Extinguisher Mounting Bracket Required to mount TY25183 Fire Extinguisher. Also order 03M7184, (5) 14M7298, (4) 19M7407, and (4) 24M7024 to mount bracket.	215.43
	TY25183	Fire Extinguisher, Water Type (United States and Canada) Requires TY15133 Mounting Bracket and (4) 37M7058 Self-Tapping Screws from Parts. Requires AFH207443 Mounting Bracket and 03M7184, (5) 14M7298, (4) 19M7407, and (4) 24M7024 to mount bracket. Requires TY15133, Mounting Bracket.	167.86
	BE32712	Gauge Wheels Complete Gauge Wheels, Arms, Hardware and decal for MegaWide Plus pickups Gauge Wheels and Arms for the Mega Wide Plus PIckup	282.70

560R Precutter Round Baler

Code	Attachment Identifier	Description	List Price Suggested USD (\$)
	BE31132	ATTACHMENTS FOR FIELD CONVERSIONContinued Gauge Wheel and Tire for Regular, MegaWide Plus and MegaWide HC2 Pickup This is just the wheel and tire that will fit on the Regular, MegaWide Plus and the MegaWide HC2 pickups.	151.80
	RE17282	Harnesses 7-terminal electrical outlet socket For tractor with no rear electrical outlet for implements.	97.90
	AE50549	Convenience Outlet (3-Pin) For use on tractors that do not have a convenience outlet or do not provide the required voltage for BaleTrak Pro Monitors through the tractor's convenience outlet. Wiring Harness connects directly to the battery.	98.02
	AA37254	Harness, Convenience Outlet For adapting "5" and "6" Series monitors/displays/controllers with 3-Terminal female connector to 2-Terminal female tractor convenience outlet. For adapting Electrical Controls to 2-Terminal Convenience Outlet. Not for use with BaleTrak Pro.	145.72
	AE50531	Harness, Convenience Outlet For adapting "5" and "6" Series monitors/displays/controllers with 2-Terminal male connectors to 3-Terminal female tractor convenience outlet.	110.87
	BE24260	Hitches Safety chain for towed equipment, 4535.924 kg (10,000 lb) Order from JD Ottumwa Works.	45.10
	SW700-1510	Hydraulic Pickup Lift Fasse Hydraulic Multiplier Valve 1) For tractors with only one Selective Control Valve (SCV). 2) Includes International Standard Organization (ISO) hydraulic couplers and switch box. 3) For non International Standard Organization (ISO) tractors, appropriate couplers will need to be ordered through Parts.	475.96
	AE52498	Hydraulics Hydraulic Pressure Reduction Kit for High Flow and High Pressure Tractors 435 or 535 Round Balers.	262.07
	BE32686	Knives 14 KNIFE BUNDLE REPLACEMENTS	415.80
	BE32685	21 KNIFE BUNDLE REPLACEMENTS	621.50
	BE24158	Miscellaneous Adjustable twine guide, left side 447/448, 457/458, 457SS/458SS Models Left-hand.	161.70
	BE32259	Auxiliary take-up roller For all 5 foot wide, "6", "7", "8", "9" and "0" Series models. Eliminates flipping and twisting of belts in hilly conditions.	597.30

560R Precutter Round Baler

Code	Attachment Identifier	Description	List Price Suggested USD (\$)
	BE32258	ATTACHMENTS FOR FIELD CONVERSIONContinued Auxiliary take-up roller For all 4 foot wide, "6", "7", "8", "9" and "0" Series models except the 459 Standard and 459 and 450E models. Eliminates flipping and twisting of belts in hilly conditions.	587.40
	BE22696	Bale counter Full kit includes bale counter and hardware to mount counter.	69.30
	BE32291	Bale ramp Compatible with 5 ft x 5 ft Balers. Requires 2200 PSI Tractor Hydraulics.	1,602.70
	BE32284	Bale ramp - Spring loaded Compatible with 4 ft x 5 ft Balers. Requires 2200 PSI Tractor Hydraulics.	1,399.20
	BE32448	BaleTrak Pro monitor LESS mounting brackets (order if second monitor is desired) 1) Connects to Tractor 3-Terminal Convenience Outlet. For tractors not equipped with a Convenience Outlet, order AE50549, 3-Terminal Convenience Outlet Wiring Harness from Parts. 2) See Attachments for Field Conversion section to order Mounting Brackets.	1,648.90
	BE32262	Drawbar Shield	60.50
	RE20352	Exterior Convex Rearview Mirror with Mounting Bracket for John Deere Tractors with Sound-Gard Body Order from Waterloo.	197.06
	BE23893	Gathering wheels Balers with Regular and MegaTooth Pickup ONLY. 6, 7, 8, 9 and 0 Series models with Regular and MegaTooth Pickup ONLY.	1,994.30
	BE23828	High moisture kit - 1.2192-m (4-ft.) wide $I.2I\ m\ (4\ ft)\ Wide.$	924.00
	BE23829	High moisture kit - 1.524-m (5-ft.) wide 1.52 m (5 ft) Wide.	924.00
	AE57344	Hitch Kit for 2 In. Thick Tractor Drawbar For adapting baler hitch to 2 In. thick tractor drawbars.	434.77
	TY16055	Implement Warning Lights	171.71
	AE43296	Lacer Vise for Extra Service Life Belt Fasteners	267.04
	BE23861	Mounting brackets for monitor or display or controller - 5000, 5010, or 5020 Series OS Tractors For mounting BaleTrak Pro monitor to 5000, 5010, or 5020 Series Open Operator Station Tractors (Straddle Mount Open Operator Station ONLY for 5020 Series models).	94.60
	BE32182	PTO Driveline, 1-3/4 In. 1000 RPM Telescoping Tractor Hookup with Slip Clutch For 8 Series Models and Older-435, 535, 466, 466 Silage, 566, 467, 467 Silage, 567, 468, 468 Silage, and 568 Models.	1,929.40
	BE32186	PTO Driveline, 1-3/8 In. 1000 RPM Telescoping Tractor Hookup with Slip Clutch For 8 Series Models and Older-435, 535, 466, 466 Silage, 566, 467, 467 Silage, 567, 468, 468 Silage, and 568 Models.	1,712.70

560R Precutter Round Baler

Code	Attachment Identifier	Description	List Price Suggested USD (\$)
	BE32185	ATTACHMENTS FOR FIELD CONVERSIONContinued PTO Driveline, 540 RPM Telescoping Tractor Hookup with Slip Clutch For 8 Series Models and Older - 435, 535, 466, 466 Silage, 566, 467, 467 Silage, 567, 468, 468 Silage and 568 Balers.	1,712.70
	BE31145	Pickup Gauge Wheels, Right and Left "6" or "7" Series models. Balers with Regular or MegaTooth Pickup ONLY.	712.80
	BE24261	Safety chain for towed equipment, 9071.8474 kg (20,000 lb)	93.50
	BE32141	Side-sheet enhancement kit Side enhancement sheets for 467 and 567 round balers only.	1,860.10
	BE31183	Silage special kit - 1.2192-m (4-ft.) wide Includes staggered belt roll auger kit and starter roll scraper knife. Recommended for bailing silage hay and very dry britte crops. For 456, 466, 457, 458 and 468 Models.	1,247.40
	BE24159	Variable core valve	497.20
	BE32298	Variable core valve Available only for machines ordered with option 5050 - Electric Tie.	477.40
	BE32241	Pickup Hydraulic pickup lift with down stop Balers with Regular Pickup ONLY. 1) Requires tractor equipped with two Selective Control Valve Functions, OR 2) Requires three Tractor Selective Control Valve Functions if baler has Hydraulic Twine Wrap.	625.90
	BE32240	Hydraulic pickup lift with down stop Balers with MegaWidePlus Pickup ONLY. 1) Requires tractor equipped with two Selective Control Valve Functions, OR 2) Requires three Tractor Selective Control Valve Functions if baler has Hydraulic Twine Wrap.	625.90
	BE32287	Power Take-off (Pto) Driveline Power take-off (PTO) driveline, 34.925-mm (1 3/8-in.) 1000 rpm telescoping tractor hookup with cam clutch 469, 569 premium Baler models.	2,252.80
	BE32271	Power take-off (PTO) driveline, 34.925-mm (1 3/8-in.) 1000 rpm telescoping tractor hookup with slip clutch For 9 Series - 469, 469 Silage, 569 and 559 Silage Balers.	1,811.70
	BE32272	Power take-off (PTO) driveline, 44.45-mm (1 3/4-in.) 1000 rpm telescoping tractor hookup with slip clutch Driveshaft with friction clutch 1 3/4" 1000 RPM - 467, 567, 468, 468S, 568, 569, 569SS	2,007.50
	BE32286	Power take-off (PTO) driveline, 540 rpm telescoping tractor hookup with cam clutch 469, 569 premium Baler models.	2,252.80
	BE32270	Power take-off (PTO) driveline, 540 rpm telescoping tractor hookup with slip clutch For 9 Series - 459, 459 Silage, 559, 559 Silage, 469, 469 Silage, 569 and 569 Silage Balers.	1,823.80

560R Precutter Round Baler

Code	Attachment Identifier	Description	List Price Suggested USD (\$)
	BE32101	ATTACHMENTS FOR FIELD CONVERSIONContinued Side-sheet Enhancements Side-sheet enhancement kit For 468, 468 Silage Special, 568, 469, 469 Silage Special, 569, 460M and 560M Dry and Silage configurations. Replaceable wear liners made from abrasion resistant steel. Intended for highly abrasive crops such as corn stalks and peanut hay. Includes liners and attaching hardware. Can be used to repair balers with already worn side-sheets.	1,909.60
	BE32442	Silage Special Kits Silage special kit - 1.2192-m (4-ft.) wide Includes staggered belt roll auger kit and starter roll scraper knife. Recommended for baling Silage hay and very dry brittle crops.	1,885.40
	BE32443	Silage special kit - 1.524-m (5-ft.) wide Includes staggered belt roll auger kit and starter roll scraper knife. Recommended for baling Silage hay and very dry brittle crops.	2,080.10
	BE32551	Surface Wrap Premium b-wrap kit The B-wrap Kit is required to use B-wrap material. Balers must be Model Year 2013 or Model Year 2014, 469 or 569 Premium Round Balers with an International Standard Organization (ISO) BUS monitor. *Note: The Premium B-wrap kit is factory installed on all Model Year 2015, 469 and 569 Premium Round Balers. See www.ambraco.com for more details regarding the B-Wrap material only.	474.10
	BE32467	Standard b-wrap kit The B-wrap kit is required to use B-wrap material. Balers must be 7, 8, or 9 Series (non premium) with a BaleTrak Pro monitor. The speed compensation/slip clutch alert kit is also required. This kit will also accommodate 0 Series Round balers. Wiring harnesses for the 0 Series comes from the factory with the B-Wrap integration and not all of this kit will be used for the 0 series balers ONLY. See www.ambraco.com for more details regarding the B-Wrap material only.	474.10
	BE24157	Twine Wrap Adjustable twine guides (includes left and right-hand twine guides) <i>Left-hand and right-hand.</i> 547, 557 and 558, 567 and 568 Model.	218.90
	BE31125	Wheels And Tires 21.5 L - 16.1 in. Hi-flotation tire conversion For MegaWide or MegaWidePlus Pickups ONLY. Will cause feeding problems with Regular or MegaTooth Pickups. Includes set of 21.5L-16.1 in. tires/wheels, required 8-bolt hub and spindle assemblies, and attaching parts.	4,516.60

460M Round Baler

Equipment for Base Machine

46.1 In. (1171mm) Wide Up to 72 In. (1829mm) Diameter Bale Weighing up to 1650 lb. (748 kg)

Six 7 In. (178mm) Wide, DiamondTough Triple Weave Belts Diamond Tread Friction Surface Belts Mato, Plate Type Belt Splices

MegaWidePlus Pickup: 62.4 In. (1.6 M), Inside 71 In. (1.8 M), Flare to Flare

Chain Drive Four-Bar Pickup Reel

96 Teeth

Adjustable Roller Baffle

Adjustable Hay Compressors

Adjustable Height Control Side Flare Crop Guides

Pickup Gauge Wheels, Right and Left

Automatic Slip Clutch Alert and Speed Compensation

Constant Velocity 540 RPM PTO Tractor Hookup -Free-Rotation, Lockback Collar, Slip Clutch Protected

Adjustable Hydraulic Density Control with Pressure

Large Feed Opening Powered Roundbar Starter Roll

Staggered Belt Roll

Roll Bearing Protectors

Electric Twine Wrap-Double Arm Adjustable, Self-Activated Visual Twine Movement Indicator Adjustable Twine Guides Eight Ball Twine Storage

14L x 16.1, 8PR Hi-Flotation Tires

Adjustable Wheel Spindles

Screw-type Jack

Mechanical Bale Diameter Indicator

Hydraulic Gate Lockout

Flashing Warning Lights with Turning Signal

10,000 lbs. (45 kN) Safety Chain

Bale-Trak Pro Monitor/Controller: (Less Mounting

Brackets) Monitor Functions:

Gate Latched-Ready

Bale Shape Indicators

Near Full Size Alert

Full Bale Alarm

Bale Full-Size

Wrap Started

Oversize Bale Alert

Gate Partially Open-Stop

Display Bale Size

Out of Net

Net Cutoff Selection of Twine or Net

On Board Diagnostics

Bale Counter

Low Voltage Indicator

Display Error Codes

Bale Size Calibration

Manual Actuator Movement with Electronic Bypass Controller Functions

Net or Twine Application Auto Wrap Cycle

Control of Bale Size Control of Twine Spacing/Net Wraps Number of End Wraps End Wrap Location

Control of Soft Core

For tractors not equipped with a Convenience Outlet, order AFH210360, 3-Terminal Convenience Outlet Wiring Harness from Parts.

Balers equipped with Hydraulic Pickup Lift require tractor with two SCV's.

Code	Attachment Identifier	Description	List Price Suggested USD (\$)

Select One Code From Each Required Category

BASE MACHINE

2440E 460M Round Baler 44,144.00

460M Round Baler

Code	Attachment Identifier	Description DESTINATION	List Price Suggested USD (\$)
0202		North America United States	In Base Price
0184		Canada	No Added Cost
		OPERATOR'S MANUAL AND DECALS	
0409		English	No Added Cost
0443		English/Spanish (U.S. ONLY) English and Spanish operator manual and bilingual decals.	No Added Cost
0413		French (Canada ONLY) French operator manual and text free decals.	No Added Cost
0437		Spanish Spanish operator manual and text free decals.	No Added Cost
0448		English No Text English operator manual and text free decals.	No Added Cost
		BALER CONFIGURATION	
0501		Dry Hay Baler Configuration 460M Dry Hay Baler Configuration COMMON, ADJUSTABLE CLEVIS 1.8M MegaWide Plus Pickup SLIP CLUTCH ALERT BaleTrac Pro Display MegaWide Plus Rotor MegaWide Plus Baffle and Compression Rack TWINE	In Base Price
0502		SILAGE Baler Configuration 460M Silage Baler Configuration SILAGE IDENTIFIER DECALS 4X6 SILAGE MAINFRAME 460 SILAGE PARTS TONGUE, COMMON, ADJUSTABLE CLEVIS SLIP CLUTCH ALERT Bale Trac Pro Display	2,367.00
		POWER TAKE-OFF (PTO) DRIVELINE	
1010		540 rpm Power Take-Off (PTO) Hookup With Slip Clutch	In Base Price
1020		35 mm (1-3/8 in.) 1000 rpm Power Take-Off (PTO) Hookup With Slip Clutch With Cam Clutch	No Added Cost
		BALE EJECTION	
4000		Bale Push Bar	1,668.00

460M Round Baler

Code	Attachment Identifier	Description	List Price Suggested USD (\$)
4050		BALE EJECTIONContinued Accumulator Ready Accumulator Ready Baler will include Push Bar A-Arms and hardware.	823.00
4095		Less Push Bar	In Base Price
		WRAPPING SYSTEM	
5500		Surface Wrap CoverEdge Surface Wrap, with Twine	6,590.00
5595		Twine Wrap Twine Only, Less CoverEdge Surface Wrap	In Base Price
		WHEELS AND TIRES	
2020		14L x 16.1 in., 8 PR HiFlow tires	In Base Price
2030		21.5L - 16.1 in. Hi-Flotation Tires	1,691.00
		PICKUP	
3020		MegaWidePlus Pickup With Slip-Clutch Alert and Compensation Includes Pickup Gauge Wheels, Right and Left. Includes Pickup Gauge Wheels, Right and Left.	In Base Price
		PACKAGE CONFIGURATIONS	
0920		920 Round Baler Package 460M 0920 Round Baler Package 1. 0501 DRY HAY Baler Configuration or 0502 SILAGE Baler Configuration 2. 1010 540 RPM PTO Hookup (CV) with Slip Clutch 3. 2020 14L x 16.1, 8PR, Hi-Flo Tires 4. 3020 MegaWide Pickup 5. 4000 Pushbar or 4050 Bale Accumulator Ready or 4095 Less Pushbar 6. 5595 Less Surface Wrap	No Added Cost
0921		0921 Round Baler Package 460M 0921 Round Baler Package 1. 0501 DRY HAY Baler Configuration or 0502 SILAGE Baler Configuration 2. 1010 540 RPM PTO Hookup (CV) with Slip Clutch 3. 2020 14L x 16.1, 8PR, Hi-Flo Tires 4. 3020 MegaWide Pickup 5. 4000 Pushbar or 4050 Bale Accumulator Ready or 4095 Less Pushbar 6. 5500 CoverEdge Surface Wrap with Twine	No Added Cost
0922		0922 Round Baler Package 460M 0922 Round Baler Package 1. 0501 DRY HAY Baler Configuration or 0502 SILAGE Baler Configuration 2. 1010 540 RPM PTO Hookup (CV) with Slip Clutch 3. 2030 21.5 - 16.1 8 Ply Tires 4. 3020 MegaWide Pickup 5. 4000 Pushbar or 4050 Bale Accumulator Ready or 4095 Less Pushbar 6. 5500 CoverEdge Surface Wrap with Twine	No Added Cost
0923		0923 Round Baler Package 460M 0923 Round Baler Package	No Added Cost

460M Round Baler

Code	Attachment Identifier	Description	List Price Suggested USD (\$)
		PACKAGE CONFIGURATIONSContinued 1. 0501 DRY HAY Baler Configuration or 0502 SILAGE Baler Configuration 2. 1020 1-3/8 In. 1000 RPM PTO Hookup (CV) with Slip Clutch 3. 2020 14L x 16.1, 8PR, Hi-Flo Tires 4. 3020 MegaWide Pickup 5. 4000 Pushbar or 4050 Bale Accumulator Ready or 4095 Less Pushbar 6. 5595 Less Surface Wrap	
0924		0924 Round Baler Packages 460M 0924 Round Baler Package 1. 0501 DRY HAY Baler Configuration or 0502 SILAGE Baler Configuration 2. 1020 1-3/8 In. 1000 RPM PTO Hookup (CV) with Slip Clutch 3. 2030 21.5 - 16.1 8 Ply Tires 4. 3020 MegaWide Pickup 5. 4000 Pushbar or 4050 Bale Accumulator Ready or 4095 Less Pushbar 6. 5595 Less Surface Wrap	No Added Cost
0925		0925 Round Baler Package 460M 0925 Round Baler Package 1. 0501 DRY HAY Baler Configuration or 0502 SILAGE Baler Configuration 2. 1020 1-3/8 In. 1000 RPM PTO Hookup (CV) with Slip Clutch 3. 2020 14L x 16.1, 8PR, Hi-Flo Tires 4. 3020 MegaWide Pickup 5. 4000 Pushbar or 4050 Bale Accumulator Ready or 4095 Less Pushbar 6. 5500 CoverEdge Surface Wrap with Twine	No Added Cost
0926		0926 Round Baler Package 460M 0926 Round Baler Package 1. 0501 DRY HAY Baler Configuration or 0502 SILAGE Baler Configuration 2. 1020 1-3/8 In. 1000 RPM PTO Hookup (CV) with Slip Clutch 3. 2030 21.5 - 16.1 8 Ply Tires 4. 3020 MegaWide Pickup 5. 4000 Pushbar or 4050 Bale Accumulator Ready or 4095 Less Pushbar 6. 5500 CoverEdge Surface Wrap with Twine	No Added Cost
		B-WRAP	
8167		B-Wrap Factory Installed B-Wrap Kit	390.00
		DISPLAYS	
9011		Mounting Brackets for Monitor or Display or Controller - 5020, 5025, 6000, 7000, or 8000 Series Cab Tractors For mounting BaleTrak Pro monitor to 5020, 5025, 6000, 6005, 6010, 6015, 6020, 7000, 7010, 7020, or 8000 Series Cab Tractors.	82.00
9012		Mounting Brackets for Monitor or Display Controller - John Deere Sound-Gard Body Cab Tractors For mounting BaleTrak Pro monitor to John Deere tractors with Sound-Gard Body cab.	82.00
8100		HYDRAULIC PICKUP LIFT Hydraulic Pickup Lift with Down Stop Balers with MegaWide Plus Pickup ONLY. Requires tractor equipped with two Selective Control Valve Functions. Balers with Regular Pickup ONLY. Requires tractor equipped with two Selective Control Valve Functions. Balers with MegaWide Plus Pickup ONLY. Requires tractor equipped with two Selective Control Valve Functions.	573.00

460M Round Baler

Continued

Attachment Identifier	Description	List Price Suggested USD (\$)
	HYDRAULIC PICKUP LIFTContinued	
	HIGH MOISTURE KITS High Moisture Kit 1.52 m (5 ft) Wide. 1.21 m (4 ft) Wide.	840.00
	Includes starter roll scraper knife and #13 roll scraper. SIDE-SHEET ENHANCEMENTS	
	Side-Sheet Enhancement Kit Replaceable wear liners made from abrasion resistant steel. Intended for highly abrasive crops such as corn stalks and peanut hay. Includes liners and attaching hardware. Can be used to repair balers with already worn side-sheets.	1,736.00
	DENSITY CONTROL Variable Core Valve For 466, 566, 467, 567, 468, 568, 469, 569, 460 and 560 Models. Available costs for marking ordered with antion 5050 Floating Ties	452.00
	GREASING SYSTEM Non Premium Non Precutter Grease Bank X69	574.00
		HYDRAULIC PICKUP LIFTContinued HIGH MOISTURE KITS High Moisture Kit 1.52 m (5 ft) Wide. 1.21 m (4 ft) Wide. 1.21 m (4 ft) Wide. Includes starter roll scraper knife and #13 roll scraper. SIDE-SHEET ENHANCEMENTS Side-Sheet Enhancement Kit Replaceable wear liners made from abrasion resistant steel. Intended for highly abrasive crops such as corn stalks and peanut hay. Includes liners and attaching hardware. Can be used to repair balers with already worn side-sheets. DENSITY CONTROL Variable Core Valve For 466, 566, 467, 567, 468, 568, 469, 569, 460 and 560 Models. Available only for machines ordered with option 5050-Electric Tie. GREASING SYSTEM

ALLIED SUPPLIER INFORMATION

 $FOR\ TWINE\ OR\ BALEBIND\text{-}XL,\ COVEREDGE\ SURFACE\ WRAP,\ OR\ ZEBRA\ SURFACE\ WRAP\ CONTACT:$

TAMA USA P.O. Box 506 Highway 61 & 155 Dubuque, IA 52001 Telephone: (800) 225-8946 Fax: (563) 583-3531

 $FOR\ PLATE\ TYPE\ BELT\ FASTENER\ TOOLING,\ PORTABLE\ BELT\ CUTTER,$

OR PORTABLE BELT SPLICE TOOLING CONTACT:

MATO Corporation 124 Appalachian Drive Beckley, WV 25801 Telephone: (800) 344-6286 Fax: (304) 255-2501

FOR AUTOMATIC CHAIN OILER CONTACT:

Suburban Machine & Manufacturing, Inc.

301 Chelsea Road Monticello, MN 55362 Telephone: (800) 782-5752 (763) 295-5635 Fax: (763) 295-6601 www.gosuburban.com

FOR BALER'S CHOICE PRESERVATIVE, PRESERVATIVE APPLICATOR,

AND NET WRAP LIGHT KIT CONTACT:

Harvest Tec, Inc.

460M Round Baler

Code	Attachment Identifier	Description	List Price Suggested USD (\$)
		ALLIED SUPPLIER INFORMATIONContinued P.O. Box 63 Hudson, WI 54016 Telephone: (715) 386-9100 Fax: (715) 386-9509	
		Refer to the Agricultural Sales Manual for additional information.	
		CUSTOMER GOLD KEY PROGRAMS	
		The Gold Key Customer Experience Tour is a personal guided tour that provides you with the unique opportunity to watch a machine similar to the one you are purchasing during its final stages of manufacturing. This tour can be scheduled by visiting goldkey.deere.com, a part of the Dealer Advertising Resources site.	
		WEAR PARTS BOX	
9660		Round Baler Wear Parts Box 25 of the most common wear parts for the John Deere 8, 9 and 0 Series 6 foot diameter balers. Comes in a durable box that can be kept in the truck or the shop.	2,436.00
		ATTACHMENTS FOR FIELD CONVERSION	
	BE32285	Bale Ejection Bale ramp Compatible with 459 Standard Round Baler. Requires 2200 PSI Tractor Hydraulics. Order BE32453 - Auxiliary Take-Up Arms if ordered as field installed attachment. Compatible with 4 ft x 5 ft Balers. Requires 2200 PSI Tractor Hydraulics.	1,852.40
	BE32453	Take up arms 459C Standard and PR Round Balers. Standard and PR Round Balers.	344.30
	BE32277	Baler Isobus Compatibility Tractor battery wiring harness for Non Isobus tractor For 30, 40, 50, 55, 60, or 70 Series Tractors or competitive tractor models without a current ISO Bus wiring harness installed. Requires a 3 terminal convenience outlet. Includes battery (AFH205692) harness and cab harness (AF205697). Due to restricted functionality, harness is recommended for Premium Round Baler use ONLY.	660.00
	BE31105	Crop Deflector Kits Crop deflector kit Included with balers ordered WITH CoverEdge Surface Wrap AND Regular pickup ONLY. Minimizes possible crop buildup in the corners of the rear gate. Recommended when baling cornstalks or other very dry, brittle crops. Can be field-installed on balers, new orders or previously shipped, built without factory-installed deflectors.	521.40

460M Round Baler

Code	Attachment Identifier	Description	List Price Suggested USD (\$)
		ATTACHMENTS FOR FIELD CONVERSIONContinued	
	BE23827	Density Control Variable core valve For all 450M and 550M configurations. For all 460M and 560M configurations. R Spec balers already have the Variable Core from the factory.	497.20
	BE32278	Displays Auxiliary International Standard Organization (ISO) Bus Harness For 6000, 7000, and 8000 Series Tractors without a current International Standard Organization (ISO) Bus wiring harness installed. Requires a 3 terminal convenience outlet. Includes battery harness (AFH205691) and cab harness (AFH205697). Due to restricted functionality harness is recommended for Premium Round Baler Use.	533.50
	BE30007	BaleTrak Pro Monitor less Mounting Brackets (order if second monitor is desired) "7" Series models. 1) Connects to Tractor 3-Terminal Convenience Outlet. For tractors not equipped with a Convenience Outlet, order AE50549, 3-Terminal Convenience Outlet Wiring Harness from Parts. 2) See Attachments for Field Conversion section to order Mounting Brackets.	1,716.00
	A53254	L Mount Bracket "5", "6", "7", "8", "9" and "0" Series models.	52.81
	A54171	Mounting Bracket for Console "5", "6" or "7" Series models.	49.40
	E88560	Mounting Bracket for Monitor, Display, and Controller John Deere Sound-Gard Body Cab Tractors "5", "6", "7" or "8" Series models.	55.72

460M Round Baler

Code	Attachment Identifier	Description	List Price Suggested USD (\$)
	BE23863	ATTACHMENTS FOR FIELD CONVERSIONContinued Mounting Brackets for Monitor, Display, and Controller 5000 or 6000 Series OS Tractors For mounting Electric Twine Control Module only to 5000 or 6000 Series Operator Station Tractor Roll-Over Protective Structure (ROPS). clamps to Roll-Over Protective Structure (ROPS).	97.90
		Ordering instructions for mounting Electric Twine Control Module:	
		For mounting the Electric Twine Control Module in John Deere 5000 (with Cab), 6000 and 7000 series Tractors with ComfortGard Cabs and on all 7000 series Open Station Tractors. Order the following brackets and hardware from parts: A54171, Console Mount Bracket 1 - 19M7784, Screw (M10 by 20) A53254, L Mount Bracket 2 - 19M7784, Screw (M10 by 20)	
		For mounting the Electric Twine Control Module in John Deere Tractors with Sound-Gard Body.	
		Order the following plate and hardware from parts: E88560, Console Plate 2 - 03H1701, Cge. Bolt (.25 by .75) 2 - 24H1657, Washer (.33 by 1.25 by .109) 2 - 14H952, Wing Nut (.25)	
		For mounting the Electric Twine Control Module on Open Station John Deere 5000 and 6000 Series Tractors.	
		Order BE23863, Mounting Brackets (clamps on Roll-Over Protection Structure (ROPS) Support).	
		Also order the following brackets and hardware from parts: A54171, Console Mount Bracket I - 19M7784, Screw (M10 x 20) A53254, L Mount Bracket	
	BE23519	Mounting brackets for monitor or display controller - 5020, 5025, 6000, 7000, or 8000 Series Cab Tractors For mounting BaleTrak Pro monitor to 5020, 5025, 6000, 6005, 6010, 6015, 6020, 7000, 7010,	90.20
		7020, or 8000 Series ComfortGard Cab Tractors.	
	BE23599	Mounting brackets for monitor or display controller - John Deere Sound-Gard body cab tractors "6" or "7" Series models. For mounting BaleTrak Pro, BaleTrak Plus or BaleWatch monitor to John Deere tractors with	90.20
		Sound-Gard Body cab.	
	BE23864	Mounting brackets for monitor or display or controller - 5000 or 5010 Series Cab Tractor For mounting BaleTrak Pro Monitor to 5000 or 5010 series Cab Tractor.	97.90
	BE24231	Mounting brackets for monitor or display or controller - 5020 Series Isolated Open Operator Station (IOOS) Tractors For mounting BaleTrak Pro monitor to 5020 Series Isolated Open Operator Station Tractors ONLY.	126.50
	BE23840	Mounting brackets for monitor or display or controller - 6000 Series OS or 7000 Series Tractor	100.10
		For mounting BaleTrak Pro monitor to 6000 Series Operator Station Tractors (SN148721 and below) or ALL 7000 Series Tractors.	
	BE23862	Mounting brackets for monitor or display or controller - 6000, 6010, 6020 Series OS Tractors For mounting BaleTrak Pro monitor to 6000, 6010, or 6020 Series Open Operator Station Tractors (Standard Models SN148722 and above or Low Profile models SN148787 and above).	188.10

460M Round Baler

Code	Attachment Identifier	Description	List Price Suggested USD (\$)
	BE23963	ATTACHMENTS FOR FIELD CONVERSIONContinued Mounting brackets for monitor or display or controller - 6003, 6005, or 7005 Series OS Tractors "6" or "7" Series models. For mounting BaleTrak Pro monitor to 6403, 6603, 6405, 6605 or 7405 Open Operator Station Tractors.	207.90
	BE32317	Slip Clutch Alert and Automatic Compensation Requires BaleTrak Pro Monitor and MegaWidePlus or MegaTooth pickup. Included in MegaWidePlus (Code 3020) or MegaTooth Pickup (Code 3010) for MY2010 and later models. Included in base equipment for MY2010 and later models. Requires BaleTrak Pro Monitor and MegaWidePlus pickup. Included in MegaWidePlus Pickup (Code 3020) for MY2010 and later models.	346.50
	BE32327	Slip clutch alert and automatic compensation Requires BaleTrak Pro Monitor and MegaWidePlus or MegaTooth pickup. Included in MegaWidePlus (Code 3020) or MegaTooth Pickup (Code 3010) for MY2010 and newer models. Included in base equipment for MY2010 and later models. Requires BaleTrak Pro Monitor and MegaWidePlus pickup. Included in MegaWidePlus Pickup (Code 3020) for MY2010 and newer models.	402.60
	BE23622	Drawbar Rubber Drawbar Shield "6" , "7" or "8" Series models.	60.50
	AL81724	Drawbar Drawbar Dropdown Lowers the height of drawbar by approximately 76 mm (3 In.).	503.80
	RE63147	Drawbar Dropdown For 7000 Series John Deere Tractors - 51 mm (2 In.) Drop. Not compatible with Hi-Crop models.	334.40
	TY15133	Fire Extinguisher Fire Extinguisher Mounting Bracket Required for TY25183. Also order four (4) 37M7058 Self-Tapping Screws from Parts. Required to mount TY25183 Fire Extinguisher. Also order (4) 37M7058 Self-Tapping Screws from Parts. Required for TY15132, TY15815, TY24793 or TY25183. Also order (4) 37M7058 Self-Tapping Screws from Parts.	64.16
	AFH207443	Fire Extinguisher Mounting Bracket Required to mount TY25183 Fire Extinguisher. Also order 03M7184, (5) 14M7298, (4) 19M7407, and (4) 24M7024 to mount bracket.	215.43
	TY25183	Fire Extinguisher, Water Type (United States and Canada) Requires TY15133 Mounting Bracket and (4) 37M7058 Self-Tapping Screws from Parts. Requires AFH207443 Mounting Bracket and 03M7184, (5) 14M7298, (4) 19M7407, and (4) 24M7024 to mount bracket. Requires TY15133, Mounting Bracket.	167.86
	BE32712	Gauge Wheels Complete Gauge Wheels, Arms, Hardware and decal for MegaWide Plus pickups Gauge Wheels and Arms for the Mega Wide Plus PIckup	282.70

460M Round Baler

			List Price
Code	Attachment Identifier	Description	Suggested USD (\$)
	BE31132	ATTACHMENTS FOR FIELD CONVERSIONContinued Gauge Wheel and Tire for Regular, MegaWide Plus and MegaWide HC2 Pickup This is just the wheel and tire that will fit on the Regular, MegaWide Plus and the MegaWide HC2 pickups.	151.80
	RE17282	Harnesses 7-terminal electrical outlet socket For tractor with no rear electrical outlet for implements.	97.90
	AE50549	Convenience Outlet (3-Pin) For use on tractors that do not have a convenience outlet or do not provide the required voltage for BaleTrak Pro Monitors through the tractor's convenience outlet. Wiring Harness connects directly to the battery.	98.02
	AA37254	Harness, Convenience Outlet For adapting "5" and "6" Series monitors/displays/controllers with 3-Terminal female connector to 2-Terminal female tractor convenience outlet. For adapting Electrical Controls to 2-Terminal Convenience Outlet. Not for use with BaleTrak Pro.	145.72
	AE50531	Harness, Convenience Outlet For adapting "5" and "6" Series monitors/displays/controllers with 2-Terminal male connectors to 3-Terminal female tractor convenience outlet.	110.87
	BE24260	Hitches Safety chain for towed equipment, 4535.924 kg (10,000 lb) Order from JD Ottumwa Works.	45.10
	SW700-1510	Hydraulic Pickup Lift Fasse Hydraulic Multiplier Valve 1) For tractors with only one Selective Control Valve (SCV). 2) Includes International Standard Organization (ISO) hydraulic couplers and switch box. 3) For non International Standard Organization (ISO) tractors, appropriate couplers will need to be ordered through Parts.	475.96
	AE52498	Hydraulics Hydraulic Pressure Reduction Kit for High Flow and High Pressure Tractors 435 or 535 Round Balers.	262.07
	BE32686	Knives 14 KNIFE BUNDLE REPLACEMENTS	415.80
	BE32685	21 KNIFE BUNDLE REPLACEMENTS	621.50
	BE24158	Miscellaneous Adjustable twine guide, left side 447/448, 457/458, 457SS/458SS Models Left-hand.	161.70
	BE32259	Auxiliary take-up roller For all 5 foot wide, "6", "7", "8", "9" and "0" Series models. Eliminates flipping and twisting of belts in hilly conditions.	597.30

460M Round Baler

0.1.	Attachment	Description	List Price Suggested
Code	Identifier	Description	USD (\$)
	BE32258	ATTACHMENTS FOR FIELD CONVERSIONContinued Auxiliary take-up roller For all 4 foot wide, "6", "7", "8", "9" and "0" Series models except the 459 Standard and 459 and 450E models. Eliminates flipping and twisting of belts in hilly conditions.	587.40
	BE22696	Bale counter Full kit includes bale counter and hardware to mount counter.	69.30
	BE32291	Bale ramp Compatible with 5 ft x 5 ft Balers. Requires 2200 PSI Tractor Hydraulics.	1,602.70
	BE32284	Bale ramp - Spring loaded Compatible with 4 ft x 5 ft Balers. Requires 2200 PSI Tractor Hydraulics.	1,399.20
	BE32448	BaleTrak Pro monitor LESS mounting brackets (order if second monitor is desired) 1) Connects to Tractor 3-Terminal Convenience Outlet. For tractors not equipped with a Convenience Outlet, order AE50549, 3-Terminal Convenience Outlet Wiring Harness from Parts. 2) See Attachments for Field Conversion section to order Mounting Brackets.	1,648.90
	BE32262	Drawbar Shield	60.50
	RE20352	Exterior Convex Rearview Mirror with Mounting Bracket for John Deere Tractors with Sound-Gard Body Order from Waterloo.	197.06
	BE23893	Gathering wheels Balers with Regular and MegaTooth Pickup ONLY. 6, 7, 8, 9 and 0 Series models with Regular and MegaTooth Pickup ONLY.	1,994.30
	BE23828	High moisture kit - 1.2192-m (4-ft.) wide 1.21 m (4 ft) Wide.	924.00
	BE23829	High moisture kit - 1.524-m (5-ft.) wide 1.52 m (5 ft) Wide.	924.00
	AE57344	Hitch Kit for 2 In. Thick Tractor Drawbar For adapting baler hitch to 2 In. thick tractor drawbars.	434.77
	TY16055	Implement Warning Lights	171.71
	AE43296	Lacer Vise for Extra Service Life Belt Fasteners	267.04
	BE23861	Mounting brackets for monitor or display or controller - 5000, 5010, or 5020 Series OS Tractors For mounting BaleTrak Pro monitor to 5000, 5010, or 5020 Series Open Operator Station Tractors (Straddle Mount Open Operator Station ONLY for 5020 Series models).	94.60
	BE32182	PTO Driveline, 1-3/4 In. 1000 RPM Telescoping Tractor Hookup with Slip Clutch For 8 Series Models and Older-435, 535, 466, 466 Silage, 566, 467, 467 Silage, 567, 468, 468 Silage, and 568 Models.	1,929.40
	BE32186	PTO Driveline, 1-3/8 In. 1000 RPM Telescoping Tractor Hookup with Slip Clutch For 8 Series Models and Older-435, 535, 466, 466 Silage, 566, 467, 467 Silage, 567, 468, 468 Silage, and 568 Models.	1,712.70

460M Round Baler

Code	Attachment Identifier	Description	List Price Suggested USD (\$)
	BE32185	ATTACHMENTS FOR FIELD CONVERSIONContinued PTO Driveline, 540 RPM Telescoping Tractor Hookup with Slip Clutch For 8 Series Models and Older - 435, 535, 466, 466 Silage, 566, 467, 467 Silage, 567, 468, 468 Silage and 568 Balers.	1,712.70
	BE31145	Pickup Gauge Wheels, Right and Left "6" or "7" Series models. Balers with Regular or MegaTooth Pickup ONLY.	712.80
	BE24261	Safety chain for towed equipment, 9071.8474 kg (20,000 lb)	93.50
	BE32141	Side-sheet enhancement kit Side enhancement sheets for 467 and 567 round balers only.	1,860.10
	BE31183	Silage special kit - 1.2192-m (4-ft.) wide Includes staggered belt roll auger kit and starter roll scraper knife. Recommended for bailing silage hay and very dry britte crops. For 456, 466, 457, 458 and 468 Models.	1,247.40
	BE24159	Variable core valve	497.20
	BE32298	Variable core valve Available only for machines ordered with option 5050 - Electric Tie.	477.40
	BE32310	Pickup Corn cob filler plates 8, 9 and 0 Series Models only with MegaWide Pickup with Roller Baffle. For improved tooth life and prevention of corn cobs lodging in pickup. Not compatible to the HC2 Precutter feed system.	402.60
	BE32257	Corn stalk compression rack 8, 9 and 0 Series Models only with MegaWide Pickup with Roller Baffle. For improved capacity in chopped (fluffy) cornstalks. This is not compatible to the HC2 Precutter feed systems.	672.10
	BE32241	Hydraulic pickup lift with down stop Balers with Regular Pickup ONLY. 1) Requires tractor equipped with two Selective Control Valve Functions, OR 2) Requires three Tractor Selective Control Valve Functions if baler has Hydraulic Twine Wrap.	625.90
	BE32240	Hydraulic pickup lift with down stop Balers with MegaWidePlus Pickup ONLY. 1) Requires tractor equipped with two Selective Control Valve Functions, OR 2) Requires three Tractor Selective Control Valve Functions if baler has Hydraulic Twine Wrap.	625.90
	BE31133	Regular Pickup Gauge Wheel kit Gauge Wheel and Arm attachment for Regular Pickups only.	324.50
	BE32287	Power Take-off (Pto) Driveline Power take-off (PTO) driveline, 34.925-mm (1 3/8-in.) 1000 rpm telescoping tractor hookup with cam clutch 469, 569 premium Baler models.	2,252.80

460M Round Baler

Code	Attachment Identifier	Description	List Price Suggested USD (\$)
	BE32271	ATTACHMENTS FOR FIELD CONVERSIONContinued Power take-off (PTO) driveline, 34.925-mm (1 3/8-in.) 1000 rpm telescoping tractor hookup with slip clutch For 9 Series - 469, 469 Silage, 569 and 559 Silage Balers.	1,811.70
	BE32272	Power take-off (PTO) driveline, 44.45-mm (1 3/4-in.) 1000 rpm telescoping tractor hookup with slip clutch Driveshaft with friction clutch 1 3/4" 1000 RPM - 467, 567, 468, 468S, 568, 569, 569SS	2,007.50
	BE32286	Power take-off (PTO) driveline, 540 rpm telescoping tractor hookup with cam clutch 469, 569 premium Baler models.	2,252.80
	BE32270	Power take-off (PTO) driveline, 540 rpm telescoping tractor hookup with slip clutch For 9 Series - 459, 459 Silage, 559, 559 Silage, 469, 469 Silage, 569 and 569 Silage Balers.	1,823.80
	BE32101	Side-sheet Enhancements Side-sheet enhancement kit For 468, 468 Silage Special, 568, 469, 469 Silage Special, 569, 460M and 560M Dry and Silage configurations. Replaceable wear liners made from abrasion resistant steel. Intended for highly abrasive crops such as corn stalks and peanut hay. Includes liners and attaching hardware. Can be used to repair balers with already worn side-sheets.	1,909.60
	BE32442	Silage Special Kits Silage special kit - 1.2192-m (4-ft.) wide Includes staggered belt roll auger kit and starter roll scraper knife. Recommended for baling Silage hay and very dry brittle crops.	1,885.40
	BE32443	Silage special kit - 1.524-m (5-ft.) wide Includes staggered belt roll auger kit and starter roll scraper knife. Recommended for baling Silage hay and very dry brittle crops.	2,080.10
	BE32551	Surface Wrap Premium b-wrap kit The B-wrap Kit is required to use B-wrap material. Balers must be Model Year 2013 or Model Year 2014, 469 or 569 Premium Round Balers with an International Standard Organization (ISO) BUS monitor. *Note: The Premium B-wrap kit is factory installed on all Model Year 2015, 469 and 569 Premium Round Balers. See www.ambraco.com for more details regarding the B-Wrap material only.	474.10
	BE32467	Standard b-wrap kit The B-wrap kit is required to use B-wrap material. Balers must be 7, 8, or 9 Series (non premium) with a BaleTrak Pro monitor. The speed compensation/slip clutch alert kit is also required. This kit will also accommodate 0 Series Round balers. Wiring harnesses for the 0 Series comes from the factory with the B-Wrap integration and not all of this kit will be used for the 0 series balers ONLY. See www.ambraco.com for more details regarding the B-Wrap material only.	474.10
	BE24157	Twine Wrap Adjustable twine guides (includes left and right-hand twine guides) <i>Left-hand and right-hand.</i> 547, 557 and 558, 567 and 568 Model.	218.90

460M Round Baler

Code	Attachment Identifier	Description	List Price Suggested USD (\$)
		ATTACHMENTS FOR FIELD CONVERSIONContinued	
	BE31125	Wheels And Tires 21.5 L - 16.1 in. Hi-flotation tire conversion For MegaWide or MegaWidePlus Pickups ONLY. Will cause feeding problems with Regular or MegaTooth Pickups. Includes set of 21.5L-16.1 in. tires/wheels, required 8-bolt hub and spindle assemblies, and attaching parts.	4,516.60

460M Round Baler Precutter

Equipment for Base Machine

 $46.1~\rm{In.}~(1171mm)$ Wide Up to 72 In. (1829mm) Diameter Bale Weighing up to 1650 lb. (748 kg)

Six 7 In. (178mm) Wide, DiamondTough Triple Weave Belts Diamond Tread Friction Surface Belts

Mato, Plate Type Belt Splices

MegaWide HC2 Precutter Feed System

2.2M, Flare to Flare

Chain Drive

Four-Bar Pickup Reel 14 knives, Drop floor

Third drive Roll

Centralized grease banks

Driven silage auger,

Auxiliary take up roller

External belt quides

Starter roll scraper knife,

Adjustable Roller Baffle

Adjustable Hay Compressors

Adjustable Height Control

Side Flare Crop Guides

Pickup Gauge Wheels Right and Left

Automatic Slip Clutch Alert and Speed Compensation

Constant Velocity 1000 RPM PTO Tractor Hookup

Free-Rotation
Lockback Collar

Premium Cut-out Clutch Protected

Adjustable Hydraulic Density Control with Pressure

Gauge

Large Feed Opening Powered Roundbar Starter Roll

Staggered Belt

Roll Bearing Protectors

Electric Twine Wrap-Double Arm Adjustable

Self-Activated Visual Twine Movement Indicator

Adjustable Twine Guides

Eight Ball Twine Storage

21.5L x 16.1, 8 PR Hi-Flotation Tires

Screw-type Jack

Mechanical Bale Diameter Indicator

Hydraulic Gate Lockout

Flashing Warning Lights with Turning Signal

10,000 lbs. (45 kN) Safety Chain

Bale-Trak Pro Monitor/Controller: (Less Mounting

Brackets) Monitor Functions:

Gate Latched-Ready

Bale Shape Indicators

Near Full Size Alert

Full Bale Alarm

Bale Full-Size

Wrap Started

Oversize Bale Alert

Gate Partially Open-Stop

Display Bale Size

Out of Net

Net Cutoff Selection of Twine or Net

On Board Diagnostics

Bale Counter

Low Voltage Indicator

Display Error Codes

Bale Size Calibration

Manual Actuator Movement with Electronic Bypass Controller for Net or Twine Application

controller for Net or Twine Application

Auto Wrap Cycle Control of Bale Size

Control of Twine Spacing/Net Wraps Number of End

Wraps End Wrap Location

Control of Soft Core

For tractors not equipped with a Convenience Outlet, order AFH210360, 3-Terminal Convenience

Outlet Wiring Harness from Parts.

Balers equipped with Hydraulic Pickup Lift require

tractor with two SCV's.

460M Round Baler Precutter

Code	Attachment Identifier	Description	List Price Suggested USD (\$)
		Select One Code From Each Required Category	
		BASE MACHINE	
2445E		460M Round Baler Precutter	70,662.00
		DESTINATION	
0202		North America United States	In Base Price
0184		Canada	No Added Cost
		OPERATOR'S MANUAL AND DECALS	
0409		English	No Added Cost
0443		English/Spanish (U.S. ONLY) English and Spanish operator manual and bilingual decals.	No Added Cost
0413		French (Canada ONLY) French operator manual and text free decals.	No Added Cost
0437		Spanish Spanish operator manual and text free decals.	No Added Cost
0448		English No Text English operator manual and text free decals.	No Added Cost
		BALER CONFIGURATION	
0503		Precutter Baler Configuration 460M Precutter Baler Configuration 14 KNIFE 4X6 SILAGE PRECUTTER 2.2 METER PICKUP HYDRAULIC DROP FLOOR PRECUTTER TONGUE ROUND BALER 1000 RPM PRECUTTER GEARBOX SLIP CLUTCH ALERT PRECUTTER IDENTIFIER DECALS MEGAWIDE PLUS GAUGE WHEEL 3RD ROLL DRIVE 4X6 21.5L-16.1 Tires, Precutter SILAGE PARTS GREASE BANKS NET AND TWINE MAIN DRIVELINE - CUT OUT CLUTCH	In Base Price
		POWER TAKE-OFF (PTO) DRIVELINE	
1020		35 mm (1-3/8 in.) 1000 rpm Power Take-Off (PTO) Hookup With Cam Clutch	In Base Price

460M Round Baler Precutter

Code	Attachment Identifier	Description	List Price Suggested USD (\$)
		BALE EJECTION	
4000		Bale Push Bar For balers that will utilize Tractor Baler Automation a pushbar MUST be ordered with the machine.	1,668.00
4050		Accumulator Ready Accumulator Ready Baler will include Push Bar A-Arms and hardware.	823.00
4095		Less Push Bar	In Base Price
		WRAPPING SYSTEM	
5500		Surface Wrap CoverEdge Surface Wrap, with Twine	In Base Price
		WHEELS AND TIRES	
2030		21.5L - 16.1 in. Hi-Flotation Tires	In Base Price
		PICKUP	
3040		Precutter Pickup 4 FOOT PRECUTTER PICKUP PRECUTTER PICKUP GAUGE WHEELS Feed Unit, RB PRECUTTER PICKUP DRIVES Feed Unit, RB PRECUTTER ROTOR DRIVES Feed Unit, 4FT RB PRECUTTER ROTOR 5' Mega wide Pickup Reel FEED UNIT, BAFFLE Feed Unit, 4FT RB PRECUTTER 14 KNIFE FLOOR	In Base Price
		PACKAGE CONFIGURATIONS	
0935		0935 Round Baler Package 460M 0935 Round Baler Package 1. 0503 PRECUTTER Baler Configuration 2. 1020 1-3/8 In. 1000 RPM PTO Hookup (CV) with Cam Clutch 3. 2030 21.5 L - 16.1 8 Ply 4. 3040 Precutter Pickup 5. 4000 Pushbar or 4050 Bale Accumulator Ready or 4095 Less Pushbar 6. 5500 CoverEdge Surface Wrap with Twine	No Added Cost
		B-WRAP	
8167		B-Wrap Factory Installed B-Wrap Kit	390.00
		DISPLAYS	
9011		Mounting Brackets for Monitor or Display or Controller - 5020, 5025, 6000, 7000, or 8000 Series Cab Tractors For mounting BaleTrak Pro monitor to 5020, 5025, 6000, 6005, 6010, 6015, 6020, 7000, 7010, 7020, or 8000 Series Cab Tractors.	82.00
9012		Mounting Brackets for Monitor or Display Controller - John Deere Sound-Gard Body Cab Tractors	82.00

460M Round Baler Precutter

Continued

Code	Attachment Identifier	Description	List Price Suggested USD (\$)
		DISPLAYSContinued For mounting BaleTrak Pro monitor to John Deere tractors with Sound-Gard Body cab.	
		KNIFE HOLDER	
8110		Knife Storage Holder Option is only available for the Precutter Configuration	54.00
		KNIVES	
9120		14 Knife Replacement Bundle	378.00
9122		14 Knife-Blank Filler Bundle If the Precutter will not be used to cut and size crop, these blanks can replace the knives to fill the void and keep material out of the floor to allow for easier installation of the knives at a later date.	302.00
		SIDE-SHEET ENHANCEMENTS	
9650		Side-Sheet Enhancement Kit Replaceable wear liners made from abrasion resistant steel. Intended for highly abrasive crops such as corn stalks and peanut hay. Includes liners and attaching hardware. Can be used to repair balers with already worn side-sheets.	1,736.00
		DENSITY CONTROL	
9014		Variable Core Valve For 466, 566, 467, 567, 468, 568, 469, 569, 460 and 560 Models. Available only for machines ordered with option 5050-Electric Tie.	452.00

ALLIED SUPPLIER INFORMATION

FOR TWINE OR BALEBIND-XL, COVEREDGE SURFACE WRAP, OR ZEBRA SURFACE WRAP CONTACT:
TAMA USA
P.O. Box 506
Highway 61 & 155
Dubuque, IA 52001
Telephone: (800) 225-8946
Fax: (563) 583-3531

FOR PLATE TYPE BELT FASTENER TOOLING, PORTABLE BELT CUTTER, OR PORTABLE BELT SPLICE TOOLING CONTACT:

MATO Corporation
124 Appalachian Drive

124 Appalachian Drive Beckley, WV 25801 Telephone: (800) 344-6286 Fax: (304) 255-2501

FOR AUTOMATIC CHAIN OILER CONTACT: Suburban Machine & Manufacturing, Inc. 301 Chelsea Road Monticello, MN 55362 Telephone: (800) 782-5752 (763) 295-5635

(763) 295-5635 Fax: (763) 295-6601 www.gosuburban.com

460M Round Baler Precutter

Code	Attachment Identifier	Description	List Price Suggested USD (\$)
		ALLIED SUPPLIER INFORMATIONContinued FOR BALER'S CHOICE PRESERVATIVE, PRESERVATIVE APPLICATOR, AND NET WRAP LIGHT KIT CONTACT: Harvest Tec, Inc. P.O. Box 63 Hudson, WI 54016 Telephone: (715) 386-9100 Fax: (715) 386-9509 Refer to the Agricultural Sales Manual for additional information.	
		CUSTOMER GOLD KEY PROGRAMS	
		The Gold Key Customer Experience Tour is a personal guided tour that provides you with the unique opportunity to watch a machine similar to the one you are purchasing during its final stages of manufacturing. This tour can be scheduled by visiting goldkey.deere.com, a part of the Dealer Advertising Resources site.	
		WEAR PARTS BOX	
9660		Round Baler Wear Parts Box 25 of the most common wear parts for the John Deere 8, 9 and 0 Series 6 foot diameter balers. Comes in a durable box that can be kept in the truck or the shop.	2,436.00
		ATTACHMENTS FOR FIELD CONVERSION	
	BE32285	Bale Ejection Bale ramp Compatible with 459 Standard Round Baler. Requires 2200 PSI Tractor Hydraulics. Order BE32453 - Auxiliary Take-Up Arms if ordered as field installed attachment. Compatible with 4 ft x 5 ft Balers. Requires 2200 PSI Tractor Hydraulics.	1,852.40
	BE32453	Take up arms 459C Standard and PR Round Balers. Standard and PR Round Balers.	344.30
	BE32277	Baler Isobus Compatibility Tractor battery wiring harness for Non Isobus tractor For 30, 40, 50, 55, 60, or 70 Series Tractors or competitive tractor models without a current ISO Bus wiring harness installed. Requires a 3 terminal convenience outlet. Includes battery (AFH205692) harness and cab harness (AF205697). Due to restricted functionality, harness is recommended for Premium Round Baler use ONLY.	660.00
	BE31105	Crop Deflector Kits Crop deflector kit Included with balers ordered WITH CoverEdge Surface Wrap AND Regular pickup ONLY. Minimizes possible crop buildup in the corners of the rear gate. Recommended when baling cornstalks or other very dry, brittle crops. Can be field-installed on balers, new orders or previously shipped, built without factory-installed deflectors.	521.40

460M Round Baler Precutter

Code	Attachment Identifier	Description	List Price Suggested USD (\$)
		ATTACHMENTS FOR FIELD CONVERSIONContinued	
	BE23827	Density Control Variable core valve For all 450M and 550M configurations. For all 460M and 560M configurations. R Spec balers already have the Variable Core from the factory.	497.20
	BE32278	Displays Auxiliary International Standard Organization (ISO) Bus Harness For 6000, 7000, and 8000 Series Tractors without a current International Standard Organization (ISO) Bus wiring harness installed. Requires a 3 terminal convenience outlet. Includes battery harness (AFH205691) and cab harness (AFH205697). Due to restricted functionality harness is recommended for Premium Round Baler Use.	533.50
	BE30007	BaleTrak Pro Monitor less Mounting Brackets (order if second monitor is desired) "7" Series models. 1) Connects to Tractor 3-Terminal Convenience Outlet. For tractors not equipped with a Convenience Outlet, order AE50549, 3-Terminal Convenience Outlet Wiring Harness from Parts. 2) See Attachments for Field Conversion section to order Mounting Brackets.	1,716.00
	A53254	L Mount Bracket "5", "6", "7", "8", "9" and "0" Series models.	52.81
	A54171	Mounting Bracket for Console "5", "6" or "7" Series models.	49.40
	E88560	Mounting Bracket for Monitor, Display, and Controller John Deere Sound-Gard Body Cab Tractors "5", "6", "7" or "8" Series models.	55.72

460M Round Baler Precutter

Code	Attachment Identifier	Description	List Price Suggested USD (\$)
	BE23863	ATTACHMENTS FOR FIELD CONVERSIONContinued Mounting Brackets for Monitor, Display, and Controller 5000 or 6000 Series OS Tractors For mounting Electric Twine Control Module only to 5000 or 6000 Series Operator Station Tractor Roll-Over Protective Structure (ROPS). clamps to Roll-Over Protective Structure (ROPS).	97.90
		Ordering instructions for mounting Electric Twine Control Module:	
		For mounting the Electric Twine Control Module in John Deere 5000 (with Cab), 6000 and 7000 series Tractors with ComfortGard Cabs and on all 7000 series Open Station Tractors. Order the following brackets and hardware from parts: A54171, Console Mount Bracket 1 - 19M7784, Screw (M10 by 20) A53254, L Mount Bracket 2 - 19M7784, Screw (M10 by 20)	
		For mounting the Electric Twine Control Module in John Deere Tractors with Sound-Gard Body.	
		Order the following plate and hardware from parts: E88560, Console Plate 2 - 03H1701, Cge. Bolt (.25 by .75) 2 - 24H1657, Washer (.33 by 1.25 by .109) 2 - 14H952, Wing Nut (.25)	
		For mounting the Electric Twine Control Module on Open Station John Deere 5000 and 6000 Series Tractors.	
		Order BE23863, Mounting Brackets (clamps on Roll-Over Protection Structure (ROPS) Support).	
		Also order the following brackets and hardware from parts: A54171, Console Mount Bracket I - 19M7784, Screw (M10 x 20) A53254, L Mount Bracket	
	BE23519	Mounting brackets for monitor or display controller - 5020, 5025, 6000, 7000, or 8000 Series Cab Tractors For mounting BaleTrak Pro monitor to 5020, 5025, 6000, 6005, 6010, 6015, 6020, 7000, 7010,	90.20
		7020, or 8000 Series ComfortGard Cab Tractors.	
	BE23599	Mounting brackets for monitor or display controller - John Deere Sound-Gard body cab tractors "6" or "7" Series models. For mounting BaleTrak Pro, BaleTrak Plus or BaleWatch monitor to John Deere tractors with	90.20
		Sound-Gard Body cab.	
	BE23864	Mounting brackets for monitor or display or controller - 5000 or 5010 Series Cab Tractor For mounting BaleTrak Pro Monitor to 5000 or 5010 series Cab Tractor.	97.90
	BE24231	Mounting brackets for monitor or display or controller - 5020 Series Isolated Open Operator Station (IOOS) Tractors For mounting BaleTrak Pro monitor to 5020 Series Isolated Open Operator Station Tractors ONLY.	126.50
	BE23840	Mounting brackets for monitor or display or controller - 6000 Series OS or 7000 Series Tractor	100.10
		For mounting BaleTrak Pro monitor to 6000 Series Operator Station Tractors (SN148721 and below) or ALL 7000 Series Tractors.	
	BE23862	Mounting brackets for monitor or display or controller - 6000, 6010, 6020 Series OS Tractors For mounting BaleTrak Pro monitor to 6000, 6010, or 6020 Series Open Operator Station Tractors (Standard Models SN148722 and above or Low Profile models SN148787 and above).	188.10

460M Round Baler Precutter

Code	Attachment Identifier	Description	List Price Suggested USD (\$)
	BE23963	ATTACHMENTS FOR FIELD CONVERSIONContinued Mounting brackets for monitor or display or controller - 6003, 6005, or 7005 Series OS Tractors "6" or "7" Series models. For mounting BaleTrak Pro monitor to 6403, 6603, 6405, 6605 or 7405 Open Operator Station Tractors.	207.90
	BE32317	Slip Clutch Alert and Automatic Compensation Requires BaleTrak Pro Monitor and MegaWidePlus or MegaTooth pickup. Included in MegaWidePlus (Code 3020) or MegaTooth Pickup (Code 3010) for MY2010 and later models. Included in base equipment for MY2010 and later models. Requires BaleTrak Pro Monitor and MegaWidePlus pickup. Included in MegaWidePlus Pickup (Code 3020) for MY2010 and later models.	346.50
	BE32327	Slip clutch alert and automatic compensation Requires BaleTrak Pro Monitor and MegaWidePlus or MegaTooth pickup. Included in MegaWidePlus (Code 3020) or MegaTooth Pickup (Code 3010) for MY2010 and newer models. Included in base equipment for MY2010 and later models. Requires BaleTrak Pro Monitor and MegaWidePlus pickup. Included in MegaWidePlus Pickup (Code 3020) for MY2010 and newer models.	402.60
	BE23622	Drawbar Rubber Drawbar Shield "6", "7" or "8" Series models.	60.50
	AL81724	Drawbar Drawbar Dropdown Lowers the height of drawbar by approximately 76 mm (3 In.).	503.80
	RE63147	Drawbar Dropdown For 7000 Series John Deere Tractors - 51 mm (2 In.) Drop. Not compatible with Hi-Crop models.	334.40
	TY15133	Fire Extinguisher Fire Extinguisher Mounting Bracket Required for TY25183. Also order four (4) 37M7058 Self-Tapping Screws from Parts. Required to mount TY25183 Fire Extinguisher. Also order (4) 37M7058 Self-Tapping Screws from Parts. Required for TY15132, TY15815, TY24793 or TY25183. Also order (4) 37M7058 Self-Tapping Screws from Parts.	64.16
	AFH207443	Fire Extinguisher Mounting Bracket Required to mount TY25183 Fire Extinguisher. Also order 03M7184, (5) 14M7298, (4) 19M7407, and (4) 24M7024 to mount bracket.	215.43
	TY25183	Fire Extinguisher, Water Type (United States and Canada) Requires TY15133 Mounting Bracket and (4) 37M7058 Self-Tapping Screws from Parts. Requires AFH207443 Mounting Bracket and 03M7184, (5) 14M7298, (4) 19M7407, and (4) 24M7024 to mount bracket. Requires TY15133, Mounting Bracket.	167.86
	BE32712	Gauge Wheels Complete Gauge Wheels, Arms, Hardware and decal for MegaWide Plus pickups Gauge Wheels and Arms for the Mega Wide Plus PIckup	282.70

460M Round Baler Precutter

			List Price
Code	Attachment Identifier	Description	Suggested USD (\$)
	BE31132	ATTACHMENTS FOR FIELD CONVERSIONContinued Gauge Wheel and Tire for Regular, MegaWide Plus and MegaWide HC2 Pickup This is just the wheel and tire that will fit on the Regular, MegaWide Plus and the MegaWide HC2 pickups.	151.80
	RE17282	Harnesses 7-terminal electrical outlet socket For tractor with no rear electrical outlet for implements.	97.90
	AE50549	Convenience Outlet (3-Pin) For use on tractors that do not have a convenience outlet or do not provide the required voltage for BaleTrak Pro Monitors through the tractor's convenience outlet. Wiring Harness connects directly to the battery.	98.02
	AA37254	Harness, Convenience Outlet For adapting "5" and "6" Series monitors/displays/controllers with 3-Terminal female connector to 2-Terminal female tractor convenience outlet. For adapting Electrical Controls to 2-Terminal Convenience Outlet. Not for use with BaleTrak Pro.	145.72
	AE50531	Harness, Convenience Outlet For adapting "5" and "6" Series monitors/displays/controllers with 2-Terminal male connectors to 3-Terminal female tractor convenience outlet.	110.87
	BE24260	Hitches Safety chain for towed equipment, 4535.924 kg (10,000 lb) Order from JD Ottumwa Works.	45.10
	SW700-1510	Hydraulic Pickup Lift Fasse Hydraulic Multiplier Valve 1) For tractors with only one Selective Control Valve (SCV). 2) Includes International Standard Organization (ISO) hydraulic couplers and switch box. 3) For non International Standard Organization (ISO) tractors, appropriate couplers will need to be ordered through Parts.	475.96
	AE52498	Hydraulics Hydraulic Pressure Reduction Kit for High Flow and High Pressure Tractors 435 or 535 Round Balers.	262.07
	BE32686	Knives 14 KNIFE BUNDLE REPLACEMENTS	415.80
	BE32685	21 KNIFE BUNDLE REPLACEMENTS	621.50
	BE24158	Miscellaneous Adjustable twine guide, left side 447/448, 457/458, 457SS/458SS Models Left-hand.	161.70
	BE32259	Auxiliary take-up roller For all 5 foot wide, "6", "7", "8", "9" and "0" Series models. Eliminates flipping and twisting of belts in hilly conditions.	597.30

460M Round Baler Precutter

Code	Attachment Identifier	Description	List Price Suggested USD (\$)
	BE32258	ATTACHMENTS FOR FIELD CONVERSIONContinued Auxiliary take-up roller For all 4 foot wide, "6", "7", "8", "9" and "0" Series models except the 459 Standard and 459 and 450E models. Eliminates flipping and twisting of belts in hilly conditions.	587.40
	BE22696	Bale counter Full kit includes bale counter and hardware to mount counter.	69.30
	BE32291	Bale ramp Compatible with 5 ft x 5 ft Balers. Requires 2200 PSI Tractor Hydraulics.	1,602.70
	BE32284	Bale ramp - Spring loaded Compatible with 4 ft x 5 ft Balers. Requires 2200 PSI Tractor Hydraulics.	1,399.20
	BE32448	BaleTrak Pro monitor LESS mounting brackets (order if second monitor is desired) 1) Connects to Tractor 3-Terminal Convenience Outlet. For tractors not equipped with a Convenience Outlet, order AE50549, 3-Terminal Convenience Outlet Wiring Harness from Parts. 2) See Attachments for Field Conversion section to order Mounting Brackets.	1,648.90
	BE32262	Drawbar Shield	60.50
	RE20352	Exterior Convex Rearview Mirror with Mounting Bracket for John Deere Tractors with Sound-Gard Body Order from Waterloo.	197.06
	BE23893	Gathering wheels Balers with Regular and MegaTooth Pickup ONLY. 6, 7, 8, 9 and 0 Series models with Regular and MegaTooth Pickup ONLY.	1,994.30
	BE23828	High moisture kit - 1.2192-m (4-ft.) wide 1.21 m (4 ft) Wide.	924.00
	BE23829	High moisture kit - 1.524-m (5-ft.) wide 1.52 m (5 ft) Wide.	924.00
	AE57344	Hitch Kit for 2 In. Thick Tractor Drawbar For adapting baler hitch to 2 In. thick tractor drawbars.	434.77
	TY16055	Implement Warning Lights	171.71
	AE43296	Lacer Vise for Extra Service Life Belt Fasteners	267.04
	BE23861	Mounting brackets for monitor or display or controller - 5000, 5010, or 5020 Series OS Tractors For mounting BaleTrak Pro monitor to 5000, 5010, or 5020 Series Open Operator Station Tractors (Straddle Mount Open Operator Station ONLY for 5020 Series models).	94.60
	BE32182	PTO Driveline, 1-3/4 In. 1000 RPM Telescoping Tractor Hookup with Slip Clutch For 8 Series Models and Older-435, 535, 466, 466 Silage, 566, 467, 467 Silage, 567, 468, 468 Silage, and 568 Models.	1,929.40
	BE32186	PTO Driveline, 1-3/8 In. 1000 RPM Telescoping Tractor Hookup with Slip Clutch For 8 Series Models and Older-435, 535, 466, 466 Silage, 566, 467, 467 Silage, 567, 468, 468 Silage, and 568 Models.	1,712.70

460M Round Baler Precutter

Code	Attachment Identifier	Description	List Price Suggested USD (\$)
	BE32185	ATTACHMENTS FOR FIELD CONVERSIONContinued PTO Driveline, 540 RPM Telescoping Tractor Hookup with Slip Clutch For 8 Series Models and Older - 435, 535, 466, 466 Silage, 566, 467, 467 Silage, 567, 468, 468 Silage and 568 Balers.	1,712.70
	BE31145	Pickup Gauge Wheels, Right and Left "6" or "7" Series models. Balers with Regular or MegaTooth Pickup ONLY.	712.80
	BE24261	Safety chain for towed equipment, 9071.8474 kg (20,000 lb)	93.50
	BE32141	Side-sheet enhancement kit Side enhancement sheets for 467 and 567 round balers only.	1,860.10
	BE31183	Silage special kit - 1.2192-m (4-ft.) wide Includes staggered belt roll auger kit and starter roll scraper knife. Recommended for bailing silage hay and very dry britte crops. For 456, 466, 457, 458 and 468 Models.	1,247.40
	BE24159	Variable core valve	497.20
	BE32298	Variable core valve Available only for machines ordered with option 5050 - Electric Tie.	477.40
	BE32310	Pickup Corn cob filler plates 8, 9 and 0 Series Models only with MegaWide Pickup with Roller Baffle. For improved tooth life and prevention of corn cobs lodging in pickup. Not compatible to the HC2 Precutter feed system.	402.60
	BE32241	Hydraulic pickup lift with down stop Balers with Regular Pickup ONLY. 1) Requires tractor equipped with two Selective Control Valve Functions, OR 2) Requires three Tractor Selective Control Valve Functions if baler has Hydraulic Twine Wrap.	625.90
	BE32240	Hydraulic pickup lift with down stop Balers with MegaWidePlus Pickup ONLY. 1) Requires tractor equipped with two Selective Control Valve Functions, OR 2) Requires three Tractor Selective Control Valve Functions if baler has Hydraulic Twine Wrap.	625.90
	BE31133	Regular Pickup Gauge Wheel kit Gauge Wheel and Arm attachment for Regular Pickups only.	324.50
	BE32287	Power Take-off (Pto) Driveline Power take-off (PTO) driveline, 34.925-mm (1 3/8-in.) 1000 rpm telescoping tractor hookup with cam clutch 469, 569 premium Baler models.	2,252.80
	BE32271	Power take-off (PTO) driveline, 34.925-mm (1 3/8-in.) 1000 rpm telescoping tractor hookup with slip clutch For 9 Series - 469, 469 Silage, 569 and 559 Silage Balers.	1,811.70
	BE32272	Power take-off (PTO) driveline, 44.45-mm (1 3/4-in.) 1000 rpm telescoping tractor hookup with slip clutch Driveshaft with friction clutch 1 3/4" 1000 RPM - 467, 567, 468, 468S, 568, 569, 569SS	2,007.50

460M Round Baler Precutter

Code	Attachment Identifier	Description	List Price Suggested USD (\$)
	BE32286	ATTACHMENTS FOR FIELD CONVERSIONContinued Power take-off (PTO) driveline, 540 rpm telescoping tractor hookup with cam clutch 469, 569 premium Baler models.	2,252.80
	BE32270	Power take-off (PTO) driveline, 540 rpm telescoping tractor hookup with slip clutch For 9 Series - 459, 459 Silage, 559, 559 Silage, 469, 469 Silage, 569 and 569 Silage Balers.	1,823.80
	BE32101	Side-sheet Enhancements Side-sheet enhancement kit For 468, 468 Silage Special, 568, 469, 469 Silage Special, 569, 460M and 560M Dry and Silage configurations. Replaceable wear liners made from abrasion resistant steel. Intended for highly abrasive crops such as corn stalks and peanut hay. Includes liners and attaching hardware. Can be used to repair balers with already worn side-sheets.	1,909.60
	BE32442	Silage Special Kits Silage special kit - 1.2192-m (4-ft.) wide Includes staggered belt roll auger kit and starter roll scraper knife. Recommended for baling Silage hay and very dry brittle crops.	1,885.40
	BE32443	Silage special kit - 1.524-m (5-ft.) wide Includes staggered belt roll auger kit and starter roll scraper knife. Recommended for baling Silage hay and very dry brittle crops.	2,080.10
	BE32551	Surface Wrap Premium b-wrap kit The B-wrap Kit is required to use B-wrap material. Balers must be Model Year 2013 or Model Year 2014, 469 or 569 Premium Round Balers with an International Standard Organization (ISO) BUS monitor. *Note: The Premium B-wrap kit is factory installed on all Model Year 2015, 469 and 569 Premium Round Balers. See www.ambraco.com for more details regarding the B-Wrap material only.	474.10
	BE32467	Standard b-wrap kit The B-wrap kit is required to use B-wrap material. Balers must be 7, 8, or 9 Series (non premium) with a BaleTrak Pro monitor. The speed compensation/slip clutch alert kit is also required. This kit will also accommodate 0 Series Round balers. Wiring harnesses for the 0 Series comes from the factory with the B-Wrap integration and not all of this kit will be used for the 0 series balers ONLY. See www.ambraco.com for more details regarding the B-Wrap material only.	474.10
	BE24157	Twine Wrap Adjustable twine guides (includes left and right-hand twine guides) <i>Left-hand and right-hand.</i> 547, 557 and 558, 567 and 568 Model.	218.90
	BE31125	Wheels And Tires 21.5 L - 16.1 in. Hi-flotation tire conversion For MegaWide or MegaWidePlus Pickups ONLY. Will cause feeding problems with Regular or MegaTooth Pickups. Includes set of 21.5L-16.1 in. tires/wheels, required 8-bolt hub and spindle assemblies, and attaching parts.	4,516.60

460M PR Round Baler

Equipment for Base Machine

46.1 In. (1171mm) Wide Up to 72 In. (1829mm) Diameter Bale Weighing up to 1650 lb.

(748 kg) Six 7 In. (178mm) Wide, DiamondTough Triple Weave Belts Diamond Tread Friction Surface Belts Mato Plate Type Belt Splices

MegaWidePlus Pickup

62.4 In. (1.6 M), Inside 71 In. (1.8 M), Flare to

Chain Drive Four-Bar Pickup Reel

96 Teeth

Adjustable Roller Baffle
Adjustable Hay Compressors
Adjustable Height Control

Side Flare Crop Guides

Pickup Gauge Wheels, Right and Left

Automatic Slip Clutch Alert and Speed Compensation

Constant Velocity 540 RPM PTO Tractor Hookup - Free-Rotation, Lockback Collar, Slip Clutch Protected

Adjustable Hydraulic Density Control with Pressure

Large Feed Opening Powered Roundbar Starter Roll

Staggered Belt

Roll Bearing Protectors

Electric Twine Wrap-Double Arm Adjustable, Self-Activated Visual Twine Movement Indicator Adjustable Twine Guides Eight Ball Twine Storage

14L x 16.1, 8PR Hi-Flotation Tires

Adjustable Wheel Spindles

Screw-type Jack

Mechanical Bale Diameter Indicator

Hinged Shields

Hydraulic Gate Lockout

Flashing Warning Lights with Turning Signal

10,000 lbs. (45 kN) Safety Chain

Bale-Trak Pro Monitor/Controller: (Less Mounting Brackets) Monitor Functions:

Gate Latched-Ready

Bale Shape Indicators

Near Full Size Alert

Full Bale Alarm

Bale Full-Size

Wrap Started

Oversize Bale Alert

Gate Partially Open-Stop

Display Bale Size

Out of Net.

Net Cutoff Selection of Twine or Net

On Board Diagnostics

Bale Counter

Low Voltage Indicator

Display Error Codes

Bale Size Calibration

Manual Actuator Movement with Electronic Bypass Controller Functions: Net or Twine Application

Auto Wrap Cycle

Control of Bale Size

Control of Twine Spacing/Net Wraps Number of End Wraps End Wrap Location

Control of Soft Core

For tractors not equipped with a Convenience Outlet, order AFH210360, 3-Terminal Convenience Outlet Wiring Harness from Parts.

Balers equipped with Hydraulic Pickup Lift require tractor with two SCV's.

Attachment Suggested
Code Identifier Description USD (\$)

Select One Code From Each Required Category

BASE MACHINE

460M PR Round Baler

List Price Suggested USD (\$)	Description	Attachment Identifier	Code
(17	BASE MACHINEContinued		
52,376.0	460M PR Round Baler		2441E
	DESTINATION		
In Base Pric	North America United States		0202
No Added Cos	Canada		0184
	OPERATOR'S MANUAL AND DECALS		
No Added Cos	English		0409
No Added Cos	English/Spanish (U.S. ONLY) English and Spanish operator manual and bilingual decals.		0443
No Added Cos	French (Canada ONLY) French operator manual and text free decals.		0413
	BALER CONFIGURATION		
In Base Pric	Dry Hay Baler Configuration 460M Dry Hay Baler Configuration COMMON, ADJUSTABLE CLEVIS 1.8M MegaWide Plus Pickup SLIP CLUTCH ALERT BaleTrac Pro Display MegaWide Plus Rotor MegaWide Plus Baffle and Compression Rack TWINE		0501
2,367.0	SILAGE Baler Configuration 460M Silage Baler Configuration SILAGE IDENTIFIER DECALS 4X6 SILAGE MAINFRAME 460 SILAGE PARTS TONGUE, COMMON, ADJUSTABLE CLEVIS SLIP CLUTCH ALERT Bale Trac Pro Display		0502
	POWER TAKE-OFF (PTO) DRIVELINE		
In Base Price	540 rpm Power Take-Off (PTO) Hookup With Slip Clutch		1010
	BALE EJECTION		
In Base Price	Bale Push Bar		4000
	WRAPPING SYSTEM		

460M PR Round Baler

Continued

Code	Attachment Identifier	Description	List Price Suggested USD (\$)
		WRAPPING SYSTEMContinued	
5500		Surface Wrap CoverEdge Surface Wrap, with Twine	In Base Price
		WHEELS AND TIRES	
2020		14L x 16.1 in., 8 PR HiFlow tires	In Base Price
2030		21.5L - 16.1 in. Hi-Flotation Tires	1,691.00
		PICKUP	
3020		MegaWidePlus Pickup With Slip-Clutch Alert and Compensation Includes Pickup Gauge Wheels, Right and Left. Includes Pickup Gauge Wheels, Right and Left.	In Base Price
		PACKAGE CONFIGURATIONS	
0950		0950 Round Baler Package 460M PR 0950 Round Baler Package 1. 0501 DRY HAY Baler Configuration 2. 1010 540 RPM PTO Hookup (CV) with Slip Clutch 3. 2030 21.5 - 16.1 8 Ply Tires 4. 3020 MegaWide Pickup 5. 4000 Pushbar 6. 5500 CoverEdge Surface Wrap with Twine 7. 8100 Factory Installed Hyd. Pickup Lift	No Added Cost
0951		0951 Round Baler Package 460M PR 0951 Round Baler Package 1. 0502 SILAGE Baler Configuration 2. 1010 540 RPM PTO Hookup (CV) with Slip Clutch 3. 2030 21.5 - 16.1 8 Ply Tires 4. 3020 MegaWide Pickup 5. 4000 Pushbar 6. 5500 CoverEdge Surface Wrap with Twine 7. 8100 Factory Installed Hyd. Pickup Lift	No Added Cost
0953		0953 Round Baler Package 460M PR 0953 Round Baler Package 1. 0501 Dry Hay Baler Configuration 2. 1010 540 RPM PTO Hookup (CV) with Slip Clutch 3. 2020 14L x 16.1 8 Ply Tires 4. 3020 MegaWide Pickup 5. 4000 Pushbar 6. 5500 CoverEdge Surface Wrap with Twine 7. 8100 Factory Installed Hyd. Pickup Lift	No Added Cost

DISPLAYS

9011

Mounting Brackets for Monitor or Display or Controller - 5020, 5025, 6000, 7000, or 8000 Series Cab Tractors

For mounting BaleTrak Pro monitor to 5020, 5025, 6000, 6005, 6010, 6015, 6020, 7000, 7010,

82.00

7020, or 8000 Series Cab Tractors.

460M PR Round Baler

Continued

Code	Attachment Identifier	Description	List Price Suggested USD (\$)
		HYDRAULIC PICKUP LIFT	
8100		Hydraulic Pickup Lift with Down Stop Balers with MegaWide Plus Pickup ONLY. Requires tractor equipped with two Selective Control Valve Functions. Balers with Regular Pickup ONLY. Requires tractor equipped with two Selective Control Valve Functions. Balers with MegaWide Plus Pickup ONLY. Requires tractor equipped with two Selective Control Valve Functions.	573.00
		DENSITY CONTROL	
9014		Variable Core Valve For 466, 566, 467, 567, 468, 568, 469, 569, 460 and 560 Models. Available only for machines ordered with option 5050-Electric Tie.	452.00

ALLIED SUPPLIER INFORMATION

FOR TWINE OR BALEBIND-XL, COVEREDGE SURFACE WRAP, OR ZEBRA SURFACE WRAP CONTACT:

TAMA USA P.O. Box 506 Highway 61 & 155 Dubuque, IA 52001 Telephone: (800) 225-8946 Fax: (563) 583-3531

FOR PLATE TYPE BELT FASTENER TOOLING, PORTABLE BELT CUTTER,

OR PORTABLE BELT SPLICE TOOLING CONTACT:

MATO Corporation 124 Appalachian Drive Beckley, WV 25801 Telephone: (800) 344-6286 Fax: (304) 255-2501

FOR AUTOMATIC CHAIN OILER CONTACT:

Suburban Machine & Manufacturing, Inc.

301 Chelsea Road Monticello, MN 55362 Telephone: (800) 782-5752 (763) 295-5635 Fax: (763) 295-6601

www.gosuburban.com

FOR BALER'S CHOICE PRESERVATIVE, PRESERVATIVE APPLICATOR,

AND NET WRAP LIGHT KIT CONTACT:

Harvest Tec, Inc. P.O. Box 63 Hudson, WI 54016 Telephone: (715) 386-9100 Fax: (715) 386-9509

Refer to the Agricultural Sales Manual for additional information.

CUSTOMER GOLD KEY PROGRAMS

The Gold Key Customer Experience Tour is a personal guided tour that provides you with the unique opportunity to watch a machine similar to the one you are purchasing during its final stages of manufacturing. This tour can be scheduled by visiting goldkey.deere.com, a part of the Dealer Advertising Resources site.

460M PR Round Baler

Code	Attachment Identifier	Description	List Price Suggested USD (\$)
		ATTACHMENTS FOR FIELD CONVERSION	
	BE32285	Bale Ejection Bale ramp Compatible with 459 Standard Round Baler. Requires 2200 PSI Tractor Hydraulics. Order BE32453 - Auxiliary Take-Up Arms if ordered as field installed attachment. Compatible with 4 ft x 5 ft Balers. Requires 2200 PSI Tractor Hydraulics.	1,852.40
	BE32453	Take up arms 459C Standard and PR Round Balers. Standard and PR Round Balers.	344.30
	BE32277	Baler Isobus Compatibility Tractor battery wiring harness for Non Isobus tractor For 30, 40, 50, 55, 60, or 70 Series Tractors or competitive tractor models without a current ISO Bus wiring harness installed. Requires a 3 terminal convenience outlet. Includes battery (AFH205692) harness and cab harness (AF205697). Due to restricted functionality, harness is recommended for Premium Round Baler use ONLY.	660.00
	BE31105	Crop Deflector Kits Crop deflector kit Included with balers ordered WITH CoverEdge Surface Wrap AND Regular pickup ONLY. Minimizes possible crop buildup in the corners of the rear gate. Recommended when baling cornstalks or other very dry, brittle crops. Can be field-installed on balers, new orders or previously shipped, built without factory-installed deflectors.	521.40
	BE23827	Density Control Variable core valve For all 450M and 550M configurations. For all 460M and 560M configurations. R Spec balers already have the Variable Core from the factory.	497.20
	BE32278	Displays Auxiliary International Standard Organization (ISO) Bus Harness For 6000, 7000, and 8000 Series Tractors without a current International Standard Organization (ISO) Bus wiring harness installed. Requires a 3 terminal convenience outlet. Includes battery harness (AFH205691) and cab harness (AFH205697). Due to restricted functionality harness is recommended for Premium Round Baler Use.	533.50
	BE30007	BaleTrak Pro Monitor less Mounting Brackets (order if second monitor is desired) "7" Series models. 1) Connects to Tractor 3-Terminal Convenience Outlet. For tractors not equipped with a Convenience Outlet, order AE50549, 3-Terminal Convenience Outlet Wiring Harness from Parts. 2) See Attachments for Field Conversion section to order Mounting Brackets.	1,716.00
	A53254	L Mount Bracket "5", "6", "7", "8", "9" and "0" Series models.	52.81
	A54171	Mounting Bracket for Console "5", "6" or "7" Series models.	49.40

460M PR Round Baler

Code	Attachment Identifier	Description	List Price Suggested USD (\$)
	E88560	ATTACHMENTS FOR FIELD CONVERSIONContinued Mounting Bracket for Monitor, Display, and Controller John Deere Sound-Gard Body Cab Tractors "5", "6", "7" or "8" Series models.	55.72
	BE23863	Mounting Brackets for Monitor, Display, and Controller 5000 or 6000 Series OS Tractors For mounting Electric Twine Control Module only to 5000 or 6000 Series Operator Station Tractor Roll-Over Protective Structure (ROPS). clamps to Roll-Over Protective Structure (ROPS).	97.90
		Ordering instructions for mounting Electric Twine Control Module:	
		For mounting the Electric Twine Control Module in John Deere 5000 (with Cab), 6000 and 7000 series Tractors with ComfortGard Cabs and on all 7000 series Open Station Tractors. Order the following brackets and hardware from parts: A54171, Console Mount Bracket 1 - 19M7784, Screw (M10 by 20) A53254, L Mount Bracket 2 - 19M7784, Screw (M10 by 20)	
		For mounting the Electric Twine Control Module in John Deere Tractors with Sound-Gard Body.	
		Order the following plate and hardware from parts: E88560, Console Plate 2 - 03H1701, Cge. Bolt (.25 by .75) 2 - 24H1657, Washer (.33 by 1.25 by .109) 2 - 14H952, Wing Nut (.25)	
		For mounting the Electric Twine Control Module on Open Station John Deere 5000 and 6000 Series Tractors. Order BE23863, Mounting Brackets (clamps on Roll-Over Protection Structure (ROPS) Support). Also order the following brackets and hardware from parts: A54171, Console Mount Bracket 1 - 19M7784, Screw (M10 x 20) A53254, L Mount Bracket	
	BE23519	Mounting brackets for monitor or display controller - 5020, 5025, 6000, 7000, or 8000 Series Cab Tractors For mounting BaleTrak Pro monitor to 5020, 5025, 6000, 6005, 6010, 6015, 6020, 7000, 7010,	90.20
		7020, or 8000 Series ComfortGard Cab Tractors.	
	BE23599	Mounting brackets for monitor or display controller - John Deere Sound-Gard body cab tractors "6" or "7" Series models. For mounting BaleTrak Pro, BaleTrak Plus or BaleWatch monitor to John Deere tractors with Sound-Gard Body cab.	90.20
	BE23864	Mounting brackets for monitor or display or controller - 5000 or 5010 Series Cab Tractor For mounting BaleTrak Pro Monitor to 5000 or 5010 series Cab Tractor.	97.90
	BE24231	Mounting brackets for monitor or display or controller - 5020 Series Isolated Open Operator Station (IOOS) Tractors For mounting BaleTrak Pro monitor to 5020 Series Isolated Open Operator Station Tractors ONLY.	126.50
	BE23840	Mounting brackets for monitor or display or controller - 6000 Series OS or 7000 Series Tractor	100.10
		For mounting BaleTrak Pro monitor to 6000 Series Operator Station Tractors (SN148721 and below) or ALL 7000 Series Tractors.	

460M PR Round Baler

Code	Attachment Identifier	Description	List Price Suggested USD (\$)
	BE23862	ATTACHMENTS FOR FIELD CONVERSIONContinued Mounting brackets for monitor or display or controller - 6000, 6010, 6020 Series OS Tractors For mounting BaleTrak Pro monitor to 6000, 6010, or 6020 Series Open Operator Station Tractors (Standard Models SN148722 and above or Low Profile models SN148787 and above).	188.10
	BE23963	Mounting brackets for monitor or display or controller - 6003, 6005, or 7005 Series OS Tractors "6" or "7" Series models. For mounting BaleTrak Pro monitor to 6403, 6603, 6405, 6605 or 7405 Open Operator Station Tractors.	207.90
	BE32317	Slip Clutch Alert and Automatic Compensation Requires BaleTrak Pro Monitor and MegaWidePlus or MegaTooth pickup. Included in MegaWidePlus (Code 3020) or MegaTooth Pickup (Code 3010) for MY2010 and later models. Included in base equipment for MY2010 and later models. Requires BaleTrak Pro Monitor and MegaWidePlus pickup. Included in MegaWidePlus Pickup (Code 3020) for MY2010 and later models.	346.50
	BE32327	Slip clutch alert and automatic compensation Requires BaleTrak Pro Monitor and MegaWidePlus or MegaTooth pickup. Included in MegaWidePlus (Code 3020) or MegaTooth Pickup (Code 3010) for MY2010 and newer models. Included in base equipment for MY2010 and later models. Requires BaleTrak Pro Monitor and MegaWidePlus pickup. Included in MegaWidePlus Pickup (Code 3020) for MY2010 and newer models.	402.60
	BE23622	Drawbar Rubber Drawbar Shield "6", "7" or "8" Series models.	60.50
	AL81724	Drawbar Drawbar Dropdown Lowers the height of drawbar by approximately 76 mm (3 In.).	503.80
	RE63147	Drawbar Dropdown For 7000 Series John Deere Tractors - 51 mm (2 In.) Drop. Not compatible with Hi-Crop models.	334.40
	TY15133	Fire Extinguisher Fire Extinguisher Mounting Bracket Required for TY25183. Also order four (4) 37M7058 Self-Tapping Screws from Parts. Required to mount TY25183 Fire Extinguisher. Also order (4) 37M7058 Self-Tapping Screws from Parts. Required for TY15132, TY15815, TY24793 or TY25183. Also order (4) 37M7058 Self-Tapping Screws from Parts.	64.16
	AFH207443	Fire Extinguisher Mounting Bracket Required to mount TY25183 Fire Extinguisher. Also order 03M7184, (5) 14M7298, (4) 19M7407, and (4) 24M7024 to mount bracket.	215.43
	TY25183	Fire Extinguisher, Water Type (United States and Canada) Requires TY15133 Mounting Bracket and (4) 37M7058 Self-Tapping Screws from Parts. Requires AFH207443 Mounting Bracket and 03M7184, (5) 14M7298, (4) 19M7407, and (4) 24M7024 to mount bracket. Requires TY15133, Mounting Bracket.	167.86

460M PR Round Baler

Code	Attachment Identifier	Description	List Price Suggested USD (\$)
		ATTACHMENTS FOR FIELD CONVERSION Continued	
	BE32712	Gauge Wheels Complete Gauge Wheels, Arms, Hardware and decal for MegaWide Plus pickups Gauge Wheels and Arms for the Mega Wide Plus PIckup	282.70
	BE31132	Gauge Wheel and Tire for Regular, MegaWide Plus and MegaWide HC2 Pickup This is just the wheel and tire that will fit on the Regular, MegaWide Plus and the MegaWide HC2 pickups.	151.80
	RE17282	Harnesses 7-terminal electrical outlet socket For tractor with no rear electrical outlet for implements.	97.90
	AE50549	Convenience Outlet (3-Pin) For use on tractors that do not have a convenience outlet or do not provide the required voltage for BaleTrak Pro Monitors through the tractor's convenience outlet. Wiring Harness connects directly to the battery.	98.02
	AA37254	Harness, Convenience Outlet For adapting "5" and "6" Series monitors/displays/controllers with 3-Terminal female connector to 2-Terminal female tractor convenience outlet. For adapting Electrical Controls to 2-Terminal Convenience Outlet. Not for use with BaleTrak Pro.	145.72
	AE50531	Harness, Convenience Outlet For adapting "5" and "6" Series monitors/displays/controllers with 2-Terminal male connectors to 3-Terminal female tractor convenience outlet.	110.87
	BE24260	Hitches Safety chain for towed equipment, 4535.924 kg (10,000 lb) Order from JD Ottumwa Works.	45.10
	SW700-1510	Hydraulic Pickup Lift Fasse Hydraulic Multiplier Valve 1) For tractors with only one Selective Control Valve (SCV). 2) Includes International Standard Organization (ISO) hydraulic couplers and switch box. 3) For non International Standard Organization (ISO) tractors, appropriate couplers will need to be ordered through Parts.	475.96
	AE52498	Hydraulics Hydraulic Pressure Reduction Kit for High Flow and High Pressure Tractors 435 or 535 Round Balers.	262.07
	BE32686	Knives 14 KNIFE BUNDLE REPLACEMENTS	415.80
	BE32685	21 KNIFE BUNDLE REPLACEMENTS	621.50
	BE24158	Miscellaneous Adjustable twine guide, left side 447/448, 457/458, 457SS/458SS Models Left-hand.	161.70

460M PR Round Baler

Code	Attachment Identifier	Description	List Price Suggested USD (\$)
	BE32259	ATTACHMENTS FOR FIELD CONVERSIONContinued Auxiliary take-up roller For all 5 foot wide, "6", "7", "8", "9" and "0" Series models. Eliminates flipping and twisting of belts in hilly conditions.	597.30
	BE32258	Auxiliary take-up roller For all 4 foot wide, "6", "7", "8", "9" and "0" Series models except the 459 Standard and 459 and 450E models. Eliminates flipping and twisting of belts in hilly conditions.	587.40
	BE22696	Bale counter Full kit includes bale counter and hardware to mount counter.	69.30
	BE32291	Bale ramp Compatible with 5 ft x 5 ft Balers. Requires 2200 PSI Tractor Hydraulics.	1,602.70
	BE32284	Bale ramp - Spring loaded Compatible with 4 ft x 5 ft Balers. Requires 2200 PSI Tractor Hydraulics.	1,399.20
	BE32448	BaleTrak Pro monitor LESS mounting brackets (order if second monitor is desired) 1) Connects to Tractor 3-Terminal Convenience Outlet. For tractors not equipped with a Convenience Outlet, order AE50549, 3-Terminal Convenience Outlet Wiring Harness from Parts. 2) See Attachments for Field Conversion section to order Mounting Brackets.	1,648.90
	BE32262	Drawbar Shield	60.50
	RE20352	Exterior Convex Rearview Mirror with Mounting Bracket for John Deere Tractors with Sound-Gard Body Order from Waterloo.	197.06
	BE23893	Gathering wheels Balers with Regular and MegaTooth Pickup ONLY. 6, 7, 8, 9 and 0 Series models with Regular and MegaTooth Pickup ONLY.	1,994.30
	BE23828	High moisture kit - 1.2192-m (4-ft.) wide 1.21 m (4 ft) Wide.	924.00
	BE23829	High moisture kit - 1.524-m (5-ft.) wide 1.52 m (5 ft) Wide.	924.00
	AE57344	Hitch Kit for 2 In. Thick Tractor Drawbar For adapting baler hitch to 2 In. thick tractor drawbars.	434.77
	TY16055	Implement Warning Lights	171.71
	AE43296	Lacer Vise for Extra Service Life Belt Fasteners	267.04
	BE23861	Mounting brackets for monitor or display or controller - 5000, 5010, or 5020 Series OS Tractors For mounting BaleTrak Pro monitor to 5000, 5010, or 5020 Series Open Operator Station Tractors (Straddle Mount Open Operator Station ONLY for 5020 Series models).	94.60
	BE32182	PTO Driveline, 1-3/4 In. 1000 RPM Telescoping Tractor Hookup with Slip Clutch For 8 Series Models and Older-435, 535, 466, 466 Silage, 566, 467, 467 Silage, 567, 468, 468 Silage, and 568 Models.	1,929.40

460M PR Round Baler

Code	Attachment Identifier	Description	List Price Suggested USD (\$)
	BE32186	ATTACHMENTS FOR FIELD CONVERSIONContinued PTO Driveline, 1-3/8 In. 1000 RPM Telescoping Tractor Hookup with Slip Clutch For 8 Series Models and Older-435, 535, 466, 466 Silage, 566, 467, 467 Silage, 567, 468, 468 Silage, and 568 Models.	1,712.70
	BE32185	PTO Driveline, 540 RPM Telescoping Tractor Hookup with Slip Clutch For 8 Series Models and Older - 435, 535, 466, 466 Silage, 566, 467, 467 Silage, 567, 468, 468 Silage and 568 Balers.	1,712.70
	BE31145	Pickup Gauge Wheels, Right and Left "6" or "7" Series models. Balers with Regular or MegaTooth Pickup ONLY.	712.80
	BE24261	Safety chain for towed equipment, 9071.8474 kg (20,000 lb)	93.50
	BE32141	Side-sheet enhancement kit Side enhancement sheets for 467 and 567 round balers only.	1,860.10
	BE31183	Silage special kit - 1.2192-m (4-ft.) wide Includes staggered belt roll auger kit and starter roll scraper knife. Recommended for bailing silage hay and very dry britte crops. For 456, 466, 457, 458 and 468 Models.	1,247.40
	BE24159	Variable core valve	497.20
	BE32298	Variable core valve Available only for machines ordered with option 5050 - Electric Tie.	477.40
	BE32310	Pickup Corn cob filler plates 8, 9 and 0 Series Models only with MegaWide Pickup with Roller Baffle. For improved tooth life and prevention of corn cobs lodging in pickup. Not compatible to the HC2 Precutter feed system.	402.60
	BE32257	Corn stalk compression rack 8, 9 and 0 Series Models only with MegaWide Pickup with Roller Baffle. For improved capacity in chopped (fluffy) cornstalks. This is not compatible to the HC2 Precutter feed systems.	672.10
	BE32241	Hydraulic pickup lift with down stop Balers with Regular Pickup ONLY. 1) Requires tractor equipped with two Selective Control Valve Functions, OR 2) Requires three Tractor Selective Control Valve Functions if baler has Hydraulic Twine Wrap.	625.90
	BE32240	Hydraulic pickup lift with down stop Balers with MegaWidePlus Pickup ONLY. 1) Requires tractor equipped with two Selective Control Valve Functions, OR 2) Requires three Tractor Selective Control Valve Functions if baler has Hydraulic Twine Wrap.	625.90
	BE31133	Regular Pickup Gauge Wheel kit Gauge Wheel and Arm attachment for Regular Pickups only.	324.50

460M PR Round Baler

Code	Attachment Identifier	Description	List Price Suggested USD (\$)
		ATTACHMENTS FOR FIELD CONVERSIONContinued	
	BE32287	Power Take-off (Pto) Driveline Power take-off (PTO) driveline, 34.925-mm (1 3/8-in.) 1000 rpm telescoping tractor hookup with cam clutch 469, 569 premium Baler models.	2,252.80
	BE32271	Power take-off (PTO) driveline, 34.925-mm (1 3/8-in.) 1000 rpm telescoping tractor hookup with slip clutch For 9 Series - 469, 469 Silage, 569 and 559 Silage Balers.	1,811.70
	BE32272	Power take-off (PTO) driveline, 44.45-mm (1 3/4-in.) 1000 rpm telescoping tractor hookup with slip clutch Driveshaft with friction clutch 1 3/4" 1000 RPM - 467, 567, 468, 468S, 568, 569, 569SS	2,007.50
	BE32286	Power take-off (PTO) driveline, 540 rpm telescoping tractor hookup with cam clutch 469, 569 premium Baler models.	2,252.80
	BE32270	Power take-off (PTO) driveline, 540 rpm telescoping tractor hookup with slip clutch For 9 Series - 459, 459 Silage, 559, 559 Silage, 469, 469 Silage, 569 and 569 Silage Balers.	1,823.80
	BE32101	Side-sheet Enhancements Side-sheet enhancement kit For 468, 468 Silage Special, 568, 469, 469 Silage Special, 569, 460M and 560M Dry and Silage configurations. Replaceable wear liners made from abrasion resistant steel. Intended for highly abrasive crops such as corn stalks and peanut hay. Includes liners and attaching hardware. Can be used to repair balers with already worn side-sheets.	1,909.60
	BE32442	Silage Special Kits Silage special kit - 1.2192-m (4-ft.) wide Includes staggered belt roll auger kit and starter roll scraper knife. Recommended for baling Silage hay and very dry brittle crops.	1,885.40
	BE32443	Silage special kit - 1.524-m (5-ft.) wide Includes staggered belt roll auger kit and starter roll scraper knife. Recommended for baling Silage hay and very dry brittle crops.	2,080.10
	BE32551	Surface Wrap Premium b-wrap kit The B-wrap Kit is required to use B-wrap material. Balers must be Model Year 2013 or Model Year 2014, 469 or 569 Premium Round Balers with an International Standard Organization (ISO) BUS monitor. *Note: The Premium B-wrap kit is factory installed on all Model Year 2015, 469 and 569 Premium Round Balers.	474.10
	BE32467	Standard b-wrap kit The B-wrap kit is required to use B-wrap material. Balers must be 7, 8, or 9 Series (non premium) with a BaleTrak Pro monitor. The speed compensation/slip clutch alert kit is also required. This kit will also accommodate 0 Series Round balers. Wiring harnesses for the 0 Series comes from the factory with the B-Wrap integration and not all of this kit will be used for the 0 series balers ONLY. See www.ambraco.com for more details regarding the B-Wrap material only.	474.10

460M PR Round Baler

Code	Attachment Identifier	Description	List Price Suggested USD (\$)
		ATTACHMENTS FOR FIELD CONVERSION Continued	
	BE24157	Twine Wrap Adjustable twine guides (includes left and right-hand twine guides) <i>Left-hand and right-hand.</i> 547, 557 and 558, 567 and 568 Model.	218.90
	BE31125	Wheels And Tires 21.5 L - 16.1 in. Hi-flotation tire conversion For MegaWide or MegaWidePlus Pickups ONLY. Will cause feeding problems with Regular or MegaTooth Pickups. Includes set of 21.5L-16.1 in. tires/wheels, required 8-bolt hub and spindle assemblies, and attaching parts.	4,516.60

460R Round Baler

Equipment for Base Machine

46 In. (1171mm) Wide Up to 72 In. (1829mm) Diameter $\,$ Variable Core Valve Factory Installed Bale Weighing up to 2400 lb. (1089kg)

Six 7 In. (178mm) Wide, DiamondTough Triple Weave Belts Diamond Tread Friction Surface Belts Mato, Plate-Type Belt Splices

Premium MegaWidePlus Pickup 62.4 In. (1.6 M), Inside 71 In. (1.8 M), Flare to Flare

Chain Drive Four-Bar Pickup Reel

96 Teeth

Adjustable Hay Compressors Adjustable Height

Control

Side Flare Crop Guides

Larger Cam and Cam Bearings than the MegaWide Plus

pickup

Larger Spider Gears with Bearings

Pickup Gauge Wheels, Right and Left

Adjustable Roller Baffle

Automatic Cam Clutch Alert and Speed Compensation

Constant Velocity 540 RPM PTO Tractor Hookup -Free-Rotation, Lockback Collar Premium Cut out Clutch Protected

Adjustable Hydraulic Density Control with Pressure

Large Feed Opening Powered Roundbar Starter Roll

Staggered Belt

Roll Bearing Protectors

Electric Twine Wrap-Double Arm Adjustable, Self-Activated Visual Twine Movement Indicator Adjustable Twine Guides Eight Ball Twine Storage

21.5L x 16.1, 8 PR Hi-Flotation Tires

Screw-type Jack

Mechanical Bale Diameter Indicator

Hydraulic Gate Lockout

Flashing Warning Lights with Turning Signal

10,000 lbs. (45 kN) Safety Chain

Hydraulic Pickup Lift

Centralized Grease Bank

Surface Wrapping System CoverEdge Surface Wrap with

Twine System

Factory Installed B-Wrap Kit and Software

LESS ISO Bus display, display can be ordered (Less

Mounting Brackets) Display Functions

Gate Latched-Ready

Bale Shape Indicators

Near Full Size Alert

Full Bale Alarm

Bale Full-Size

Wrap Started

Oversize Bale Alert

Gate Partially Open-Stop

Display Bale Size

Out of Net

Net Cutoff Selection of Twine or Net

On Board Diagnostics

Bale Counter

Low Voltage Indicator

Display Error Codes

Bale Size Calibration

Third Bale Shape Sensor

Controller Functions Net or Twine Application

Auto Wrap Cycle Control of Bale Size

Control of Twine Spacing/Net Wraps Number of End

Wraps End Wrap Location

Control of Soft Core

Tractor Baler Automation

List Price Suggested Attachment Code Identifier Description **USD (\$)**

Select One Code From Each Required Category

460R Round Baler

	Attachment Identifier	Description	List Price Suggested USD (\$)
		BASE MACHINE	
2450E		460R Round Baler	58,555.00
		DESTINATION	
0202		North America United States	In Base Price
0184		Canada	No Added Cost
		OPERATOR'S MANUAL AND DECALS	
0409		English	No Added Cost
0443		English/Spanish (U.S. ONLY) English and Spanish operator manual and bilingual decals.	No Added Cost
0413		French (Canada ONLY) French operator manual and text free decals.	No Added Cost
0437		Spanish Spanish operator manual and text free decals.	No Added Cost
0448		English No Text English operator manual and text free decals.	No Added Cost
		BALER CONFIGURATION	
0501		Dry Hay Baler Configuration 460R Dry Hay Baler Configuration Level 4 ROLLS W/NET 1.8M MEGAWIDE HD - Level 4 Wheel Kit - MegaWide Plus gauge wheel kit Level 4 Driveline SLIP Clutch PROTECTION 21.5L-16.1 Tires TONGUE, COMMON, ADJUSTABLE CLEVIS GREASE BANKS Hydraulic Pick-up Lift Baffle and Compressor Rack 2 YEAR 12,000 BALE WARRANTY ISO BUS ELECTRONICS TRACTOR BALER AUTOMATION MAIN DRIVELINE CUT OUT CLUTCH PROTECTION	In Base Price
		POWER TAKE-OFF (PTO) DRIVELINE	
1010		540 rpm Power Take-Off (PTO) Hookup With Cam Clutch	In Base Price
1020		35 mm (1-3/8 in.) 1000 rpm Power Take-Off (PTO) Hookup With Cam Clutch	No Added Cost
1030		45 mm (1-3/4 in.) 1000 rpm Power Take-Off (PTO) Hookup With Cam Clutch	158.00

460R Round Baler

Code	Attachment Identifier	Description	List Price Suggested USD (\$)
		BALE EJECTION	
4000		Bale Push Bar For balers that will utilize Tractor Baler Automation a pushbar MUST be ordered with the machine.	1,668.00
4050		Accumulator Ready Tractor Baler Automation will not work with the A520R and A420R Accumulator. Accumulator Ready Baler will include Push Bar A-Arms and hardware.	823.00
4095		Less Push Bar For balers that will utilize Tractor Baler Automation a pushbar MUST be ordered with the machine.	In Base Price
		WRAPPING SYSTEM	
5500		Surface Wrap CoverEdge Surface Wrap, with Twine	In Base Price
5550		CoverEdge Surface Wrap, Less Twine	-1,591.00
		DISPLAYS	
1820		Less GreenStar Display	In Base Price
1825		GreenStar 3 2630 Display Does not include display harness (PF90687). Display shipped separately.	5,895.00
1826		4240 Universal Display Does not include display harness (BE32277).	2,495.00
		PACKAGE CONFIGURATIONS	
0901		0901 Round Baler Package 460R 0901 Round Baler Package 1. 0501 DRY HAY Baler Configuration 2. 1010 540 RPM PTO Hookup (CV) with Cam Clutch 3. 1820 Less Display or 1823 BE32288 GS1800 Display or 1825 BE32315 GS3 2630 Display 4. 4000 Pushbar or 4050 Bale Accumulator Ready or 4095 Less Pushbar 5. 5500 CoverEdge Surface Wrap with Twine	No Added Cost
0902		0902 Round Baler Package 460R 0902 Round Baler Package 1. 0501 DRY HAY Baler Configuration 2. 1010 540 RPM PTO Hookup (CV) with Cam Clutch 3. 1820 Less Display or 1823 BE32288 GS1800 Display or 1825 BE32315 GS3 2630 Display 4. 4000 Pushbar or 4050 Bale Accumulator Ready or 4095 Less Pushbar 5. 5550 Coveredge Surface Wrap ONLY	No Added Cost
0903		0903 Round Baler Package 460R 0903 Round Baler Package 1. 0501 DRY HAY Baler Configuration 2. 1020 1-3/8 In. 1000 RPM PTO Hookup (CV) with Cam Clutch 3. 1820 Less Display or 1823 BE32288 GS1800 Display or 1825 BE32315 GS3 2630 Display 4. 4000 Pushbar or 4050 Bale Accumulator Ready or 4095 Less Pushbar 5. 5500 CoverEdge Surface Wrap with Twine	No Added Cost

460R Round Baler

Continued

Code	Attachment Identifier	Description	List Price Suggested USD (\$)
9748		BRACKETS ISOBUS Display Mounting Bracket For 30, 40, 50, 55, 60, or 70 Series Tractors.	183.00
9749		ISOBUS Display Mounting Bracket For 6000, 7000, and 8000 Series Tractors.	183.00
9750		HARNESSES Auxiliary ISOBUS Harness For 30, 40, 50, 55, 60, or 70 Series Tractors or competitive tractor models without a current ISOBUS wiring harness installed. Requires a 3 terminal convenience outlet. Includes battery (AFH205692) harness and cab harness (AF205697). Due to restricted functionality, harness is recommended for Premium Round Baler use ONLY.	637.00
9008		HIGH MOISTURE KITS High Moisture Kit 1.52 m (5 ft) Wide. 1.21 m (4 ft) Wide. Includes starter roll scraper knife and #13 roll scraper.	840.00
9650		SIDE-SHEET ENHANCEMENTS Side-Sheet Enhancement Kit Replaceable wear liners made from abrasion resistant steel. Intended for highly abrasive crops such as corn stalks and peanut hay. Includes liners and attaching hardware. Can be used to repair balers with already worn side-sheets.	1,736.00

ALLIED SUPPLIER INFORMATION

FOR TWINE OR BALEBIND-XL, COVEREDGE SURFACE WRAP, OR ZEBRA SURFACE WRAP CONTACT: TAMA USA P.O. Box 506 Highway 61 & 155 Dubuque, IA 52001

Highway 61 & 155 Dubuque, IA 52001 Telephone: (800) 225-8946 Fax: (563) 583-3531

FOR PLATE TYPE BELT FASTENER TOOLING, PORTABLE BELT CUTTER,

OR PORTABLE BELT SPLICE TOOLING CONTACT:

MATO Corporation 124 Appalachian Drive Beckley, WV 25801 Telephone: (800) 344-6286 Fax: (304) 255-2501

 $FOR\ AUTOMATIC\ CHAIN\ OILER\ CONTACT:$

Suburban Machine & Manufacturing, Inc. 301 Chalsen Road

301 Chelsea Road Monticello, MN 55362 Telephone: (800) 782-5752 (763) 295-5635 Fax: (763) 295-6601 www.gosuburban.com

FOR BALER'S CHOICE PRESERVATIVE, PRESERVATIVE APPLICATOR, AND NET WRAP LIGHT KIT CONTACT:

460R Round Baler

Code	Attachment Identifier	Description	List Price Suggested USD (\$)
		ALLIED SUPPLIER INFORMATIONContinued Harvest Tec, Inc. P.O. Box 63 Hudson, WI 54016 Telephone: (715) 386-9100 Fax: (715) 386-9509 Refer to the Agricultural Sales Manual for additional information.	
		CUSTOMER GOLD KEY PROGRAMS The Gold Key Customer Experience Tour is a personal guided tour that provides you with the unique opportunity to watch a machine similar to the one you are purchasing during its final stages of manufacturing. This tour can be scheduled by visiting goldkey.deere.com, a part of	
		the Dealer Advertising Resources site. WEAR PARTS BOX	
9660		Round Baler Wear Parts Box 25 of the most common wear parts for the John Deere 8, 9 and 0 Series 6 foot diameter balers. Comes in a durable box that can be kept in the truck or the shop.	2,436.00
		ATTACHMENTS FOR FIELD CONVERSION	
	BE32285	Bale Ejection Bale ramp Compatible with 459 Standard Round Baler. Requires 2200 PSI Tractor Hydraulics. Order BE32453 - Auxiliary Take-Up Arms if ordered as field installed attachment. Compatible with 4 ft x 5 ft Balers. Requires 2200 PSI Tractor Hydraulics.	1,852.40
	BE32453	Take up arms 459C Standard and PR Round Balers. Standard and PR Round Balers.	344.30
	BE32277	Baler Isobus Compatibility Tractor battery wiring harness for Non Isobus tractor For 30, 40, 50, 55, 60, or 70 Series Tractors or competitive tractor models without a current ISO Bus wiring harness installed. Requires a 3 terminal convenience outlet. Includes battery (AFH205692) harness and cab harness (AF205697). Due to restricted functionality, harness is recommended for Premium Round Baler use ONLY.	660.00
	BE31105	Crop Deflector Kits Crop deflector kit Included with balers ordered WITH CoverEdge Surface Wrap AND Regular pickup ONLY. Minimizes possible crop buildup in the corners of the rear gate. Recommended when baling cornstalks or other very dry, brittle crops. Can be field-installed on balers, new orders or previously shipped, built without factory-installed deflectors.	521.40

460R Round Baler

Code	Attachment Identifier	Description	List Price Suggested USD (\$)
		ATTACHMENTS FOR FIELD CONVERSION Continued	
	BE23827	Density Control Variable core valve For all 450M and 550M configurations. For all 460M and 560M configurations. R Spec balers already have the Variable Core from the factory.	497.20
	BE32278	Displays Auxiliary International Standard Organization (ISO) Bus Harness For 6000, 7000, and 8000 Series Tractors without a current International Standard Organization (ISO) Bus wiring harness installed. Requires a 3 terminal convenience outlet. Includes battery harness (AFH205691) and cab harness (AFH205697). Due to restricted functionality harness is recommended for Premium Round Baler Use.	533.50
	BE30007	BaleTrak Pro Monitor less Mounting Brackets (order if second monitor is desired) "7" Series models. 1) Connects to Tractor 3-Terminal Convenience Outlet. For tractors not equipped with a Convenience Outlet, order AE50549, 3-Terminal Convenience Outlet Wiring Harness from Parts. 2) See Attachments for Field Conversion section to order Mounting Brackets.	1,716.00
	A53254	L Mount Bracket "5", "6", "7", "8", "9" and "0" Series models.	52.81
	A54171	Mounting Bracket for Console "5", "6" or "7" Series models.	49.40
	E88560	Mounting Bracket for Monitor, Display, and Controller John Deere Sound-Gard Body Cab Tractors "5", "6", "7" or "8" Series models.	55.72

460R Round Baler

Code	Attachment Identifier	Description	List Price Suggested USD (\$)
	BE23863	ATTACHMENTS FOR FIELD CONVERSIONContinued Mounting Brackets for Monitor, Display, and Controller 5000 or 6000 Series OS Tractors For mounting Electric Twine Control Module only to 5000 or 6000 Series Operator Station Tractor Roll-Over Protective Structure (ROPS). clamps to Roll-Over Protective Structure (ROPS).	97.90
		Ordering instructions for mounting Electric Twine Control Module:	
		For mounting the Electric Twine Control Module in John Deere 5000 (with Cab), 6000 and 7000 series Tractors with ComfortGard Cabs and on all 7000 series Open Station Tractors. Order the following brackets and hardware from parts: A54171, Console Mount Bracket 1 - 19M7784, Screw (M10 by 20) A53254, L Mount Bracket 2 - 19M7784, Screw (M10 by 20)	
		For mounting the Electric Twine Control Module in John Deere Tractors with Sound-Gard Body.	
		Ody. Oddr the following plate and hardware from parts: E88560, Console Plate 2 - 03H1701, Cge. Bolt (.25 by .75) 2 - 24H1657, Washer (.33 by 1.25 by .109) 2 - 14H952, Wing Nut (.25)	
		For mounting the Electric Twine Control Module on Open Station John Deere 5000 and 6000	
		Series Tractors. Order BE23863, Mounting Brackets (clamps on Roll-Over Protection Structure (ROPS) Support).	
		Also order the following brackets and hardware from parts: A54171, Console Mount Bracket 1 - 19M7784, Screw (M10 x 20) A53254, L Mount Bracket	
	BE23519	Mounting brackets for monitor or display controller - 5020, 5025, 6000, 7000, or 8000 Series Cab Tractors For mounting BaleTrak Pro monitor to 5020, 5025, 6000, 6005, 6010, 6015, 6020, 7000, 7010, 7020, or 8000 Series ComfortGard Cab Tractors.	90.20
	BE23599	Mounting brackets for monitor or display controller - John Deere Sound-Gard body cab tractors "6" or "7" Series models.	90.20
		For mounting BaleTrak Pro, BaleTrak Plus or BaleWatch monitor to John Deere tractors with Sound-Gard Body cab.	
	BE23864	Mounting brackets for monitor or display or controller - 5000 or 5010 Series Cab Tractor For mounting BaleTrak Pro Monitor to 5000 or 5010 series Cab Tractor.	97.90
	BE24231	Mounting brackets for monitor or display or controller - 5020 Series Isolated Open Operator Station (IOOS) Tractors For mounting BaleTrak Pro monitor to 5020 Series Isolated Open Operator Station Tractors ONLY.	126.50
	BE23840	Mounting brackets for monitor or display or controller - 6000 Series OS or 7000 Series Tractor For mounting BaleTrak Pro monitor to 6000 Series Operator Station Tractors (SN148721 and	100.10
		below) or ALL 7000 Series Tractors.	
	BE23862	Mounting brackets for monitor or display or controller - 6000, 6010, 6020 Series OS Tractors For mounting BaleTrak Pro monitor to 6000, 6010, or 6020 Series Open Operator Station Tractors (Standard Models SN148722 and above or Low Profile models SN148787 and above).	188.10

460R Round Baler

Code	Attachment Identifier	Description	List Price Suggested USD (\$)
	BE23963	ATTACHMENTS FOR FIELD CONVERSIONContinued Mounting brackets for monitor or display or controller - 6003, 6005, or 7005 Series OS Tractors "6" or "7" Series models. For mounting BaleTrak Pro monitor to 6403, 6603, 6405, 6605 or 7405 Open Operator Station Tractors.	207.90
	BE32317	Slip Clutch Alert and Automatic Compensation Requires BaleTrak Pro Monitor and MegaWidePlus or MegaTooth pickup. Included in MegaWidePlus (Code 3020) or MegaTooth Pickup (Code 3010) for MY2010 and later models. Included in base equipment for MY2010 and later models. Requires BaleTrak Pro Monitor and MegaWidePlus pickup. Included in MegaWidePlus Pickup (Code 3020) for MY2010 and later models.	346.50
	BE32327	Slip clutch alert and automatic compensation Requires BaleTrak Pro Monitor and MegaWidePlus or MegaTooth pickup. Included in MegaWidePlus (Code 3020) or MegaTooth Pickup (Code 3010) for MY2010 and newer models. Included in base equipment for MY2010 and later models. Requires BaleTrak Pro Monitor and MegaWidePlus pickup. Included in MegaWidePlus Pickup (Code 3020) for MY2010 and newer models.	402.60
	BE23622	Drawbar Rubber Drawbar Shield "6", "7" or "8" Series models.	60.50
	AL81724	Drawbar Drawbar Dropdown Lowers the height of drawbar by approximately 76 mm (3 In.).	503.80
	RE63147	Drawbar Dropdown For 7000 Series John Deere Tractors - 51 mm (2 In.) Drop. Not compatible with Hi-Crop models.	334.40
	TY15133	Fire Extinguisher Fire Extinguisher Mounting Bracket Required for TY25183. Also order four (4) 37M7058 Self-Tapping Screws from Parts. Required to mount TY25183 Fire Extinguisher. Also order (4) 37M7058 Self-Tapping Screws from Parts. Required for TY15132, TY15815, TY24793 or TY25183. Also order (4) 37M7058 Self-Tapping Screws from Parts.	64.16
	AFH207443	Fire Extinguisher Mounting Bracket Required to mount TY25183 Fire Extinguisher. Also order 03M7184, (5) 14M7298, (4) 19M7407, and (4) 24M7024 to mount bracket.	215.43
	TY25183	Fire Extinguisher, Water Type (United States and Canada) Requires TY15133 Mounting Bracket and (4) 37M7058 Self-Tapping Screws from Parts. Requires AFH207443 Mounting Bracket and 03M7184, (5) 14M7298, (4) 19M7407, and (4) 24M7024 to mount bracket. Requires TY15133, Mounting Bracket.	167.86
	BE32712	Gauge Wheels Complete Gauge Wheels, Arms, Hardware and decal for MegaWide Plus pickups Gauge Wheels and Arms for the Mega Wide Plus PIckup	282.70

460R Round Baler

			List Price
Code	Attachment Identifier	Description	Suggested USD (\$)
	BE31132	ATTACHMENTS FOR FIELD CONVERSIONContinued Gauge Wheel and Tire for Regular, MegaWide Plus and MegaWide HC2 Pickup This is just the wheel and tire that will fit on the Regular, MegaWide Plus and the MegaWide HC2 pickups.	151.80
	RE17282	Harnesses 7-terminal electrical outlet socket For tractor with no rear electrical outlet for implements.	97.90
	AE50549	Convenience Outlet (3-Pin) For use on tractors that do not have a convenience outlet or do not provide the required voltage for BaleTrak Pro Monitors through the tractor's convenience outlet. Wiring Harness connects directly to the battery.	98.02
	AA37254	Harness, Convenience Outlet For adapting "5" and "6" Series monitors/displays/controllers with 3-Terminal female connector to 2-Terminal female tractor convenience outlet. For adapting Electrical Controls to 2-Terminal Convenience Outlet. Not for use with BaleTrak Pro.	145.72
	AE50531	Harness, Convenience Outlet For adapting "5" and "6" Series monitors/displays/controllers with 2-Terminal male connectors to 3-Terminal female tractor convenience outlet.	110.87
	BE24260	Hitches Safety chain for towed equipment, 4535.924 kg (10,000 lb) Order from JD Ottumwa Works.	45.10
	SW700-1510	Hydraulic Pickup Lift Fasse Hydraulic Multiplier Valve 1) For tractors with only one Selective Control Valve (SCV). 2) Includes International Standard Organization (ISO) hydraulic couplers and switch box. 3) For non International Standard Organization (ISO) tractors, appropriate couplers will need to be ordered through Parts.	475.96
	AE52498	Hydraulics Hydraulic Pressure Reduction Kit for High Flow and High Pressure Tractors 435 or 535 Round Balers.	262.07
	BE32686	Knives 14 KNIFE BUNDLE REPLACEMENTS	415.80
	BE32685	21 KNIFE BUNDLE REPLACEMENTS	621.50
	BE24158	Miscellaneous Adjustable twine guide, left side 447/448, 457/458, 457SS/458SS Models Left-hand.	161.70
	BE32259	Auxiliary take-up roller For all 5 foot wide, "6", "7", "8", "9" and "0" Series models. Eliminates flipping and twisting of belts in hilly conditions.	597.30

460R Round Baler

Code	Attachment Identifier	Description	List Price Suggested USD (\$)
	BE32258	ATTACHMENTS FOR FIELD CONVERSIONContinued Auxiliary take-up roller For all 4 foot wide, "6", "7", "8", "9" and "0" Series models except the 459 Standard and 459 and 450E models. Eliminates flipping and twisting of belts in hilly conditions.	587.40
	BE22696	Bale counter Full kit includes bale counter and hardware to mount counter.	69.30
	BE32291	Bale ramp Compatible with 5 ft x 5 ft Balers. Requires 2200 PSI Tractor Hydraulics.	1,602.70
	BE32284	Bale ramp - Spring loaded Compatible with 4 ft x 5 ft Balers. Requires 2200 PSI Tractor Hydraulics.	1,399.20
	BE32448	BaleTrak Pro monitor LESS mounting brackets (order if second monitor is desired) 1) Connects to Tractor 3-Terminal Convenience Outlet. For tractors not equipped with a Convenience Outlet, order AE50549, 3-Terminal Convenience Outlet Wiring Harness from Parts. 2) See Attachments for Field Conversion section to order Mounting Brackets.	1,648.90
	BE32262	Drawbar Shield	60.50
	RE20352	Exterior Convex Rearview Mirror with Mounting Bracket for John Deere Tractors with Sound-Gard Body Order from Waterloo.	197.06
	BE23893	Gathering wheels Balers with Regular and MegaTooth Pickup ONLY. 6, 7, 8, 9 and 0 Series models with Regular and MegaTooth Pickup ONLY.	1,994.30
	BE23828	High moisture kit - 1.2192-m (4-ft.) wide 1.21 m (4 ft) Wide.	924.00
	BE23829	High moisture kit - 1.524-m (5-ft.) wide $1.52 \ m \ (5 \ ft) \ Wide.$	924.00
	AE57344	Hitch Kit for 2 In. Thick Tractor Drawbar For adapting baler hitch to 2 In. thick tractor drawbars.	434.77
	TY16055	Implement Warning Lights	171.71
	AE43296	Lacer Vise for Extra Service Life Belt Fasteners	267.04
	BE23861	Mounting brackets for monitor or display or controller - 5000, 5010, or 5020 Series OS Tractors For mounting BaleTrak Pro monitor to 5000, 5010, or 5020 Series Open Operator Station Tractors (Straddle Mount Open Operator Station ONLY for 5020 Series models).	94.60
	BE32182	PTO Driveline, 1-3/4 In. 1000 RPM Telescoping Tractor Hookup with Slip Clutch For 8 Series Models and Older-435, 535, 466, 466 Silage, 566, 467, 467 Silage, 567, 468, 468 Silage, and 568 Models.	1,929.40
	BE32186	PTO Driveline, 1-3/8 In. 1000 RPM Telescoping Tractor Hookup with Slip Clutch For 8 Series Models and Older-435, 535, 466, 466 Silage, 566, 467, 467 Silage, 567, 468, 468 Silage, and 568 Models.	1,712.70

460R Round Baler

Code	Attachment Identifier	Description	List Price Suggested USD (\$)
	BE32185	ATTACHMENTS FOR FIELD CONVERSION Continued PTO Driveline, 540 RPM Telescoping Tractor Hookup with Slip Clutch For 8 Series Models and Older - 435, 535, 466, 466 Silage, 566, 467, 467 Silage, 567, 468, 468 Silage and 568 Balers.	1,712.70
	BE31145	Pickup Gauge Wheels, Right and Left "6" or "7" Series models. Balers with Regular or MegaTooth Pickup ONLY.	712.80
	BE24261	Safety chain for towed equipment, 9071.8474 kg (20,000 lb)	93.50
	BE32141	Side-sheet enhancement kit Side enhancement sheets for 467 and 567 round balers only.	1,860.10
	BE31183	Silage special kit - 1.2192-m (4-ft.) wide Includes staggered belt roll auger kit and starter roll scraper knife. Recommended for bailing silage hay and very dry britte crops. For 456, 466, 457, 458 and 468 Models.	1,247.40
	BE24159	Variable core valve	497.20
	BE32298	Variable core valve Available only for machines ordered with option 5050 - Electric Tie.	477.40
	BE32310	Pickup Corn cob filler plates 8, 9 and 0 Series Models only with MegaWide Pickup with Roller Baffle. For improved tooth life and prevention of corn cobs lodging in pickup. Not compatible to the HC2 Precutter feed system.	402.60
	BE32257	Corn stalk compression rack 8, 9 and 0 Series Models only with MegaWide Pickup with Roller Baffle. For improved capacity in chopped (fluffy) cornstalks. This is not compatible to the HC2 Precutter feed systems.	672.10
	BE32241	Hydraulic pickup lift with down stop Balers with Regular Pickup ONLY. 1) Requires tractor equipped with two Selective Control Valve Functions, OR 2) Requires three Tractor Selective Control Valve Functions if baler has Hydraulic Twine Wrap.	625.90
	BE32240	Hydraulic pickup lift with down stop Balers with MegaWidePlus Pickup ONLY. 1) Requires tractor equipped with two Selective Control Valve Functions, OR 2) Requires three Tractor Selective Control Valve Functions if baler has Hydraulic Twine Wrap.	625.90
	BE32287	Power Take-off (Pto) Driveline Power take-off (PTO) driveline, 34.925-mm (1 3/8-in.) 1000 rpm telescoping tractor hookup with cam clutch 469, 569 premium Baler models.	2,252.80
	BE32271	Power take-off (PTO) driveline, 34.925-mm (1 3/8-in.) 1000 rpm telescoping tractor hookup with slip clutch For 9 Series - 469, 469 Silage, 569 and 559 Silage Balers.	1,811.70

460R Round Baler

Code	Attachment Identifier	Description	List Price Suggested USD (\$)
	BE32273	ATTACHMENTS FOR FIELD CONVERSIONContinued Power take-off (PTO) driveline, 44.45-mm (1 3/4-in.) 1000 rpm telescoping tractor hookup with cam clutch 469 and 569 Premium balers only	2,431.00
	BE32272	Power take-off (PTO) driveline, 44.45-mm (1 3/4-in.) 1000 rpm telescoping tractor hookup with slip clutch Driveshaft with friction clutch 1 3/4" 1000 RPM - 467, 567, 468, 468S, 568, 569, 569SS	2,007.50
	BE32286	Power take-off (PTO) driveline, 540 rpm telescoping tractor hookup with cam clutch 469, 569 premium Baler models.	2,252.80
	BE32270	Power take-off (PTO) driveline, 540 rpm telescoping tractor hookup with slip clutch For 9 Series - 459, 459 Silage, 559, 559 Silage, 469, 469 Silage, 569 and 569 Silage Balers.	1,823.80
	BE32101	Side-sheet Enhancements Side-sheet enhancement kit For 468, 468 Silage Special, 568, 469, 469 Silage Special, 569, 460M and 560M Dry and Silage configurations. Replaceable wear liners made from abrasion resistant steel. Intended for highly abrasive crops such as corn stalks and peanut hay. Includes liners and attaching hardware. Can be used to repair balers with already worn side-sheets.	1,909.60
	BE32442	Silage Special Kits Silage special kit - 1.2192-m (4-ft.) wide Includes staggered belt roll auger kit and starter roll scraper knife. Recommended for baling Silage hay and very dry brittle crops.	1,885.40
	BE32443	Silage special kit - 1.524-m (5-ft.) wide Includes staggered belt roll auger kit and starter roll scraper knife. Recommended for baling Silage hay and very dry brittle crops.	2,080.10
	BE32551	Surface Wrap Premium b-wrap kit The B-wrap Kit is required to use B-wrap material. Balers must be Model Year 2013 or Model Year 2014, 469 or 569 Premium Round Balers with an International Standard Organization (ISO) BUS monitor. *Note: The Premium B-wrap kit is factory installed on all Model Year 2015, 469 and 569 Premium Round Balers. See www.ambraco.com for more details regarding the B-Wrap material only.	474.10
	BE32467	Standard b-wrap kit The B-wrap kit is required to use B-wrap material. Balers must be 7, 8, or 9 Series (non premium) with a BaleTrak Pro monitor. The speed compensation/slip clutch alert kit is also required. This kit will also accommodate 0 Series Round balers. Wiring harnesses for the 0 Series comes from the factory with the B-Wrap integration and not all of this kit will be used for the 0 series balers ONLY. See www.ambraco.com for more details regarding the B-Wrap material only.	474.10
	BE24157	Twine Wrap Adjustable twine guides (includes left and right-hand twine guides) <i>Left-hand and right-hand.</i> 547, 557 and 558, 567 and 568 Model.	218.90

460R Round Baler

Code	Attachment Identifier	Description	List Price Suggested USD (\$)
		ATTACHMENTS FOR FIELD CONVERSIONContinued	
	BE31125	Wheels And Tires 21.5 L - 16.1 in. Hi-flotation tire conversion For MegaWide or MegaWidePlus Pickups ONLY. Will cause feeding problems with Regular or MegaTooth Pickups. Includes set of 21.5L-16.1 in. tires/wheels, required 8-bolt hub and spindle assemblies, and attaching parts.	4,516.60

460R Round Baler Continued THIS PAGE INTENTIONALLY LEFT BLANK

460R Round Baler Precutter

Equipment for Base Machine

46 In. (1171mm) Wide Up to 72 In. (1829mm) Diameter Bale Weighing up to 2400 lb. (1089kg)

Six 7 In. (178mm) Wide, DiamondTough Triple Weave Belts Diamond Tread Friction Surface Belts

Mato, Plate-Type Belt Splices Premium MegaWideHC2 Feed System

62.4 In. 2.2 M, Flare to Flare

14 knives Drop floor

Third drive Roll

Centralized grease banks

Driven silage auger

Auxiliary take up roller

External belt guides

Starter roll scraper knife

Chain Drive Four-Bar Pickup Reel

96 Teeth

Adjustable Hay Compressors Adjustable Height Control

Side Flare Crop Guides

Larger Cam and Cam Bearings than the MegaWide Plus

Larger Spider Gears than the MegaWidePlus - Premium spider also comes with Bearings - MWPlus does not

Pickup Gauge Wheels

Right and Left Adjustable Roller Baffle

Automatic Clutch Alert and Speed Compensation

Constant Velocity 1000 RPM PTO Tractor Hookup -Free-Rotation, Lockback Collar, Cut Out Clutch

Adjustable Hydraulic Density Control with Pressure

Large Feed Opening Powered Round bar Starter Roll

Staggered Belt

Roll Bearing Protectors

Electric Twine Wrap-Double Arm Adjustable, Self-Activated Visual Twine Movement Indicator Adjustable Twine Guides

Eight Ball Twine Storage

21.5L x 16.1, 8 PR Hi-Flotation Tires

Screw-type Jack

Mechanical Bale Diameter Indicator

Hydraulic Gate Lockout

Flashing Warning Lights with Turning Signal

10,000 lbs. (45 kN) Safety Chain

Hydraulic Pickup Lift

Variable Core Valve Factory Installed

Grease Bank

Surface Wrapping System CoverEdge Surface Wrap with

Twine System Factory Installed

B-Wrap Kit and Software

LESS ISO Bus display, display can be ordered (Less

Mounting Brackets)

Display Functions:

Gate Latched-Ready Bale Shape Indicators

Near Full Size Alert

Full Bale Alarm Bale Full-Size

Wrap Started

Oversize Bale Alert

Gate Partially Open-Stop

Display Bale Size

Out of Net

Net Cutoff Selection of Twine or Net

On Board Diagnostics

Bale Counter

Low Voltage Indicator Display Error Codes

Bale Size Calibration

Third Bale Shape Sensor

Controller Functions

Net or Twine Application

Auto Wrap Cycle

Control of Bale Size

Control of Twine Spacing/Net Wraps Number of End

Wraps End Wrap Location

Control of Soft Core

Tractor Baler Activation Baler Automation

Activation Standard

Since baler is equipped with hydraulic pickup lift,

the tractor must be equipped with two SCV's.

460R Round Baler Precutter

Code	Attachment Identifier	Description	List Price Suggested USD (\$)
		Select One Code From Each Required Category	
		BASE MACHINE	
2455E		460R Round Baler Precutter	76,227.00
		DESTINATION	
0202		North America United States	In Base Price
0184		Canada	No Added Cost
		OPERATOR'S MANUAL AND DECALS	
0409		English	No Added Cost
0443		English/Spanish (U.S. ONLY) English and Spanish operator manual and bilingual decals.	No Added Cost
0413		French (Canada ONLY) French operator manual and text free decals.	No Added Cost
0437		Spanish Spanish operator manual and text free decals.	No Added Cost
0448		English No Text English operator manual and text free decals.	No Added Cost
		BALER CONFIGURATION	
0503		Precutter Baler Configuration 460R Precutter Baler Configuration 14 KNIFE 4X6 SILAGE PRECUTTER 2.2 METER PICKUP HYDRAULIC DROP FLOOR PRECUTTER TONGUE ROUND BALER 1000 RPM PRECUTTER GEARBOX SLIP CLUTCH ALERT PRECUTTER IDENTIFIER DECALS MEGAWIDE PLUS GAUGE WHEEL 3RD ROLL DRIVE 4X6 21.5L-16.1 Tires, Precutter SILAGE PARTS GREASE BANKS NET AND TWINE MAIN DRIVELINE CUT OUT CLUTCH PROTECTION ISOBUS ELECTRONICS LEVEL 4 PICKUP COMPONENTS 2 YEAR/12,000 BALE WARRANTY TRACTOR BALER AUTOMATION	In Base Price

460R Round Baler Precutter

Code	Attachment Identifier	Description	List Price Suggested USD (\$)
		POWER TAKE-OFF (PTO) DRIVELINE	
1020		35 mm (1-3/8 in.) 1000 rpm Power Take-Off (PTO) Hookup With Cam Clutch	In Base Price
1030		45 mm (1-3/4 in.) 1000 rpm Power Take-Off (PTO) Hookup With Cam Clutch	158.00
		BALE EJECTION	
4000		Bale Push Bar For balers that will utilize Tractor Baler Automation a pushbar MUST be ordered with the machine.	1,668.00
4050		Accumulator Ready Tractor Baler Automation will not work with the A520R and A420R Accumulator. Accumulator Ready Baler will include Push Bar A-Arms and hardware.	823.00
4095		Less Push Bar For balers that will utilize Tractor Baler Automation a pushbar MUST be ordered with the machine.	In Base Price
		WRAPPING SYSTEM	
5500		Surface Wrap CoverEdge Surface Wrap, with Twine	In Base Price
		DISPLAYS	
1820		Less GreenStar Display	In Base Price
1825		GreenStar 3 2630 Display Does not include display harness (PF90687). Display shipped separately.	5,895.00
1826		4240 Universal Display Does not include display harness (BE32277).	2,495.00
		PACKAGE CONFIGURATIONS	
0935		0935 Round Baler Package 460R 0935 Round Baler Package 1. 0503 PRECUTTER Baler Configuration 2. 1020 1-3/8 In. 1000 RPM PTO Hookup (CV) with Cam Clutch 3. 1820 Less Display or 1823 BE32288 GS1800 Display or 1825 BE32315 GS3 2630 Display 4. 4000 Pushbar or 4050 Bale Accumulator Ready or 4095 Less Pushbar 5. 5500 CoverEdge Surface Wrap with Twine	No Added Cost
0936		0936 Round Baler Package 460R 0936 Round Baler Package 1. 0503 PRECUTTER Baler Configuration 2. 1030 1 3/4 In. 1000 RPM PTO Hookup (CV) with Cam Clutch 3. 1820 Less Display or 1823 BE32288 GS1800 Display or 1825 BE32315 GS3 2630 Display 4. 4000 Pushbar or 4050 Bale Accumulator Ready or 4095 Less Pushbar 5. 5500 CoverEdge Surface Wrap with Twine	No Added Cost

460R Round Baler Precutter

Continued

Code	Attachment Identifier	Description	List Price Suggested USD (\$)
		BRACKETS	
9748		ISOBUS Display Mounting Bracket For 30, 40, 50, 55, 60, or 70 Series Tractors.	183.00
9749		ISOBUS Display Mounting Bracket For 6000, 7000, and 8000 Series Tractors.	183.00
		HARNESSES	
9750		Auxiliary ISOBUS Harness For 30, 40, 50, 55, 60, or 70 Series Tractors or competitive tractor models without a current ISOBUS wiring harness installed. Requires a 3 terminal convenience outlet. Includes battery (AFH205692) harness and cab harness (AF205697). Due to restricted functionality, harness is recommended for Premium Round Baler use ONLY.	637.00
		KNIFE HOLDER	
8110		Knife Storage Holder Option is only available for the Precutter Configuration	54.00
		KNIVES	
9120		14 Knife Replacement Bundle	378.00
9122		14 Knife-Blank Filler Bundle If the Precutter will not be used to cut and size crop, these blanks can replace the knives to fill the void and keep material out of the floor to allow for easier installation of the knives at a later date.	302.00
		SIDE-SHEET ENHANCEMENTS	
9650		Side-Sheet Enhancement Kit Replaceable wear liners made from abrasion resistant steel. Intended for highly abrasive crops such as corn stalks and peanut hay. Includes liners and attaching hardware. Can be used to repair balers with already worn side-sheets.	1,736.00

ALLIED SUPPLIER INFORMATION

FOR TWINE OR BALEBIND-XL, COVEREDGE SURFACE WRAP, OR ZEBRA SURFACE WRAP CONTACT: TAMA USA

P.O. Box 506 Highway 61 & 155 Dubuque, IA 52001 Telephone: (800) 225-8946 Fax: (563) 583-3531

 $FOR\ PLATE\ TYPE\ BELT\ FASTENER\ TOOLING,\ PORTABLE\ BELT\ CUTTER,$

 $OR\ PORTABLE\ BELT\ SPLICE\ TOOLING\ CONTACT:$

MATO Corporation 124 Appalachian Drive Beckley, WV 25801 Telephone: (800) 344-6286 Fax: (304) 255-2501

FOR AUTOMATIC CHAIN OILER CONTACT: Suburban Machine & Manufacturing, Inc.

460R Round Baler Precutter

Code	Attachment Identifier	Description	List Price Suggested USD (\$)
		ALLIED SUPPLIER INFORMATIONContinued 301 Chelsea Road Monticello, MN 55362 Telephone: (800) 782-5752 (763) 295-5635 Fax: (763) 295-6601 www.gosuburban.com	
		FOR BALER'S CHOICE PRESERVATIVE, PRESERVATIVE APPLICATOR, AND NET WRAP LIGHT KIT CONTACT: Harvest Tec, Inc. P.O. Box 63 Hudson, WI 54016 Telephone: (715) 386-9100 Fax: (715) 386-9509	
		Refer to the Agricultural Sales Manual for additional information.	
		CUSTOMER GOLD KEY PROGRAMS	
		The Gold Key Customer Experience Tour is a personal guided tour that provides you with the unique opportunity to watch a machine similar to the one you are purchasing during its final stages of manufacturing. This tour can be scheduled by visiting goldkey.deere.com, a part of the Dealer Advertising Resources site.	
		WEAR PARTS BOX	
9660		Round Baler Wear Parts Box 25 of the most common wear parts for the John Deere 8, 9 and 0 Series 6 foot diameter balers. Comes in a durable box that can be kept in the truck or the shop.	2,436.00
		ATTACHMENTS FOR FIELD CONVERSION	
	BE32285	Bale Ejection Bale ramp Compatible with 459 Standard Round Baler. Requires 2200 PSI Tractor Hydraulics. Order BE32453 - Auxiliary Take-Up Arms if ordered as field installed attachment. Compatible with 4 ft x 5 ft Balers. Requires 2200 PSI Tractor Hydraulics.	1,852.40
	BE32453	Take up arms 459C Standard and PR Round Balers. Standard and PR Round Balers.	344.30
	BE32277	Baler Isobus Compatibility Tractor battery wiring harness for Non Isobus tractor For 30, 40, 50, 55, 60, or 70 Series Tractors or competitive tractor models without a current ISO Bus wiring harness installed. Requires a 3 terminal convenience outlet. Includes battery (AFH205692) harness and cab harness (AF205697). Due to restricted functionality, harness is recommended for Premium Round Baler use ONLY.	660.00

460R Round Baler Precutter

Code	Attachment Identifier	Description	List Price Suggested USD (\$)
		ATTACHMENTS FOR FIELD CONVERSIONContinued	
	BE31105	Crop Deflector Kits Crop deflector kit Included with balers ordered WITH CoverEdge Surface Wrap AND Regular pickup ONLY. Minimizes possible crop buildup in the corners of the rear gate. Recommended when baling cornstalks or other very dry, brittle crops. Can be field-installed on balers, new orders or previously shipped, built without factory-installed deflectors.	521.40
	BE23827	Density Control Variable core valve For all 450M and 550M configurations. For all 460M and 560M configurations. R Spec balers already have the Variable Core from the factory.	497.20
	BE32278	Displays Auxiliary International Standard Organization (ISO) Bus Harness For 6000, 7000, and 8000 Series Tractors without a current International Standard Organization (ISO) Bus wiring harness installed. Requires a 3 terminal convenience outlet. Includes battery harness (AFH205691) and cab harness (AFH205697). Due to restricted functionality harness is recommended for Premium Round Baler Use.	533.50
	BE30007	BaleTrak Pro Monitor less Mounting Brackets (order if second monitor is desired) "7" Series models. 1) Connects to Tractor 3-Terminal Convenience Outlet. For tractors not equipped with a Convenience Outlet, order AE50549, 3-Terminal Convenience Outlet Wiring Harness from Parts. 2) See Attachments for Field Conversion section to order Mounting Brackets.	1,716.00
	A53254	L Mount Bracket "5", "6", "7", "8", "9" and "0" Series models.	52.81
	A54171	Mounting Bracket for Console "5", "6" or "7" Series models.	49.40
	E88560	Mounting Bracket for Monitor, Display, and Controller John Deere Sound-Gard Body Cab Tractors "5", "6", "7" or "8" Series models.	55.72

460R Round Baler Precutter

Code	Attachment Identifier	Description	List Price Suggested USD (\$)
	BE23863	ATTACHMENTS FOR FIELD CONVERSIONContinued Mounting Brackets for Monitor, Display, and Controller 5000 or 6000 Series OS Tractors For mounting Electric Twine Control Module only to 5000 or 6000 Series Operator Station Tractor Roll-Over Protective Structure (ROPS). clamps to Roll-Over Protective Structure (ROPS).	97.90
		Ordering instructions for mounting Electric Twine Control Module:	
		For mounting the Electric Twine Control Module in John Deere 5000 (with Cab), 6000 and 7000 series Tractors with ComfortGard Cabs and on all 7000 series Open Station Tractors. Order the following brackets and hardware from parts: A54171, Console Mount Bracket 1 - 19M7784, Screw (M10 by 20) A53254, L Mount Bracket 2 - 19M7784, Screw (M10 by 20)	
		For mounting the Electric Twine Control Module in John Deere Tractors with Sound-Gard Body.	
		Ody. Oddr the following plate and hardware from parts: E88560, Console Plate 2 - 03H1701, Cge. Bolt (.25 by .75) 2 - 24H1657, Washer (.33 by 1.25 by .109) 2 - 14H952, Wing Nut (.25)	
		For mounting the Electric Twine Control Module on Open Station John Deere 5000 and 6000	
		Series Tractors. Order BE23863, Mounting Brackets (clamps on Roll-Over Protection Structure (ROPS) Support).	
		Also order the following brackets and hardware from parts: A54171, Console Mount Bracket 1 - 19M7784, Screw (M10 x 20) A53254, L Mount Bracket	
	BE23519	Mounting brackets for monitor or display controller - 5020, 5025, 6000, 7000, or 8000 Series Cab Tractors For mounting BaleTrak Pro monitor to 5020, 5025, 6000, 6005, 6010, 6015, 6020, 7000, 7010, 7020, or 8000 Series ComfortGard Cab Tractors.	90.20
	BE23599	Mounting brackets for monitor or display controller - John Deere Sound-Gard body cab tractors "6" or "7" Series models.	90.20
		For mounting BaleTrak Pro, BaleTrak Plus or BaleWatch monitor to John Deere tractors with Sound-Gard Body cab.	
	BE23864	Mounting brackets for monitor or display or controller - 5000 or 5010 Series Cab Tractor For mounting BaleTrak Pro Monitor to 5000 or 5010 series Cab Tractor.	97.90
	BE24231	Mounting brackets for monitor or display or controller - 5020 Series Isolated Open Operator Station (IOOS) Tractors For mounting BaleTrak Pro monitor to 5020 Series Isolated Open Operator Station Tractors ONLY.	126.50
	BE23840	Mounting brackets for monitor or display or controller - 6000 Series OS or 7000 Series Tractor For mounting BaleTrak Pro monitor to 6000 Series Operator Station Tractors (SN148721 and	100.10
		below) or ALL 7000 Series Tractors.	
	BE23862	Mounting brackets for monitor or display or controller - 6000, 6010, 6020 Series OS Tractors For mounting BaleTrak Pro monitor to 6000, 6010, or 6020 Series Open Operator Station Tractors (Standard Models SN148722 and above or Low Profile models SN148787 and above).	188.10

460R Round Baler Precutter

Code	Attachment Identifier	Description	List Price Suggested USD (\$)
	BE23963	ATTACHMENTS FOR FIELD CONVERSIONContinued Mounting brackets for monitor or display or controller - 6003, 6005, or 7005 Series OS Tractors "6" or "7" Series models. For mounting BaleTrak Pro monitor to 6403, 6603, 6405, 6605 or 7405 Open Operator Station Tractors.	207.90
	BE32317	Slip Clutch Alert and Automatic Compensation Requires BaleTrak Pro Monitor and MegaWidePlus or MegaTooth pickup. Included in MegaWidePlus (Code 3020) or MegaTooth Pickup (Code 3010) for MY2010 and later models. Included in base equipment for MY2010 and later models. Requires BaleTrak Pro Monitor and MegaWidePlus pickup. Included in MegaWidePlus Pickup (Code 3020) for MY2010 and later models.	346.50
	BE32327	Slip clutch alert and automatic compensation Requires BaleTrak Pro Monitor and MegaWidePlus or MegaTooth pickup. Included in MegaWidePlus (Code 3020) or MegaTooth Pickup (Code 3010) for MY2010 and newer models. Included in base equipment for MY2010 and later models. Requires BaleTrak Pro Monitor and MegaWidePlus pickup. Included in MegaWidePlus Pickup (Code 3020) for MY2010 and newer models.	402.60
	BE23622	Drawbar Rubber Drawbar Shield "6", "7" or "8" Series models.	60.50
	AL81724	Drawbar Drawbar Dropdown Lowers the height of drawbar by approximately 76 mm (3 In.).	503.80
	RE63147	Drawbar Dropdown For 7000 Series John Deere Tractors - 51 mm (2 In.) Drop. Not compatible with Hi-Crop models.	334.40
	TY15133	Fire Extinguisher Fire Extinguisher Mounting Bracket Required for TY25183. Also order four (4) 37M7058 Self-Tapping Screws from Parts. Required to mount TY25183 Fire Extinguisher. Also order (4) 37M7058 Self-Tapping Screws from Parts. Required for TY15132, TY15815, TY24793 or TY25183. Also order (4) 37M7058 Self-Tapping Screws from Parts.	64.16
	AFH207443	Fire Extinguisher Mounting Bracket Required to mount TY25183 Fire Extinguisher. Also order 03M7184, (5) 14M7298, (4) 19M7407, and (4) 24M7024 to mount bracket.	215.43
	TY25183	Fire Extinguisher, Water Type (United States and Canada) Requires TY15133 Mounting Bracket and (4) 37M7058 Self-Tapping Screws from Parts. Requires AFH207443 Mounting Bracket and 03M7184, (5) 14M7298, (4) 19M7407, and (4) 24M7024 to mount bracket. Requires TY15133, Mounting Bracket.	167.86
	BE32712	Gauge Wheels Complete Gauge Wheels, Arms, Hardware and decal for MegaWide Plus pickups Gauge Wheels and Arms for the Mega Wide Plus PIckup	282.70

460R Round Baler Precutter

Code	Attachment Identifier	Description	List Price Suggested USD (\$)
	BE31132	ATTACHMENTS FOR FIELD CONVERSIONContinued Gauge Wheel and Tire for Regular, MegaWide Plus and MegaWide HC2 Pickup This is just the wheel and tire that will fit on the Regular, MegaWide Plus and the MegaWide HC2 pickups.	151.80
	RE17282	Harnesses 7-terminal electrical outlet socket For tractor with no rear electrical outlet for implements.	97.90
	AE50549	Convenience Outlet (3-Pin) For use on tractors that do not have a convenience outlet or do not provide the required voltage for BaleTrak Pro Monitors through the tractor's convenience outlet. Wiring Harness connects directly to the battery.	98.02
	AA37254	Harness, Convenience Outlet For adapting "5" and "6" Series monitors/displays/controllers with 3-Terminal female connector to 2-Terminal female tractor convenience outlet. For adapting Electrical Controls to 2-Terminal Convenience Outlet. Not for use with BaleTrak Pro.	145.72
	AE50531	Harness, Convenience Outlet For adapting "5" and "6" Series monitors/displays/controllers with 2-Terminal male connectors to 3-Terminal female tractor convenience outlet.	110.87
	BE24260	Hitches Safety chain for towed equipment, 4535.924 kg (10,000 lb) Order from JD Ottumwa Works.	45.10
	SW700-1510	Hydraulic Pickup Lift Fasse Hydraulic Multiplier Valve 1) For tractors with only one Selective Control Valve (SCV). 2) Includes International Standard Organization (ISO) hydraulic couplers and switch box. 3) For non International Standard Organization (ISO) tractors, appropriate couplers will need to be ordered through Parts.	475.96
	AE52498	Hydraulics Hydraulic Pressure Reduction Kit for High Flow and High Pressure Tractors 435 or 535 Round Balers.	262.07
	BE32686	Knives 14 KNIFE BUNDLE REPLACEMENTS	415.80
	BE32685	21 KNIFE BUNDLE REPLACEMENTS	621.50
	BE24158	Miscellaneous Adjustable twine guide, left side 447/448, 457/458, 457SS/458SS Models Left-hand.	161.70
	BE32259	Auxiliary take-up roller For all 5 foot wide, "6", "7", "8", "9" and "0" Series models. Eliminates flipping and twisting of belts in hilly conditions.	597.30

460R Round Baler Precutter

Code	Attachment Identifier	Description	List Price Suggested USD (\$)
	BE32258	ATTACHMENTS FOR FIELD CONVERSIONContinued Auxiliary take-up roller For all 4 foot wide, "6", "7", "8", "9" and "0" Series models except the 459 Standard and 459 and 450E models. Eliminates flipping and twisting of belts in hilly conditions.	587.40
	BE22696	Bale counter Full kit includes bale counter and hardware to mount counter.	69.30
	BE32291	Bale ramp Compatible with 5 ft x 5 ft Balers. Requires 2200 PSI Tractor Hydraulics.	1,602.70
	BE32284	Bale ramp - Spring loaded Compatible with 4 ft x 5 ft Balers. Requires 2200 PSI Tractor Hydraulics.	1,399.20
	BE32448	BaleTrak Pro monitor LESS mounting brackets (order if second monitor is desired) 1) Connects to Tractor 3-Terminal Convenience Outlet. For tractors not equipped with a Convenience Outlet, order AE50549, 3-Terminal Convenience Outlet Wiring Harness from Parts. 2) See Attachments for Field Conversion section to order Mounting Brackets.	1,648.90
	BE32262	Drawbar Shield	60.50
	RE20352	Exterior Convex Rearview Mirror with Mounting Bracket for John Deere Tractors with Sound-Gard Body Order from Waterloo.	197.06
	BE23893	Gathering wheels Balers with Regular and MegaTooth Pickup ONLY. 6, 7, 8, 9 and 0 Series models with Regular and MegaTooth Pickup ONLY.	1,994.30
	BE23828	High moisture kit - 1.2192-m (4-ft.) wide 1.21 m (4 ft) Wide.	924.00
	BE23829	High moisture kit - 1.524-m (5-ft.) wide 1.52 m (5 ft) Wide.	924.00
	AE57344	Hitch Kit for 2 In. Thick Tractor Drawbar For adapting baler hitch to 2 In. thick tractor drawbars.	434.77
	TY16055	Implement Warning Lights	171.71
	AE43296	Lacer Vise for Extra Service Life Belt Fasteners	267.04
	BE23861	Mounting brackets for monitor or display or controller - 5000, 5010, or 5020 Series OS Tractors For mounting BaleTrak Pro monitor to 5000, 5010, or 5020 Series Open Operator Station Tractors (Straddle Mount Open Operator Station ONLY for 5020 Series models).	94.60
	BE32182	PTO Driveline, 1-3/4 In. 1000 RPM Telescoping Tractor Hookup with Slip Clutch For 8 Series Models and Older-435, 535, 466, 466 Silage, 566, 467, 467 Silage, 567, 468, 468 Silage, and 568 Models.	1,929.40
	BE32186	PTO Driveline, 1-3/8 In. 1000 RPM Telescoping Tractor Hookup with Slip Clutch For 8 Series Models and Older-435, 535, 466, 466 Silage, 566, 467, 467 Silage, 567, 468, 468 Silage, and 568 Models.	1,712.70

460R Round Baler Precutter

Code	Attachment Identifier	Description	List Price Suggested USD (\$)
	BE32185	ATTACHMENTS FOR FIELD CONVERSIONContinued PTO Driveline, 540 RPM Telescoping Tractor Hookup with Slip Clutch For 8 Series Models and Older - 435, 535, 466, 466 Silage, 566, 467, 467 Silage, 567, 468, 468 Silage and 568 Balers.	1,712.70
	BE31145	Pickup Gauge Wheels, Right and Left "6" or "7" Series models. Balers with Regular or MegaTooth Pickup ONLY.	712.80
	BE24261	Safety chain for towed equipment, 9071.8474 kg (20,000 lb)	93.50
	BE32141	Side-sheet enhancement kit Side enhancement sheets for 467 and 567 round balers only.	1,860.10
	BE31183	Silage special kit - 1.2192-m (4-ft.) wide Includes staggered belt roll auger kit and starter roll scraper knife. Recommended for bailing silage hay and very dry britte crops. For 456, 466, 457, 458 and 468 Models.	1,247.40
	BE24159	Variable core valve	497.20
	BE32298	Variable core valve Available only for machines ordered with option 5050 - Electric Tie.	477.40
	BE32241	Pickup Hydraulic pickup lift with down stop Balers with Regular Pickup ONLY. 1) Requires tractor equipped with two Selective Control Valve Functions, OR 2) Requires three Tractor Selective Control Valve Functions if baler has Hydraulic Twine Wrap.	625.90
	BE32240	Hydraulic pickup lift with down stop Balers with MegaWidePlus Pickup ONLY. 1) Requires tractor equipped with two Selective Control Valve Functions, OR 2) Requires three Tractor Selective Control Valve Functions if baler has Hydraulic Twine Wrap.	625.90
	BE32287	Power Take-off (Pto) Driveline Power take-off (PTO) driveline, 34.925-mm (1 3/8-in.) 1000 rpm telescoping tractor hookup with cam clutch 469, 569 premium Baler models.	2,252.80
	BE32271	Power take-off (PTO) driveline, 34.925-mm (1 3/8-in.) 1000 rpm telescoping tractor hookup with slip clutch For 9 Series - 469, 469 Silage, 569 and 559 Silage Balers.	1,811.70
	BE32272	Power take-off (PTO) driveline, 44.45-mm (1 3/4-in.) 1000 rpm telescoping tractor hookup with slip clutch Driveshaft with friction clutch 1 3/4" 1000 RPM - 467, 567, 468, 468S, 568, 569, 569SS	2,007.50
	BE32286	Power take-off (PTO) driveline, 540 rpm telescoping tractor hookup with cam clutch 469, 569 premium Baler models.	2,252.80
	BE32270	Power take-off (PTO) driveline, 540 rpm telescoping tractor hookup with slip clutch For 9 Series - 459, 459 Silage, 559, 559 Silage, 469, 469 Silage, 569 and 569 Silage Balers.	1,823.80

460R Round Baler Precutter

Code	Attachment Identifier	Description	List Price Suggested USD (\$)
		ATTACHMENTS FOR FIELD CONVERSIONContinued	
	BE32101	Side-sheet Enhancements Side-sheet enhancement kit For 468, 468 Silage Special, 568, 469, 469 Silage Special, 569, 460M and 560M Dry and Silage configurations. Replaceable wear liners made from abrasion resistant steel. Intended for highly abrasive crops such as corn stalks and peanut hay. Includes liners and attaching hardware. Can be used to repair balers with already worn side-sheets.	1,909.60
	BE32442	Silage Special Kits Silage special kit - 1.2192-m (4-ft.) wide Includes staggered belt roll auger kit and starter roll scraper knife. Recommended for baling Silage hay and very dry brittle crops.	1,885.40
	BE32443	Silage special kit - 1.524-m (5-ft.) wide Includes staggered belt roll auger kit and starter roll scraper knife. Recommended for baling Silage hay and very dry brittle crops.	2,080.10
	BE32551	Surface Wrap Premium b-wrap kit The B-wrap Kit is required to use B-wrap material. Balers must be Model Year 2013 or Model Year 2014, 469 or 569 Premium Round Balers with an International Standard Organization (ISO) BUS monitor. *Note: The Premium B-wrap kit is factory installed on all Model Year 2015, 469 and 569 Premium Round Balers. See www.ambraco.com for more details regarding the B-Wrap material only.	474.10
	BE32467	Standard b-wrap kit The B-wrap kit is required to use B-wrap material. Balers must be 7, 8, or 9 Series (non premium) with a BaleTrak Pro monitor. The speed compensation/slip clutch alert kit is also required. This kit will also accommodate 0 Series Round balers. Wiring harnesses for the 0 Series comes from the factory with the B-Wrap integration and not all of this kit will be used for the 0 series balers ONLY. See www.ambraco.com for more details regarding the B-Wrap material only.	474.10
	BE24157	Twine Wrap Adjustable twine guides (includes left and right-hand twine guides) <i>Left-hand and right-hand.</i> 547, 557 and 558, 567 and 568 Model.	218.90
	BE31125	Wheels And Tires 21.5 L - 16.1 in. Hi-flotation tire conversion For MegaWide or MegaWidePlus Pickups ONLY. Will cause feeding problems with Regular or MegaTooth Pickups. Includes set of 21.5L-16.1 in. tires/wheels, required 8-bolt hub and spindle assemblies, and attaching parts.	4,516.60

550M Round Baler

Equipment for Base Machine

61.6 In. (1565mm) Wide Up to 60 In. (1829mm) Diameter Bale Weighing up to 2200 lb. (998kg)

Eight 7 In. (178mm) Wide, DiamondTough Triple Weave Belts Diamond Tread Friction Surface Belts

Mato, Plate-Type Belt Splices

Regular Pickup: 61.4 In. (1.6 M), Inside 71 In. (1.8 M), Flare to Flare

Roller Chain with V-Belt Drive

Four-Bar Pickup Reel

96 Teeth

Adjustable Hay Compressors

Adjustable Height Control

Side Flare Crop Guides

Constant Velocity 540 RPM PTO Tractor Hookup - Free-Rotation, Lockback Collar, Slip Clutch Protected

Adjustable Hydraulic Density Control with Pressure Gauge

Large Feed Opening Powered Roundbar Starter Roll

Staggered Belt

Roll Bearing Protectors

Electric Twine Wrap-Double Arm Adjustable,

Self-Activated Visual Twine Movement Indicator Adjustable Twine Guides

Eight Ball Twine Storage

14L x 16.1, 8PR Hi-Flotation Tires

Adjustable Wheel Spindles

Screw-type Jack Mechanical Bale Diameter Indicator Hinged Shields Hydraulic Gate Lockout Flashing Warning Lights with Turning Signal 10,000 lbs. (45 kN) Safety Chain Bale-Trak Pro Monitor/Controller: (Less Mounting Brackets) Monitor Functions: Gate Latched-Ready Bale Shape Indicators Near Full Size Alert Full Bale Alarm Bale Full-Size Wrap Started Oversize Bale Alert Gate Partially Open-Stop Display Bale Size Out of Net Net Cutoff Selection of Twine or Net On Board Diagnostics Bale Counter Low Voltage Indicator Display Error Codes Bale Size Calibration Manual Actuator Movement with Electronic Bypass Controller Functions: Net or Twine Application Auto Wrap Cycle Control of Bale Size Control of Twine Spacing/Net Wraps Number of End Wraps End Wrap Location Control of Soft Core (Connects to Tractor 3-Terminal Convenience Outlet) For tractors not equipped with a Convenience Outlet, order AE50549, 3-Terminal Convenience Outlet Wiring Harness from Parts. Balers equipped with Hydraulic Pickup Lift require tractor with two SCV's.

List Dalas

Code	Attachment Identifier	Description	List Price Suggested USD (\$)
		Select One Code From Each Required Category	
		BASE MACHINE	
2460E		550M Round Baler	36,314.00
		DESTINATION	
0202		North America United States	In Base Price
0184		Canada	No Added Cost
		OPERATOR'S MANUAL AND DECALS	
0409		English	In Base Price
0443		English/Spanish (U.S. ONLY) English and Spanish operator manual and bilingual decals.	No Added Cost
0413		French (Canada ONLY)	No Added Cost

550M Round Baler

Code	Attachment Identifier	Description	List Price Suggested USD (\$)
		OPERATOR'S MANUAL AND DECALSContinued French operator manual and text free decals.	
0437		Spanish Spanish operator manual and text free decals.	No Added Cost
0448		English No Text English operator manual and text free decals.	No Added Cost
		BALER CONFIGURATION	
0501		Dry Hay Baler Configuration 550M Dry Hay Baler Configuration	In Base Price
0502		SILAGE Baler Configuration 550M Silage Baler Configuration SILAGE IDENTIFIER DECALS Auger, 550 Silage Kit	2,367.00
		WRAPPING SYSTEM	
5500		Surface Wrap CoverEdge Surface Wrap, with Twine	7,313.00
5595		Twine Wrap Twine Only, Less CoverEdge Surface Wrap	In Base Price
		WHEELS AND TIRES	
2020		14L x 16.1 in., 8 PR HiFlow tires	In Base Price
2030		21.5L - 16.1 in. Hi-Flotation Tires	1,691.00
		PICKUP	
3000		Regular Pickup Includes Gate Crop Deflector when ordered WITH CoverEdge Surface Wrap (Code 5500). See Gate Crop Deflector Kit (BE31105) in 'Attachments for Field Conversion' section for orders LESS CoverEdge Surface Wrap (Code 5595).	In Base Price
3020		MegaWidePlus Pickup With Slip-Clutch Alert and Compensation Includes Pickup Gauge Wheels, Right and Left. Includes Pickup Gauge Wheels, Right and Left.	4,964.00
		PACKAGE CONFIGURATIONS	
0901		0901 Round Baler Package 550M 0901 Round Baler Package 1. 0501 DRY HAY Baler Configuration 2. 2020 14L x 16.1, 8PR, Hi-Flo Tires 3. 3000 Regular Pickup 4. 5595 Less Surface Wrap	No Added Cost

550M Round Baler

Continued

Code	Attachment Identifier	Description	List Price Suggested USD (\$)
0902		PACKAGE CONFIGURATIONSContinued 0902 Round Baler Package 550M 0902 Round Baler Package 1. 0501 DRY HAY Baler Configuration 2. 2020 14L x 16.1, 8PR, Hi-Flo Tires 3. 3020 Wide Pickup 4. 5595 Less Surface Wrap	No Added Cost
0920		 920 Round Baler Package 550M 0920 Round Baler Package 0501 DRY HAY Baler Configuration or 0502 SILAGE Baler Configuration 2020 14L x 16.1, 8PR, Hi-Flo Tires 3020 Wide Pickup 5500 CoverEdge Surface Wrap 	No Added Cost
0921		0921 Round Baler Package 550M 0921 Round Baler Package 1. 0501 DRY HAY Baler Configuration or 0502 SILAGE Baler Configuration 2. 2030 21.5 - 16.1 8 Ply Tires 3. 3020 Wide Pickup 4. 5500 CoverEdge Surface Wrap	No Added Cost
9003		BALE EJECTION Bale Ramp Compatible with 4 ft x 5 ft and 5 ft x 5 ft Balers. Requires 2200 PSI Tractor Hydraulics.	1,544.00
8167		B-WRAP B-Wrap Factory Installed B-Wrap Kit	390.00
9006		TWINE WRAP Adjustable Twine Guide Left Hand Left-hand and right-hand.	199.00
9011		DISPLAYS Mounting Brackets for Monitor or Display or Controller - 5020, 5025, 6000, 7000, or 8000 Series Cab Tractors For mounting BaleTrak Pro monitor to 5020, 5025, 6000, 6005, 6010, 6015, 6020, 7000, 7010, 7020, or 8000 Series Cab Tractors.	82.00
9012		Mounting Brackets for Monitor or Display Controller - John Deere Sound-Gard Body Cab Tractors For mounting BaleTrak Pro monitor to John Deere tractors with Sound-Gard Body cab.	82.00
9013		Mounting Brackets for Monitor or Display or Controller - 5000, 5010, or 5020 Series OS Tractors For mounting BaleTrak Pro monitor to 5000, 5010, or 5020 Series Open Operator Station Tractors (Straddle Mount Open Operator Station ONLY for 5020 Series models).	91.00

PICKUP

550M Round Baler

Continued

Code	Attachment Identifier	Description	List Price Suggested USD (\$)
9002		PICKUPContinued Gathering Wheels Balers with Regular and MegaTooth Pickup ONLY.	1,813.00
9004		Pickup Gauge Wheels, Right and Left Balers with Regular Pickup ONLY. For Balers with Regular or MegaTooth Pickups.	648.00
9001		Hydraulic Pickup Lift with Down Stop Balers with MegaWidePlus Pickup ONLY. Requires tractor equipped with two Selective Control Valve Functions. Balers with MegaWidePlus Pickup ONLY. 1) Requires tractor equipped with two Selective Control Valve Functions, OR 2) Requires three Tractor Selective Control Valve Functions if baler has Hydraulic Twine Wrap.	569.00
9000		Hydraulic Pickup Lift with Down Stop Balers with Regular Pickup ONLY. Requires tractor equipped with two Selective Control Valve Functions. Balers with Regular Pickup ONLY. 1) Requires tractor equipped with two Selective Control Valve Functions, OR 2) Requires three Tractor Selective Control Valve Functions if baler has Hydraulic Twine Wrap.	569.00
9008		HIGH MOISTURE KITS High Moisture Kit 1.52 m (5 ft) Wide. 1.21 m (4 ft) Wide. Includes starter roll scraper knife and #13 roll scraper.	840.00
9014		DENSITY CONTROL Variable Core Valve For 466, 566, 467, 567, 468, 568, 469, 569, 460 and 560 Models. Available only for machines ordered with option 5050-Electric Tie.	452.00
		ALLIED SUPPLIER INFORMATION FOR TWINE OR BALEBIND-XL, COVEREDGE SURFACE WRAP, OR ZEBRA SURFACE WRAP CONTACT: TAMA USA P.O. Box 506 Highway 61 & 155 Dubuque, IA 52001 Telephone: (800) 225-8946 Fax: (563) 583-3531 FOR PLATE TYPE BELT FASTENER TOOLING, PORTABLE BELT CUTTER, OR PORTABLE BELT SPLICE TOOLING CONTACT: MATO Corporation 124 Appalachian Drive Beckley, WV 25801 Telephone: (800) 344-6286 Fax: (304) 255-2501	

FOR AUTOMATIC CHAIN OILER CONTACT:

Suburban Machine & Manufacturing, Inc.

Fax: (304) 255-2501

550M Round Baler

Continued

			List Price
	Attachment		Suggested
Code	Identifier	Description	USD (\$)

ALLIED SUPPLIER INFORMATION ...Continued...

301 Chelsea Road Monticello, MN 55362 Telephone: (800) 782-5752 (763) 295-5635 Fax: (763) 295-6601 www.gosuburban.com

 $FOR \ BALER'S \ CHOICE \ PRESERVATIVE, \ PRESERVATIVE \ APPLICATOR,$

AND NET WRAP LIGHT KIT CONTACT:

Harvest Tec, Inc. P.O. Box 63 Hudson, WI 54016 Telephone: (715) 386-9100 Fax: (715) 386-9509

Refer to the Agricultural Sales Manual for additional information.

CUSTOMER GOLD KEY PROGRAMS

The Gold Key Customer Experience Tour is a personal guided tour that provides you with the unique opportunity to watch a machine similar to the one you are purchasing during its final stages of manufacturing. This tour can be scheduled by visiting goldkey.deere.com, a part of the Dealer Advertising Resources site.

ATTACHMENTS FOR FIELD CONVERSION

BE32285	Bale Ejection Bale ramp Compatible with 459 Standard Round Baler. Requires 2200 PSI Tractor Hydraulics. Order BE32453 - Auxiliary Take-Up Arms if ordered as field installed attachment. Compatible with 4 ft x 5 ft Balers. Requires 2200 PSI Tractor Hydraulics.	1,852.40
BE32453	Take up arms 459C Standard and PR Round Balers. Standard and PR Round Balers.	344.30
BE32277	Baler Isobus Compatibility Tractor battery wiring harness for Non Isobus tractor For 30, 40, 50, 55, 60, or 70 Series Tractors or competitive tractor models without a current ISO Bus wiring harness installed. Requires a 3 terminal convenience outlet. Includes battery (AFH205692) harness and cab harness (AF205697). Due to restricted functionality, harness is recommended for Premium Round Baler use ONLY.	660.00
BE31105	Crop Deflector Kits Crop deflector kit Included with balers ordered WITH CoverEdge Surface Wrap AND Regular pickup ONLY. Minimizes possible crop buildup in the corners of the rear gate. Recommended when baling cornstalks or other very dry, brittle crops. Can be field-installed on balers, new orders or previously shipped, built without factory-installed deflectors.	521.40

550M Round Baler

Code	Attachment Identifier	Description	List Price Suggested USD (\$)
		ATTACHMENTS FOR FIELD CONVERSIONContinued	
	BE23827	Density Control Variable core valve For all 450M and 550M configurations. For all 460M and 560M configurations. R Spec balers already have the Variable Core from the factory.	497.20
	BE32278	Displays Auxiliary International Standard Organization (ISO) Bus Harness For 6000, 7000, and 8000 Series Tractors without a current International Standard Organization (ISO) Bus wiring harness installed. Requires a 3 terminal convenience outlet. Includes battery harness (AFH205691) and cab harness (AFH205697). Due to restricted functionality harness is recommended for Premium Round Baler Use.	533.50
	BE30007	BaleTrak Pro Monitor less Mounting Brackets (order if second monitor is desired) "7" Series models. 1) Connects to Tractor 3-Terminal Convenience Outlet. For tractors not equipped with a Convenience Outlet, order AE50549, 3-Terminal Convenience Outlet Wiring Harness from Parts. 2) See Attachments for Field Conversion section to order Mounting Brackets.	1,716.00
	A53254	L Mount Bracket "5", "6", "7", "8", "9" and "0" Series models.	52.81
	A54171	Mounting Bracket for Console "5", "6" or "7" Series models.	49.40
	E88560	Mounting Bracket for Monitor, Display, and Controller John Deere Sound-Gard Body Cab Tractors "5", "6", "7" or "8" Series models.	55.72

550M Round Baler

Code	Attachment Identifier	Description	List Price Suggested USD (\$)
	BE23863	ATTACHMENTS FOR FIELD CONVERSIONContinued Mounting Brackets for Monitor, Display, and Controller 5000 or 6000 Series OS Tractors For mounting Electric Twine Control Module only to 5000 or 6000 Series Operator Station Tractor Roll-Over Protective Structure (ROPS). clamps to Roll-Over Protective Structure (ROPS).	97.90
		Ordering instructions for mounting Electric Twine Control Module:	
		For mounting the Electric Twine Control Module in John Deere 5000 (with Cab), 6000 and 7000 series Tractors with ComfortGard Cabs and on all 7000 series Open Station Tractors. Order the following brackets and hardware from parts: A54171, Console Mount Bracket 1 - 19M7784, Screw (M10 by 20) A53254, L Mount Bracket 2 - 19M7784, Screw (M10 by 20)	
		For mounting the Electric Twine Control Module in John Deere Tractors with Sound-Gard Body.	
		Ody. Oddr the following plate and hardware from parts: E88560, Console Plate 2 - 03H1701, Cge. Bolt (.25 by .75) 2 - 24H1657, Washer (.33 by 1.25 by .109) 2 - 14H952, Wing Nut (.25)	
		For mounting the Electric Twine Control Module on Open Station John Deere 5000 and 6000	
		Series Tractors. Order BE23863, Mounting Brackets (clamps on Roll-Over Protection Structure (ROPS) Support).	
		Also order the following brackets and hardware from parts: A54171, Console Mount Bracket 1 - 19M7784, Screw (M10 x 20) A53254, L Mount Bracket	
	BE23519	Mounting brackets for monitor or display controller - 5020, 5025, 6000, 7000, or 8000 Series Cab Tractors For mounting BaleTrak Pro monitor to 5020, 5025, 6000, 6005, 6010, 6015, 6020, 7000, 7010, 7020, or 8000 Series ComfortGard Cab Tractors.	90.20
	BE23599	Mounting brackets for monitor or display controller - John Deere Sound-Gard body cab tractors "6" or "7" Series models.	90.20
		For mounting BaleTrak Pro, BaleTrak Plus or BaleWatch monitor to John Deere tractors with Sound-Gard Body cab.	
	BE23864	Mounting brackets for monitor or display or controller - 5000 or 5010 Series Cab Tractor For mounting BaleTrak Pro Monitor to 5000 or 5010 series Cab Tractor.	97.90
	BE24231	Mounting brackets for monitor or display or controller - 5020 Series Isolated Open Operator Station (IOOS) Tractors For mounting BaleTrak Pro monitor to 5020 Series Isolated Open Operator Station Tractors ONLY.	126.50
	BE23840	Mounting brackets for monitor or display or controller - 6000 Series OS or 7000 Series Tractor For mounting BaleTrak Pro monitor to 6000 Series Operator Station Tractors (SN148721 and	100.10
		below) or ALL 7000 Series Tractors.	
	BE23862	Mounting brackets for monitor or display or controller - 6000, 6010, 6020 Series OS Tractors For mounting BaleTrak Pro monitor to 6000, 6010, or 6020 Series Open Operator Station Tractors (Standard Models SN148722 and above or Low Profile models SN148787 and above).	188.10

550M Round Baler

Code	Attachment Identifier	Description	List Price Suggested USD (\$)
	BE23963	ATTACHMENTS FOR FIELD CONVERSIONContinued Mounting brackets for monitor or display or controller - 6003, 6005, or 7005 Series OS Tractors "6" or "7" Series models. For mounting BaleTrak Pro monitor to 6403, 6603, 6405, 6605 or 7405 Open Operator Station Tractors.	207.90
	BE32317	Slip Clutch Alert and Automatic Compensation Requires BaleTrak Pro Monitor and MegaWidePlus or MegaTooth pickup. Included in MegaWidePlus (Code 3020) or MegaTooth Pickup (Code 3010) for MY2010 and later models. Included in base equipment for MY2010 and later models. Requires BaleTrak Pro Monitor and MegaWidePlus pickup. Included in MegaWidePlus Pickup (Code 3020) for MY2010 and later models.	346.50
	BE32327	Slip clutch alert and automatic compensation Requires BaleTrak Pro Monitor and MegaWidePlus or MegaTooth pickup. Included in MegaWidePlus (Code 3020) or MegaTooth Pickup (Code 3010) for MY2010 and newer models. Included in base equipment for MY2010 and later models. Requires BaleTrak Pro Monitor and MegaWidePlus pickup. Included in MegaWidePlus Pickup (Code 3020) for MY2010 and newer models.	402.60
	BE23622	Drawbar Rubber Drawbar Shield "6", "7" or "8" Series models.	60.50
	AL81724	Drawbar Drawbar Dropdown Lowers the height of drawbar by approximately 76 mm (3 In.).	503.80
	RE63147	Drawbar Dropdown For 7000 Series John Deere Tractors - 51 mm (2 In.) Drop. Not compatible with Hi-Crop models.	334.40
	TY15133	Fire Extinguisher Fire Extinguisher Mounting Bracket Required for TY25183. Also order four (4) 37M7058 Self-Tapping Screws from Parts. Required to mount TY25183 Fire Extinguisher. Also order (4) 37M7058 Self-Tapping Screws from Parts. Required for TY15132, TY15815, TY24793 or TY25183. Also order (4) 37M7058 Self-Tapping Screws from Parts.	64.16
	AFH207443	Fire Extinguisher Mounting Bracket Required to mount TY25183 Fire Extinguisher. Also order 03M7184, (5) 14M7298, (4) 19M7407, and (4) 24M7024 to mount bracket.	215.43
	TY25183	Fire Extinguisher, Water Type (United States and Canada) Requires TY15133 Mounting Bracket and (4) 37M7058 Self-Tapping Screws from Parts. Requires AFH207443 Mounting Bracket and 03M7184, (5) 14M7298, (4) 19M7407, and (4) 24M7024 to mount bracket. Requires TY15133, Mounting Bracket.	167.86
	BE32712	Gauge Wheels Complete Gauge Wheels, Arms, Hardware and decal for MegaWide Plus pickups Gauge Wheels and Arms for the Mega Wide Plus PIckup	282.70

550M Round Baler

Code	Attachment Identifier	Description	List Price Suggested USD (\$)
	BE31132	ATTACHMENTS FOR FIELD CONVERSIONContinued Gauge Wheel and Tire for Regular, MegaWide Plus and MegaWide HC2 Pickup This is just the wheel and tire that will fit on the Regular, MegaWide Plus and the MegaWide HC2 pickups.	151.80
	RE17282	Harnesses 7-terminal electrical outlet socket For tractor with no rear electrical outlet for implements.	97.90
	AE50549	Convenience Outlet (3-Pin) For use on tractors that do not have a convenience outlet or do not provide the required voltage for BaleTrak Pro Monitors through the tractor's convenience outlet. Wiring Harness connects directly to the battery.	98.02
	AA37254	Harness, Convenience Outlet For adapting "5" and "6" Series monitors/displays/controllers with 3-Terminal female connector to 2-Terminal female tractor convenience outlet. For adapting Electrical Controls to 2-Terminal Convenience Outlet. Not for use with BaleTrak Pro.	145.72
	AE50531	Harness, Convenience Outlet For adapting "5" and "6" Series monitors/displays/controllers with 2-Terminal male connectors to 3-Terminal female tractor convenience outlet.	110.87
	BE24260	Hitches Safety chain for towed equipment, 4535.924 kg (10,000 lb) Order from JD Ottumwa Works.	45.10
	SW700-1510	Hydraulic Pickup Lift Fasse Hydraulic Multiplier Valve 1) For tractors with only one Selective Control Valve (SCV). 2) Includes International Standard Organization (ISO) hydraulic couplers and switch box. 3) For non International Standard Organization (ISO) tractors, appropriate couplers will need to be ordered through Parts.	475.96
	AE52498	Hydraulics Hydraulic Pressure Reduction Kit for High Flow and High Pressure Tractors 435 or 535 Round Balers.	262.07
	BE32686	Knives 14 KNIFE BUNDLE REPLACEMENTS	415.80
	BE32685	21 KNIFE BUNDLE REPLACEMENTS	621.50
	BE24158	Miscellaneous Adjustable twine guide, left side 447/448, 457/458, 457SS/458SS Models Left-hand.	161.70
	BE32259	Auxiliary take-up roller For all 5 foot wide, "6", "7", "8", "9" and "0" Series models. Eliminates flipping and twisting of belts in hilly conditions.	597.30

550M Round Baler

Code	Attachment Identifier	Description	List Price Suggested USD (\$)
	BE32258	ATTACHMENTS FOR FIELD CONVERSIONContinued Auxiliary take-up roller For all 4 foot wide, "6", "7", "8", "9" and "0" Series models except the 459 Standard and 459 and 450E models. Eliminates flipping and twisting of belts in hilly conditions.	587.40
	BE22696	Bale counter Full kit includes bale counter and hardware to mount counter.	69.30
	BE32291	Bale ramp Compatible with 5 ft x 5 ft Balers. Requires 2200 PSI Tractor Hydraulics.	1,602.70
	BE32284	Bale ramp - Spring loaded Compatible with 4 ft x 5 ft Balers. Requires 2200 PSI Tractor Hydraulics.	1,399.20
	BE32448	BaleTrak Pro monitor LESS mounting brackets (order if second monitor is desired) 1) Connects to Tractor 3-Terminal Convenience Outlet. For tractors not equipped with a Convenience Outlet, order AE50549, 3-Terminal Convenience Outlet Wiring Harness from Parts. 2) See Attachments for Field Conversion section to order Mounting Brackets.	1,648.90
	BE32262	Drawbar Shield	60.50
	RE20352	Exterior Convex Rearview Mirror with Mounting Bracket for John Deere Tractors with Sound-Gard Body Order from Waterloo.	197.06
	BE23893	Gathering wheels Balers with Regular and MegaTooth Pickup ONLY. 6, 7, 8, 9 and 0 Series models with Regular and MegaTooth Pickup ONLY.	1,994.30
	BE23828	High moisture kit - 1.2192-m (4-ft.) wide $1.21\ m\ (4\ ft)\ Wide.$	924.00
	BE23829	High moisture kit - 1.524-m (5-ft.) wide $1.52 \ m \ (5 \ ft) \ Wide.$	924.00
	AE57344	Hitch Kit for 2 In. Thick Tractor Drawbar For adapting baler hitch to 2 In. thick tractor drawbars.	434.77
	TY16055	Implement Warning Lights	171.71
	AE43296	Lacer Vise for Extra Service Life Belt Fasteners	267.04
	BE23861	Mounting brackets for monitor or display or controller - 5000, 5010, or 5020 Series OS Tractors For mounting BaleTrak Pro monitor to 5000, 5010, or 5020 Series Open Operator Station Tractors (Straddle Mount Open Operator Station ONLY for 5020 Series models).	94.60
	BE32182	PTO Driveline, 1-3/4 In. 1000 RPM Telescoping Tractor Hookup with Slip Clutch For 8 Series Models and Older-435, 535, 466, 466 Silage, 566, 467, 467 Silage, 567, 468, 468 Silage, and 568 Models.	1,929.40
	BE32186	PTO Driveline, 1-3/8 In. 1000 RPM Telescoping Tractor Hookup with Slip Clutch For 8 Series Models and Older-435, 535, 466, 466 Silage, 566, 467, 467 Silage, 567, 468, 468 Silage, and 568 Models.	1,712.70

550M Round Baler

Code	Attachment Identifier	Description	List Price Suggested USD (\$)
	BE32185	ATTACHMENTS FOR FIELD CONVERSIONContinued PTO Driveline, 540 RPM Telescoping Tractor Hookup with Slip Clutch For 8 Series Models and Older - 435, 535, 466, 466 Silage, 566, 467, 467Silage, 567, 468, 468 Silage and 568 Balers.	1,712.70
	BE31145	Pickup Gauge Wheels, Right and Left "6" or "7" Series models. Balers with Regular or MegaTooth Pickup ONLY.	712.80
	BE24261	Safety chain for towed equipment, 9071.8474 kg (20,000 lb)	93.50
	BE31183	Silage special kit - 1.2192-m (4-ft.) wide Includes staggered belt roll auger kit and starter roll scraper knife. Recommended for bailing silage hay and very dry britte crops. For 456, 466, 457, 458 and 468 Models.	1,247.40
	BE24159	Variable core valve	497.20
	BE32298	Variable core valve Available only for machines ordered with option 5050 - Electric Tie.	477.40
	BE32310	Pickup Corn cob filler plates 8, 9 and 0 Series Models only with MegaWide Pickup with Roller Baffle. For improved tooth life and prevention of corn cobs lodging in pickup. Not compatible to the HC2 Precutter feed system.	402.60
	BE32257	Corn stalk compression rack 8, 9 and 0 Series Models only with MegaWide Pickup with Roller Baffle. For improved capacity in chopped (fluffy) cornstalks. This is not compatible to the HC2 Precutter feed systems.	672.10
	BE32241	Hydraulic pickup lift with down stop Balers with Regular Pickup ONLY. 1) Requires tractor equipped with two Selective Control Valve Functions, OR 2) Requires three Tractor Selective Control Valve Functions if baler has Hydraulic Twine Wrap.	625.90
	BE32240	Hydraulic pickup lift with down stop Balers with MegaWidePlus Pickup ONLY. 1) Requires tractor equipped with two Selective Control Valve Functions, OR 2) Requires three Tractor Selective Control Valve Functions if baler has Hydraulic Twine Wrap.	625.90
	BE31133	Regular Pickup Gauge Wheel kit Gauge Wheel and Arm attachment for Regular Pickups only.	324.50
	BE32287	Power Take-off (Pto) Driveline Power take-off (PTO) driveline, 34.925-mm (1 3/8-in.) 1000 rpm telescoping tractor hookup with cam clutch 469, 569 premium Baler models.	2,252.80
	BE32271	Power take-off (PTO) driveline, 34.925-mm (1 3/8-in.) 1000 rpm telescoping tractor hookup with slip clutch For 9 Series - 469, 469 Silage, 569 and 559 Silage Balers.	1,811.70

550M Round Baler

Code	Attachment Identifier	Description	List Price Suggested USD (\$)
	BE32286	ATTACHMENTS FOR FIELD CONVERSIONContinued Power take-off (PTO) driveline, 540 rpm telescoping tractor hookup with cam clutch 469, 569 premium Baler models.	2,252.80
	BE32270	Power take-off (PTO) driveline, 540 rpm telescoping tractor hookup with slip clutch For 9 Series - 459, 459 Silage, 559, 559 Silage, 469, 469 Silage, 569 and 569 Silage Balers.	1,823.80
	BE32101	Side-sheet Enhancements Side-sheet enhancement kit For 468, 468 Silage Special, 568, 469, 469 Silage Special, 569, 460M and 560M Dry and Silage configurations. Replaceable wear liners made from abrasion resistant steel. Intended for highly abrasive crops such as corn stalks and peanut hay. Includes liners and attaching hardware. Can be used to repair balers with already worn side-sheets.	1,909.60
	BE32442	Silage Special Kits Silage special kit - 1.2192-m (4-ft.) wide Includes staggered belt roll auger kit and starter roll scraper knife. Recommended for baling Silage hay and very dry brittle crops.	1,885.40
	BE32443	Silage special kit - 1.524-m (5-ft.) wide Includes staggered belt roll auger kit and starter roll scraper knife. Recommended for baling Silage hay and very dry brittle crops.	2,080.10
	BE32551	Surface Wrap Premium b-wrap kit The B-wrap Kit is required to use B-wrap material. Balers must be Model Year 2013 or Model Year 2014, 469 or 569 Premium Round Balers with an International Standard Organization (ISO) BUS monitor. *Note: The Premium B-wrap kit is factory installed on all Model Year 2015, 469 and 569 Premium Round Balers. See www.ambraco.com for more details regarding the B-Wrap material only.	474.10
	BE32467	Standard b-wrap kit The B-wrap kit is required to use B-wrap material. Balers must be 7, 8, or 9 Series (non premium) with a BaleTrak Pro monitor. The speed compensation/slip clutch alert kit is also required. This kit will also accommodate 0 Series Round balers. Wiring harnesses for the 0 Series comes from the factory with the B-Wrap integration and not all of this kit will be used for the 0 series balers ONLY. See www.ambraco.com for more details regarding the B-Wrap material only.	474.10
	BE24157	Twine Wrap Adjustable twine guides (includes left and right-hand twine guides) <i>Left-hand and right-hand.</i> 547, 557 and 558, 567 and 568 Model.	218.90
	BE31125	Wheels And Tires 21.5 L - 16.1 in. Hi-flotation tire conversion For MegaWide or MegaWidePlus Pickups ONLY. Will cause feeding problems with Regular or MegaTooth Pickups. Includes set of 21.5L-16.1 in. tires/wheels, required 8-bolt hub and spindle assemblies, and attaching parts.	4,516.60

450M Round Baler

Equipment for Base Machine

46.1 In. (1171 mm) Wide Up to 60 In. (1524 mm) Diameter Bale Weighing up to 1100 Lbs. (499 kg)

Six 7 In. (178mm) Wide, DiamondTough Triple Weave Relts

Diamond Tread Friction Surface Belts

Mato, Plate Type Belt Splices

Regular Pickup: 45.9 In. (1.2 M), Inside 55.5 In.

 $(1.4\ \mathrm{M})$, Flare to Flare

Roller Chain with V-Belt Drive

Four-Bar Pickup Reel

72 Teeth

Adjustable Hay Compressors

Adjustable Height Control

Side Flare Crop Guides

Constant Velocity 540 RPM PTO Tractor Hookup - Cat.

4,

Lockback Collar

Slip Clutch Protected

Fixed Hydraulic Density Control

Large Feed Opening Powered Roundbar Starter Roll

Staggered Belt

Roll Bearing Protectors

Double Electric Twine Arms

Visual Twine Movement Indicators

Six Ball Twine Storage

14L x 16.1, 8PR Hi Flotation Tires

Adjustable Wheel Spindles

Screw Type Jack

Mechanical Bale Size Indicator

Hydraulic Gate Lockout

Flashing Warning Lights with Turning Signal

10,000 Lb. (45 kN) Safety Chain

BaleTrak Pro Monitor/Controller: (Less Mounting

Brackets) Monitor Functions:

Gate Closed-Ready

Bale Shape Indicators

Near Full Size Alert

Full Bale Alarm

Bale Full Size-Wrap Started

Oversize Bale Alert

Gate Partially Open

Display Bale Size

Out of Net

Net Cutoff Selection of Twine or Net

On Board Diagnostics

Bale Counter

Low Voltage Indicator

Bale Size Calibration

Display Error Codes

Manual Actuator Movement with Electronic Bypass

Controller

Functions: Net or Twine Application

Auto Wrap Cycle Control of Bale Size

Control of Twine Spacing/Net Wraps

Number of End Wraps and End Wrap Location

Control of Soft Core

One Tractor Selective Control Valve is required when baler is equipped with BaleTrak Pro or BaleTrak Plus Monitor/Controller. Two Tractor Selective Control Valves are required when baler is equipped with BaleTrak Pro or BaleTrak Plus Monitor/Controller and Hydraulic Pickup Lift.

For tractors not equipped with a convenience outlet, order AFH210360, 3-Terminal Convenience Outlet Wiring Harness from Parts, see Attachments

for Field Conversion.

List Price
Attachment Suggested
Code Identifier Description USD (\$)

Select One Code From Each Required Category

450M Round Baler

Code	Attachment Identifier	Description	List Price Suggested USD (\$)
		BASE MACHINE	
2420E		450M Round Baler	32,515.00
		DESTINATION	
0202		North America United States	In Base Price
0184		Canada	No Added Cost
		OPERATOR'S MANUAL AND DECALS	
0409		English	No Added Cost
0443		English/Spanish (U.S. ONLY) English and Spanish operator manual and bilingual decals.	No Added Cost
0413		French (Canada ONLY) French operator manual and text free decals.	No Added Cost
0437		Spanish Spanish operator manual and text free decals.	No Added Cost
0448		English No Text English operator manual and text free decals.	No Added Cost
		BALER CONFIGURATION	
0501		Dry Hay Baler Configuration 450M Dry Hay Baler Configuration 1.8M MegaWide Plus Pickup COMMON, ADJUSTABLE CLEVIS SLIP CLUTCH ALERT Bale Trac Pro Display MegaWide Plus Rotor MegaWide Plus Baffle and Compression Rack TWINE	In Base Price
0502		SILAGE Baler Configuration 450M Silage Baler Configuration 4X5 MAIN FRAME BASE/SILAGE AUGER, 450 SILAGE PARTS TONGUE, COMMON, ADJUSTABLE CLEVIS Bale Trac Pro Display SILAGE IDENTIFIER DECALS SLIP CLUTCH ALERT	2,367.00
		POWER TAKE-OFF (PTO) DRIVELINE	
1010		540 rpm Power Take-Off (PTO) Hookup With Slip Clutch	In Base Price
1020		35 mm (1-3/8 in.) 1000 rpm Power Take-Off (PTO) Hookup With Slip Clutch	No Added Cost

450M Round Baler

Code	Attachment Identifier	Description	List Price Suggested USD (\$)
		WRAPPING SYSTEM	
5500		Surface Wrap CoverEdge Surface Wrap, with Twine	6,477.00
5595		Twine Wrap Twine Only, Less CoverEdge Surface Wrap	In Base Price
		WHEELS AND TIRES	
2020		14L x 16.1 in., 8 PR HiFlow tires	In Base Price
2030		21.5L - 16.1 in. Hi-Flotation Tires	1,691.00
2010		11L - 14 in., 8 PR Tires	-972.00
		PICKUP	
3000		Regular Pickup Includes Gate Crop Deflector when ordered WITH CoverEdge Surface Wrap (Code 5500). See Gate Crop Deflector Kit (BE31105) in 'Attachments for Field Conversion' section for orders LESS CoverEdge Surface Wrap (Code 5595).	In Base Price
3020		MegaWidePlus Pickup With Slip-Clutch Alert and Compensation Includes Pickup Gauge Wheels, Right and Left. Includes Pickup Gauge Wheels, Right and Left.	4,563.00
		PACKAGE CONFIGURATIONS	
0901		0901 Round Baler Package 450M 0901 Round Baler Package 1. 0501 DRY HAY Baler Configuration 2. 1010 540 Slip Clutch 3. 2010 11L - 14, 8-PR Tires 4. 3000 Regular Pickup 5. 5595 Less Surface Wrap	No Added Cost
0902		0902 Round Baler Package 450M 0902 Round Baler Package 1. 0501 DRY HAY Baler Configuration 2. 1010 540 Slip Clutch 3. 2020 14L x 16.1, 8PR, Hi-Flo Tires 4. 3000 Regular Pickup 5. 5500 CoverEdge Surface Wrap with Twine	No Added Cost
0920		920 Round Baler Package 450M 0920 Round Baler Package 1. 0501 DRY HAY Baler Configuration or 0502 SILAGE Baler Configuration 2. 1010 540 Slip Clutch 3. 2020 14L x 16.1, 8PR, Hi-Flo Tires 4. 3020 Wide Pickup 5. 5595 Less Surface Wrap	No Added Cost
0921		0921 Round Baler Package 450M 0921 Round Baler Package 1. 0501 DRY HAY Baler Configuration or 0502 SILAGE Baler Configuration 2. 1010 540 RPM PTO Hookup (CV) with Slip Clutch	No Added Cost

450M Round Baler

Code	Attachment Identifier	Description	List Price Suggested USD (\$)
		PACKAGE CONFIGURATIONSContinued 3. 2020 14L x 16.1, 8PR, Hi-Flo Tires 4. 3020 MegaWide Pickup 5. 5500 CoverEdge Surface Wrap with Twine	
0922		0922 Round Baler Package 450M 0922 Round Baler Package 1. 0501 DRY HAY Baler Configuration or 0502 SILAGE Baler Configuration 2. 1020 1000 1-3/8" Slip Clutch 3. 2030 21.5 - 16.1 8 Ply Tires 4. 3020 MegaWide Pickup 5. 5500 CoverEdge Surface Wrap with Twine	No Added Cost
0923		0923 Round Baler Package 450M 0923 Round Baler Package 1. 0501 DRY HAY Baler Configuration or 0502 SILAGE Baler Configuration 2. 1010 540 Slip Clutch 3. 2030 21.5 - 16.1 8 Ply Tires 4. 3020 MegaWide Pickup 5. 5500 CoverEdge Surface Wrap with Twine	No Added Cost
9003		BALE EJECTION Bale Ramp Compatible with 4 ft x 5 ft and 5 ft x 5 ft Balers. Requires 2200 PSI Tractor Hydraulics.	1,684.00
8167		B-WRAP B-Wrap	390.00
		Factory Installed B-Wrap Kit	
9006		TWINE WRAP Adjustable Twine Guide Left-hand and right-hand. Left Hand	147.00
		DISPLAYS	
9011		Mounting Brackets for Monitor or Display or Controller - 5020, 5025, 6000, 7000, or 8000 Series Cab Tractors For mounting BaleTrak Pro monitor to 5020, 5025, 6000, 6005, 6010, 6015, 6020, 7000, 7010, 7020, or 8000 Series Cab Tractors.	82.00
9012		Mounting Brackets for Monitor or Display Controller - John Deere Sound-Gard Body Cab Tractors For mounting BaleTrak Pro monitor to John Deere tractors with Sound-Gard Body cab.	82.00
9013		Mounting Brackets for Monitor or Display or Controller - 5000, 5010, or 5020 Series OS Tractors For mounting BaleTrak Pro monitor to 5000, 5010, or 5020 Series Open Operator Station Tractors (Straddle Mount Open Operator Station ONLY for 5020 Series models).	91.00
		PICKUP	
9002		Gathering Wheels	1,813.00

450M Round Baler

Continued

Code	Attachment Identifier	Description	List Price Suggested USD (\$)
		PICKUPContinued Balers with Regular and MegaTooth Pickup ONLY.	
9004		Pickup Gauge Wheels, Right and Left Balers with Regular Pickup ONLY. For Balers with Regular or MegaTooth Pickups.	648.00
9001		Hydraulic Pickup Lift with Down Stop Balers with MegaWidePlus Pickup ONLY. Requires tractor equipped with two Selective Control Valve Functions. Balers with MegaWidePlus Pickup ONLY. 1) Requires tractor equipped with two Selective Control Valve Functions, OR 2) Requires three Tractor Selective Control Valve Functions if baler has Hydraulic Twine Wrap.	569.00
9000		Hydraulic Pickup Lift with Down Stop Balers with Regular Pickup ONLY. Requires tractor equipped with two Selective Control Valve Functions. Balers with Regular Pickup ONLY. 1) Requires tractor equipped with two Selective Control Valve Functions, OR 2) Requires three Tractor Selective Control Valve Functions if baler has Hydraulic Twine Wrap.	569.00
9008		HIGH MOISTURE KITS High Moisture Kit 1.52 m (5 ft) Wide. 1.21 m (4 ft) Wide. Includes starter roll scraper knife and #13 roll scraper.	840.00
9014		DENSITY CONTROL Variable Core Valve For 466, 566, 467, 567, 468, 568, 469, 569, 460 and 560 Models. Available only for machines ordered with option 5050-Electric Tie.	452.00
		ALLIED SUPPLIER INFORMATION FOR TWINE OR BALEBIND-XL, COVEREDGE SURFACE WRAP, OR ZEBRA SURFACE WRAP CONTACT: TAMA USA P.O. Box 506 Highway 61 & 155 Dubuque, IA 52001 Telephone: (800) 225-8946 Fax: (563) 583-3531 FOR PLATE TYPE BELT FASTENER TOOLING, PORTABLE BELT CUTTER, OR PORTABLE BELT SPLICE TOOLING CONTACT: MATO Corporation 124 Appalachian Drive Beckley, WV 25801 Telephone: (800) 344-6286 Fax: (304) 255-2501	

FOR AUTOMATIC CHAIN OILER CONTACT: Suburban Machine & Manufacturing, Inc.

301 Chelsea Road

450M Round Baler

Continued

			List Price
	Attachment		Suggested
Code	Identifier	Description	USD (\$)
		•	• •

ALLIED SUPPLIER INFORMATION ...Continued...

Monticello, MN 55362 Telephone: (800) 782-5752 (763) 295-5635 Fax: (763) 295-6601 www.gosuburban.com

FOR BALER'S CHOICE PRESERVATIVE, PRESERVATIVE APPLICATOR,

AND NET WRAP LIGHT KIT CONTACT:

Harvest Tec, Inc. P.O. Box 63 Hudson, WI 54016 Telephone: (715) 386-9100 Fax: (715) 386-9509

factory-installed deflectors.

Refer to the Agricultural Sales Manual for additional information.

CUSTOMER GOLD KEY PROGRAMS

The Gold Key Customer Experience Tour is a personal guided tour that provides you with the unique opportunity to watch a machine similar to the one you are purchasing during its final stages of manufacturing. This tour can be scheduled by visiting goldkey.deere.com, a part of the Dealer Advertising Resources site.

ATTACHMENTS FOR FIELD CONVERSION

BE32285	Bale Ejection Bale ramp Compatible with 459 Standard Round Baler. Requires 2200 PSI Tractor Hydraulics. Order BE32453 - Auxiliary Take-Up Arms if ordered as field installed attachment. Compatible with 4 ft x 5 ft Balers. Requires 2200 PSI Tractor Hydraulics.	1,852.40
BE32453	Take up arms 459C Standard and PR Round Balers. Standard and PR Round Balers.	344.30
BE32277	Baler Isobus Compatibility Tractor battery wiring harness for Non Isobus tractor For 30, 40, 50, 55, 60, or 70 Series Tractors or competitive tractor models without a current ISO Bus wiring harness installed. Requires a 3 terminal convenience outlet. Includes battery (AFH205692) harness and cab harness (AF205697). Due to restricted functionality, harness is recommended for Premium Round Baler use ONLY.	660.00
BE31105	Crop Deflector Kits Crop deflector kit Included with balers ordered WITH CoverEdge Surface Wrap AND Regular pickup ONLY. Minimizes possible crop buildup in the corners of the rear gate. Recommended when baling cornstalks or other very dry, brittle crops. Can be field-installed on balers, new orders or previously shipped, built without	521.40

450M Round Baler

Code	Attachment Identifier	Description	List Price Suggested USD (\$)
		ATTACHMENTS FOR FIELD CONVERSIONContinued	
	BE23827	Density Control Variable core valve For all 450M and 550M configurations. For all 460M and 560M configurations. R Spec balers already have the Variable Core from the factory.	497.20
	BE32278	Displays Auxiliary International Standard Organization (ISO) Bus Harness For 6000, 7000, and 8000 Series Tractors without a current International Standard Organization (ISO) Bus wiring harness installed. Requires a 3 terminal convenience outlet. Includes battery harness (AFH205691) and cab harness (AFH205697). Due to restricted functionality harness is recommended for Premium Round Baler Use.	533.50
	BE30007	BaleTrak Pro Monitor less Mounting Brackets (order if second monitor is desired) "7" Series models. 1) Connects to Tractor 3-Terminal Convenience Outlet. For tractors not equipped with a Convenience Outlet, order AE50549, 3-Terminal Convenience Outlet Wiring Harness from Parts. 2) See Attachments for Field Conversion section to order Mounting Brackets.	1,716.00
	A53254	L Mount Bracket "5", "6", "7", "8", "9" and "0" Series models.	52.81
	A54171	Mounting Bracket for Console "5", "6" or "7" Series models.	49.40
	E88560	Mounting Bracket for Monitor, Display, and Controller John Deere Sound-Gard Body Cab Tractors "5", "6", "7" or "8" Series models.	55.72

450M Round Baler

Code	Attachment Identifier	Description	List Price Suggested USD (\$)
	BE23863	ATTACHMENTS FOR FIELD CONVERSIONContinued Mounting Brackets for Monitor, Display, and Controller 5000 or 6000 Series OS Tractors For mounting Electric Twine Control Module only to 5000 or 6000 Series Operator Station Tractor Roll-Over Protective Structure (ROPS). clamps to Roll-Over Protective Structure (ROPS).	97.90
		Ordering instructions for mounting Electric Twine Control Module:	
		For mounting the Electric Twine Control Module in John Deere 5000 (with Cab), 6000 and 7000 series Tractors with ComfortGard Cabs and on all 7000 series Open Station Tractors. Order the following brackets and hardware from parts: A54171, Console Mount Bracket 1 - 19M7784, Screw (M10 by 20) A53254, L Mount Bracket 2 - 19M7784, Screw (M10 by 20)	
		For mounting the Electric Twine Control Module in John Deere Tractors with Sound-Gard Body.	
		Order the following plate and hardware from parts: E88560, Console Plate 2 - 03H1701, Cge. Bolt (.25 by .75) 2 - 24H1657, Washer (.33 by 1.25 by .109) 2 - 14H952, Wing Nut (.25)	
		For mounting the Electric Twine Control Module on Open Station John Deere 5000 and 6000 Series Tractors.	
		Order BE23863, Mounting Brackets (clamps on Roll-Over Protection Structure (ROPS) Support).	
		Also order the following brackets and hardware from parts: A54171, Console Mount Bracket I - 19M7784, Screw (M10 x 20) A53254, L Mount Bracket	
	BE23519	Mounting brackets for monitor or display controller - 5020, 5025, 6000, 7000, or 8000 Series Cab Tractors For mounting BaleTrak Pro monitor to 5020, 5025, 6000, 6005, 6010, 6015, 6020, 7000, 7010,	90.20
		7020, or 8000 Series ComfortGard Cab Tractors.	
	BE23599	Mounting brackets for monitor or display controller - John Deere Sound-Gard body cab tractors "6" or "7" Series models. For mounting BaleTrak Pro, BaleTrak Plus or BaleWatch monitor to John Deere tractors with	90.20
		Sound-Gard Body cab.	
	BE23864	Mounting brackets for monitor or display or controller - 5000 or 5010 Series Cab Tractor For mounting BaleTrak Pro Monitor to 5000 or 5010 series Cab Tractor.	97.90
	BE24231	Mounting brackets for monitor or display or controller - 5020 Series Isolated Open Operator Station (IOOS) Tractors For mounting BaleTrak Pro monitor to 5020 Series Isolated Open Operator Station Tractors ONLY.	126.50
	BE23840	Mounting brackets for monitor or display or controller - 6000 Series OS or 7000 Series Tractor	100.10
		For mounting BaleTrak Pro monitor to 6000 Series Operator Station Tractors (SN148721 and below) or ALL 7000 Series Tractors.	
	BE23862	Mounting brackets for monitor or display or controller - 6000, 6010, 6020 Series OS Tractors For mounting BaleTrak Pro monitor to 6000, 6010, or 6020 Series Open Operator Station Tractors (Standard Models SN148722 and above or Low Profile models SN148787 and above).	188.10

450M Round Baler

Code	Attachment Identifier	Description	List Price Suggested USD (\$)
	BE23963	ATTACHMENTS FOR FIELD CONVERSIONContinued Mounting brackets for monitor or display or controller - 6003, 6005, or 7005 Series OS Tractors "6" or "7" Series models. For mounting BaleTrak Pro monitor to 6403, 6603, 6405, 6605 or 7405 Open Operator Station Tractors.	207.90
	BE32317	Slip Clutch Alert and Automatic Compensation Requires BaleTrak Pro Monitor and MegaWidePlus or MegaTooth pickup. Included in MegaWidePlus (Code 3020) or MegaTooth Pickup (Code 3010) for MY2010 and later models. Included in base equipment for MY2010 and later models. Requires BaleTrak Pro Monitor and MegaWidePlus pickup. Included in MegaWidePlus Pickup (Code 3020) for MY2010 and later models.	346.50
	BE32327	Slip clutch alert and automatic compensation Requires BaleTrak Pro Monitor and MegaWidePlus or MegaTooth pickup. Included in MegaWidePlus (Code 3020) or MegaTooth Pickup (Code 3010) for MY2010 and newer models. Included in base equipment for MY2010 and later models. Requires BaleTrak Pro Monitor and MegaWidePlus pickup. Included in MegaWidePlus Pickup (Code 3020) for MY2010 and newer models.	402.60
	BE23622	Drawbar Rubber Drawbar Shield "6", "7" or "8" Series models.	60.50
	AL81724	Drawbar Drawbar Dropdown Lowers the height of drawbar by approximately 76 mm (3 In.).	503.80
	RE63147	Drawbar Dropdown For 7000 Series John Deere Tractors - 51 mm (2 In.) Drop. Not compatible with Hi-Crop models.	334.40
	TY15133	Fire Extinguisher Fire Extinguisher Mounting Bracket Required for TY25183. Also order four (4) 37M7058 Self-Tapping Screws from Parts. Required to mount TY25183 Fire Extinguisher. Also order (4) 37M7058 Self-Tapping Screws from Parts. Required for TY15132, TY15815, TY24793 or TY25183. Also order (4) 37M7058 Self-Tapping Screws from Parts.	64.16
	AFH207443	Fire Extinguisher Mounting Bracket Required to mount TY25183 Fire Extinguisher. Also order 03M7184, (5) 14M7298, (4) 19M7407, and (4) 24M7024 to mount bracket.	215.43
	TY25183	Fire Extinguisher, Water Type (United States and Canada) Requires TY15133 Mounting Bracket and (4) 37M7058 Self-Tapping Screws from Parts. Requires AFH207443 Mounting Bracket and 03M7184, (5) 14M7298, (4) 19M7407, and (4) 24M7024 to mount bracket. Requires TY15133, Mounting Bracket.	167.86
	BE32712	Gauge Wheels Complete Gauge Wheels, Arms, Hardware and decal for MegaWide Plus pickups Gauge Wheels and Arms for the Mega Wide Plus PIckup	282.70

450M Round Baler

Code	Attachment Identifier	Description	List Price Suggested USD (\$)
	BE31132	ATTACHMENTS FOR FIELD CONVERSIONContinued Gauge Wheel and Tire for Regular, MegaWide Plus and MegaWide HC2 Pickup This is just the wheel and tire that will fit on the Regular, MegaWide Plus and the MegaWide HC2 pickups.	151.80
	RE17282	Harnesses 7-terminal electrical outlet socket For tractor with no rear electrical outlet for implements.	97.90
	AE50549	Convenience Outlet (3-Pin) For use on tractors that do not have a convenience outlet or do not provide the required voltage for BaleTrak Pro Monitors through the tractor's convenience outlet. Wiring Harness connects directly to the battery.	98.02
	AA37254	Harness, Convenience Outlet For adapting "5" and "6" Series monitors/displays/controllers with 3-Terminal female connector to 2-Terminal female tractor convenience outlet. For adapting Electrical Controls to 2-Terminal Convenience Outlet. Not for use with BaleTrak Pro.	145.72
	AE50531	Harness, Convenience Outlet For adapting "5" and "6" Series monitors/displays/controllers with 2-Terminal male connectors to 3-Terminal female tractor convenience outlet.	110.87
	BE24260	Hitches Safety chain for towed equipment, 4535.924 kg (10,000 lb) Order from JD Ottumwa Works.	45.10
	SW700-1510	Hydraulic Pickup Lift Fasse Hydraulic Multiplier Valve 1) For tractors with only one Selective Control Valve (SCV). 2) Includes International Standard Organization (ISO) hydraulic couplers and switch box. 3) For non International Standard Organization (ISO) tractors, appropriate couplers will need to be ordered through Parts.	475.96
	AE52498	Hydraulics Hydraulic Pressure Reduction Kit for High Flow and High Pressure Tractors 435 or 535 Round Balers.	262.07
	BE32686	Knives 14 KNIFE BUNDLE REPLACEMENTS	415.80
	BE32685	21 KNIFE BUNDLE REPLACEMENTS	621.50
	BE24158	Miscellaneous Adjustable twine guide, left side 447/448, 457/458, 457SS/458SS Models Left-hand.	161.70
	BE32259	Auxiliary take-up roller For all 5 foot wide, "6", "7", "8", "9" and "0" Series models. Eliminates flipping and twisting of belts in hilly conditions.	597.30

450M Round Baler

Code	Attachment Identifier	Description	List Price Suggested USD (\$)
	BE32258	ATTACHMENTS FOR FIELD CONVERSIONContinued Auxiliary take-up roller For all 4 foot wide, "6", "7", "8", "9" and "0" Series models except the 459 Standard and 459 and 450E models. Eliminates flipping and twisting of belts in hilly conditions.	587.40
	BE22696	Bale counter Full kit includes bale counter and hardware to mount counter.	69.30
	BE32291	Bale ramp Compatible with 5 ft x 5 ft Balers. Requires 2200 PSI Tractor Hydraulics.	1,602.70
	BE32284	Bale ramp - Spring loaded Compatible with 4 ft x 5 ft Balers. Requires 2200 PSI Tractor Hydraulics.	1,399.20
	BE32448	BaleTrak Pro monitor LESS mounting brackets (order if second monitor is desired) 1) Connects to Tractor 3-Terminal Convenience Outlet. For tractors not equipped with a Convenience Outlet, order AE50549, 3-Terminal Convenience Outlet Wiring Harness from Parts. 2) See Attachments for Field Conversion section to order Mounting Brackets.	1,648.90
	BE32262	Drawbar Shield	60.50
	RE20352	Exterior Convex Rearview Mirror with Mounting Bracket for John Deere Tractors with Sound-Gard Body Order from Waterloo.	197.06
	BE23893	Gathering wheels Balers with Regular and MegaTooth Pickup ONLY. 6, 7, 8, 9 and 0 Series models with Regular and MegaTooth Pickup ONLY.	1,994.30
	BE23828	High moisture kit - 1.2192-m (4-ft.) wide 1.21 m (4 ft) Wide.	924.00
	BE23829	High moisture kit - 1.524-m (5-ft.) wide 1.52 m (5 ft) Wide.	924.00
	AE57344	Hitch Kit for 2 In. Thick Tractor Drawbar For adapting baler hitch to 2 In. thick tractor drawbars.	434.77
	TY16055	Implement Warning Lights	171.71
	AE43296	Lacer Vise for Extra Service Life Belt Fasteners	267.04
	BE23861	Mounting brackets for monitor or display or controller - 5000, 5010, or 5020 Series OS Tractors For mounting BaleTrak Pro monitor to 5000, 5010, or 5020 Series Open Operator Station Tractors (Straddle Mount Open Operator Station ONLY for 5020 Series models).	94.60
	BE32182	PTO Driveline, 1-3/4 In. 1000 RPM Telescoping Tractor Hookup with Slip Clutch For 8 Series Models and Older-435, 535, 466, 466 Silage, 566, 467, 467 Silage, 567, 468, 468 Silage, and 568 Models.	1,929.40
	BE32186	PTO Driveline, 1-3/8 In. 1000 RPM Telescoping Tractor Hookup with Slip Clutch For 8 Series Models and Older-435, 535, 466, 466 Silage, 566, 467, 467 Silage, 567, 468, 468 Silage, and 568 Models.	1,712.70

450M Round Baler

Code	Attachment Identifier	Description	List Price Suggested USD (\$)
	BE32185	ATTACHMENTS FOR FIELD CONVERSIONContinued PTO Driveline, 540 RPM Telescoping Tractor Hookup with Slip Clutch For 8 Series Models and Older - 435, 535, 466, 466 Silage, 566, 467, 467 Silage, 567, 468, 468 Silage and 568 Balers.	1,712.70
	BE31145	Pickup Gauge Wheels, Right and Left "6" or "7" Series models. Balers with Regular or MegaTooth Pickup ONLY.	712.80
	BE24261	Safety chain for towed equipment, 9071.8474 kg (20,000 lb)	93.50
	BE31183	Silage special kit - 1.2192-m (4-ft.) wide Includes staggered belt roll auger kit and starter roll scraper knife. Recommended for bailing silage hay and very dry britte crops. For 456, 466, 457, 458 and 468 Models.	1,247.40
	BE24159	Variable core valve	497.20
	BE32298	Variable core valve Available only for machines ordered with option 5050 - Electric Tie.	477.40
	BE32310	Pickup Corn cob filler plates 8, 9 and 0 Series Models only with MegaWide Pickup with Roller Baffle. For improved tooth life and prevention of corn cobs lodging in pickup. Not compatible to the HC2 Precutter feed system.	402.60
	BE32257	Corn stalk compression rack 8, 9 and 0 Series Models only with MegaWide Pickup with Roller Baffle. For improved capacity in chopped (fluffy) cornstalks. This is not compatible to the HC2 Precutter feed systems.	672.10
	BE32241	Hydraulic pickup lift with down stop Balers with Regular Pickup ONLY. 1) Requires tractor equipped with two Selective Control Valve Functions, OR 2) Requires three Tractor Selective Control Valve Functions if baler has Hydraulic Twine Wrap.	625.90
	BE32240	Hydraulic pickup lift with down stop Balers with MegaWidePlus Pickup ONLY. 1) Requires tractor equipped with two Selective Control Valve Functions, OR 2) Requires three Tractor Selective Control Valve Functions if baler has Hydraulic Twine Wrap.	625.90
	BE31133	Regular Pickup Gauge Wheel kit Gauge Wheel and Arm attachment for Regular Pickups only.	324.50
	BE32287	Power Take-off (Pto) Driveline Power take-off (PTO) driveline, 34.925-mm (1 3/8-in.) 1000 rpm telescoping tractor hookup with cam clutch 469, 569 premium Baler models.	2,252.80
	BE32271	Power take-off (PTO) driveline, 34.925-mm (1 3/8-in.) 1000 rpm telescoping tractor hookup with slip clutch For 9 Series - 469, 469 Silage, 569 and 559 Silage Balers.	1,811.70

450M Round Baler

Code	Attachment Identifier	Description	List Price Suggested USD (\$)
	BE32286	ATTACHMENTS FOR FIELD CONVERSIONContinued Power take-off (PTO) driveline, 540 rpm telescoping tractor hookup with cam clutch 469, 569 premium Baler models.	2,252.80
	BE32270	Power take-off (PTO) driveline, 540 rpm telescoping tractor hookup with slip clutch For 9 Series - 459, 459 Silage, 559, 559 Silage, 469, 469 Silage, 569 and 569 Silage Balers.	1,823.80
	BE32101	Side-sheet Enhancements Side-sheet enhancement kit For 468, 468 Silage Special, 568, 469, 469 Silage Special, 569, 460M and 560M Dry and Silage configurations. Replaceable wear liners made from abrasion resistant steel. Intended for highly abrasive crops such as corn stalks and peanut hay. Includes liners and attaching hardware. Can be used to repair balers with already worn side-sheets.	1,909.60
	BE32442	Silage Special Kits Silage special kit - 1.2192-m (4-ft.) wide Includes staggered belt roll auger kit and starter roll scraper knife. Recommended for baling Silage hay and very dry brittle crops.	1,885.40
	BE32443	Silage special kit - 1.524-m (5-ft.) wide Includes staggered belt roll auger kit and starter roll scraper knife. Recommended for baling Silage hay and very dry brittle crops.	2,080.10
	BE32551	Surface Wrap Premium b-wrap kit The B-wrap Kit is required to use B-wrap material. Balers must be Model Year 2013 or Model Year 2014, 469 or 569 Premium Round Balers with an International Standard Organization (ISO) BUS monitor. *Note: The Premium B-wrap kit is factory installed on all Model Year 2015, 469 and 569 Premium Round Balers. See www.ambraco.com for more details regarding the B-Wrap material only.	474.10
	BE32467	Standard b-wrap kit The B-wrap kit is required to use B-wrap material. Balers must be 7, 8, or 9 Series (non premium) with a BaleTrak Pro monitor. The speed compensation/slip clutch alert kit is also required. This kit will also accommodate 0 Series Round balers. Wiring harnesses for the 0 Series comes from the factory with the B-Wrap integration and not all of this kit will be used for the 0 series balers ONLY. See www.ambraco.com for more details regarding the B-Wrap material only.	474.10
	BE24157	Twine Wrap Adjustable twine guides (includes left and right-hand twine guides) <i>Left-hand and right-hand.</i> 547, 557 and 558, 567 and 568 Model.	218.90
	BE31125	Wheels And Tires 21.5 L - 16.1 in. Hi-flotation tire conversion For MegaWide or MegaWidePlus Pickups ONLY. Will cause feeding problems with Regular or MegaTooth Pickups. Includes set of 21.5L-16.1 in. tires/wheels, required 8-bolt hub and spindle assemblies, and attaching parts.	4,516.60

450M Round Baler Continued THIS PAGE INTENTIONALLY LEFT BLANK

450M Precutter Round Baler

Equipment for Base Machine

46.1 In. (1171 mm) Wide Up to 60 In. (1524 mm) Diameter Bale Weighing up to 1100 Lbs. (499 kg)

Six 7 In. (178mm) Wide, DiamondTough Triple Weave Belts Diamond Tread Friction Surface Belts

Mato, Plate Type Belt Splices

MegaWide HC2 Feed System:

2.2m Flare to Flare

14 knives

Drop floor

Third drive Roll

Centralized grease banks

Driven silage auger

Auxiliary take up roller

External belt guides

Starter roll scraper knife

Roller Chain Driven Four-Bar Pickup Reel

72 Teeth

Adjustable Hay Compressors Adjustable Height Control

Side Flare Crop Guides

Constant Velocity 540 or 1000 RPM PTO Tractor

Hookup - Cat. 4

Lockback Collar

Premium Cut-Out Clutch Protected

Fixed Hydraulic Density Control

Large Feed Opening

Powered Roundbar Starter Roll

Staggered Belt

Roll Bearing Protectors Double Electric Twine Arms

Visual Twine Movement Indicators

Six Ball Twine Storage

14L x 16.1, 8PR Hi Flotation Tires

Adjustable Wheel Spindles

Screw Type Jack

Mechanical Bale Size Indicator

Hydraulic Gate Lockout

Flashing Warning Lights with Turning Signal

10,000 Lb. (45 kN) Safety Chain

BaleTrak Pro Monitor/Controller: (Less Mounting Brackets) Monitor Functions:

Gate Closed-Ready

Bale Shape Indicators

Near Full Size Alert

Full Bale Alarm

Bale Full Size-Wrap Started

Oversize Bale Alert Gate Partially Open

Display Bale Size

Out of Net Net Cutoff

Selection of Twine or Net

On Board Diagnostics

Bale Counter

Low Voltage Indicator

Bale Size Calibration

Display Error Codes

Manual Actuator Movement with Electronic Bypass

Controller

Net or Twine Application

Auto Wrap Cycle Control of Bale Size

Control of Twine Spacing/Net Wraps

Number of End Wraps

End Wrap Location

Control of Soft Core

Connects to Tractor 3-Terminal Convenience Outlet

Two Tractor Selective Control Valves are required

For tractors not equipped with a convenience outlet, order AFH2310360, 3-Terminal Convenience Outlet Wiring Harness from Parts, see Attachments

for Field Conversion.

450M Precutter Round Baler

Code	Attachment Identifier	Description	List Price Suggested USD (\$)
		Select One Code From Each Required Category	Í
		BASE MACHINE	
2425E		450M Precutter Round Baler	63,621.00
		DESTINATION	
0202		North America United States	In Base Price
0184		Canada	No Added Cost
		OPERATOR'S MANUAL AND DECALS	
0409		English	In Base Price
0443		English/Spanish (U.S. ONLY) English and Spanish operator manual and bilingual decals.	No Added Cost
0413		French (Canada ONLY) French operator manual and text free decals.	No Added Cost
0437		Spanish Spanish operator manual and text free decals.	No Added Cost
0448		English No Text English operator manual and text free decals.	No Added Cost
		BALER CONFIGURATION	
0503		Precutter Baler Configuration 450M Precutter Baler Configuration 14 KNIFE 4X5 SILAGE PRECUTTER 2.2 METER PICKUP HYDRAULIC DROP FLOOR PRECUTTER TONGUE ROUND BALER 540RPM OR 1000 RPM PRECUTTER GEARBOX SLIP CLUTCH ALERT PRECUTTER IDENTIFIER DECALS MEGAWIDE PLUS GAUGE WHEEL 3RD ROLL DRIVE 4X5 21.5L-16.1 Tires, Precutter SILAGE PARTS GREASE BANKS NET AND TWINE MAIN DRIVELINE - CUT OUT CLUTCH	In Base Price
		POWER TAKE-OFF (PTO) DRIVELINE	
1010		540 rpm Power Take-Off (PTO) Hookup With Cam Clutch	In Base Price

450M Precutter Round Baler

Code	Attachment Identifier	Description	List Price Suggested USD (\$)
1020		POWER TAKE-OFF (PTO) DRIVELINEContinued 35 mm (1-3/8 in.) 1000 rpm Power Take-Off (PTO) Hookup With Cam Clutch	No Added Cost
		WRAPPING SYSTEM	
5500		Surface Wrap CoverEdge Surface Wrap, with Twine	In Base Price
		WHEELS AND TIRES	
2030		21.5L - 16.1 in. Hi-Flotation Tires	In Base Price
		PICKUP	
3040		Precutter Pickup 4 FOOT PRECUTTER PICKUP PRECUTTER PICKUP GAUGE WHEELS Feed Unit, RB PRECUTTER PICKUP DRIVES Feed Unit, RB PRECUTTER ROTOR DRIVES Feed Unit, 4FT RB PRECUTTER ROTOR 5' Mega wide Pickup Reel FEED UNIT, BAFFLE Feed Unit, 4FT RB PRECUTTER 14 KNIFE FLOOR	In Base Price
		PACKAGE CONFIGURATIONS	
0935		0935 Round Baler Package 450M 0935 Round Baler Package 1. 0503 PRECUTTER Baler Configuration 2. 1010 540 Cam Clutch 3. 2030 21.5 L - 16.1 8 Ply Tires 4. 3040 Pre Cutter Pickup 5. 5500 CoverEdge Surface Wrap with Twine	No Added Cost
0936		0936 Round Baler Package 450M 0936 Round Baler Package 1. 0503 PRECUTTER Baler Configuration 2. 1020 1 3/8 In. 1000 RPM PTO Hookup (CV) with Cam Clutch 3. 2030 21.5 L - 16.1 8 Ply Tires 4. 3040 Pre Cutter Pickup 5. 5500 CoverEdge Surface Wrap with Twine	No Added Cost
		BALE EJECTION	
9003		Bale Ramp Compatible with 4 ft x 5 ft and 5 ft x 5 ft Balers. Requires 2200 PSI Tractor Hydraulics.	1,684.00
		B-WRAP	
8167		B-Wrap Factory Installed B-Wrap Kit	390.00

450M Precutter Round Baler

Continued

Code	Attachment Identifier	Description	List Price Suggested USD (\$)
9006		TWINE WRAP Adjustable Twine Guide Left-hand and right-hand. Left Hand	147.00
9011		DISPLAYS Mounting Brackets for Monitor or Display or Controller - 5020, 5025, 6000, 7000, or 8000 Series Cab Tractors For mounting BaleTrak Pro monitor to 5020, 5025, 6000, 6005, 6010, 6015, 6020, 7000, 7010, 7020, or 8000 Series Cab Tractors.	82.00
9012		Mounting Brackets for Monitor or Display Controller - John Deere Sound-Gard Body Cab Tractors For mounting BaleTrak Pro monitor to John Deere tractors with Sound-Gard Body cab.	82.00
9013		Mounting Brackets for Monitor or Display or Controller - 5000, 5010, or 5020 Series OS Tractors For mounting BaleTrak Pro monitor to 5000, 5010, or 5020 Series Open Operator Station Tractors (Straddle Mount Open Operator Station ONLY for 5020 Series models).	91.00
8110		KNIFE HOLDER Knife Storage Holder Option is only available for the Precutter Configuration	54.00
9120		KNIVES 14 Knife Replacement Bundle	378.00
9122		14 Knife-Blank Filler Bundle If the Precutter will not be used to cut and size crop, these blanks can replace the knives to fill the void and keep material out of the floor to allow for easier installation of the knives at a later date.	302.00
9014		DENSITY CONTROL Variable Core Valve For 466, 566, 467, 567, 468, 568, 469, 569, 460 and 560 Models. Available only for machines ordered with option 5050-Electric Tie.	452.00

ALLIED SUPPLIER INFORMATION

FOR TWINE OR BALEBIND-XL, COVEREDGE SURFACE WRAP, OR ZEBRA SURFACE WRAP CONTACT: TAMA USA P.O. Box 506 Highway 61 & 155 Dubuque, IA 52001 Telephone: (800) 225-8946 Fax: (563) 583-3531

FOR PLATE TYPE BELT FASTENER TOOLING, PORTABLE BELT CUTTER, OR PORTABLE BELT SPLICE TOOLING CONTACT:
MATO Corporation
124 Appalachian Drive
Beckley, WV 25801

450M Precutter Round Baler

Continued

			List Price
	Attachment		Suggested
Code	Identifier	Description	USD (\$)
		• • • •	

ALLIED SUPPLIER INFORMATION ...Continued...

Telephone: (800) 344-6286 Fax: (304) 255-2501

FOR AUTOMATIC CHAIN OILER CONTACT:

Suburban Machine & Manufacturing, Inc.

301 Chelsea Road Monticello, MN 55362 Telephone: (800) 782-5752 (763) 295-5635 Fax: (763) 295-6601 www.gosuburban.com

FOR BALER'S CHOICE PRESERVATIVE, PRESERVATIVE APPLICATOR,

AND NET WRAP LIGHT KIT CONTACT:

Harvest Tec, Inc. P.O. Box 63 Hudson, WI 54016 Telephone: (715) 386-9100 Fax: (715) 386-9509

Refer to the Agricultural Sales Manual for additional information.

CUSTOMER GOLD KEY PROGRAMS

The Gold Key Customer Experience Tour is a personal guided tour that provides you with the unique opportunity to watch a machine similar to the one you are purchasing during its final stages of manufacturing. This tour can be scheduled by visiting goldkey.deere.com, a part of the Dealer Advertising Resources site.

ATTACHMENTS FOR FIELD CONVERSION

BE32285	Bale Ejection Bale ramp Compatible with 459 Standard Round Baler. Requires 2200 PSI Tractor Hydraulics. Order BE32453 - Auxiliary Take-Up Arms if ordered as field installed attachment. Compatible with 4 ft x 5 ft Balers. Requires 2200 PSI Tractor Hydraulics.	1,852.40
BE32453	Take up arms 459C Standard and PR Round Balers. Standard and PR Round Balers.	344.30
BE32277	Baler Isobus Compatibility Tractor battery wiring harness for Non Isobus tractor For 30, 40, 50, 55, 60, or 70 Series Tractors or competitive tractor models without a current ISO Bus wiring harness installed. Requires a 3 terminal convenience outlet. Includes battery (AFH205692) harness and cab harness (AF205697).	660.00

Due to restricted functionality, harness is recommended for Premium Round Baler use ONLY.

450M Precutter Round Baler

Code	Attachment Identifier	Description	List Price Suggested USD (\$)
		ATTACHMENTS FOR FIELD CONVERSIONContinued	
	BE31105	Crop Deflector Kits Crop deflector kit Included with balers ordered WITH CoverEdge Surface Wrap AND Regular pickup ONLY. Minimizes possible crop buildup in the corners of the rear gate. Recommended when baling cornstalks or other very dry, brittle crops. Can be field-installed on balers, new orders or previously shipped, built without factory-installed deflectors.	521.40
	BE23827	Density Control Variable core valve For all 450M and 550M configurations. For all 460M and 560M configurations. R Spec balers already have the Variable Core from the factory.	497.20
	BE32278	Displays Auxiliary International Standard Organization (ISO) Bus Harness For 6000, 7000, and 8000 Series Tractors without a current International Standard Organization (ISO) Bus wiring harness installed. Requires a 3 terminal convenience outlet. Includes battery harness (AFH205691) and cab harness (AFH205697). Due to restricted functionality harness is recommended for Premium Round Baler Use.	533.50
	BE30007	BaleTrak Pro Monitor less Mounting Brackets (order if second monitor is desired) "7" Series models. 1) Connects to Tractor 3-Terminal Convenience Outlet. For tractors not equipped with a Convenience Outlet, order AE50549, 3-Terminal Convenience Outlet Wiring Harness from Parts. 2) See Attachments for Field Conversion section to order Mounting Brackets.	1,716.00
	A53254	L Mount Bracket "5", "6", "7", "8", "9" and "0" Series models.	52.81
	A54171	Mounting Bracket for Console "5", "6" or "7" Series models.	49.40
	E88560	Mounting Bracket for Monitor, Display, and Controller John Deere Sound-Gard Body Cab Tractors "5", "6", "7" or "8" Series models.	55.72

450M Precutter Round Baler

Code	Attachment Identifier	Description	List Price Suggested USD (\$)
	BE23863	ATTACHMENTS FOR FIELD CONVERSIONContinued Mounting Brackets for Monitor, Display, and Controller 5000 or 6000 Series OS Tractors For mounting Electric Twine Control Module only to 5000 or 6000 Series Operator Station Tractor Roll-Over Protective Structure (ROPS). clamps to Roll-Over Protective Structure (ROPS).	97.90
		Ordering instructions for mounting Electric Twine Control Module:	
		For mounting the Electric Twine Control Module in John Deere 5000 (with Cab), 6000 and 7000 series Tractors with ComfortGard Cabs and on all 7000 series Open Station Tractors. Order the following brackets and hardware from parts: A54171, Console Mount Bracket 1 - 19M7784, Screw (M10 by 20) A53254, L Mount Bracket 2 - 19M7784, Screw (M10 by 20)	
		For mounting the Electric Twine Control Module in John Deere Tractors with Sound-Gard Body.	
		Ody. Oddr the following plate and hardware from parts: E88560, Console Plate 2 - 03H1701, Cge. Bolt (.25 by .75) 2 - 24H1657, Washer (.33 by 1.25 by .109) 2 - 14H952, Wing Nut (.25)	
		For mounting the Electric Twine Control Module on Open Station John Deere 5000 and 6000	
		Series Tractors. Order BE23863, Mounting Brackets (clamps on Roll-Over Protection Structure (ROPS) Support).	
		Also order the following brackets and hardware from parts: A54171, Console Mount Bracket 1 - 19M7784, Screw (M10 x 20) A53254, L Mount Bracket	
	BE23519	Mounting brackets for monitor or display controller - 5020, 5025, 6000, 7000, or 8000 Series Cab Tractors For mounting BaleTrak Pro monitor to 5020, 5025, 6000, 6005, 6010, 6015, 6020, 7000, 7010, 7020, or 8000 Series ComfortGard Cab Tractors.	90.20
	BE23599	Mounting brackets for monitor or display controller - John Deere Sound-Gard body cab tractors "6" or "7" Series models.	90.20
		For mounting BaleTrak Pro, BaleTrak Plus or BaleWatch monitor to John Deere tractors with Sound-Gard Body cab.	
	BE23864	Mounting brackets for monitor or display or controller - 5000 or 5010 Series Cab Tractor For mounting BaleTrak Pro Monitor to 5000 or 5010 series Cab Tractor.	97.90
	BE24231	Mounting brackets for monitor or display or controller - 5020 Series Isolated Open Operator Station (IOOS) Tractors For mounting BaleTrak Pro monitor to 5020 Series Isolated Open Operator Station Tractors ONLY.	126.50
	BE23840	Mounting brackets for monitor or display or controller - 6000 Series OS or 7000 Series Tractor For mounting BaleTrak Pro monitor to 6000 Series Operator Station Tractors (SN148721 and	100.10
		below) or ALL 7000 Series Tractors.	
	BE23862	Mounting brackets for monitor or display or controller - 6000, 6010, 6020 Series OS Tractors For mounting BaleTrak Pro monitor to 6000, 6010, or 6020 Series Open Operator Station Tractors (Standard Models SN148722 and above or Low Profile models SN148787 and above).	188.10

450M Precutter Round Baler

Code	Attachment Identifier	Description	List Price Suggested USD (\$)
	BE23963	ATTACHMENTS FOR FIELD CONVERSIONContinued Mounting brackets for monitor or display or controller - 6003, 6005, or 7005 Series OS Tractors "6" or "7" Series models. For mounting BaleTrak Pro monitor to 6403, 6603, 6405, 6605 or 7405 Open Operator Station Tractors.	207.90
	BE32317	Slip Clutch Alert and Automatic Compensation Requires BaleTrak Pro Monitor and MegaWidePlus or MegaTooth pickup. Included in MegaWidePlus (Code 3020) or MegaTooth Pickup (Code 3010) for MY2010 and later models. Included in base equipment for MY2010 and later models. Requires BaleTrak Pro Monitor and MegaWidePlus pickup. Included in MegaWidePlus Pickup (Code 3020) for MY2010 and later models.	346.50
	BE32327	Slip clutch alert and automatic compensation Requires BaleTrak Pro Monitor and MegaWidePlus or MegaTooth pickup. Included in MegaWidePlus (Code 3020) or MegaTooth Pickup (Code 3010) for MY2010 and newer models. Included in base equipment for MY2010 and later models. Requires BaleTrak Pro Monitor and MegaWidePlus pickup. Included in MegaWidePlus Pickup (Code 3020) for MY2010 and newer models.	402.60
	BE23622	Drawbar Rubber Drawbar Shield "6", "7" or "8" Series models.	60.50
	AL81724	Drawbar Drawbar Dropdown Lowers the height of drawbar by approximately 76 mm (3 In.).	503.80
	RE63147	Drawbar Dropdown For 7000 Series John Deere Tractors - 51 mm (2 In.) Drop. Not compatible with Hi-Crop models.	334.40
	TY15133	Fire Extinguisher Fire Extinguisher Mounting Bracket Required for TY25183. Also order four (4) 37M7058 Self-Tapping Screws from Parts. Required to mount TY25183 Fire Extinguisher. Also order (4) 37M7058 Self-Tapping Screws from Parts. Required for TY15132, TY15815, TY24793 or TY25183. Also order (4) 37M7058 Self-Tapping Screws from Parts.	64.16
	AFH207443	Fire Extinguisher Mounting Bracket Required to mount TY25183 Fire Extinguisher. Also order 03M7184, (5) 14M7298, (4) 19M7407, and (4) 24M7024 to mount bracket.	215.43
	TY25183	Fire Extinguisher, Water Type (United States and Canada) Requires TY15133 Mounting Bracket and (4) 37M7058 Self-Tapping Screws from Parts. Requires AFH207443 Mounting Bracket and 03M7184, (5) 14M7298, (4) 19M7407, and (4) 24M7024 to mount bracket. Requires TY15133, Mounting Bracket.	167.86
	BE32712	Gauge Wheels Complete Gauge Wheels, Arms, Hardware and decal for MegaWide Plus pickups Gauge Wheels and Arms for the Mega Wide Plus PIckup	282.70

450M Precutter Round Baler

Code	Attachment Identifier	Description	List Price Suggested USD (\$)
	BE31132	ATTACHMENTS FOR FIELD CONVERSIONContinued Gauge Wheel and Tire for Regular, MegaWide Plus and MegaWide HC2 Pickup This is just the wheel and tire that will fit on the Regular, MegaWide Plus and the MegaWide HC2 pickups.	151.80
	RE17282	Harnesses 7-terminal electrical outlet socket For tractor with no rear electrical outlet for implements.	97.90
	AE50549	Convenience Outlet (3-Pin) For use on tractors that do not have a convenience outlet or do not provide the required voltage for BaleTrak Pro Monitors through the tractor's convenience outlet. Wiring Harness connects directly to the battery.	98.02
	AA37254	Harness, Convenience Outlet For adapting "5" and "6" Series monitors/displays/controllers with 3-Terminal female connector to 2-Terminal female tractor convenience outlet. For adapting Electrical Controls to 2-Terminal Convenience Outlet. Not for use with BaleTrak Pro.	145.72
	AE50531	Harness, Convenience Outlet For adapting "5" and "6" Series monitors/displays/controllers with 2-Terminal male connectors to 3-Terminal female tractor convenience outlet.	110.87
	BE24260	Hitches Safety chain for towed equipment, 4535.924 kg (10,000 lb) Order from JD Ottumwa Works.	45.10
	SW700-1510	Hydraulic Pickup Lift Fasse Hydraulic Multiplier Valve 1) For tractors with only one Selective Control Valve (SCV). 2) Includes International Standard Organization (ISO) hydraulic couplers and switch box. 3) For non International Standard Organization (ISO) tractors, appropriate couplers will need to be ordered through Parts.	475.96
	AE52498	Hydraulics Hydraulic Pressure Reduction Kit for High Flow and High Pressure Tractors 435 or 535 Round Balers.	262.07
	BE32686	Knives 14 KNIFE BUNDLE REPLACEMENTS	415.80
	BE32685	21 KNIFE BUNDLE REPLACEMENTS	621.50
	BE24158	Miscellaneous Adjustable twine guide, left side 447/448, 457/458, 457SS/458SS Models Left-hand.	161.70
	BE32259	Auxiliary take-up roller For all 5 foot wide, "6", "7", "8", "9" and "0" Series models. Eliminates flipping and twisting of belts in hilly conditions.	597.30

450M Precutter Round Baler

0.1.	Attachment	Description	List Price Suggested
Code	Identifier	Description	USD (\$)
	BE32258	ATTACHMENTS FOR FIELD CONVERSIONContinued Auxiliary take-up roller For all 4 foot wide, "6", "7", "8", "9" and "0" Series models except the 459 Standard and 459 and 450E models. Eliminates flipping and twisting of belts in hilly conditions.	587.40
	BE22696	Bale counter Full kit includes bale counter and hardware to mount counter.	69.30
	BE32291	Bale ramp Compatible with 5 ft x 5 ft Balers. Requires 2200 PSI Tractor Hydraulics.	1,602.70
	BE32284	Bale ramp - Spring loaded Compatible with 4 ft x 5 ft Balers. Requires 2200 PSI Tractor Hydraulics.	1,399.20
	BE32448	BaleTrak Pro monitor LESS mounting brackets (order if second monitor is desired) 1) Connects to Tractor 3-Terminal Convenience Outlet. For tractors not equipped with a Convenience Outlet, order AE50549, 3-Terminal Convenience Outlet Wiring Harness from Parts. 2) See Attachments for Field Conversion section to order Mounting Brackets.	1,648.90
	DESSO	Drawbay Chield	CO FO
	BE32262	Drawbar Shield	60.50
	RE20352	Exterior Convex Rearview Mirror with Mounting Bracket for John Deere Tractors with Sound-Gard Body Order from Waterloo.	197.06
	BE23893	Gathering wheels Balers with Regular and MegaTooth Pickup ONLY. 6, 7, 8, 9 and 0 Series models with Regular and MegaTooth Pickup ONLY.	1,994.30
	BE23828	High moisture kit - 1.2192-m (4-ft.) wide 1.21 m (4 ft) Wide.	924.00
	BE23829	High moisture kit - 1.524-m (5-ft.) wide $1.52\ m\ (5\ ft)\ Wide.$	924.00
	AE57344	Hitch Kit for 2 In. Thick Tractor Drawbar For adapting baler hitch to 2 In. thick tractor drawbars.	434.77
	TY16055	Implement Warning Lights	171.71
	AE43296	Lacer Vise for Extra Service Life Belt Fasteners	267.04
	BE23861	Mounting brackets for monitor or display or controller - 5000, 5010, or 5020 Series OS Tractors For mounting BaleTrak Pro monitor to 5000, 5010, or 5020 Series Open Operator Station Tractors (Straddle Mount Open Operator Station ONLY for 5020 Series models).	94.60
	BE32182	PTO Driveline, 1-3/4 In. 1000 RPM Telescoping Tractor Hookup with Slip Clutch For 8 Series Models and Older-435, 535, 466, 466 Silage, 566, 467, 467 Silage, 567, 468, 468 Silage, and 568 Models.	1,929.40
	BE32186	PTO Driveline, 1-3/8 In. 1000 RPM Telescoping Tractor Hookup with Slip Clutch For 8 Series Models and Older-435, 535, 466, 466 Silage, 566, 467, 467 Silage, 567, 468, 468 Silage, and 568 Models.	1,712.70

450M Precutter Round Baler

Code	Attachment Identifier	Description	List Price Suggested USD (\$)
	BE32185	ATTACHMENTS FOR FIELD CONVERSIONContinued PTO Driveline, 540 RPM Telescoping Tractor Hookup with Slip Clutch For 8 Series Models and Older - 435, 535, 466, 466 Silage, 566, 467, 467 Silage, 567, 468, 468 Silage and 568 Balers.	1,712.70
	BE31145	Pickup Gauge Wheels, Right and Left "6" or "7" Series models. Balers with Regular or MegaTooth Pickup ONLY.	712.80
	BE24261	Safety chain for towed equipment, 9071.8474 kg (20,000 lb)	93.50
	BE31183	Silage special kit - 1.2192-m (4-ft.) wide Includes staggered belt roll auger kit and starter roll scraper knife. Recommended for bailing silage hay and very dry britte crops. For 456, 466, 457, 458 and 468 Models.	1,247.40
	BE24159	Variable core valve	497.20
	BE32298	Variable core valve Available only for machines ordered with option 5050 - Electric Tie.	477.40
	BE32310	Pickup Corn cob filler plates 8, 9 and 0 Series Models only with MegaWide Pickup with Roller Baffle. For improved tooth life and prevention of corn cobs lodging in pickup. Not compatible to the HC2 Precutter feed system.	402.60
	BE32257	Corn stalk compression rack 8, 9 and 0 Series Models only with MegaWide Pickup with Roller Baffle. For improved capacity in chopped (fluffy) cornstalks. This is not compatible to the HC2 Precutter feed systems.	672.10
	BE32241	Hydraulic pickup lift with down stop Balers with Regular Pickup ONLY. 1) Requires tractor equipped with two Selective Control Valve Functions, OR 2) Requires three Tractor Selective Control Valve Functions if baler has Hydraulic Twine Wrap.	625.90
	BE32240	Hydraulic pickup lift with down stop Balers with MegaWidePlus Pickup ONLY. 1) Requires tractor equipped with two Selective Control Valve Functions, OR 2) Requires three Tractor Selective Control Valve Functions if baler has Hydraulic Twine Wrap.	625.90
	BE31133	Regular Pickup Gauge Wheel kit Gauge Wheel and Arm attachment for Regular Pickups only.	324.50
	BE32287	Power Take-off (Pto) Driveline Power take-off (PTO) driveline, 34.925-mm (1 3/8-in.) 1000 rpm telescoping tractor hookup with cam clutch 469, 569 premium Baler models.	2,252.80
	BE32271	Power take-off (PTO) driveline, 34.925-mm (1 3/8-in.) 1000 rpm telescoping tractor hookup with slip clutch For 9 Series - 469, 469 Silage, 569 and 559 Silage Balers.	1,811.70

450M Precutter Round Baler

Code	Attachment Identifier	Description	List Price Suggested USD (\$)
	BE32286	ATTACHMENTS FOR FIELD CONVERSIONContinued Power take-off (PTO) driveline, 540 rpm telescoping tractor hookup with cam clutch 469, 569 premium Baler models.	2,252.80
	BE32270	Power take-off (PTO) driveline, 540 rpm telescoping tractor hookup with slip clutch For 9 Series - 459, 459 Silage, 559, 559 Silage, 469, 469 Silage, 569 and 569 Silage Balers.	1,823.80
	BE32101	Side-sheet Enhancements Side-sheet enhancement kit For 468, 468 Silage Special, 568, 469, 469 Silage Special, 569, 460M and 560M Dry and Silage configurations. Replaceable wear liners made from abrasion resistant steel. Intended for highly abrasive crops such as corn stalks and peanut hay. Includes liners and attaching hardware. Can be used to repair balers with already worn side-sheets.	1,909.60
	BE32442	Silage Special Kits Silage special kit - 1.2192-m (4-ft.) wide Includes staggered belt roll auger kit and starter roll scraper knife. Recommended for baling Silage hay and very dry brittle crops.	1,885.40
	BE32443	Silage special kit - 1.524-m (5-ft.) wide Includes staggered belt roll auger kit and starter roll scraper knife. Recommended for baling Silage hay and very dry brittle crops.	2,080.10
	BE32551	Surface Wrap Premium b-wrap kit The B-wrap Kit is required to use B-wrap material. Balers must be Model Year 2013 or Model Year 2014, 469 or 569 Premium Round Balers with an International Standard Organization (ISO) BUS monitor. *Note: The Premium B-wrap kit is factory installed on all Model Year 2015, 469 and 569 Premium Round Balers. See www.ambraco.com for more details regarding the B-Wrap material only.	474.10
	BE32467	Standard b-wrap kit The B-wrap kit is required to use B-wrap material. Balers must be 7, 8, or 9 Series (non premium) with a BaleTrak Pro monitor. The speed compensation/slip clutch alert kit is also required. This kit will also accommodate 0 Series Round balers. Wiring harnesses for the 0 Series comes from the factory with the B-Wrap integration and not all of this kit will be used for the 0 series balers ONLY. See www.ambraco.com for more details regarding the B-Wrap material only.	474.10
	BE24157	Twine Wrap Adjustable twine guides (includes left and right-hand twine guides) <i>Left-hand and right-hand.</i> 547, 557 and 558, 567 and 568 Model.	218.90
	BE31125	Wheels And Tires 21.5 L - 16.1 in. Hi-flotation tire conversion For MegaWide or MegaWidePlus Pickups ONLY. Will cause feeding problems with Regular or MegaTooth Pickups. Includes set of 21.5L-16.1 in. tires/wheels, required 8-bolt hub and spindle assemblies, and attaching parts.	4,516.60

450M PR Round Baler

Equipment for Base Machine

46.1 In. (1171 mm) Wide Up to 60 In. (1524 mm) Diameter Bale Weighing up to 1100 Lbs. (499 kg)

Six 7 In. (178mm) Wide, DiamondTough Triple Weave Belts Diamond Tread Friction Surface Belts

Mato, Plate Type Belt Splices

Regular Pickup: 45.9 In. (1.2 M), Inside 55.5 In. (1.4 M), Flare to Flare

Roller Chain with V-Belt Drive

Four-Bar Pickup Reel

72 Teeth Adjustable Hay Compressors

Adjustable Height Control Side Flare Crop Guides

Constant Velocity 540 RPM PTO Tractor Hookup - Cat.

4

Lockback Collar

Slip Clutch Protected

Fixed Hydraulic Density Control

Large Feed Opening

Powered Roundbar Starter Roll

Staggered Belt Roll
Bearing Protectors

Double Electric Twine Arms

Visual Twine Movement Indicators

Six Ball Twine Storage

 $14 L \ x \ 16.1, \ 8 PR \ Hi \ Flotation \ Tires$

Adjustable Wheel Spindles

Screw Type Jack

Mechanical Bale Size Indicator

Hydraulic Gate Lockout

Flashing Warning Lights with Turning Signal

10,000 Lb. (45 kN) Safety Chain

BaleTrak Pro Monitor/Controller: (Less Mounting

Brackets) Monitor Functions:

Gate Closed-Ready

Bale Shape Indicators

Near Full Size Alert

Full Bale Alarm

Bale Full Size-Wrap Started

Oversize Bale Alert

Gate Partially Open

Display Bale Size Out of Net

Net Cutoff

Selection of Twine or Net

On Board Diagnostics

Bale Counter

Low Voltage Indicator

Bale Size Calibration

Display Error Codes

Manual Actuator Movement with Electronic Bypass

Controller

Net or Twine Application

Auto Wrap Cycle

Control of Bale Size

Control of Twine Spacing/Net Wraps

Number of End Wraps

End Wrap Location

Control of Soft Core

One Tractor Selective Control Valve is required when baler is equipped with BaleTrak Pro or

BaleTrak Plus Monitor/Controller.

Two Tractor Selective Control Valves are required when baler is equipped with BaleTrak Pro or BaleTrak Plus Monitor/Controller and Hydraulic

Pickup Lift.

For tractors not equipped with a convenience outlet, order AFH210360, 3-Terminal Convenience Outlet Wiring Harness from Parts, see Attachments

for Field Conversion.

List Price
Attachment Suggested
Code Identifier Description USD (\$)

Select One Code From Each Required Category

450M PR Round Baler

Code	Attachment Identifier	Description	List Price Suggested USD (\$)
		BASE MACHINE	
2421E		450M PR Round Baler	43,555.00
		DESTINATION	
0202		North America United States	In Base Price
0184		Canada	No Added Cost
		OPERATOR'S MANUAL AND DECALS	
0409		English	No Added Cost
0443		English/Spanish (U.S. ONLY) English and Spanish operator manual and bilingual decals.	No Added Cost
0413		French (Canada ONLY) French operator manual and text free decals.	No Added Cost
		BALER CONFIGURATION	
0501		Dry Hay Baler Configuration 450M Dry Hay Baler Configuration 1.8M MegaWide Plus Pickup COMMON, ADJUSTABLE CLEVIS SLIP CLUTCH ALERT Bale Trac Pro Display MegaWide Plus Rotor MegaWide Plus Baffle and Compression Rack TWINE	In Base Price
0502		SILAGE Baler Configuration 450M Silage Baler Configuration 4X5 MAIN FRAME BASE/SILAGE AUGER, 450 SILAGE PARTS TONGUE, COMMON, ADJUSTABLE CLEVIS Bale Trac Pro Display SILAGE IDENTIFIER DECALS SLIP CLUTCH ALERT	2,367.00
		POWER TAKE-OFF (PTO) DRIVELINE	
1010		540 rpm Power Take-Off (PTO) Hookup With Cam Clutch With Slip Clutch	In Base Price
		WRAPPING SYSTEM	
5500		Surface Wrap CoverEdge Surface Wrap, with Twine	In Base Price

450M PR Round Baler

Code	Attachment Identifier	Description	List Price Suggested USD (\$)
		WHEELS AND TIRES	
2020		14L x 16.1 in., 8 PR HiFlow tires	In Base Price
2030		21.5L - 16.1 in. Hi-Flotation Tires	1,691.00
		PICKUP	
3020		MegaWidePlus Pickup With Slip-Clutch Alert and Compensation Includes Pickup Gauge Wheels, Right and Left. Includes Pickup Gauge Wheels, Right and Left.	In Base Price
		PACKAGE CONFIGURATIONS	
0950		0950 Round Baler Package 450M PR Round Baler Package 1. 0501 DRY HAY Baler Configuration 2. 1010 540 Slip Clutch 3. 2020 14L x 16.1, 8PR, Hi-Flo Tires 4. 3020 Wide Pickup 5. 5500 CoverEdge Surface Wrap with Twine	No Added Cost
0951		0951 Round Baler Package 450M PR 0951 Round Baler Package 1. 0502 SILAGE Baler Configuration 2. 1010 540 Slip Clutch 3. 2020 14L x 16.1, 8PR, Hi-Flo Tires 4. 3020 Wide Pickup 5. 5500 CoverEdge Surface Wrap with Twine	No Added Cost
0953		0953 Round Baler Package 450M PR 0953 Round Baler Package 1. 0502 SILAGE Baler Configuration 2. 1010 540 Slip Clutch 3. 2030 21.5 - 16.1 8 Ply Tires 4. 3020 Wide Pickup 5. 5500 CoverEdge Surface Wrap with Twine	No Added Cost
-		BALE EJECTION	
9003		BALE EJECTION Bale Ramp Compatible with 4 ft x 5 ft and 5 ft x 5 ft Balers. Requires 2200 PSI Tractor Hydraulics.	1,684.00
9011		DISPLAYS Mounting Brackets for Monitor or Display or Controller - 5020, 5025, 6000, 7000, or 8000	82.00
3011		Series Cab Tractors For mounting BaleTrak Pro monitor to 5020, 5025, 6000, 6005, 6010, 6015, 6020, 7000, 7010, 7020, or 8000 Series Cab Tractors.	02.00
		PICKUP	
9001		Hydraulic Pickup Lift with Down Stop Balers with MegaWidePlus Pickup ONLY. Requires tractor equipped with two Selective Control Valve Functions. Balers with MegaWidePlus Pickup ONLY. 1) Requires tractor equipped with two Selective Control Valve Functions,	569.00

450M PR Round Baler

Continued

			List Price
	Attachment		Suggested
Code	Identifier	Description	ÜSD (\$)

PICKUP ...Continued...

OR

2) Requires three Tractor Selective Control Valve Functions if baler has Hydraulic Twine

DENSITY CONTROL

9014 Variable Core Valve 452.00

For 466, 566, 467, 567, 468, 568, 469, 569, 460 and 560 Models. Available only for machines ordered with option 5050-Electric Tie.

ALLIED SUPPLIER INFORMATION

FOR TWINE OR BALEBIND-XL, COVEREDGE SURFACE WRAP, OR ZEBRA SURFACE WRAP CONTACT: TAMA USA P.O. Box 506

Highway 61 & 155 Dubuque, IA 52001 Telephone: (800) 225-8946 Fax: (563) 583-3531

FOR PLATE TYPE BELT FASTENER TOOLING, PORTABLE BELT CUTTER,

OR PORTABLE BELT SPLICE TOOLING CONTACT:

MATO Corporation 124 Appalachian Drive Beckley, WV 25801 Telephone: (800) 344-6286 Fax: (304) 255-2501

FOR AUTOMATIC CHAIN OILER CONTACT:

Suburban Machine & Manufacturing, Inc.

301 Chelsea Road Monticello, MN 55362 Telephone: (800) 782-5752 (763) 295-5635 Fax: (763) 295-6601

www.gosuburban.com

FOR BALER'S CHOICE PRESERVATIVE, PRESERVATIVE APPLICATOR,

AND NET WRAP LIGHT KIT CONTACT:

Harvest Tec, Inc. P.O. Box 63 Hudson, WI 54016 Telephone: (715) 386-9100 Fax: (715) 386-9509

Refer to the Agricultural Sales Manual for additional information.

CUSTOMER GOLD KEY PROGRAMS

The Gold Key Customer Experience Tour is a personal guided tour that provides you with the unique opportunity to watch a machine similar to the one you are purchasing during its final stages of manufacturing. This tour can be scheduled by visiting goldkey.deere.com, a part of the Dealer Advertising Resources site.

ATTACHMENTS FOR FIELD CONVERSION

450M PR Round Baler

Code	Attachment Identifier	Description	List Price Suggested USD (\$)
		ATTACHMENTS FOR FIELD CONVERSIONContinued	
	BE32285	Bale Ejection Bale ramp Compatible with 459 Standard Round Baler. Requires 2200 PSI Tractor Hydraulics. Order BE32453 - Auxiliary Take-Up Arms if ordered as field installed attachment. Compatible with 4 ft x 5 ft Balers. Requires 2200 PSI Tractor Hydraulics.	1,852.40
	BE32453	Take up arms 459C Standard and PR Round Balers. Standard and PR Round Balers.	344.30
	BE32277	Baler Isobus Compatibility Tractor battery wiring harness for Non Isobus tractor For 30, 40, 50, 55, 60, or 70 Series Tractors or competitive tractor models without a current ISO Bus wiring harness installed. Requires a 3 terminal convenience outlet. Includes battery (AFH205692) harness and cab harness (AF205697). Due to restricted functionality, harness is recommended for Premium Round Baler use ONLY.	660.00
	BE31105	Crop Deflector Kits Crop deflector kit Included with balers ordered WITH CoverEdge Surface Wrap AND Regular pickup ONLY. Minimizes possible crop buildup in the corners of the rear gate. Recommended when baling cornstalks or other very dry, brittle crops. Can be field-installed on balers, new orders or previously shipped, built without factory-installed deflectors.	521.40
	BE23827	Density Control Variable core valve For all 450M and 550M configurations. For all 460M and 560M configurations. R Spec balers already have the Variable Core from the factory.	497.20
	BE32278	Displays Auxiliary International Standard Organization (ISO) Bus Harness For 6000, 7000, and 8000 Series Tractors without a current International Standard Organization (ISO) Bus wiring harness installed. Requires a 3 terminal convenience outlet. Includes battery harness (AFH205691) and cab harness (AFH205697). Due to restricted functionality harness is recommended for Premium Round Baler Use.	533.50
	BE30007	BaleTrak Pro Monitor less Mounting Brackets (order if second monitor is desired) "7" Series models. 1) Connects to Tractor 3-Terminal Convenience Outlet. For tractors not equipped with a Convenience Outlet, order AE50549, 3-Terminal Convenience Outlet Wiring Harness from Parts. 2) See Attachments for Field Conversion section to order Mounting Brackets.	1,716.00
	A53254	L Mount Bracket "5", "6", "7", "8", "9" and "0" Series models.	52.81
	A54171	Mounting Bracket for Console "5", "6" or "7" Series models.	49.40

450M PR Round Baler

Code	Attachment Identifier	Description	List Price Suggested USD (\$)
	E88560	ATTACHMENTS FOR FIELD CONVERSIONContinued Mounting Bracket for Monitor, Display, and Controller John Deere Sound-Gard Body Cab Tractors "5", "6", "7" or "8" Series models.	55.72
	BE23863	Mounting Brackets for Monitor, Display, and Controller 5000 or 6000 Series OS Tractors For mounting Electric Twine Control Module only to 5000 or 6000 Series Operator Station Tractor Roll-Over Protective Structure (ROPS). clamps to Roll-Over Protective Structure (ROPS).	97.90
		Ordering instructions for mounting Electric Twine Control Module:	
		For mounting the Electric Twine Control Module in John Deere 5000 (with Cab), 6000 and 7000 series Tractors with ComfortGard Cabs and on all 7000 series Open Station Tractors. Order the following brackets and hardware from parts: A54171, Console Mount Bracket 1 - 19M7784, Screw (M10 by 20) A53254, L Mount Bracket 2 - 19M7784, Screw (M10 by 20)	
		For mounting the Electric Twine Control Module in John Deere Tractors with Sound-Gard Body. Order the following plate and hardware from parts:	
		E88560, Console Plate 2 - 03H1701, Cge. Bolt (.25 by .75) 2 - 24H1657, Washer (.33 by 1.25 by .109) 2 - 14H952, Wing Nut (.25)	
		For mounting the Electric Twine Control Module on Open Station John Deere 5000 and 6000 Series Tractors. Order BE23863, Mounting Brackets (clamps on Roll-Over Protection Structure (ROPS) Support).	
		Also order the following brackets and hardware from parts: A54171, Console Mount Bracket 1 - 19M7784, Screw (M10 x 20) A53254, L Mount Bracket	
	BE23519	Mounting brackets for monitor or display controller - 5020, 5025, 6000, 7000, or 8000 Series Cab Tractors	90.20
		For mounting BaleTrak Pro monitor to 5020, 5025, 6000, 6005, 6010, 6015, 6020, 7000, 7010, 7020, or 8000 Series ComfortGard Cab Tractors.	
	BE23599	Mounting brackets for monitor or display controller - John Deere Sound-Gard body cab tractors "6" or "7" Series models.	90.20
		For mounting BaleTrak Pro, BaleTrak Plus or BaleWatch monitor to John Deere tractors with Sound-Gard Body cab.	
	BE23864	Mounting brackets for monitor or display or controller - 5000 or 5010 Series Cab Tractor For mounting BaleTrak Pro Monitor to 5000 or 5010 series Cab Tractor.	97.90
	BE24231	Mounting brackets for monitor or display or controller - 5020 Series Isolated Open Operator Station (IOOS) Tractors For mounting BaleTrak Pro monitor to 5020 Series Isolated Open Operator Station Tractors ONLY.	126.50
	BE23840	Mounting brackets for monitor or display or controller - 6000 Series OS or 7000 Series Tractor	100.10
		For mounting BaleTrak Pro monitor to 6000 Series Operator Station Tractors (SN148721 and below) or ALL 7000 Series Tractors.	

450M PR Round Baler

Code	Attachment Identifier	Description	List Price Suggested USD (\$)
	BE23862	ATTACHMENTS FOR FIELD CONVERSIONContinued Mounting brackets for monitor or display or controller - 6000, 6010, 6020 Series OS Tractors For mounting BaleTrak Pro monitor to 6000, 6010, or 6020 Series Open Operator Station Tractors (Standard Models SN148722 and above or Low Profile models SN148787 and above).	188.10
	BE23963	Mounting brackets for monitor or display or controller - 6003, 6005, or 7005 Series OS Tractors "6" or "7" Series models. For mounting BaleTrak Pro monitor to 6403, 6603, 6405, 6605 or 7405 Open Operator Station Tractors.	207.90
	BE32317	Slip Clutch Alert and Automatic Compensation Requires BaleTrak Pro Monitor and MegaWidePlus or MegaTooth pickup. Included in MegaWidePlus (Code 3020) or MegaTooth Pickup (Code 3010) for MY2010 and later models. Included in base equipment for MY2010 and later models. Requires BaleTrak Pro Monitor and MegaWidePlus pickup. Included in MegaWidePlus Pickup (Code 3020) for MY2010 and later models.	346.50
	BE32327	Slip clutch alert and automatic compensation Requires BaleTrak Pro Monitor and MegaWidePlus or MegaTooth pickup. Included in MegaWidePlus (Code 3020) or MegaTooth Pickup (Code 3010) for MY2010 and newer models. Included in base equipment for MY2010 and later models. Requires BaleTrak Pro Monitor and MegaWidePlus pickup. Included in MegaWidePlus Pickup (Code 3020) for MY2010 and newer models.	402.60
	BE23622	Drawbar Rubber Drawbar Shield "6", "7" or "8" Series models.	60.50
	AL81724	Drawbar Drawbar Dropdown Lowers the height of drawbar by approximately 76 mm (3 In.).	503.80
	RE63147	Drawbar Dropdown For 7000 Series John Deere Tractors - 51 mm (2 In.) Drop. Not compatible with Hi-Crop models.	334.40
	TY15133	Fire Extinguisher Fire Extinguisher Mounting Bracket Required for TY25183. Also order four (4) 37M7058 Self-Tapping Screws from Parts. Required to mount TY25183 Fire Extinguisher. Also order (4) 37M7058 Self-Tapping Screws from Parts. Required for TY15132, TY15815, TY24793 or TY25183. Also order (4) 37M7058 Self-Tapping Screws from Parts.	64.16
	AFH207443	Fire Extinguisher Mounting Bracket Required to mount TY25183 Fire Extinguisher. Also order 03M7184, (5) 14M7298, (4) 19M7407, and (4) 24M7024 to mount bracket.	215.43
	TY25183	Fire Extinguisher, Water Type (United States and Canada) Requires TY15133 Mounting Bracket and (4) 37M7058 Self-Tapping Screws from Parts. Requires AFH207443 Mounting Bracket and 03M7184, (5) 14M7298, (4) 19M7407, and (4) 24M7024 to mount bracket. Requires TY15133, Mounting Bracket.	167.86

450M PR Round Baler

Code	Attachment Identifier	Description	List Price Suggested USD (\$)
		ATTACHMENTS FOR FIELD CONVERSION Continued	
	BE32712	Gauge Wheels Complete Gauge Wheels, Arms, Hardware and decal for MegaWide Plus pickups Gauge Wheels and Arms for the Mega Wide Plus PIckup	282.70
	BE31132	Gauge Wheel and Tire for Regular, MegaWide Plus and MegaWide HC2 Pickup This is just the wheel and tire that will fit on the Regular, MegaWide Plus and the MegaWide HC2 pickups.	151.80
	RE17282	Harnesses 7-terminal electrical outlet socket For tractor with no rear electrical outlet for implements.	97.90
	AE50549	Convenience Outlet (3-Pin) For use on tractors that do not have a convenience outlet or do not provide the required voltage for BaleTrak Pro Monitors through the tractor's convenience outlet. Wiring Harness connects directly to the battery.	98.02
	AA37254	Harness, Convenience Outlet For adapting "5" and "6" Series monitors/displays/controllers with 3-Terminal female connector to 2-Terminal female tractor convenience outlet. For adapting Electrical Controls to 2-Terminal Convenience Outlet. Not for use with BaleTrak Pro.	145.72
	AE50531	Harness, Convenience Outlet For adapting "5" and "6" Series monitors/displays/controllers with 2-Terminal male connectors to 3-Terminal female tractor convenience outlet.	110.87
	BE24260	Hitches Safety chain for towed equipment, 4535.924 kg (10,000 lb) Order from JD Ottumwa Works.	45.10
	SW700-1510	Hydraulic Pickup Lift Fasse Hydraulic Multiplier Valve 1) For tractors with only one Selective Control Valve (SCV). 2) Includes International Standard Organization (ISO) hydraulic couplers and switch box. 3) For non International Standard Organization (ISO) tractors, appropriate couplers will need to be ordered through Parts.	475.96
	AE52498	Hydraulics Hydraulic Pressure Reduction Kit for High Flow and High Pressure Tractors 435 or 535 Round Balers.	262.07
	BE32686	Knives 14 KNIFE BUNDLE REPLACEMENTS	415.80
	BE32685	21 KNIFE BUNDLE REPLACEMENTS	621.50
	BE24158	Miscellaneous Adjustable twine guide, left side 447/448, 457/458, 457SS/458SS Models Left-hand.	161.70

450M PR Round Baler

Code	Attachment Identifier	Description	List Price Suggested USD (\$)
	BE32259	ATTACHMENTS FOR FIELD CONVERSIONContinued Auxiliary take-up roller For all 5 foot wide, "6", "7", "8", "9" and "0" Series models. Eliminates flipping and twisting of belts in hilly conditions.	597.30
	BE32258	Auxiliary take-up roller For all 4 foot wide, "6", "7", "8", "9" and "0" Series models except the 459 Standard and 459 and 450E models. Eliminates flipping and twisting of belts in hilly conditions.	587.40
	BE22696	Bale counter Full kit includes bale counter and hardware to mount counter.	69.30
	BE32291	Bale ramp Compatible with 5 ft x 5 ft Balers. Requires 2200 PSI Tractor Hydraulics.	1,602.70
	BE32284	Bale ramp - Spring loaded Compatible with 4 ft x 5 ft Balers. Requires 2200 PSI Tractor Hydraulics.	1,399.20
	BE32448	BaleTrak Pro monitor LESS mounting brackets (order if second monitor is desired) 1) Connects to Tractor 3-Terminal Convenience Outlet. For tractors not equipped with a Convenience Outlet, order AE50549, 3-Terminal Convenience Outlet Wiring Harness from Parts. 2) See Attachments for Field Conversion section to order Mounting Brackets.	1,648.90
	BE32262	Drawbar Shield	60.50
	RE20352	Exterior Convex Rearview Mirror with Mounting Bracket for John Deere Tractors with Sound-Gard Body Order from Waterloo.	197.06
	BE23893	Gathering wheels Balers with Regular and MegaTooth Pickup ONLY. 6, 7, 8, 9 and 0 Series models with Regular and MegaTooth Pickup ONLY.	1,994.30
	BE23828	High moisture kit - 1.2192-m (4-ft.) wide 1.21 m (4 ft) Wide.	924.00
	BE23829	High moisture kit - 1.524-m (5-ft.) wide 1.52 m (5 ft) Wide.	924.00
	AE57344	Hitch Kit for 2 In. Thick Tractor Drawbar For adapting baler hitch to 2 In. thick tractor drawbars.	434.77
	TY16055	Implement Warning Lights	171.71
	AE43296	Lacer Vise for Extra Service Life Belt Fasteners	267.04
	BE23861	Mounting brackets for monitor or display or controller - 5000, 5010, or 5020 Series OS Tractors For mounting BaleTrak Pro monitor to 5000, 5010, or 5020 Series Open Operator Station Tractors (Straddle Mount Open Operator Station ONLY for 5020 Series models).	94.60
	BE32182	PTO Driveline, 1-3/4 In. 1000 RPM Telescoping Tractor Hookup with Slip Clutch For 8 Series Models and Older-435, 535, 466, 466 Silage, 566, 467, 467 Silage, 567, 468, 468 Silage, and 568 Models.	1,929.40

450M PR Round Baler

Code	Attachment Identifier	Description	List Price Suggested USD (\$)
	BE32186	ATTACHMENTS FOR FIELD CONVERSIONContinued PTO Driveline, 1-3/8 In. 1000 RPM Telescoping Tractor Hookup with Slip Clutch For 8 Series Models and Older-435, 535, 466, 466 Silage, 566, 467, 467 Silage, 567, 468, 468 Silage, and 568 Models.	1,712.70
	BE32185	PTO Driveline, 540 RPM Telescoping Tractor Hookup with Slip Clutch For 8 Series Models and Older - 435, 535, 466, 466 Silage, 566, 467, 467 Silage, 567, 468, 468 Silage and 568 Balers.	1,712.70
	BE31145	Pickup Gauge Wheels, Right and Left "6" or "7" Series models. Balers with Regular or MegaTooth Pickup ONLY.	712.80
	BE24261	Safety chain for towed equipment, 9071.8474 kg (20,000 lb)	93.50
	BE31183	Silage special kit - 1.2192-m (4-ft.) wide Includes staggered belt roll auger kit and starter roll scraper knife. Recommended for bailing silage hay and very dry britte crops. For 456, 466, 457, 458 and 468 Models.	1,247.40
	BE24159	Variable core valve	497.20
	BE32298	Variable core valve Available only for machines ordered with option 5050 - Electric Tie.	477.40
	BE32310	Pickup Corn cob filler plates 8, 9 and 0 Series Models only with MegaWide Pickup with Roller Baffle. For improved tooth life and prevention of corn cobs lodging in pickup. Not compatible to the HC2 Precutter feed system.	402.60
	BE32257	Corn stalk compression rack 8, 9 and 0 Series Models only with MegaWide Pickup with Roller Baffle. For improved capacity in chopped (fluffy) cornstalks. This is not compatible to the HC2 Precutter feed systems.	672.10
	BE32241	Hydraulic pickup lift with down stop Balers with Regular Pickup ONLY. 1) Requires tractor equipped with two Selective Control Valve Functions, OR 2) Requires three Tractor Selective Control Valve Functions if baler has Hydraulic Twine Wrap.	625.90
	BE32240	Hydraulic pickup lift with down stop Balers with MegaWidePlus Pickup ONLY. 1) Requires tractor equipped with two Selective Control Valve Functions, OR 2) Requires three Tractor Selective Control Valve Functions if baler has Hydraulic Twine Wrap.	625.90
	BE31133	Regular Pickup Gauge Wheel kit Gauge Wheel and Arm attachment for Regular Pickups only.	324.50
	BE32287	Power Take-off (Pto) Driveline Power take-off (PTO) driveline, 34.925-mm (1 3/8-in.) 1000 rpm telescoping tractor hookup with cam clutch 469, 569 premium Baler models.	2,252.80

450M PR Round Baler

Code	Attachment Identifier	Description	List Price Suggested USD (\$)
	BE32271	ATTACHMENTS FOR FIELD CONVERSIONContinued Power take-off (PTO) driveline, 34.925-mm (1 3/8-in.) 1000 rpm telescoping tractor hookup with slip clutch For 9 Series - 469, 469 Silage, 569 and 559 Silage Balers.	1,811.70
	BE32286	Power take-off (PTO) driveline, 540 rpm telescoping tractor hookup with cam clutch 469, 569 premium Baler models.	2,252.80
	BE32270	Power take-off (PTO) driveline, 540 rpm telescoping tractor hookup with slip clutch For 9 Series - 459, 459 Silage, 559, 559 Silage, 469, 469 Silage, 569 and 569 Silage Balers.	1,823.80
	BE32101	Side-sheet Enhancements Side-sheet enhancement kit For 468, 468 Silage Special, 568, 469, 469 Silage Special, 569, 460M and 560M Dry and Silage configurations. Replaceable wear liners made from abrasion resistant steel. Intended for highly abrasive crops such as corn stalks and peanut hay. Includes liners and attaching hardware. Can be used to repair balers with already worn side-sheets.	1,909.60
	BE32442	Silage Special Kits Silage special kit - 1.2192-m (4-ft.) wide Includes staggered belt roll auger kit and starter roll scraper knife. Recommended for baling Silage hay and very dry brittle crops.	1,885.40
	BE32443	Silage special kit - 1.524-m (5-ft.) wide Includes staggered belt roll auger kit and starter roll scraper knife. Recommended for baling Silage hay and very dry brittle crops.	2,080.10
	BE32551	Surface Wrap Premium b-wrap kit The B-wrap Kit is required to use B-wrap material. Balers must be Model Year 2013 or Model Year 2014, 469 or 569 Premium Round Balers with an International Standard Organization (ISO) BUS monitor. *Note: The Premium B-wrap kit is factory installed on all Model Year 2015, 469 and 569 Premium Round Balers. See www.ambraco.com for more details regarding the B-Wrap material only.	474.10
	BE32467	Standard b-wrap kit The B-wrap kit is required to use B-wrap material. Balers must be 7, 8, or 9 Series (non premium) with a BaleTrak Pro monitor. The speed compensation/slip clutch alert kit is also required. This kit will also accommodate 0 Series Round balers. Wiring harnesses for the 0 Series comes from the factory with the B-Wrap integration and not all of this kit will be used for the 0 series balers ONLY. See www.ambraco.com for more details regarding the B-Wrap material only.	474.10
	BE24157	Twine Wrap Adjustable twine guides (includes left and right-hand twine guides) <i>Left-hand and right-hand.</i> 547, 557 and 558, 567 and 568 Model.	218.90
	BE31125	Wheels And Tires 21.5 L - 16.1 in. Hi-flotation tire conversion For MegaWide or MegaWidePlus Pickups ONLY. Will cause feeding problems with Regular or MegaTooth Pickups. Includes set of 21.5L-16.1 in. tires/wheels, required 8-bolt hub and spindle assemblies, and attaching parts.	4,516.60

450M PR Round Baler

450M Precutter Round Baler PR

Equipment for Base Machine

 $46.1~\rm{In.}~(1171~\rm{mm})$ Wide Up to 60 In. (1524 mm) Diameter Bale Weighing up to 1100 Lbs. (499 kg)

Six 7 In. (178mm) Wide, DiamondTough Triple Weave Belts Diamond Tread Friction Surface Belts

Mato, Plate Type Belt Splices

MegaWide HC2 Feed System: 2.2m Flare to Flare

14 knives

Drop floor

Third drive Roll

Centralized grease banks

Driven silage auger

Auxiliary take up roller

External belt guides

Roller Chain driven Four-Bar Pickup Reel

72 Teeth

Adjustable Hay Compressors

Adjustable Height Control

Side Flare Crop Guides

Constant Velocity 1000 RPM PTO Tractor Hookup -

Cat. 4

Lockback Collar

Premium Cut-Out Clutch Protected

Fixed Hydraulic Density Control

Large Feed Opening

Powered Roundbar Starter Roll

Staggered Belt

Roll Bearing Protectors

Double Electric Twine Arms

Visual Twine Movement Indicators

Six Ball Twine Storage

 $14L \times 16.1$, 8PR Hi Flotation Tires

Adjustable Wheel Spindles

Screw Type Jack

Mechanical Bale Size Indicator

Hydraulic Gate Lockout

Flashing Warning Lights with Turning Signal

10,000 Lb. (45 kN) Safety Chain

BaleTrak Pro Monitor/Controller: (Less Mounting Brackets) Monitor Functions:

Gate Closed-Ready

Bale Shape Indicators

Near Full Size Alert

Full Bale Alarm

Bale Full Size-Wrap Started

Oversize Bale Alert

Gate Partially Open

Display Bale Size

Out of Net

Net Cutoff

Selection of Twine or Net

On Board Diagnostics

Bale Counter

Low Voltage Indicator

Bale Size Calibration

Display Error Codes

Manual Actuator Movement with Electronic Bypass

Controller

Functions: Net or Twine Application

Auto Wrap Cycle

Control of Bale Size

Control of Twine Spacing/Net Wraps

Number of End Wraps

End Wrap Location

Control of Soft Core

One Tractor Selective Control Valve is required when baler is equipped with BaleTrak Pro or

BaleTrak Plus Monitor/Controller.

Two Tractor Selective Control Valves are required when baler is equipped with BaleTrak Pro or BaleTrak Plus Monitor/Controller and Hydraulic

Pickup Lift.

For tractors not equipped with a convenience outlet, order AFH210360, 3-Terminal Convenience Outlet Wiring Harness from Parts, see Attachments for Field Conversion.

450M Precutter Round Baler PR

Code	Attachment Identifier	Description	List Price Suggested USD (\$)
		Select One Code From Each Required Category	
		BASE MACHINE	
2426E		450M Precutter Round Baler PR	63,621.00
		DESTINATION	
0202		North America United States	In Base Price
0184		Canada	No Added Cost
		OPERATOR'S MANUAL AND DECALS	
0409		English	No Added Cost
0443		English/Spanish (U.S. ONLY) English and Spanish operator manual and bilingual decals.	No Added Cost
0413		French (Canada ONLY) French operator manual and text free decals.	No Added Cost
		BALER CONFIGURATION	
0503		Precutter Baler Configuration 450M Precutter Baler Configuration 14 KNIFE 4X5 SILAGE PRECUTTER 2.2 METER PICKUP HYDRAULIC DROP FLOOR PRECUTTER TONGUE ROUND BALER 540RPM OR 1000 RPM PRECUTTER GEARBOX SLIP CLUTCH ALERT PRECUTTER IDENTIFIER DECALS MEGAWIDE PLUS GAUGE WHEEL 3RD ROLL DRIVE 4X5 21.5L-16.1 Tires, Precutter SILAGE PARTS GREASE BANKS NET AND TWINE MAIN DRIVELINE - CUT OUT CLUTCH	In Base Price
		POWER TAKE-OFF (PTO) DRIVELINE	
1020		35 mm (1-3/8 in.) 1000 rpm Power Take-Off (PTO) Hookup With Cam Clutch	In Base Price
		WRAPPING SYSTEM	

450M Precutter Round Baler PR

Continued

Code	Attachment Identifier	Description	List Price Suggested USD (\$)
		WRAPPING SYSTEMContinued	
5500		Surface Wrap CoverEdge Surface Wrap, with Twine	In Base Price
		WHEELS AND TIRES	
2030		21.5L - 16.1 in. Hi-Flotation Tires	In Base Price
		PICKUP	
3040		Precutter Pickup 4 FOOT PRECUTTER PICKUP PRECUTTER PICKUP GAUGE WHEELS Feed Unit, RB PRECUTTER PICKUP DRIVES Feed Unit, RB PRECUTTER ROTOR DRIVES Feed Unit, 4FT RB PRECUTTER ROTOR 5' Mega wide Pickup Reel FEED UNIT, BAFFLE Feed Unit, 4FT RB PRECUTTER 14 KNIFE FLOOR	In Base Price
		PACKAGE CONFIGURATIONS	
0956		0956 Round Baler Package 450M PR 956 Round Baler Package 1. 0503 PRECUTTER Baler Configuration 2. 1010 1-3/8 In. 1000 RPM PTO Hookup (CV) with Cut-out Clutch 3. 2030 21.5 - 16.1 8 Ply Tires 4. 3040 Precutter Pickup 5. 5500 CoverEdge Surface Wrap with Twine	No Added Cost
		DISPLAYS	
9011		Mounting Brackets for Monitor or Display or Controller - 5020, 5025, 6000, 7000, or 8000 Series Cab Tractors For mounting BaleTrak Pro monitor to 5020, 5025, 6000, 6005, 6010, 6015, 6020, 7000, 7010, 7020, or 8000 Series Cab Tractors.	82.00
		KNIVES	
9120		14 Knife Replacement Bundle	378.00
9122		14 Knife-Blank Filler Bundle If the Precutter will not be used to cut and size crop, these blanks can replace the knives to fill the void and keep material out of the floor to allow for easier installation of the knives at a later date.	302.00
		DENSITY CONTROL	
9014		Variable Core Valve For 466, 566, 467, 567, 468, 568, 469, 569, 460 and 560 Models. Available only for machines ordered with option 5050-Electric Tie.	452.00

ALLIED SUPPLIER INFORMATION

450M Precutter Round Baler PR

Continued

			List Price
	Attachment		Suggested
Code	Identifier	Description	USD (\$)

ALLIED SUPPLIER INFORMATION ...Continued...

FOR TWINE OR BALEBIND-XL, COVEREDGE SURFACE WRAP, OR

ZEBRA SURFACE WRAP CONTACT:

TAMA USA P.O. Box 506 Highway 61 & 155

Dubuque, IA 52001 Telephone: (800) 225-8946 Fax: (563) 583-3531

FOR PLATE TYPE BELT FASTENER TOOLING, PORTABLE BELT CUTTER,

OR PORTABLE BELT SPLICE TOOLING CONTACT:

MATO Corporation 124 Appalachian Drive Beckley, WV 25801 Telephone: (800) 344-6286 Fax: (304) 255-2501

FOR AUTOMATIC CHAIN OILER CONTACT:

Suburban Machine & Manufacturing, Inc.

301 Chelsea Road Monticello, MN 55362 Telephone: (800) 782-5752 (763) 295-5635 Fax: (763) 295-6601

www.gosuburban.com

FOR BALER'S CHOICE PRESERVATIVE, PRESERVATIVE APPLICATOR,

AND NET WRAP LIGHT KIT CONTACT:

Harvest Tec, Inc. P.O. Box 63 Hudson, WI 54016 Telephone: (715) 386-9100

Fax: (715) 386-9509

Refer to the Agricultural Sales Manual for additional information.

CUSTOMER GOLD KEY PROGRAMS

The Gold Key Customer Experience Tour is a personal guided tour that provides you with the unique opportunity to watch a machine similar to the one you are purchasing during its final stages of manufacturing. This tour can be scheduled by visiting goldkey.deere.com, a part of the Dealer Advertising Resources site.

ATTACHMENTS FOR FIELD CONVERSION

Bale Ejection

BE32285 Bale ramp 1,852.40

Compatible with 459 Standard Round Baler. Requires 2200 PSI Tractor Hydraulics.

Order BE32453 - Auxiliary Take-Up Arms if ordered as field installed attachment.

Compatible with 4 ft x 5 ft Balers. Requires 2200 PSI Tractor Hydraulics.

BE32453 Take up arms 344.30

459C Standard and PR Round Balers. Standard and PR Round Balers.

450M Precutter Round Baler PR

Code	Attachment Identifier	Description	List Price Suggested USD (\$)
	BE32277	ATTACHMENTS FOR FIELD CONVERSIONContinued Baler Isobus Compatibility Tractor battery wiring harness for Non Isobus tractor For 30, 40, 50, 55, 60, or 70 Series Tractors or competitive tractor models without a current ISO Bus wiring harness installed. Requires a 3 terminal convenience outlet. Includes battery (AFH205692) harness and cab harness (AF205697). Due to restricted functionality, harness is recommended for Premium Round Baler use ONLY.	660.00
	BE31105	Crop Deflector Kits Crop deflector kit Included with balers ordered WITH CoverEdge Surface Wrap AND Regular pickup ONLY. Minimizes possible crop buildup in the corners of the rear gate. Recommended when baling cornstalks or other very dry, brittle crops. Can be field-installed on balers, new orders or previously shipped, built without factory-installed deflectors.	521.40
	BE23827	Density Control Variable core valve For all 450M and 550M configurations. For all 460M and 560M configurations. R Spec balers already have the Variable Core from the factory.	497.20
	BE32278	Displays Auxiliary International Standard Organization (ISO) Bus Harness For 6000, 7000, and 8000 Series Tractors without a current International Standard Organization (ISO) Bus wiring harness installed. Requires a 3 terminal convenience outlet. Includes battery harness (AFH205691) and cab harness (AFH205697). Due to restricted functionality harness is recommended for Premium Round Baler Use.	533.50
	BE30007	BaleTrak Pro Monitor less Mounting Brackets (order if second monitor is desired) "7" Series models. 1) Connects to Tractor 3-Terminal Convenience Outlet. For tractors not equipped with a Convenience Outlet, order AE50549, 3-Terminal Convenience Outlet Wiring Harness from Parts. 2) See Attachments for Field Conversion section to order Mounting Brackets.	1,716.00
	A53254	L Mount Bracket "5", "6", "7", "8", "9" and "0" Series models.	52.81
	A54171	Mounting Bracket for Console "5", "6" or "7" Series models.	49.40
	E88560	Mounting Bracket for Monitor, Display, and Controller John Deere Sound-Gard Body Cab Tractors "5", "6", "7" or "8" Series models.	55.72

450M Precutter Round Baler PR

Code	Attachment Identifier	Description	List Price Suggested USD (\$)
	BE23863	ATTACHMENTS FOR FIELD CONVERSIONContinued Mounting Brackets for Monitor, Display, and Controller 5000 or 6000 Series OS Tractors For mounting Electric Twine Control Module only to 5000 or 6000 Series Operator Station Tractor Roll-Over Protective Structure (ROPS). clamps to Roll-Over Protective Structure (ROPS).	97.90
		Ordering instructions for mounting Electric Twine Control Module:	
		For mounting the Electric Twine Control Module in John Deere 5000 (with Cab), 6000 and 7000 series Tractors with ComfortGard Cabs and on all 7000 series Open Station Tractors. Order the following brackets and hardware from parts: A54171, Console Mount Bracket 1 - 19M7784, Screw (M10 by 20) A53254, L Mount Bracket 2 - 19M7784, Screw (M10 by 20)	
		For mounting the Electric Twine Control Module in John Deere Tractors with Sound-Gard Body.	
		Ody. Oddr the following plate and hardware from parts: E88560, Console Plate 2 - 03H1701, Cge. Bolt (.25 by .75) 2 - 24H1657, Washer (.33 by 1.25 by .109) 2 - 14H952, Wing Nut (.25)	
		For mounting the Electric Twine Control Module on Open Station John Deere 5000 and 6000	
		Series Tractors. Order BE23863, Mounting Brackets (clamps on Roll-Over Protection Structure (ROPS) Support).	
		Also order the following brackets and hardware from parts: A54171, Console Mount Bracket 1 - 19M7784, Screw (M10 x 20) A53254, L Mount Bracket	
	BE23519	Mounting brackets for monitor or display controller - 5020, 5025, 6000, 7000, or 8000 Series Cab Tractors For mounting BaleTrak Pro monitor to 5020, 5025, 6000, 6005, 6010, 6015, 6020, 7000, 7010, 7020, or 8000 Series ComfortGard Cab Tractors.	90.20
	BE23599	Mounting brackets for monitor or display controller - John Deere Sound-Gard body cab tractors "6" or "7" Series models.	90.20
		For mounting BaleTrak Pro, BaleTrak Plus or BaleWatch monitor to John Deere tractors with Sound-Gard Body cab.	
	BE23864	Mounting brackets for monitor or display or controller - 5000 or 5010 Series Cab Tractor For mounting BaleTrak Pro Monitor to 5000 or 5010 series Cab Tractor.	97.90
	BE24231	Mounting brackets for monitor or display or controller - 5020 Series Isolated Open Operator Station (IOOS) Tractors For mounting BaleTrak Pro monitor to 5020 Series Isolated Open Operator Station Tractors ONLY.	126.50
	BE23840	Mounting brackets for monitor or display or controller - 6000 Series OS or 7000 Series Tractor For mounting BaleTrak Pro monitor to 6000 Series Operator Station Tractors (SN148721 and	100.10
		below) or ALL 7000 Series Tractors.	
	BE23862	Mounting brackets for monitor or display or controller - 6000, 6010, 6020 Series OS Tractors For mounting BaleTrak Pro monitor to 6000, 6010, or 6020 Series Open Operator Station Tractors (Standard Models SN148722 and above or Low Profile models SN148787 and above).	188.10

450M Precutter Round Baler PR

Code	Attachment Identifier	Description	List Price Suggested USD (\$)
	BE23963	ATTACHMENTS FOR FIELD CONVERSIONContinued Mounting brackets for monitor or display or controller - 6003, 6005, or 7005 Series OS Tractors "6" or "7" Series models. For mounting BaleTrak Pro monitor to 6403, 6603, 6405, 6605 or 7405 Open Operator Station Tractors.	207.90
	BE32317	Slip Clutch Alert and Automatic Compensation Requires BaleTrak Pro Monitor and MegaWidePlus or MegaTooth pickup. Included in MegaWidePlus (Code 3020) or MegaTooth Pickup (Code 3010) for MY2010 and later models. Included in base equipment for MY2010 and later models. Requires BaleTrak Pro Monitor and MegaWidePlus pickup. Included in MegaWidePlus Pickup (Code 3020) for MY2010 and later models.	346.50
	BE32327	Slip clutch alert and automatic compensation Requires BaleTrak Pro Monitor and MegaWidePlus or MegaTooth pickup. Included in MegaWidePlus (Code 3020) or MegaTooth Pickup (Code 3010) for MY2010 and newer models. Included in base equipment for MY2010 and later models. Requires BaleTrak Pro Monitor and MegaWidePlus pickup. Included in MegaWidePlus Pickup (Code 3020) for MY2010 and newer models.	402.60
	BE23622	Drawbar Rubber Drawbar Shield "6", "7" or "8" Series models.	60.50
	AL81724	Drawbar Drawbar Dropdown Lowers the height of drawbar by approximately 76 mm (3 In.).	503.80
	RE63147	Drawbar Dropdown For 7000 Series John Deere Tractors - 51 mm (2 In.) Drop. Not compatible with Hi-Crop models.	334.40
	TY15133	Fire Extinguisher Fire Extinguisher Mounting Bracket Required for TY25183. Also order four (4) 37M7058 Self-Tapping Screws from Parts. Required to mount TY25183 Fire Extinguisher. Also order (4) 37M7058 Self-Tapping Screws from Parts. Required for TY15132, TY15815, TY24793 or TY25183. Also order (4) 37M7058 Self-Tapping Screws from Parts.	64.16
	AFH207443	Fire Extinguisher Mounting Bracket Required to mount TY25183 Fire Extinguisher. Also order 03M7184, (5) 14M7298, (4) 19M7407, and (4) 24M7024 to mount bracket.	215.43
	TY25183	Fire Extinguisher, Water Type (United States and Canada) Requires TY15133 Mounting Bracket and (4) 37M7058 Self-Tapping Screws from Parts. Requires AFH207443 Mounting Bracket and 03M7184, (5) 14M7298, (4) 19M7407, and (4) 24M7024 to mount bracket. Requires TY15133, Mounting Bracket.	167.86
	BE32712	Gauge Wheels Complete Gauge Wheels, Arms, Hardware and decal for MegaWide Plus pickups Gauge Wheels and Arms for the Mega Wide Plus Plckup	282.70

450M Precutter Round Baler PR

Code	Attachment Identifier	Description	List Price Suggested USD (\$)
	BE31132	ATTACHMENTS FOR FIELD CONVERSIONContinued Gauge Wheel and Tire for Regular, MegaWide Plus and MegaWide HC2 Pickup This is just the wheel and tire that will fit on the Regular, MegaWide Plus and the MegaWide HC2 pickups.	151.80
	RE17282	Harnesses 7-terminal electrical outlet socket For tractor with no rear electrical outlet for implements.	97.90
	AE50549	Convenience Outlet (3-Pin) For use on tractors that do not have a convenience outlet or do not provide the required voltage for BaleTrak Pro Monitors through the tractor's convenience outlet. Wiring Harness connects directly to the battery.	98.02
	AA37254	Harness, Convenience Outlet For adapting "5" and "6" Series monitors/displays/controllers with 3-Terminal female connector to 2-Terminal female tractor convenience outlet. For adapting Electrical Controls to 2-Terminal Convenience Outlet. Not for use with BaleTrak Pro.	145.72
	AE50531	Harness, Convenience Outlet For adapting "5" and "6" Series monitors/displays/controllers with 2-Terminal male connectors to 3-Terminal female tractor convenience outlet.	110.87
	BE24260	Hitches Safety chain for towed equipment, 4535.924 kg (10,000 lb) Order from JD Ottumwa Works.	45.10
	SW700-1510	Hydraulic Pickup Lift Fasse Hydraulic Multiplier Valve 1) For tractors with only one Selective Control Valve (SCV). 2) Includes International Standard Organization (ISO) hydraulic couplers and switch box. 3) For non International Standard Organization (ISO) tractors, appropriate couplers will need to be ordered through Parts.	475.96
	AE52498	Hydraulics Hydraulic Pressure Reduction Kit for High Flow and High Pressure Tractors 435 or 535 Round Balers.	262.07
	BE32686	Knives 14 KNIFE BUNDLE REPLACEMENTS	415.80
	BE32685	21 KNIFE BUNDLE REPLACEMENTS	621.50
	BE24158	Miscellaneous Adjustable twine guide, left side 447/448, 457/458, 457SS/458SS Models Left-hand.	161.70
	BE32259	Auxiliary take-up roller For all 5 foot wide, "6", "7", "8", "9" and "0" Series models. Eliminates flipping and twisting of belts in hilly conditions.	597.30

450M Precutter Round Baler PR

Code	Attachment Identifier	Description	List Price Suggested USD (\$)
	BE32258	ATTACHMENTS FOR FIELD CONVERSIONContinued Auxiliary take-up roller For all 4 foot wide, "6", "7", "8", "9" and "0" Series models except the 459 Standard and 459 and 450E models. Eliminates flipping and twisting of belts in hilly conditions.	587.40
	BE22696	Bale counter Full kit includes bale counter and hardware to mount counter.	69.30
	BE32291	Bale ramp Compatible with 5 ft x 5 ft Balers. Requires 2200 PSI Tractor Hydraulics.	1,602.70
	BE32284	Bale ramp - Spring loaded Compatible with 4 ft x 5 ft Balers. Requires 2200 PSI Tractor Hydraulics.	1,399.20
	BE32448	BaleTrak Pro monitor LESS mounting brackets (order if second monitor is desired) 1) Connects to Tractor 3-Terminal Convenience Outlet. For tractors not equipped with a Convenience Outlet, order AE50549, 3-Terminal Convenience Outlet Wiring Harness from Parts. 2) See Attachments for Field Conversion section to order Mounting Brackets.	1,648.90
	BE32262	Drawbar Shield	60.50
	RE20352	Exterior Convex Rearview Mirror with Mounting Bracket for John Deere Tractors with Sound-Gard Body Order from Waterloo.	197.06
	BE23893	Gathering wheels Balers with Regular and MegaTooth Pickup ONLY. 6, 7, 8, 9 and 0 Series models with Regular and MegaTooth Pickup ONLY.	1,994.30
	BE23828	High moisture kit - 1.2192-m (4-ft.) wide 1.21 m (4-ft) Wide.	924.00
	BE23829	High moisture kit - 1.524-m (5-ft.) wide 1.52 m (5 ft) Wide.	924.00
	AE57344	Hitch Kit for 2 In. Thick Tractor Drawbar For adapting baler hitch to 2 In. thick tractor drawbars.	434.77
	TY16055	Implement Warning Lights	171.71
	AE43296	Lacer Vise for Extra Service Life Belt Fasteners	267.04
	BE23861	Mounting brackets for monitor or display or controller - 5000, 5010, or 5020 Series OS Tractors For mounting BaleTrak Pro monitor to 5000, 5010, or 5020 Series Open Operator Station Tractors (Straddle Mount Open Operator Station ONLY for 5020 Series models).	94.60
	BE32182	PTO Driveline, 1-3/4 In. 1000 RPM Telescoping Tractor Hookup with Slip Clutch For 8 Series Models and Older-435, 535, 466, 466 Silage, 566, 467, 467 Silage, 567, 468, 468 Silage, and 568 Models.	1,929.40
	BE32186	PTO Driveline, 1-3/8 In. 1000 RPM Telescoping Tractor Hookup with Slip Clutch For 8 Series Models and Older-435, 535, 466, 466 Silage, 566, 467, 467 Silage, 567, 468, 468 Silage, and 568 Models.	1,712.70

450M Precutter Round Baler PR

Code	Attachment Identifier	Description	List Price Suggested USD (\$)
	BE32185	ATTACHMENTS FOR FIELD CONVERSIONContinued PTO Driveline, 540 RPM Telescoping Tractor Hookup with Slip Clutch For 8 Series Models and Older - 435, 535, 466, 466 Silage, 566, 467, 467 Silage, 567, 468, 468 Silage and 568 Balers.	1,712.70
	BE31145	Pickup Gauge Wheels, Right and Left "6" or "7" Series models. Balers with Regular or MegaTooth Pickup ONLY.	712.80
	BE24261	Safety chain for towed equipment, 9071.8474 kg (20,000 lb)	93.50
	BE31183	Silage special kit - 1.2192-m (4-ft.) wide Includes staggered belt roll auger kit and starter roll scraper knife. Recommended for bailing silage hay and very dry britte crops. For 456, 466, 457, 458 and 468 Models.	1,247.40
	BE24159	Variable core valve	497.20
	BE32298	Variable core valve Available only for machines ordered with option 5050 - Electric Tie.	477.40
	BE32310	Pickup Corn cob filler plates 8, 9 and 0 Series Models only with MegaWide Pickup with Roller Baffle. For improved tooth life and prevention of corn cobs lodging in pickup. Not compatible to the HC2 Precutter feed system.	402.60
	BE32257	Corn stalk compression rack 8, 9 and 0 Series Models only with MegaWide Pickup with Roller Baffle. For improved capacity in chopped (fluffy) cornstalks. This is not compatible to the HC2 Precutter feed systems.	672.10
	BE32241	Hydraulic pickup lift with down stop Balers with Regular Pickup ONLY. 1) Requires tractor equipped with two Selective Control Valve Functions, OR 2) Requires three Tractor Selective Control Valve Functions if baler has Hydraulic Twine Wrap.	625.90
	BE32240	Hydraulic pickup lift with down stop Balers with MegaWidePlus Pickup ONLY. 1) Requires tractor equipped with two Selective Control Valve Functions, OR 2) Requires three Tractor Selective Control Valve Functions if baler has Hydraulic Twine Wrap.	625.90
	BE31133	Regular Pickup Gauge Wheel kit Gauge Wheel and Arm attachment for Regular Pickups only.	324.50
	BE32287	Power Take-off (Pto) Driveline Power take-off (PTO) driveline, 34.925-mm (1 3/8-in.) 1000 rpm telescoping tractor hookup with cam clutch 469, 569 premium Baler models.	2,252.80
	BE32271	Power take-off (PTO) driveline, 34.925-mm (1 3/8-in.) 1000 rpm telescoping tractor hookup with slip clutch For 9 Series - 469, 469 Silage, 569 and 559 Silage Balers.	1,811.70

450M Precutter Round Baler PR

Code	Attachment Identifier	Description	List Price Suggested USD (\$)
	BE32286	ATTACHMENTS FOR FIELD CONVERSION Continued Power take-off (PTO) driveline, 540 rpm telescoping tractor hookup with cam clutch 469, 569 premium Baler models.	2,252.80
	BE32270	Power take-off (PTO) driveline, 540 rpm telescoping tractor hookup with slip clutch For 9 Series - 459, 459 Silage, 559, 559 Silage, 469, 469 Silage, 569 and 569 Silage Balers.	1,823.80
	BE32101	Side-sheet Enhancements Side-sheet enhancement kit For 468, 468 Silage Special, 568, 469, 469 Silage Special, 569, 460M and 560M Dry and Silage configurations. Replaceable wear liners made from abrasion resistant steel. Intended for highly abrasive crops such as corn stalks and peanut hay. Includes liners and attaching hardware. Can be used to repair balers with already worn side-sheets.	1,909.60
	BE32442	Silage Special Kits Silage special kit - 1.2192-m (4-ft.) wide Includes staggered belt roll auger kit and starter roll scraper knife. Recommended for baling Silage hay and very dry brittle crops.	1,885.40
	BE32443	Silage special kit - 1.524-m (5-ft.) wide Includes staggered belt roll auger kit and starter roll scraper knife. Recommended for baling Silage hay and very dry brittle crops.	2,080.10
	BE32551	Surface Wrap Premium b-wrap kit The B-wrap Kit is required to use B-wrap material. Balers must be Model Year 2013 or Model Year 2014, 469 or 569 Premium Round Balers with an International Standard Organization (ISO) BUS monitor. *Note: The Premium B-wrap kit is factory installed on all Model Year 2015, 469 and 569 Premium Round Balers. See www.ambraco.com for more details regarding the B-Wrap material only.	474.10
	BE32467	Standard b-wrap kit The B-wrap kit is required to use B-wrap material. Balers must be 7, 8, or 9 Series (non premium) with a BaleTrak Pro monitor. The speed compensation/slip clutch alert kit is also required. This kit will also accommodate 0 Series Round balers. Wiring harnesses for the 0 Series comes from the factory with the B-Wrap integration and not all of this kit will be used for the 0 series balers ONLY. See www.ambraco.com for more details regarding the B-Wrap material only.	474.10
	BE24157	Twine Wrap Adjustable twine guides (includes left and right-hand twine guides) <i>Left-hand and right-hand.</i> 547, 557 and 558, 567 and 568 Model.	218.90
	BE31125	Wheels And Tires 21.5 L - 16.1 in. Hi-flotation tire conversion For MegaWide or MegaWidePlus Pickups ONLY. Will cause feeding problems with Regular or MegaTooth Pickups. Includes set of 21.5L-16.1 in. tires/wheels, required 8-bolt hub and spindle assemblies, and attaching parts.	4,516.60

450M Precutter Round Baler PR Continued THIS PAGE INTENTIONALLY LEFT BLANK

450E Round Baler

Equipment for Base Machine

46.1 In. (1171mm) Wide up to 60 In. Diameter Bale Weighing up to 1000 Lbs. (454 kg)

Six 7 In. (178 mm) Wide, DiamondTough Triple Weave Belts, Diamond Tread Friction Surface Belts

Mato Plate-Type Belt Splices

Regular Pickup: 45.9 In. (1.2 M), Inside 55.5 In. $(1.4\ \mathrm{M})$, Flare to Flare

Roller Chain with V-Belt Drive

Four-Bar Pickup Reel

72 Teeth

Adjustable Height Control

Adjustable Contoured Hay Compressors

Side Flare Crop Guides

Constant Velocity 540 RPM PTO Tractor Hookup

Lock back Collar Shearbolt Protected

Adjustable Clevis Hitch Double Electric Twine Fixed Hydraulic Density Large Feed Opening

Powered Roundbar Starter Roll

Staggered Belt Roll

Single Roll of Net- No additional net storage

11L-14 Tires

Fixed Wheel Spindles

Screw Type Jack

Audible Alert for Near Full and Full Bale Size and

Oversize Bale

Mechanical Gate Lockout

Flashing Warning Lights with Turning Signal

10,000 Lbs. (45 kN) Safety Chain

Bale-Trak Pro Monitor/Controller: (Less Mounting Brackets) (Connects to Tractor 3-Terminal Convenience Outlet) Monitor Functions:

Gate Latched-Ready

Near Full Size Alert Full Bale Alarm Bale Full Size-Wrap Started

Oversize Bale Alert

Gate Partially Open-Stop

Display Bale Size

Out of Net. Net Cutoff

On Board Diagnostics

Bale Counter

Low Voltage Indicator Display Error Codes

Controller Functions Auto Wrap Cycle

Adjust Bale Size Number of Wraps Control of Soft Core

For Tractors not Equipped with a Convenience Outlet, Order AFH210360 3 Terminal Convenience Outlet Wiring Harness from Parts. To AdaptAudible Alert to 2 Terminal Tractor Convennce Outlet, Order AA37254 Harness through Parts

			List Price
	Attachment		Suggested
Code	Identifier	Description	USD (\$)

Select One Code From Each Required Category

BASE MACHINE

2410E 450E Round Baler 25.696.00

DESTINATION

450E Round Baler

Code	Attachment Identifier	Description	List Price Suggested USD (\$)
		DESTINATIONContinued	
0202		North America United States	In Base Price
0184		Canada	No Added Cost
		OPERATOR'S MANUAL AND DECALS	
0409		English	In Base Price
0443		English/Spanish (U.S. ONLY) English and Spanish operator manual and bilingual decals.	No Added Cost
0413		French (Canada ONLY) French operator manual and text free decals.	No Added Cost
0437		Spanish Spanish operator manual and text free decals.	No Added Cost
		BALER CONFIGURATION	
0501		Dry Hay Baler Configuration 450E Dry Hay Baler Configuration	In Base Price
		WRAPPING SYSTEM	
5055		Surface Wrap Edge-to-Edge Surface Wrap, Less Twine Offers MOST of same features as BaleTrak Pro for other twine balers. Key EXCEPTION is bale shape indication. To order Mounting Parts, see Notes in Attachments for Field Conversion Section.	3,572.00
5050		Twine Wrap Auto Electric Double Twine Wrap with BaleTrak Pro Monitor (Control Monitor Mounting Brackets Are Not Included Offers MOST of same features as BaleTrak Pro for other twine balers. Key EXCEPTION is bale shape indication. To order Mounting Parts, see Notes in Attachments for Field Conversion Section.	In Base Price
		PACKAGE CONFIGURATIONS	
0901		0901 Round Baler Package 450E 0901 Round Baler Package 1. 0501 DRY HAY Baler Configuration 2. 5050 Electric Double Twine System	No Added Cost
0902		0902 Round Baler Package 450E 0902 Round Baler Package 1. 0501 DRY HAY Baler Configuration 2. 5055 Edge to Edge Netwrap System	No Added Cost

450E Round Baler

Continued

Code	Attachment Identifier	Description	List Price Suggested USD (\$)
9003		BALE EJECTION Bale Ramp Compatible with 4 ft x 5 ft and 5 ft x 5 ft Balers. Requires 2200 PSI Tractor Hydraulics.	1,646.00
9011		DISPLAYS Mounting Brackets for Monitor or Display or Controller - 5020, 5025, 6000, 7000, or 8000 Series Cab Tractors For mounting BaleTrak Pro monitor to 5020, 5025, 6000, 6005, 6010, 6015, 6020, 7000, 7010, 7020, or 8000 Series Cab Tractors.	82.00
9012		Mounting Brackets for Monitor or Display Controller - John Deere Sound-Gard Body Cab Tractors For mounting BaleTrak Pro monitor to John Deere tractors with Sound-Gard Body cab.	82.00
9013		Mounting Brackets for Monitor or Display or Controller - 5000, 5010, or 5020 Series OS Tractors For mounting BaleTrak Pro monitor to 5000, 5010, or 5020 Series Open Operator Station Tractors (Straddle Mount Open Operator Station ONLY for 5020 Series models).	91.00
9010		BaleTrak Pro Monitor LESS Mounting Brackets (Order if Second Monitor is Desired) 1) Connects to Tractor 3-Terminal Convenience Outlet. For tractors not equipped with a Convenience Outlet, order AE50549, 3-Terminal Convenience Outlet Wiring Harness from Parts. 2) See Attachments for Field Conversion section to order Mounting Brackets.	1,589.00
		PICKUP	
9002		Gathering Wheels Balers with Regular and MegaTooth Pickup ONLY.	1,813.00
9004		Pickup Gauge Wheels, Right and Left Balers with Regular Pickup ONLY. For Balers with Regular or MegaTooth Pickups.	648.00
9014		DENSITY CONTROL Variable Core Valve For 466, 566, 467, 567, 468, 568, 469, 569, 460 and 560 Models. Available only for machines ordered with option 5050-Electric Tie.	452.00

ALLIED SUPPLIER INFORMATION

FOR TWINE OR BALEBIND-XL, COVEREDGE SURFACE WRAP, OR ZEBRA SURFACE WRAP CONTACT: TAMA USA P.O. Box 506

Highway 61 & 155 Dubuque, IA 52001 Telephone: (800) 225-8946 Fax: (563) 583-3531

FOR PLATE TYPE BELT FASTENER TOOLING, PORTABLE BELT CUTTER, OR PORTABLE BELT SPLICE TOOLING CONTACT:

MATO Corporation 124 Appalachian Drive Beckley, WV 25801

450E Round Baler

Continued

			List Price
	Attachment		Suggested
Code	Identifier	Description	USD (\$)
		•	. ,

ALLIED SUPPLIER INFORMATION ...Continued...

Telephone: (800) 344-6286 Fax: (304) 255-2501

FOR AUTOMATIC CHAIN OILER CONTACT:

Suburban Machine & Manufacturing, Inc.

301 Chelsea Road Monticello, MN 55362 Telephone: (800) 782-5752 (763) 295-5635 Fax: (763) 295-6601 www.gosuburban.com

FOR BALER'S CHOICE PRESERVATIVE, PRESERVATIVE APPLICATOR,

AND NET WRAP LIGHT KIT CONTACT:

Harvest Tec, Inc. P.O. Box 63 Hudson, WI 54016 Telephone: (715) 386-9100 Fax: (715) 386-9509

Refer to the Agricultural Sales Manual for additional information.

CUSTOMER GOLD KEY PROGRAMS

The Gold Key Customer Experience Tour is a personal guided tour that provides you with the unique opportunity to watch a machine similar to the one you are purchasing during its final stages of manufacturing. This tour can be scheduled by visiting goldkey.deere.com, a part of the Dealer Advertising Resources site.

ATTACHMENTS FOR FIELD CONVERSION

BE32285	Bale Ejection Bale ramp Compatible with 459 Standard Round Baler. Requires 2200 PSI Tractor Hydraulics. Order BE32453 - Auxiliary Take-Up Arms if ordered as field installed attachment. Compatible with 4 ft x 5 ft Balers. Requires 2200 PSI Tractor Hydraulics.	1,852.40
BE32453	Take up arms 459C Standard and PR Round Balers. Standard and PR Round Balers.	344.30
BE32277	Baler Isobus Compatibility Tractor battery wiring harness for Non Isobus tractor For 30, 40, 50, 55, 60, or 70 Series Tractors or competitive tractor models without a current ISO Bus wiring harness installed. Requires a 3 terminal convenience outlet. Includes battery (AFH205692) harness and cab harness (AF205697).	660.00

Due to restricted functionality, harness is recommended for Premium Round Baler use ONLY.

450E Round Baler

Code	Attachment Identifier	Description	List Price Suggested USD (\$)
	BE31105	ATTACHMENTS FOR FIELD CONVERSIONContinued Crop Deflector Kits Crop deflector kit Included with balers ordered WITH CoverEdge Surface Wrap AND Regular pickup ONLY. Minimizes possible crop buildup in the corners of the rear gate. Recommended when baling cornstalks or other very dry, brittle crops. Can be field-installed on balers, new orders or previously shipped, built without factory-installed deflectors.	521.40
	BE23827	Density Control Variable core valve For all 450M and 550M configurations. For all 460M and 560M configurations. R Spec balers already have the Variable Core from the factory.	497.20
	BE32278	Displays Auxiliary International Standard Organization (ISO) Bus Harness For 6000, 7000, and 8000 Series Tractors without a current International Standard Organization (ISO) Bus wiring harness installed. Requires a 3 terminal convenience outlet. Includes battery harness (AFH205691) and cab harness (AFH205697). Due to restricted functionality harness is recommended for Premium Round Baler Use.	533.50
	AM3118E	Bale Counter Only the Bale counter. To order the full kit, order BE22696.	22.31
	BE30007	BaleTrak Pro Monitor less Mounting Brackets (order if second monitor is desired) "7" Series models. 1) Connects to Tractor 3-Terminal Convenience Outlet. For tractors not equipped with a Convenience Outlet, order AE50549, 3-Terminal Convenience Outlet Wiring Harness from Parts. 2) See Attachments for Field Conversion section to order Mounting Brackets.	1,716.00
	A53254	L Mount Bracket "5", "6", "7", "8", "9" and "0" Series models.	52.81
	A54171	Mounting Bracket for Console "5", "6" or "7" Series models.	49.40
	E88560	Mounting Bracket for Monitor, Display, and Controller John Deere Sound-Gard Body Cab Tractors "5", "6", "7" or "8" Series models.	55.72

450E Round Baler

Code	Attachment Identifier	Description	List Price Suggested USD (\$)
	BE23863	ATTACHMENTS FOR FIELD CONVERSIONContinued Mounting Brackets for Monitor, Display, and Controller 5000 or 6000 Series OS Tractors For mounting Electric Twine Control Module only to 5000 or 6000 Series Operator Station Tractor Roll-Over Protective Structure (ROPS). clamps to Roll-Over Protective Structure (ROPS).	97.90
		Ordering instructions for mounting Electric Twine Control Module:	
		For mounting the Electric Twine Control Module in John Deere 5000 (with Cab), 6000 and 7000 series Tractors with ComfortGard Cabs and on all 7000 series Open Station Tractors. Order the following brackets and hardware from parts: A54171, Console Mount Bracket 1 - 19M7784, Screw (M10 by 20) A53254, L Mount Bracket 2 - 19M7784, Screw (M10 by 20)	
		For mounting the Electric Twine Control Module in John Deere Tractors with Sound-Gard Body.	
		Order the following plate and hardware from parts: E88560, Console Plate 2 - 03H1701, Cge. Bolt (.25 by .75) 2 - 24H1657, Washer (.33 by 1.25 by .109) 2 - 14H952, Wing Nut (.25)	
		For mounting the Electric Twine Control Module on Open Station John Deere 5000 and 6000	
		Series Tractors. Order BE23863, Mounting Brackets (clamps on Roll-Over Protection Structure (ROPS) Support).	
		Also order the following brackets and hardware from parts: A54171, Console Mount Bracket I - 19M7784, Screw (M10 x 20) A53254, L Mount Bracket	
	BE23519	Mounting brackets for monitor or display controller - 5020, 5025, 6000, 7000, or 8000 Series Cab Tractors For mounting BaleTrak Pro monitor to 5020, 5025, 6000, 6005, 6010, 6015, 6020, 7000, 7010,	90.20
		7020, or 8000 Series ComfortGard Cab Tractors.	
	BE23599	Mounting brackets for monitor or display controller - John Deere Sound-Gard body cab tractors "6" or "7" Series models. For mounting BaleTrak Pro, BaleTrak Plus or BaleWatch monitor to John Deere tractors with Sound-Gard Body cab.	90.20
	BE23864	Mounting brackets for monitor or display or controller - 5000 or 5010 Series Cab Tractor For mounting BaleTrak Pro Monitor to 5000 or 5010 series Cab Tractor.	97.90
	BE24231	Mounting brackets for monitor or display or controller - 5020 Series Isolated Open Operator Station (IOOS) Tractors For mounting BaleTrak Pro monitor to 5020 Series Isolated Open Operator Station Tractors ONLY.	126.50
	BE23840	Mounting brackets for monitor or display or controller - 6000 Series OS or 7000 Series Tractor For mounting BaleTrak Pro monitor to 6000 Series Operator Station Tractors (SN148721 and below) or ALL 7000 Series Tractors.	100.10
	BE23862	Mounting brackets for monitor or display or controller - 6000, 6010, 6020 Series OS Tractors For mounting BaleTrak Pro monitor to 6000, 6010, or 6020 Series Open Operator Station Tractors (Standard Models SN148722 and above or Low Profile models SN148787 and above).	188.10

450E Round Baler

Code	Attachment Identifier	Description	List Price Suggested USD (\$)
	BE23963	ATTACHMENTS FOR FIELD CONVERSIONContinued Mounting brackets for monitor or display or controller - 6003, 6005, or 7005 Series OS Tractors "6" or "7" Series models. For mounting BaleTrak Pro monitor to 6403, 6603, 6405, 6605 or 7405 Open Operator Station Tractors.	207.90
	BE32317	Slip Clutch Alert and Automatic Compensation Requires BaleTrak Pro Monitor and MegaWidePlus or MegaTooth pickup. Included in MegaWidePlus (Code 3020) or MegaTooth Pickup (Code 3010) for MY2010 and later models. Included in base equipment for MY2010 and later models. Requires BaleTrak Pro Monitor and MegaWidePlus pickup. Included in MegaWidePlus Pickup (Code 3020) for MY2010 and later models.	346.50
	BE32327	Slip clutch alert and automatic compensation Requires BaleTrak Pro Monitor and MegaWidePlus or MegaTooth pickup. Included in MegaWidePlus (Code 3020) or MegaTooth Pickup (Code 3010) for MY2010 and newer models. Included in base equipment for MY2010 and later models. Requires BaleTrak Pro Monitor and MegaWidePlus pickup. Included in MegaWidePlus Pickup (Code 3020) for MY2010 and newer models.	402.60
	BE23622	Drawbar Rubber Drawbar Shield "6", "7" or "8" Series models.	60.50
	AL81724	Drawbar Drawbar Dropdown Lowers the height of drawbar by approximately 76 mm (3 In.).	503.80
	RE63147	Drawbar Dropdown For 7000 Series John Deere Tractors - 51 mm (2 In.) Drop. Not compatible with Hi-Crop models.	334.40
	TY15133	Fire Extinguisher Fire Extinguisher Mounting Bracket Required for TY25183. Also order four (4) 37M7058 Self-Tapping Screws from Parts. Required to mount TY25183 Fire Extinguisher. Also order (4) 37M7058 Self-Tapping Screws from Parts. Required for TY15132, TY15815, TY24793 or TY25183. Also order (4) 37M7058 Self-Tapping Screws from Parts.	64.16
	AFH207443	Fire Extinguisher Mounting Bracket Required to mount TY25183 Fire Extinguisher. Also order 03M7184, (5) 14M7298, (4) 19M7407, and (4) 24M7024 to mount bracket.	215.43
	TY25183	Fire Extinguisher, Water Type (United States and Canada) Requires TY15133 Mounting Bracket and (4) 37M7058 Self-Tapping Screws from Parts. Requires AFH207443 Mounting Bracket and 03M7184, (5) 14M7298, (4) 19M7407, and (4) 24M7024 to mount bracket. Requires TY15133, Mounting Bracket.	167.86
	RE17282	Harnesses 7-terminal electrical outlet socket For tractor with no rear electrical outlet for implements.	97.90

450E Round Baler

Code	Attachment Identifier	Description	List Price Suggested USD (\$)
	AE50549	ATTACHMENTS FOR FIELD CONVERSIONContinued Convenience Outlet (3-Pin) For use on tractors that do not have a convenience outlet or do not provide the required voltage for BaleTrak Pro Monitors through the tractor's convenience outlet. Wiring Harness connects directly to the battery.	98.02
	AA37254	Harness, Convenience Outlet For adapting "5" and "6" Series monitors/displays/controllers with 3-Terminal female connector to 2-Terminal female tractor convenience outlet. For adapting Electrical Controls to 2-Terminal Convenience Outlet. Not for use with BaleTrak Pro.	145.72
	AE50531	Harness, Convenience Outlet For adapting "5" and "6" Series monitors/displays/controllers with 2-Terminal male connectors to 3-Terminal female tractor convenience outlet.	110.87
	BE24260	Hitches Safety chain for towed equipment, 4535.924 kg (10,000 lb) Order from JD Ottumwa Works.	45.10
	SW700-1510	Hydraulic Pickup Lift Fasse Hydraulic Multiplier Valve 1) For tractors with only one Selective Control Valve (SCV). 2) Includes International Standard Organization (ISO) hydraulic couplers and switch box. 3) For non International Standard Organization (ISO) tractors, appropriate couplers will need to be ordered through Parts.	475.96
	AE52498	Hydraulics Hydraulic Pressure Reduction Kit for High Flow and High Pressure Tractors 435 or 535 Round Balers.	262.07
	BE32686	Knives 14 KNIFE BUNDLE REPLACEMENTS	415.80
	BE32685	21 KNIFE BUNDLE REPLACEMENTS	621.50
	BE24158	Miscellaneous Adjustable twine guide, left side 447/448, 457/458, 457SS/458SS Models Left-hand.	161.70
	BE32259	Auxiliary take-up roller For all 5 foot wide, "6", "7", "8", "9" and "0" Series models. Eliminates flipping and twisting of belts in hilly conditions.	597.30
	BE32258	Auxiliary take-up roller For all 4 foot wide, "6", "7", "8", "9" and "0" Series models except the 459 Standard and 459 and 450E models. Eliminates flipping and twisting of belts in hilly conditions.	587.40
	BE22696	Bale counter Full kit includes bale counter and hardware to mount counter.	69.30

450E Round Baler

Codo	Attachment Identifier	Description	List Price Suggested
Code	identifier	Description	USD (\$)
	BE32291	ATTACHMENTS FOR FIELD CONVERSIONContinued Bale ramp Compatible with 5 ft x 5 ft Balers. Requires 2200 PSI Tractor Hydraulics.	1,602.70
	BE32284	Bale ramp - Spring loaded Compatible with 4 ft x 5 ft Balers. Requires 2200 PSI Tractor Hydraulics.	1,399.20
	BE32448	BaleTrak Pro monitor LESS mounting brackets (order if second monitor is desired) 1) Connects to Tractor 3-Terminal Convenience Outlet. For tractors not equipped with a Convenience Outlet, order AE50549, 3-Terminal Convenience Outlet Wiring Harness from Parts. 2) See Attachments for Field Conversion section to order Mounting Brackets.	1,648.90
	BE32262	Drawbar Shield	60.50
	RE20352	Exterior Convex Rearview Mirror with Mounting Bracket for John Deere Tractors with Sound-Gard Body Order from Waterloo.	197.06
	BE23893	Gathering wheels Balers with Regular and MegaTooth Pickup ONLY. 6, 7, 8, 9 and 0 Series models with Regular and MegaTooth Pickup ONLY.	1,994.30
	BE23828	High moisture kit - 1.2192-m (4-ft.) wide 1.21 m (4 ft) Wide.	924.00
	BE23829	High moisture kit - 1.524-m (5-ft.) wide 1.52 m (5 ft) Wide.	924.00
	AE57344	Hitch Kit for 2 In. Thick Tractor Drawbar For adapting baler hitch to 2 In. thick tractor drawbars.	434.77
	TY16055	Implement Warning Lights	171.71
	AE43296	Lacer Vise for Extra Service Life Belt Fasteners	267.04
	BE23861	Mounting brackets for monitor or display or controller - 5000, 5010, or 5020 Series OS Tractors For mounting BaleTrak Pro monitor to 5000, 5010, or 5020 Series Open Operator Station Tractors (Straddle Mount Open Operator Station ONLY for 5020 Series models).	94.60
	BE32182	PTO Driveline, 1-3/4 In. 1000 RPM Telescoping Tractor Hookup with Slip Clutch For 8 Series Models and Older-435, 535, 466, 466 Silage, 566, 467, 467 Silage, 567, 468, 468 Silage, and 568 Models.	1,929.40
	BE32186	PTO Driveline, 1-3/8 In. 1000 RPM Telescoping Tractor Hookup with Slip Clutch For 8 Series Models and Older-435, 535, 466, 466 Silage, 566, 467, 467 Silage, 567, 468, 468 Silage, and 568 Models.	1,712.70
	BE32185	PTO Driveline, 540 RPM Telescoping Tractor Hookup with Slip Clutch For 8 Series Models and Older - 435, 535, 466, 466 Silage, 566, 467, 467 Silage, 567, 468, 468 Silage and 568 Balers.	1,712.70
	BE31145	Pickup Gauge Wheels, Right and Left "6" or "7" Series models. Balers with Regular or MegaTooth Pickup ONLY.	712.80
	BE24261	Safety chain for towed equipment, 9071.8474 kg (20,000 lb)	93.50

450E Round Baler

Code	Attachment Identifier	Description	List Price Suggested USD (\$)
	BE31183	ATTACHMENTS FOR FIELD CONVERSIONContinued Silage special kit - 1.2192-m (4-ft.) wide Includes staggered belt roll auger kit and starter roll scraper knife. Recommended for bailing silage hay and very dry britte crops. For 456, 466, 457, 458 and 468 Models.	1,247.40
	BE32298	Variable core valve Available only for machines ordered with option 5050 - Electric Tie.	477.40
	BE32241	Pickup Hydraulic pickup lift with down stop Balers with Regular Pickup ONLY. 1) Requires tractor equipped with two Selective Control Valve Functions, OR 2) Requires three Tractor Selective Control Valve Functions if baler has Hydraulic Twine Wrap.	625.90
	BE32240	Hydraulic pickup lift with down stop Balers with MegaWidePlus Pickup ONLY. 1) Requires tractor equipped with two Selective Control Valve Functions, OR 2) Requires three Tractor Selective Control Valve Functions if baler has Hydraulic Twine Wrap.	625.90
	BE31133	Regular Pickup Gauge Wheel kit Gauge Wheel and Arm attachment for Regular Pickups only.	324.50
	BE32287	Power Take-off (Pto) Driveline Power take-off (PTO) driveline, 34.925-mm (1 3/8-in.) 1000 rpm telescoping tractor hookup with cam clutch 469, 569 premium Baler models.	2,252.80
	BE32271	Power take-off (PTO) driveline, 34.925-mm (1 3/8-in.) 1000 rpm telescoping tractor hookup with slip clutch For 9 Series - 469, 469 Silage, 569 and 559 Silage Balers.	1,811.70
	BE32286	Power take-off (PTO) driveline, 540 rpm telescoping tractor hookup with cam clutch 469, 569 premium Baler models.	2,252.80
	BE32270	Power take-off (PTO) driveline, 540 rpm telescoping tractor hookup with slip clutch For 9 Series - 459, 459 Silage, 559, 559 Silage, 469, 469 Silage, 569 and 569 Silage Balers.	1,823.80
	BE32101	Side-sheet Enhancements Side-sheet enhancement kit For 468, 468 Silage Special, 568, 469, 469 Silage Special, 569, 460M and 560M Dry and Silage configurations. Replaceable wear liners made from abrasion resistant steel. Intended for highly abrasive crops such as corn stalks and peanut hay. Includes liners and attaching hardware. Can be used to repair balers with already worn side-sheets.	1,909.60
	BE32442	Silage Special Kits Silage special kit - 1.2192-m (4-ft.) wide Includes staggered belt roll auger kit and starter roll scraper knife. Recommended for baling Silage hay and very dry brittle crops.	1,885.40
	BE32443	Silage special kit - 1.524-m (5-ft.) wide Includes staggered belt roll auger kit and starter roll scraper knife. Recommended for baling Silage hay and very dry brittle crops.	2,080.10

450E Round Baler

Code	Attachment Identifier	Description	List Price Suggested USD (\$)
		ATTACHMENTS FOR FIELD CONVERSIONContinued	
	BE32551	Surface Wrap Premium b-wrap kit The B-wrap Kit is required to use B-wrap material. Balers must be Model Year 2013 or Model Year 2014, 469 or 569 Premium Round Balers with an International Standard Organization (ISO) BUS monitor. *Note: The Premium B-wrap kit is factory installed on all Model Year 2015, 469 and 569 Premium Round Balers. See www.ambraco.com for more details regarding the B-Wrap material only.	474.10
	BE32467	Standard b-wrap kit The B-wrap kit is required to use B-wrap material. Balers must be 7, 8, or 9 Series (non premium) with a BaleTrak Pro monitor. The speed compensation/slip clutch alert kit is also required. This kit will also accommodate 0 Series Round balers. Wiring harnesses for the 0 Series comes from the factory with the B-Wrap integration and not all of this kit will be used for the 0 series balers ONLY. See www.ambraco.com for more details regarding the B-Wrap material only.	474.10
	BE24157	Twine Wrap Adjustable twine guides (includes left and right-hand twine guides) <i>Left-hand and right-hand.</i> 547, 557 and 558, 567 and 568 Model.	218.90
	BE31125	Wheels And Tires 21.5 L - 16.1 in. Hi-flotation tire conversion For MegaWide or MegaWidePlus Pickups ONLY. Will cause feeding problems with Regular or MegaTooth Pickups. Includes set of 21.5L-16.1 in. tires/wheels, required 8-bolt hub and spindle assemblies, and attaching parts.	4,516.60

450E Round Baler Continued THIS PAGE INTENTIONALLY LEFT BLANK

450E PR Round Baler

Equipment for Base Machine

 $46.1~\mbox{In.}~(1171\mbox{mm})$ Wide up to 60 In. Diameter Bale Weighing up to 1000 Lbs. $(454~\mbox{kg})$

Six 7 In. (178 mm) Wide, DiamondTough Triple Weave Belts, Diamond Tread Friction Surface Belts

Mato Plate-Type Belt Splices

Regular Pickup: 45.9 In. (1.2 M), Inside 55.5 In. (1.4 M), Flare to Flare

Roller Chain with V-Belt Drive

Four-Bar Pickup Reel

72 Teeth

Adjustable Height Control

Adjustable Contoured Hay Compressors

Side Flare Crop Guides

Constant Velocity 540 RPM PTO Tractor Hookup

Lock back Collar
Shearbolt Protected

Adjustable Clevis Hitch
Double Electric Twine
Fixed Hydraulic Density
Large Feed Opening

Powered Roundbar Starter Roll

Staggered Belt Roll

Single Roll of Net- No additional net storage

11L-14 Tires

Fixed Wheel Spindles

Screw Type Jack

Audible Alert for Near Full and Full Bale Size and

Oversize Bale

Mechanical Gate Lockout

Flashing Warning Lights with Turning Signal

10,000 Lbs. (45 kN) Safety Chain

Bale-Trak Pro Monitor/Controller: (Less Mounting Brackets) (Connects to Tractor 3-Terminal Convenience Outlet) Monitor Functions:

Gate Latched-Ready

Near Full Size Alert

Full Bale Alarm Bale

Full Size-Wrap Started

Oversize Bale Alert

Gate Partially Open-Stop

Display Bale Size

Out of Net

Net Cutoff

On Board Diagnostics

Bale Counter

Low Voltage Indicator
Display Error Codes

Controller Functions Auto Wrap Cycle

Adjust Bale Size
Number of Wraps

Control of Soft Core

For Tractors not Equipped with a Convenience Outlet, Order AFH210360 3 Terminal Convenience Outlet Wiring Harness from Parts. To AdaptAudible Alert to 2 Terminal Tractor Convennce Outlet, Order

AA37254 Harness through Parts

			List Price
	Attachment		Suggested
Code	Identifier	Description	ŪSD (\$)

Select One Code From Each Required Category

BASE MACHINE

2411E 450E PR Round Baler 29,268.00

DESTINATION

450E PR Round Baler

Code	Attachment Identifier	Description	List Price Suggested USD (\$)
		DESTINATIONContinued	
0202		North America United States	In Base Price
0184		Canada	No Added Cost
		OPERATOR'S MANUAL AND DECALS	
0409		English	No Added Cost
0443		English/Spanish (U.S. ONLY) English and Spanish operator manual and bilingual decals.	No Added Cost
0413		French (Canada ONLY) French operator manual and text free decals.	No Added Cost
		BALER CONFIGURATION	
0501		Dry Hay Baler Configuration 450E Dry Hay Baler Configuration	In Base Price
		WRAPPING SYSTEM	
5055		Surface Wrap Edge-to-Edge Surface Wrap, Less Twine Offers MOST of same features as BaleTrak Pro for other twine balers. Key EXCEPTION is bale shape indication. To order Mounting Parts, see Notes in Attachments for Field Conversion Section.	In Base Price
		PACKAGE CONFIGURATIONS	
0950		0950 Round Baler Package 450E PR 0950 Round Baler Package 1. 0501 DRY HAY Baler Configuration 2. 5055 Edge to Edge Netwrap System	No Added Cost
0003		BALE EJECTION Bale Ramp	1.646.00
9003		Compatible with 4 ft x 5 ft and 5 ft x 5 ft Balers. Requires 2200 PSI Tractor Hydraulics.	1,646.00
		DISPLAYS	
9011		Mounting Brackets for Monitor or Display or Controller - 5020, 5025, 6000, 7000, or 8000 Series Cab Tractors	82.00
9002		PICKUP Gathering Wheels	1,813.00
3002		Balers with Regular and MegaTooth Pickup ONLY.	1,013.00

450E PR Round Baler

Continued

Code	Attachment Identifier	Description	List Price Suggested USD (\$)
		PICKUPContinued	
9004		Pickup Gauge Wheels, Right and Left	648.00
		Balers with Regular Pickup ONLY.	
		For Balers with Regular or MegaTooth Pickups.	

ALLIED SUPPLIER INFORMATION

FOR TWINE OR BALEBIND-XL, COVEREDGE SURFACE WRAP, OR ZEBRA SURFACE WRAP CONTACT: TAMA USA P.O. Box 506 Highway 61 & 155

Dubuque, IA 52001 Telephone: (800) 225-8946 Fax: (563) 583-3531

 $FOR\ PLATE\ TYPE\ BELT\ FASTENER\ TOOLING,\ PORTABLE\ BELT\ CUTTER,$

OR PORTABLE BELT SPLICE TOOLING CONTACT:

MATO Corporation 124 Appalachian Drive Beckley, WV 25801 Telephone: (800) 344-6286 Fax: (304) 255-2501

FOR AUTOMATIC CHAIN OILER CONTACT:

Suburban Machine & Manufacturing, Inc.

301 Chelsea Road Monticello, MN 55362 Telephone: (800) 782-5752 (763) 295-5635 Fax: (763) 295-6601 www.gosuburban.com

FOR BALER'S CHOICE PRESERVATIVE. PRESERVATIVE APPLICATOR.

AND NET WRAP LIGHT KIT CONTACT:

Harvest Tec, Inc. P.O. Box 63 Hudson, WI 54016 Telephone: (715) 386-9100 Fax: (715) 386-9509

Refer to the Agricultural Sales Manual for additional information.

CUSTOMER GOLD KEY PROGRAMS

The Gold Key Customer Experience Tour is a personal guided tour that provides you with the unique opportunity to watch a machine similar to the one you are purchasing during its final stages of manufacturing. This tour can be scheduled by visiting goldkey.deere.com, a part of the Dealer Advertising Resources site.

ATTACHMENTS FOR FIELD CONVERSION

Bale Ejection

BE32285

Bale ramp

1,852.40

Compatible with 459 Standard Round Baler. Requires 2200 PSI Tractor Hydraulics.

Order BE32453 - Auxiliary Take-Up Arms if ordered as field installed attachment.

Compatible with 4 ft x 5 ft Balers.

Requires 2200 PSI Tractor Hydraulics.

450E PR Round Baler

Code	Attachment Identifier	Description	List Price Suggested USD (\$)
	BE32453	ATTACHMENTS FOR FIELD CONVERSIONContinued Take up arms 459C Standard and PR Round Balers. Standard and PR Round Balers.	344.30
	BE32277	Baler Isobus Compatibility Tractor battery wiring harness for Non Isobus tractor For 30, 40, 50, 55, 60, or 70 Series Tractors or competitive tractor models without a current ISO Bus wiring harness installed. Requires a 3 terminal convenience outlet. Includes battery (AFH205692) harness and cab harness (AF205697). Due to restricted functionality, harness is recommended for Premium Round Baler use ONLY.	660.00
	BE31105	Crop Deflector Kits Crop deflector kit Included with balers ordered WITH CoverEdge Surface Wrap AND Regular pickup ONLY. Minimizes possible crop buildup in the corners of the rear gate. Recommended when baling cornstalks or other very dry, brittle crops. Can be field-installed on balers, new orders or previously shipped, built without factory-installed deflectors.	521.40
	BE23827	Density Control Variable core valve For all 450M and 550M configurations. For all 460M and 560M configurations. R Spec balers already have the Variable Core from the factory.	497.20
	BE32278	Displays Auxiliary International Standard Organization (ISO) Bus Harness For 6000, 7000, and 8000 Series Tractors without a current International Standard Organization (ISO) Bus wiring harness installed. Requires a 3 terminal convenience outlet. Includes battery harness (AFH205691) and cab harness (AFH205697). Due to restricted functionality harness is recommended for Premium Round Baler Use.	533.50
	AM3118E	Bale Counter Only the Bale counter. To order the full kit, order BE22696.	22.31
	BE30007	BaleTrak Pro Monitor less Mounting Brackets (order if second monitor is desired) "7" Series models. 1) Connects to Tractor 3-Terminal Convenience Outlet. For tractors not equipped with a Convenience Outlet, order AE50549, 3-Terminal Convenience Outlet Wiring Harness from Parts. 2) See Attachments for Field Conversion section to order Mounting Brackets.	1,716.00
	A53254	L Mount Bracket "5", "6", "7", "8", "9" and "0" Series models.	52.81
	A54171	Mounting Bracket for Console "5", "6" or "7" Series models.	49.40
	E88560	Mounting Bracket for Monitor, Display, and Controller John Deere Sound-Gard Body Cab Tractors "5", "6", "7" or "8" Series models.	55.72

450E PR Round Baler

Code	Attachment Identifier	Description	List Price Suggested USD (\$)
	BE23863	ATTACHMENTS FOR FIELD CONVERSIONContinued Mounting Brackets for Monitor, Display, and Controller 5000 or 6000 Series OS Tractors For mounting Electric Twine Control Module only to 5000 or 6000 Series Operator Station Tractor Roll-Over Protective Structure (ROPS). clamps to Roll-Over Protective Structure (ROPS).	97.90
		Ordering instructions for mounting Electric Twine Control Module:	
		For mounting the Electric Twine Control Module in John Deere 5000 (with Cab), 6000 and 7000 series Tractors with ComfortGard Cabs and on all 7000 series Open Station Tractors. Order the following brackets and hardware from parts: A54171, Console Mount Bracket 1 - 19M7784, Screw (M10 by 20) A53254, L Mount Bracket 2 - 19M7784, Screw (M10 by 20)	
		For mounting the Electric Twine Control Module in John Deere Tractors with Sound-Gard Body.	
		Order the following plate and hardware from parts: E88560, Console Plate 2 - 03H1701, Cge. Bolt (.25 by .75) 2 - 24H1657, Washer (.33 by 1.25 by .109) 2 - 14H952, Wing Nut (.25)	
		For mounting the Electric Twine Control Module on Open Station John Deere 5000 and 6000 Series Tractors.	
		Order BE23863, Mounting Brackets (clamps on Roll-Over Protection Structure (ROPS) Support).	
		Also order the following brackets and hardware from parts: A54171, Console Mount Bracket I - 19M7784, Screw (M10 x 20) A53254, L Mount Bracket	
	BE23519	Mounting brackets for monitor or display controller - 5020, 5025, 6000, 7000, or 8000 Series Cab Tractors For mounting BaleTrak Pro monitor to 5020, 5025, 6000, 6005, 6010, 6015, 6020, 7000, 7010,	90.20
		7020, or 8000 Series ComfortGard Cab Tractors.	
	BE23599	Mounting brackets for monitor or display controller - John Deere Sound-Gard body cab tractors "6" or "7" Series models. For mounting BaleTrak Pro, BaleTrak Plus or BaleWatch monitor to John Deere tractors with	90.20
		Sound-Gard Body cab.	
	BE23864	Mounting brackets for monitor or display or controller - 5000 or 5010 Series Cab Tractor For mounting BaleTrak Pro Monitor to 5000 or 5010 series Cab Tractor.	97.90
	BE24231	Mounting brackets for monitor or display or controller - 5020 Series Isolated Open Operator Station (IOOS) Tractors For mounting BaleTrak Pro monitor to 5020 Series Isolated Open Operator Station Tractors ONLY.	126.50
	BE23840	Mounting brackets for monitor or display or controller - 6000 Series OS or 7000 Series Tractor	100.10
		For mounting BaleTrak Pro monitor to 6000 Series Operator Station Tractors (SN148721 and below) or ALL 7000 Series Tractors.	
	BE23862	Mounting brackets for monitor or display or controller - 6000, 6010, 6020 Series OS Tractors For mounting BaleTrak Pro monitor to 6000, 6010, or 6020 Series Open Operator Station Tractors (Standard Models SN148722 and above or Low Profile models SN148787 and above).	188.10

450E PR Round Baler

Code	Attachment Identifier	Description	List Price Suggested USD (\$)
	BE23963	ATTACHMENTS FOR FIELD CONVERSIONContinued Mounting brackets for monitor or display or controller - 6003, 6005, or 7005 Series OS Tractors "6" or "7" Series models. For mounting BaleTrak Pro monitor to 6403, 6603, 6405, 6605 or 7405 Open Operator Station Tractors.	207.90
	BE32317	Slip Clutch Alert and Automatic Compensation Requires BaleTrak Pro Monitor and MegaWidePlus or MegaTooth pickup. Included in MegaWidePlus (Code 3020) or MegaTooth Pickup (Code 3010) for MY2010 and later models. Included in base equipment for MY2010 and later models. Requires BaleTrak Pro Monitor and MegaWidePlus pickup. Included in MegaWidePlus Pickup (Code 3020) for MY2010 and later models.	346.50
	BE32327	Slip clutch alert and automatic compensation Requires BaleTrak Pro Monitor and MegaWidePlus or MegaTooth pickup. Included in MegaWidePlus (Code 3020) or MegaTooth Pickup (Code 3010) for MY2010 and newer models. Included in base equipment for MY2010 and later models. Requires BaleTrak Pro Monitor and MegaWidePlus pickup. Included in MegaWidePlus Pickup (Code 3020) for MY2010 and newer models.	402.60
	BE23622	Drawbar Rubber Drawbar Shield "6", "7" or "8" Series models.	60.50
	AL81724	Drawbar Drawbar Dropdown Lowers the height of drawbar by approximately 76 mm (3 In.).	503.80
	RE63147	Drawbar Dropdown For 7000 Series John Deere Tractors - 51 mm (2 In.) Drop. Not compatible with Hi-Crop models.	334.40
	TY15133	Fire Extinguisher Fire Extinguisher Mounting Bracket Required for TY25183. Also order four (4) 37M7058 Self-Tapping Screws from Parts. Required to mount TY25183 Fire Extinguisher. Also order (4) 37M7058 Self-Tapping Screws from Parts. Required for TY15132, TY15815, TY24793 or TY25183. Also order (4) 37M7058 Self-Tapping Screws from Parts.	64.16
	AFH207443	Fire Extinguisher Mounting Bracket Required to mount TY25183 Fire Extinguisher. Also order 03M7184, (5) 14M7298, (4) 19M7407, and (4) 24M7024 to mount bracket.	215.43
	TY25183	Fire Extinguisher, Water Type (United States and Canada) Requires TY15133 Mounting Bracket and (4) 37M7058 Self-Tapping Screws from Parts. Requires AFH207443 Mounting Bracket and 03M7184, (5) 14M7298, (4) 19M7407, and (4) 24M7024 to mount bracket. Requires TY15133, Mounting Bracket.	167.86
	RE17282	Harnesses 7-terminal electrical outlet socket For tractor with no rear electrical outlet for implements.	97.90

450E PR Round Baler

Code	Attachment Identifier	Description	List Price Suggested USD (\$)
	AE50549	ATTACHMENTS FOR FIELD CONVERSIONContinued Convenience Outlet (3-Pin) For use on tractors that do not have a convenience outlet or do not provide the required voltage for BaleTrak Pro Monitors through the tractor's convenience outlet. Wiring Harness connects directly to the battery.	98.02
	AA37254	Harness, Convenience Outlet For adapting "5" and "6" Series monitors/displays/controllers with 3-Terminal female connector to 2-Terminal female tractor convenience outlet. For adapting Electrical Controls to 2-Terminal Convenience Outlet. Not for use with BaleTrak Pro.	145.72
	AE50531	Harness, Convenience Outlet For adapting "5" and "6" Series monitors/displays/controllers with 2-Terminal male connectors to 3-Terminal female tractor convenience outlet.	110.87
	BE24260	Hitches Safety chain for towed equipment, 4535.924 kg (10,000 lb) Order from JD Ottumwa Works.	45.10
	SW700-1510	Hydraulic Pickup Lift Fasse Hydraulic Multiplier Valve 1) For tractors with only one Selective Control Valve (SCV). 2) Includes International Standard Organization (ISO) hydraulic couplers and switch box. 3) For non International Standard Organization (ISO) tractors, appropriate couplers will need to be ordered through Parts.	475.96
	AE52498	Hydraulics Hydraulic Pressure Reduction Kit for High Flow and High Pressure Tractors 435 or 535 Round Balers.	262.07
	BE32686	Knives 14 KNIFE BUNDLE REPLACEMENTS	415.80
	BE32685	21 KNIFE BUNDLE REPLACEMENTS	621.50
	BE24158	Miscellaneous Adjustable twine guide, left side 447/448, 457/458, 457SS/458SS Models Left-hand.	161.70
	BE32259	Auxiliary take-up roller For all 5 foot wide, "6", "7", "8", "9" and "0" Series models. Eliminates flipping and twisting of belts in hilly conditions.	597.30
	BE32258	Auxiliary take-up roller For all 4 foot wide, "6", "7", "8", "9" and "0" Series models except the 459 Standard and 459 and 450E models. Eliminates flipping and twisting of belts in hilly conditions.	587.40
	BE22696	Bale counter Full kit includes bale counter and hardware to mount counter.	69.30

450E PR Round Baler

Code	Attachment Identifier	Description	List Price Suggested USD (\$)
	BE32291	ATTACHMENTS FOR FIELD CONVERSIONContinued Bale ramp Compatible with 5 ft x 5 ft Balers. Requires 2200 PSI Tractor Hydraulics.	1,602.70
	BE32284	Bale ramp - Spring loaded Compatible with 4 ft x 5 ft Balers. Requires 2200 PSI Tractor Hydraulics.	1,399.20
	BE32448	BaleTrak Pro monitor LESS mounting brackets (order if second monitor is desired) 1) Connects to Tractor 3-Terminal Convenience Outlet. For tractors not equipped with a Convenience Outlet, order AE50549, 3-Terminal Convenience Outlet Wiring Harness from Parts. 2) See Attachments for Field Conversion section to order Mounting Brackets.	1,648.90
	BE32262	Drawbar Shield	60.50
	RE20352	Exterior Convex Rearview Mirror with Mounting Bracket for John Deere Tractors with Sound-Gard Body Order from Waterloo.	197.06
	BE23893	Gathering wheels Balers with Regular and MegaTooth Pickup ONLY. 6, 7, 8, 9 and 0 Series models with Regular and MegaTooth Pickup ONLY.	1,994.30
	BE23828	High moisture kit - 1.2192-m (4-ft.) wide 1.21 m (4-ft) Wide.	924.00
	BE23829	High moisture kit - 1.524-m (5-ft.) wide 1.52 m (5 ft) Wide.	924.00
	AE57344	Hitch Kit for 2 In. Thick Tractor Drawbar For adapting baler hitch to 2 In. thick tractor drawbars.	434.77
	TY16055	Implement Warning Lights	171.71
	AE43296	Lacer Vise for Extra Service Life Belt Fasteners	267.04
	BE23861	Mounting brackets for monitor or display or controller - 5000, 5010, or 5020 Series OS Tractors For mounting BaleTrak Pro monitor to 5000, 5010, or 5020 Series Open Operator Station Tractors (Straddle Mount Open Operator Station ONLY for 5020 Series models).	94.60
	BE32182	PTO Driveline, 1-3/4 In. 1000 RPM Telescoping Tractor Hookup with Slip Clutch For 8 Series Models and Older-435, 535, 466, 466 Silage, 566, 467, 467 Silage, 567, 468, 468 Silage, and 568 Models.	1,929.40
	BE32186	PTO Driveline, 1-3/8 In. 1000 RPM Telescoping Tractor Hookup with Slip Clutch For 8 Series Models and Older-435, 535, 466, 466 Silage, 566, 467, 467 Silage, 567, 468, 468 Silage, and 568 Models.	1,712.70
	BE32185	PTO Driveline, 540 RPM Telescoping Tractor Hookup with Slip Clutch For 8 Series Models and Older - 435, 535, 466, 466 Silage, 566, 467, 467 Silage, 567, 468, 468 Silage and 568 Balers.	1,712.70
	BE31145	Pickup Gauge Wheels, Right and Left "6" or "7" Series models. Balers with Regular or MegaTooth Pickup ONLY.	712.80
	BE24261	Safety chain for towed equipment, 9071.8474 kg (20,000 lb)	93.50

450E PR Round Baler

Code	Attachment Identifier	Description	List Price Suggested USD (\$)
	BE31183	ATTACHMENTS FOR FIELD CONVERSIONContinued Silage special kit - 1.2192-m (4-ft.) wide Includes staggered belt roll auger kit and starter roll scraper knife. Recommended for bailing silage hay and very dry britte crops. For 456, 466, 457, 458 and 468 Models.	1,247.40
	BE24159	Variable core valve	497.20
	BE32298	Variable core valve Available only for machines ordered with option 5050 - Electric Tie.	477.40
	BE32241	Pickup Hydraulic pickup lift with down stop Balers with Regular Pickup ONLY. 1) Requires tractor equipped with two Selective Control Valve Functions, OR 2) Requires three Tractor Selective Control Valve Functions if baler has Hydraulic Twine Wrap.	625.90
	BE32240	Hydraulic pickup lift with down stop Balers with MegaWidePlus Pickup ONLY. 1) Requires tractor equipped with two Selective Control Valve Functions, OR 2) Requires three Tractor Selective Control Valve Functions if baler has Hydraulic Twine Wrap.	625.90
	BE31133	Regular Pickup Gauge Wheel kit Gauge Wheel and Arm attachment for Regular Pickups only.	324.50
	BE32287	Power Take-off (Pto) Driveline Power take-off (PTO) driveline, 34.925-mm (1 3/8-in.) 1000 rpm telescoping tractor hookup with cam clutch 469, 569 premium Baler models.	2,252.80
	BE32271	Power take-off (PTO) driveline, 34.925-mm (1 3/8-in.) 1000 rpm telescoping tractor hookup with slip clutch For 9 Series - 469, 469 Silage, 569 and 559 Silage Balers.	1,811.70
	BE32286	Power take-off (PTO) driveline, 540 rpm telescoping tractor hookup with cam clutch 469, 569 premium Baler models.	2,252.80
	BE32270	Power take-off (PTO) driveline, 540 rpm telescoping tractor hookup with slip clutch For 9 Series - 459, 459 Silage, 559, 559 Silage, 469, 469 Silage, 569 and 569 Silage Balers.	1,823.80
	BE32101	Side-sheet Enhancements Side-sheet enhancement kit For 468, 468 Silage Special, 568, 469, 469 Silage Special, 569, 460M and 560M Dry and Silage configurations. Replaceable wear liners made from abrasion resistant steel. Intended for highly abrasive crops such as corn stalks and peanut hay. Includes liners and attaching hardware. Can be used to repair balers with already worn side-sheets.	1,909.60
	BE32442	Silage Special Kits Silage special kit - 1.2192-m (4-ft.) wide Includes staggered belt roll auger kit and starter roll scraper knife. Recommended for baling Silage hay and very dry brittle crops.	1,885.40

450E PR Round Baler

Code	Attachment Identifier	Description	List Price Suggested USD (\$)
	BE32443	ATTACHMENTS FOR FIELD CONVERSIONContinued Silage special kit - 1.524-m (5-ft.) wide Includes staggered belt roll auger kit and starter roll scraper knife. Recommended for baling Silage hay and very dry brittle crops.	2,080.10
	BE32551	Surface Wrap Premium b-wrap kit The B-wrap Kit is required to use B-wrap material. Balers must be Model Year 2013 or Model Year 2014, 469 or 569 Premium Round Balers with an International Standard Organization (ISO) BUS monitor. *Note: The Premium B-wrap kit is factory installed on all Model Year 2015, 469 and 569 Premium Round Balers. See www.ambraco.com for more details regarding the B-Wrap material only.	474.10
	BE32467	Standard b-wrap kit The B-wrap kit is required to use B-wrap material. Balers must be 7, 8, or 9 Series (non premium) with a BaleTrak Pro monitor. The speed compensation/slip clutch alert kit is also required. This kit will also accommodate 0 Series Round balers. Wiring harnesses for the 0 Series comes from the factory with the B-Wrap integration and not all of this kit will be used for the 0 series balers ONLY. See www.ambraco.com for more details regarding the B-Wrap material only.	474.10
	BE24157	Twine Wrap Adjustable twine guides (includes left and right-hand twine guides) <i>Left-hand and right-hand.</i> 547, 557 and 558, 567 and 568 Model.	218.90
	BE31125	Wheels And Tires 21.5 L - 16.1 in. Hi-flotation tire conversion For MegaWide or MegaWidePlus Pickups ONLY. Will cause feeding problems with Regular or MegaTooth Pickups. Includes set of 21.5L-16.1 in. tires/wheels, required 8-bolt hub and spindle assemblies, and attaching parts.	4,516.60

440E Round Baler

Equipment for Base Machine

 $46.1~\rm{In.}~(1171~\rm{mm})$ Wide up to $48~\rm{In.}~(1295~\rm{mm})$ Diameter Bale Weighing up to $750~\rm{Lbs.}~(340~\rm{kg})$

Six 7 in. (178 mm) Wide, DiamondTough Triple Weave Belts, Diamond Tread Friction Surface Belts,

Mato Plate-Type Belt Splices,

V-Belt Drive Four-Bar Pickup Reel

72 Teeth

Adjustable Height Control

Adjustable Contoured Hay Compressors

Side Flare Crop Guides

Constant Velocity 540 RPM PTO Tractor Hookup - Cat.

4

Lockback Collar

Shearbolt Protected

Fixed Hydraulic Density Control

Large Feed Opening

Powered Round Bar Starter Roll

Staggered Belt

Roll Bearing Protectors

Hydraulic Double Twine Wrap

Five Ball Twine Storage

9.5L-14, 6PR Tires

Adjustable Wheel Spindles

Screw Type Jack

Mechanical Bale Size Indicator

Audible Alert for Near Full

Audible alert for Oversize Bale

Mechanical Gate Lockout

Flashing Warning Lights with Turning Signal

10,000 Lb. (45 kN) Safety Chain

One Tractor Selective Control Valve is required when baler is equipped with Electric Twine Wrap.

Two Tractor Selective Control Valves are required when baler is equipped with Hydraulic Twine Wrap.

Three Tractor Selective Control Valves are required when baler is equipped with Hydraulic Twine Wrap and Hydraulic Pickup Lift.

For tractors not equipped with a Convenience Outlet, order AFH210360, 3-Terminal Convenience Outlet Wiring Harness from Parts. To adapt Audible Alert to 2 Terminal Tractor Convenience Outlet, order AA37254, Harness Wiring from Parts, see Attachments for Field Conversion.

Code	Attachment Identifier	Description	List Price Suggested USD (\$)
		Select One Code From Each Required Category	
		BASE MACHINE	
2400E		440E Round Baler	23,894.00
		DESTINATION	
0202		North America United States	In Base Price
0184		Canada	No Added Cost
		OPERATOR'S MANUAL AND DECALS	
0409		English	In Base Price
0443		English/Spanish (U.S. ONLY)	No Added Cost

440E Round Baler

Code	Attachment Identifier	Description	List Price Suggested USD (\$)
		OPERATOR'S MANUAL AND DECALSContinued English and Spanish operator manual and bilingual decals.	
0413		French (Canada ONLY) French operator manual and text free decals.	No Added Cost
0437		Spanish operator manual and text free decals.	No Added Cost
0448		English No Text English operator manual and text free decals.	No Added Cost
		BALER CONFIGURATION	
0501		Dry Hay Baler Configuration 440E Dry Hay Baler Configuration	In Base Price
		POWER TAKE-OFF (PTO) DRIVELINE	
1010		540 rpm Power Take-Off (PTO) Hookup With Slip Clutch	462.00
1000		540 rpm Power Take-Off (PTO) Hookup with Shearbolt	In Base Price
		WRAPPING SYSTEM	
5010		Twine Wrap Hydraulic Double Twine Wrap	In Base Price
5040		Electric Double Twine Wrap with BaleTrak Pro Monitor (Control Monitor Mounting Brackets Are Not Included) Offers MOST of same features as BaleTrak Pro for other twine balers. Two key EXCEPTIONS are bale shape indication and soft core control. To order Mounting Parts, see Notes in Attachments for Field Conversion Section.	1,519.00
		WHEELS AND TIRES	
2020		14L x 16.1 in., 8 PR HiFlow tires	1,050.00
2010		11L - 14 in., 8 PR Tires	In Base Price
		PICKUP	
3000		Regular Pickup Includes Gate Crop Deflector when ordered WITH CoverEdge Surface Wrap (Code 5500). See Gate Crop Deflector Kit (BE31105) in 'Attachments for Field Conversion' section for orders LESS CoverEdge Surface Wrap (Code 5595).	In Base Price
3020		MegaWidePlus Pickup With Slip-Clutch Alert and Compensation Includes Pickup Gauge Wheels, Right and Left. Includes Pickup Gauge Wheels, Right and Left.	4,374.00
		PACKAGE CONFIGURATIONS	

440E Round Baler

Code	Attachment Identifier	Description	List Price Suggested USD (\$)
0901		PACKAGE CONFIGURATIONSContinued 0901 Round Baler Package 440E 0901 Round Baler Package 1. 0501 DRY HAY Baler Configuration 2. 1000 540 RPM PTO Hookup with Shearbolt 3. 2010 11L x 14 4. 3000 Regular Pickup 5. 5010 Hydraulic Double Twine Wrap	No Added Cost
0902		0902 Round Baler Package 440E 0902 Round Baler Package 1. 0501 DRY HAY Baler Configuration 2. 1010 540 RPM PTO Hookup with Slip Clutch 3. 2010 11L x 14 4. 3000 Regular Pickup 5. 5040 Electric Double Twine System	No Added Cost
0903		0903 Round Baler Package 440E 0903 Round Baler Package 1. 0501 DRY HAY Baler Configuration 2. 1010 540 RPM PTO Hookup with Slip Clutch 3. 2020 14L x 16.1, 8PR, Hi-Flotation Tires 4. 3020 Wide Pickup 5. 5040 Electric Double Twine System	No Added Cost
0904		0904 Round Baler Package 440E 0904 Round Baler Package 1. 0501 DRY HAY Baler Configuration 2. 1010 540 RPM PTO Hookup with Slip Clutch 3. 2020 14L x 16.1, 8PR, Hi-Flotation Tires 4. 3020 Wide Pickup 5. 5010 Hydraulic Double Twine Wrap	No Added Cost
9003		BALE EJECTION Bale Ramp Compatible with 4 ft x 5 ft and 5 ft x 5 ft Balers. Requires 2200 PSI Tractor Hydraulics.	1,349.00
9006		TWINE WRAP Adjustable Twine Guide Left Hand Left-hand and right-hand.	147.00
9007		BALE COUNTERS Bale Counter Full kit includes bale counter and hardware to mount counter.	63.00
9002		PICKUP Gathering Wheels Balers with Regular and MegaTooth Pickup ONLY.	1,813.00
9004		Pickup Gauge Wheels, Right and Left Balers with Regular Pickup ONLY. For Balers with Regular or MegaTooth Pickups.	648.00

440E Round Baler

Continued

Code	Attachment Identifier	Description	List Price Suggested USD (\$)
		PICKUPContinued	
9001		Hydraulic Pickup Lift with Down Stop Balers with MegaWidePlus Pickup ONLY. Requires tractor equipped with two Selective Control Valve Functions. Balers with MegaWidePlus Pickup ONLY. 1) Requires tractor equipped with two Selective Control Valve Functions, OR 2) Requires three Tractor Selective Control Valve Functions if baler has Hydraulic Twine Wrap.	569.00
9000		Hydraulic Pickup Lift with Down Stop Balers with Regular Pickup ONLY. Requires tractor equipped with two Selective Control Valve Functions. Balers with Regular Pickup ONLY. 1) Requires tractor equipped with two Selective Control Valve Functions, OR 2) Requires three Tractor Selective Control Valve Functions if baler has Hydraulic Twine Wrap.	569.00
9008		HIGH MOISTURE KITS High Moisture Kit 1.52 m (5 ft) Wide. 1.21 m (4 ft) Wide. Includes starter roll scraper knife and #13 roll scraper.	840.00
9050		SIDE-SHEET ENHANCEMENTS Bale Shape Indicator BE32676 BALE SHAPE INDICATOR	405.00

ALLIED SUPPLIER INFORMATION

FOR TWINE OR BALEBIND-XL, COVEREDGE SURFACE WRAP, OR

ZEBRA SURFACE WRAP CONTACT:

TAMA USA P.O. Box 506 Highway 61 & 155 Dubuque, IA 52001 Telephone: (800) 225-8946 Fax: (563) 583-3531

 $FOR\ PLATE\ TYPE\ BELT\ FASTENER\ TOOLING,\ PORTABLE\ BELT\ CUTTER,$

OR PORTABLE BELT SPLICE TOOLING CONTACT:

MATO Corporation 124 Appalachian Drive Beckley, WV 25801 Telephone: (800) 344-6286 Fax: (304) 255-2501

FOR AUTOMATIC CHAIN OILER CONTACT:

Suburban Machine & Manufacturing, Inc.

301 Chelsea Road Monticello, MN 55362 Telephone: (800) 782-5752 (763) 295-5635 Fax: (763) 295-6601 www.gosuburban.com

FOR BALER'S CHOICE PRESERVATIVE, PRESERVATIVE APPLICATOR,

440E Round Baler

Code	Attachment Identifier	Description	List Price Suggested USD (\$)
		ALLIED SUPPLIER INFORMATIONContinued AND NET WRAP LIGHT KIT CONTACT: Harvest Tec, Inc. P.O. Box 63 Hudson, WI 54016 Telephone: (715) 386-9100 Fax: (715) 386-9509	
		Refer to the Agricultural Sales Manual for additional information.	
		CUSTOMER GOLD KEY PROGRAMS The Gold Key Customer Experience Tour is a personal guided tour that provides you with the	
		unique opportunity to watch a machine similar to the one you are purchasing during its final stages of manufacturing. This tour can be scheduled by visiting goldkey.deere.com, a part of the Dealer Advertising Resources site.	
		ATTACHMENTS FOR FIELD CONVERSION	
	BE32285	Bale Ejection Bale ramp Compatible with 459 Standard Round Baler. Requires 2200 PSI Tractor Hydraulics. Order BE32453 - Auxiliary Take-Up Arms if ordered as field installed attachment. Compatible with 4 ft x 5 ft Balers. Requires 2200 PSI Tractor Hydraulics.	1,852.40
	BE32453	Take up arms 459C Standard and PR Round Balers. Standard and PR Round Balers.	344.30
	BE32277	Baler Isobus Compatibility Tractor battery wiring harness for Non Isobus tractor For 30, 40, 50, 55, 60, or 70 Series Tractors or competitive tractor models without a current ISO Bus wiring harness installed. Requires a 3 terminal convenience outlet. Includes battery (AFH205692) harness and cab harness (AF205697). Due to restricted functionality, harness is recommended for Premium Round Baler use ONLY.	660.00
	BE31105	Crop Deflector Kits Crop deflector kit Included with balers ordered WITH CoverEdge Surface Wrap AND Regular pickup ONLY. Minimizes possible crop buildup in the corners of the rear gate. Recommended when baling cornstalks or other very dry, brittle crops. Can be field-installed on balers, new orders or previously shipped, built without factory-installed deflectors.	521.40
	BE23827	Density Control Variable core valve For all 450M and 550M configurations. For all 460M and 560M configurations. R Spec balers already have the Variable Core from the factory.	497.20

440E Round Baler

Code	Attachment Identifier	Description	List Price Suggested USD (\$)
		ATTACHMENTS FOR FIELD CONVERSION Continued	
	BE32278	Displays Auxiliary International Standard Organization (ISO) Bus Harness For 6000, 7000, and 8000 Series Tractors without a current International Standard Organization (ISO) Bus wiring harness installed. Requires a 3 terminal convenience outlet. Includes battery harness (AFH205691) and cab harness (AFH205697). Due to restricted functionality harness is recommended for Premium Round Baler Use.	533.50
	AM3118E	Bale Counter Only the Bale counter. To order the full kit, order BE22696.	22.31
	BE30007	BaleTrak Pro Monitor less Mounting Brackets (order if second monitor is desired) "7" Series models. 1) Connects to Tractor 3-Terminal Convenience Outlet. For tractors not equipped with a Convenience Outlet, order AE50549, 3-Terminal Convenience Outlet Wiring Harness from Parts. 2) See Attachments for Field Conversion section to order Mounting Brackets.	1,716.00
	A53254	L Mount Bracket "5", "6", "7", "8", "9" and "0" Series models.	52.81
	A54171	Mounting Bracket for Console "5", "6" or "7" Series models.	49.40
	E88560	Mounting Bracket for Monitor, Display, and Controller John Deere Sound-Gard Body Cab Tractors "5", "6", "7" or "8" Series models.	55.72
	BE23863	Mounting Brackets for Monitor, Display, and Controller 5000 or 6000 Series OS Tractors For mounting Electric Twine Control Module only to 5000 or 6000 Series Operator Station Tractor Roll-Over Protective Structure (ROPS). clamps to Roll-Over Protective Structure (ROPS).	97.90
		Ordering instructions for mounting Electric Twine Control Module:	
		For mounting the Electric Twine Control Module in John Deere 5000 (with Cab), 6000 and 7000 series Tractors with ComfortGard Cabs and on all 7000 series Open Station Tractors. Order the following brackets and hardware from parts: A54171, Console Mount Bracket 1 - 19M7784, Screw (M10 by 20) A53254, L Mount Bracket 2 - 19M7784, Screw (M10 by 20)	
		For mounting the Electric Twine Control Module in John Deere Tractors with Sound-Gard Body. Order the following plate and hardware from parts: E88560, Console Plate 2 - 03H1701, Cge. Bolt (.25 by .75) 2 - 24H1657, Washer (.33 by 1.25 by .109) 2 - 14H952, Wing Nut (.25)	
		For mounting the Electric Twine Control Module on Open Station John Deere 5000 and 6000 Series Tractors. Order BE23863, Mounting Brackets (clamps on Roll-Over Protection Structure (ROPS) Support). Also order the following brackets and hardware from parts: A54171, Console Mount Bracket 1 - 19M7784, Screw (M10 x 20) A53254, L Mount Bracket	

440E Round Baler

Code	Attachment Identifier	Description	List Price Suggested USD (\$)
	BE23519	ATTACHMENTS FOR FIELD CONVERSIONContinued Mounting brackets for monitor or display controller - 5020, 5025, 6000, 7000, or 8000 Series Cab Tractors For mounting BaleTrak Pro monitor to 5020, 5025, 6000, 6005, 6010, 6015, 6020, 7000, 7010,	90.20
	BE23599	Mounting brackets for monitor or display controller - John Deere Sound-Gard body cab tractors "6" or "7" Series models. For mounting Pale Trail Pro Pale Trail Plus on Pale Watch monitor to John Deere tractors with	90.20
	BE23864	For mounting BaleTrak Pro, BaleTrak Plus or BaleWatch monitor to John Deere tractors with Sound-Gard Body cab. Mounting brackets for monitor or display or controller - 5000 or 5010 Series Cab Tractor	97.90
	BE24231	For mounting BaleTrak Pro Monitor to 5000 or 5010 series Cab Tractor. Mounting brackets for monitor or display or controller - 5020 Series Isolated Open Operator	126.50
		Station (IOOS) Tractors For mounting BaleTrak Pro monitor to 5020 Series Isolated Open Operator Station Tractors ONLY.	
	BE23840	Mounting brackets for monitor or display or controller - 6000 Series OS or 7000 Series Tractor For mounting BaleTrak Pro monitor to 6000 Series Operator Station Tractors (SN148721 and below) or ALL 7000 Series Tractors.	100.10
	BE23862	Mounting brackets for monitor or display or controller - 6000, 6010, 6020 Series OS Tractors For mounting BaleTrak Pro monitor to 6000, 6010, or 6020 Series Open Operator Station Tractors (Standard Models SN148722 and above or Low Profile models SN148787 and above).	188.10
	BE23963	Mounting brackets for monitor or display or controller - 6003, 6005, or 7005 Series OS Tractors "6" or "7" Series models. For mounting BaleTrak Pro monitor to 6403, 6603, 6405, 6605 or 7405 Open Operator Station Tractors.	207.90
	BE32317	Slip Clutch Alert and Automatic Compensation Requires BaleTrak Pro Monitor and MegaWidePlus or MegaTooth pickup. Included in MegaWidePlus (Code 3020) or MegaTooth Pickup (Code 3010) for MY2010 and later models. Included in base equipment for MY2010 and later models. Requires BaleTrak Pro Monitor and MegaWidePlus pickup. Included in MegaWidePlus Pickup (Code 3020) for MY2010 and later models.	346.50
	BE32327	Slip clutch alert and automatic compensation Requires BaleTrak Pro Monitor and MegaWidePlus or MegaTooth pickup. Included in MegaWidePlus (Code 3020) or MegaTooth Pickup (Code 3010) for MY2010 and newer models. Included in base equipment for MY2010 and later models. Requires BaleTrak Pro Monitor and MegaWidePlus pickup. Included in MegaWidePlus Pickup (Code 3020) for MY2010 and newer models.	402.60
	BE23622	Drawbar Rubber Drawbar Shield "6", "7" or "8" Series models.	60.50
	AL81724	Drawbar Drawbar Dropdown Lowers the height of drawbar by approximately 76 mm (3 In.).	503.80

440E Round Baler

Code	Attachment Identifier	Description	List Price Suggested USD (\$)
	RE63147	ATTACHMENTS FOR FIELD CONVERSIONContinued Drawbar Dropdown For 7000 Series John Deere Tractors - 51 mm (2 In.) Drop. Not compatible with Hi-Crop models.	334.40
	TY15133	Fire Extinguisher Fire Extinguisher Mounting Bracket Required for TY25183. Also order four (4) 37M7058 Self-Tapping Screws from Parts. Required to mount TY25183 Fire Extinguisher. Also order (4) 37M7058 Self-Tapping Screws from Parts. Required for TY15132, TY15815, TY24793 or TY25183. Also order (4) 37M7058 Self-Tapping Screws from Parts.	64.16
	AFH207443	Fire Extinguisher Mounting Bracket Required to mount TY25183 Fire Extinguisher. Also order 03M7184, (5) 14M7298, (4) 19M7407, and (4) 24M7024 to mount bracket.	215.43
	TY25183	Fire Extinguisher, Water Type (United States and Canada) Requires TY15133 Mounting Bracket and (4) 37M7058 Self-Tapping Screws from Parts. Requires AFH207443 Mounting Bracket and 03M7184, (5) 14M7298, (4) 19M7407, and (4) 24M7024 to mount bracket. Requires TY15133, Mounting Bracket.	167.86
	BE32712	Gauge Wheels Complete Gauge Wheels, Arms, Hardware and decal for MegaWide Plus pickups Gauge Wheels and Arms for the Mega Wide Plus PIckup	282.70
	RE17282	Harnesses 7-terminal electrical outlet socket For tractor with no rear electrical outlet for implements.	97.90
	AE50549	Convenience Outlet (3-Pin) For use on tractors that do not have a convenience outlet or do not provide the required voltage for BaleTrak Pro Monitors through the tractor's convenience outlet. Wiring Harness connects directly to the battery.	98.02
	AA37254	Harness, Convenience Outlet For adapting "5" and "6" Series monitors/displays/controllers with 3-Terminal female connector to 2-Terminal female tractor convenience outlet. For adapting Electrical Controls to 2-Terminal Convenience Outlet. Not for use with BaleTrak Pro.	145.72
	AE50531	Harness, Convenience Outlet For adapting "5" and "6" Series monitors/displays/controllers with 2-Terminal male connectors to 3-Terminal female tractor convenience outlet.	110.87
	BE24260	Hitches Safety chain for towed equipment, 4535.924 kg (10,000 lb) Order from JD Ottumwa Works.	45.10

440E Round Baler

Code	Attachment Identifier	Description	List Price Suggested USD (\$)
		ATTACHMENTS FOR FIELD CONVERSION Continued	
	SW700-1510	Hydraulic Pickup Lift Fasse Hydraulic Multiplier Valve 1) For tractors with only one Selective Control Valve (SCV). 2) Includes International Standard Organization (ISO) hydraulic couplers and switch box. 3) For non International Standard Organization (ISO) tractors, appropriate couplers will need to be ordered through Parts.	475.96
	AE52498	Hydraulics Hydraulic Pressure Reduction Kit for High Flow and High Pressure Tractors 435 or 535 Round Balers.	262.07
	BE32686	Knives 14 KNIFE BUNDLE REPLACEMENTS	415.80
	BE32685	21 KNIFE BUNDLE REPLACEMENTS	621.50
		Missallana	
	BE24158	Miscellaneous Adjustable twine guide, left side 447/448, 457/458, 457SS/458SS Models Left-hand.	161.70
	BE32259	Auxiliary take-up roller For all 5 foot wide, "6", "7", "8", "9" and "0" Series models. Eliminates flipping and twisting of belts in hilly conditions.	597.30
	BE32258	Auxiliary take-up roller For all 4 foot wide, "6", "7", "8", "9" and "0" Series models except the 459 Standard and 459 and 450E models. Eliminates flipping and twisting of belts in hilly conditions.	587.40
	BE22696	Bale counter Full kit includes bale counter and hardware to mount counter.	69.30
	BE32291	Bale ramp Compatible with 5 ft x 5 ft Balers. Requires 2200 PSI Tractor Hydraulics.	1,602.70
	BE32284	Bale ramp - Spring loaded Compatible with 4 ft x 5 ft Balers. Requires 2200 PSI Tractor Hydraulics.	1,399.20
	BE32448	BaleTrak Pro monitor LESS mounting brackets (order if second monitor is desired) 1) Connects to Tractor 3-Terminal Convenience Outlet. For tractors not equipped with a Convenience Outlet, order AE50549, 3-Terminal Convenience Outlet Wiring Harness from Parts. 2) See Attachments for Field Conversion section to order Mounting Brackets.	1,648.90
	BE32262	Drawbar Shield	60.50
	RE20352	Exterior Convex Rearview Mirror with Mounting Bracket for John Deere Tractors with Sound-Gard Body Order from Waterloo.	197.06

440E Round Baler

Code	Attachment Identifier	Description	List Price Suggested USD (\$)
	BE23893	ATTACHMENTS FOR FIELD CONVERSIONContinued Gathering wheels Balers with Regular and MegaTooth Pickup ONLY. 6, 7, 8, 9 and 0 Series models with Regular and MegaTooth Pickup ONLY.	1,994.30
	BE23828	High moisture kit - 1.2192-m (4-ft.) wide 1.21 m (4 ft) Wide.	924.00
	BE23829	High moisture kit - 1.524-m (5-ft.) wide 1.52 m (5 ft) Wide.	924.00
	AE57344	Hitch Kit for 2 In. Thick Tractor Drawbar For adapting baler hitch to 2 In. thick tractor drawbars.	434.77
	TY16055	Implement Warning Lights	171.71
	AE43296	Lacer Vise for Extra Service Life Belt Fasteners	267.04
	BE23861	Mounting brackets for monitor or display or controller - 5000, 5010, or 5020 Series OS Tractors For mounting BaleTrak Pro monitor to 5000, 5010, or 5020 Series Open Operator Station Tractors (Straddle Mount Open Operator Station ONLY for 5020 Series models).	94.60
	BE32182	PTO Driveline, 1-3/4 In. 1000 RPM Telescoping Tractor Hookup with Slip Clutch For 8 Series Models and Older-435, 535, 466, 466 Silage, 566, 467, 467 Silage, 567, 468, 468 Silage, and 568 Models.	1,929.40
	BE32186	PTO Driveline, 1-3/8 In. 1000 RPM Telescoping Tractor Hookup with Slip Clutch For 8 Series Models and Older-435, 535, 466, 466 Silage, 566, 467, 467 Silage, 567, 468, 468 Silage, and 568 Models.	1,712.70
	BE32185	PTO Driveline, 540 RPM Telescoping Tractor Hookup with Slip Clutch For 8 Series Models and Older - 435, 535, 466, 466 Silage, 566, 467, 467 Silage, 567, 468, 468 Silage and 568 Balers.	1,712.70
	BE31145	Pickup Gauge Wheels, Right and Left "6" or "7" Series models. Balers with Regular or MegaTooth Pickup ONLY.	712.80
	BE24261	Safety chain for towed equipment, 9071.8474 kg (20,000 lb)	93.50
	BE31183	Silage special kit - 1.2192-m (4-ft.) wide Includes staggered belt roll auger kit and starter roll scraper knife. Recommended for bailing silage hay and very dry britte crops. For 456, 466, 457, 458 and 468 Models.	1,247.40
	BE24159	Variable core valve	497.20
	BE32298	Variable core valve Available only for machines ordered with option 5050 - Electric Tie.	477.40
	BE32241	Pickup Hydraulic pickup lift with down stop Balers with Regular Pickup ONLY. 1) Requires tractor equipped with two Selective Control Valve Functions, OR 2) Requires three Tractor Selective Control Valve Functions if baler has Hydraulic Twine Wrap.	625.90

440E Round Baler

Code	Attachment Identifier	Description	List Price Suggested USD (\$)
	BE32240	ATTACHMENTS FOR FIELD CONVERSIONContinued Hydraulic pickup lift with down stop Balers with MegaWidePlus Pickup ONLY. 1) Requires tractor equipped with two Selective Control Valve Functions, OR 2) Requires three Tractor Selective Control Valve Functions if baler has Hydraulic Twine Wrap.	625.90
	BE31133	Regular Pickup Gauge Wheel kit Gauge Wheel and Arm attachment for Regular Pickups only.	324.50
	BE32287	Power Take-off (Pto) Driveline Power take-off (PTO) driveline, 34.925-mm (1 3/8-in.) 1000 rpm telescoping tractor hookup with cam clutch 469, 569 premium Baler models.	2,252.80
	BE32271	Power take-off (PTO) driveline, 34.925-mm (1 3/8-in.) 1000 rpm telescoping tractor hookup with slip clutch For 9 Series - 469, 469 Silage, 569 and 559 Silage Balers.	1,811.70
	BE32286	Power take-off (PTO) driveline, 540 rpm telescoping tractor hookup with cam clutch 469, 569 premium Baler models.	2,252.80
	BE32270	Power take-off (PTO) driveline, 540 rpm telescoping tractor hookup with slip clutch For 9 Series - 459, 459 Silage, 559, 559 Silage, 469, 469 Silage, 569 and 569 Silage Balers.	1,823.80
	BE32101	Side-sheet Enhancements Side-sheet enhancement kit For 468, 468 Silage Special, 568, 469, 469 Silage Special, 569, 460M and 560M Dry and Silage configurations. Replaceable wear liners made from abrasion resistant steel. Intended for highly abrasive crops such as corn stalks and peanut hay. Includes liners and attaching hardware. Can be used to repair balers with already worn side-sheets.	1,909.60
	BE32442	Silage Special Kits Silage special kit - 1.2192-m (4-ft.) wide Includes staggered belt roll auger kit and starter roll scraper knife. Recommended for baling Silage hay and very dry brittle crops.	1,885.40
	BE32443	Silage special kit - 1.524-m (5-ft.) wide Includes staggered belt roll auger kit and starter roll scraper knife. Recommended for baling Silage hay and very dry brittle crops.	2,080.10
	BE32551	Surface Wrap Premium b-wrap kit The B-wrap Kit is required to use B-wrap material. Balers must be Model Year 2013 or Model Year 2014, 469 or 569 Premium Round Balers with an International Standard Organization (ISO) BUS monitor. *Note: The Premium B-wrap kit is factory installed on all Model Year 2015, 469 and 569 Premium Round Balers. See www.ambraco.com for more details regarding the B-Wrap material only.	474.10

440E Round Baler

Code	Attachment Identifier	Description	List Price Suggested USD (\$)
	BE32467	ATTACHMENTS FOR FIELD CONVERSIONContinued Standard b-wrap kit The B-wrap kit is required to use B-wrap material. Balers must be 7, 8, or 9 Series (non premium) with a BaleTrak Pro monitor. The speed compensation/slip clutch alert kit is also required. This kit will also accommodate 0 Series Round balers. Wiring harnesses for the 0 Series comes from the factory with the B-Wrap integration and not all of this kit will be used for the 0 series balers ONLY. See www.ambraco.com for more details regarding the B-Wrap material only.	474.10
	BE24157	Twine Wrap Adjustable twine guides (includes left and right-hand twine guides) <i>Left-hand and right-hand.</i> 547, 557 and 558, 567 and 568 Model.	218.90
	BE31125	Wheels And Tires 21.5 L - 16.1 in. Hi-flotation tire conversion For MegaWide or MegaWidePlus Pickups ONLY. Will cause feeding problems with Regular or MegaTooth Pickups. Includes set of 21.5L-16.1 in. tires/wheels, required 8-bolt hub and spindle assemblies, and attaching parts.	4,516.60

328 Twine Baler

Equipment for Base Machine

14 x 18 In. Bale 12 to 50 In. Long
Regular Bale Chute
74 In. Pickup with 104 Teeth
80 Strokes per Minute, 30 In. Strokes
Category 4, Three Joint Heavy Duty
Powershaft with 540 RPM PTO
Sliding Collar Hookup,
Long Tongue, Equal Angle Hitch,
and Slip Clutch
Support Bracket for Hydraulic
Hose and PTO Hookup
Pickup Compressor
Jack

11L-14 In. 6 PR Rib Implement Tire on Left Hand Side 26-12.00 12 In. 4 PR High Flotation Tire on Right Hand Side Plungerhead Extensions Safety Chain

Code	Attachment Identifier	Description	List Price Suggested USD (\$)
		Select One Code From Each Required Category	
		BASE MACHINE	
		EX-WORKS Ottumwa, Iowa	
6013E		328 Twine Baler	24,242.00
		DESTINATION	
0202		North America United States	In Base Price
0184		Canada	No Added Cost
		OPERATOR'S MANUAL AND DECALS	
0409		English (U.S./ Canada ONLY)	In Base Price
0443		English/Spanish (U.S. ONLY) English and Spanish operator manuals and bilingual decals.	No Added Cost
0413		French (Canada ONLY) French operator manual and text free decals.	No Added Cost
		BALE CHUTES	
2000		Side Drop Bale Chute	406.00
2010		Regular Bale Chute	In Base Price
2095		Less Bale Chute	-121.00
		BALE EJECTION	
9003		Bale Ejector (Complete), Electric Distance and Tilt Controls (English Decals) <i>U.S. and Canada Markets</i> .	11,028.00
9004		Bale Ejector (Complete), Electric Distance and Hydraulic Tilt Controls Including Cylinder	10,437.00

328 Twine Baler

Continued

Code	Attachment Identifier	Description	List Price Suggested USD (\$)
		BALE EJECTIONContinued (English Decals) U.S. and Canada Markets.	
9006		Bale Ejector (Complete), Electric Distance and Tilt Controls (No Text Decals) Export Markets Only.	11,028.00
9007		Bale Ejector (Complete), Electric Distance and Hydraulic Tilt Controls Including Cylinder (No Text Decals) Export Markets Only.	10,437.00
		DENSITY CONTROL	
9300		Side Hay Resistor	51.00
9400		Hydraulic Bale Tension	1,674.00
		BALE COUNTERS	
9100		Bale Counter	72.00
		WAGON HITCHES	
9000		Wagon Hitch, Center Telescoping with Bale Chute Extension	787.00
9001		Wagon Hitch, Remote Release	275.00
9005		Wagon Hitch, Center Telescoping with Support	629.00
		GAUGE WHEELS	
9200		Gauge wheel and support	165.00
		HYDRAULIC PICKUP LIFT	
9045		Hydraulic Pickup Lift	574.00
		HYDRAULICS	
9050		Hydraulic Tongue Positioning Cylinder For Long Tongue only. Not compatible with Short Tongue.	459.00
9500		Hydraulic Tongue Positioning Bracket For Long Tongue only. Not compatible with Short Tongue.	138.00

ALLIED SUPPLIER INFORMATION

FOR TWINE CONTACT:

AMBRACO P.O. Box 506 Hwy. 61 & 155 Dubuque, IA 52001 Telephone: (800) 225-8946 Fax: (563) 583-3531

FOR BALER'S CHOICE PRESERVATIVE AND PRESERVATIVE APPLICATOR:

Harvest Tec, Inc.

328 Twine Baler

	Attachment		List Price Suggested
Code	Identifier	Description	USD (\$)
		ALLIED SUPPLIER INFORMATIONContinued P.O. Box 63 Hudson WI 54016 Telephone: (715) 386-9100 or (800) 635-7468 Fax: (715) 386-9509	
		Refer to the Agricultural Sales Manual for Additional Information.	
		ATTACHMENTS FOR FIELD CONVERSION	
	BE23404	BALE COUNTERS Bale Counter	79.20
	BE32066	BALE EJECTION Bale Ejector (Complete), Electric Distance and Hydraulic Tilt Controls Including Cylinder (English Decals) U.S. and Canada Markets.	11,480.70
	BE32224	Bale Ejector (Complete), Electric Distance and Hydraulic Tilt Controls Including Cylinder (No Text Decals) Export Markets Only.	11,480.70
	BE32065	Bale Ejector (Complete), Electric Distance and Tilt Controls (English Decals) U.S. and Canada Markets.	12,130.80
	BE32223	Bale Ejector (Complete), Electric Distance and Tilt Controls (No Text Decals) Export Markets Only.	12,130.80
		Bale Ejection	
	BE21497	Bale Chute, Regular	144.10
	BE21723	Bale Chute, Side Drop with Guide	636.90
	BE23854	Bale Ejector, Distance Controls with Hydraulic Cylinder Supports Included in BE32066 Bale Ejector (Complete) Requires BE21036 and BE22060 if ordered separately.	783.20
	BE23853	Bale Ejector, Distance and Tilt Controls Included in BE32065 Bale Ejector (Complete) To adapt controls to tractor 3-Terminal Convenience Outlet, order AE50531 Harness, Convenience Outlet from Parts.	1,960.20
	BE21036	Bale Ejector, Hydraulic Cylinder for Tilt Control Included in BE32066 Bale Ejector (Complete)	80.30
	BE22060	Bale Ejector, Hydraulic Cylinder for Tilt Control Included in BE32066 Bale Ejector (Complete)	446.60
	BE21502	Bale Ejector, Wheel Extension - Left Side Included in BE32065 or BE32066 Bale Ejector (Complete)	440.00
	BE32064	DENSITY CONTROL Hydraulic Bale Tension	1,841.40

328 Twine Baler

Code	Attachment Identifier	Description	List Price Suggested USD (\$)
	BE20120	ATTACHMENTS FOR FIELD CONVERSIONContinued Side Hay Resistor	56.10
	BE22172	GAUGE WHEELS Gauge wheel and support	181.50
	BE24263	HYDRAULIC PICKUP LIFT Hydraulic Pickup Lift	631.40
	BE22078	HYDRAULICS Hydraulic Tongue Positioning Bracket For Long Tongue only. Not compatible with Short Tongue.	151.80
	BE24273	Hydraulic Tongue Positioning Cylinder For Long Tongue only. Not compatible with Short Tongue.	504.90
	BE21895	Hitch and Drawbar Wagon Hitch Support Included in BE32065 or BE32066 Bale Ejector (Complete)	379.50
	BE22074	Wagon Hitch, Center Telescoping with Support	573.10
	BE24261	Miscellaneous Safety chain for towed equipment, 9071.8474 kg (20,000 lb)	93.50
	BE32309	Pickup Feeding Enhancement Kit 328, 338, and 348 Square Balers	531.30
	BE21437	Twine System Multi-Luber	745.80
	BE22065	WAGON HITCHES Wagon Hitch, Center Telescoping with Bale Chute Extension	865.70
	BE22557	Wagon Hitch, Remote Release	302.50

328 Twine Baler PR

Equipment for Base Machine

14 x 18 In. Bale 12 to 50 In. Long
Regular Bale Chute
74 In. Pickup with 104 Teeth
80 Strokes per Minute, 30 In. Strokes
Category 4, Three Joint Heavy Duty
Powershaft with 540 RPM PTO
Sliding Collar Hookup,
Long Tongue, Equal Angle Hitch,
and Slip Clutch
Support Bracket for Hydraulic
Hose and PTO Hookup
Pickup Compressor
Jack

11L-14 In. 6 PR Rib Implement Tire on Left Hand Side 26-12.00 12 In. 4 PR High Flotation Tire on Right Hand Side Plungerhead Extensions Safety Chain

Code	Attachment Identifier	Description	List Price Suggested USD (\$)
		Select One Code From Each Required Category	
		BASE MACHINE	
		EX-WORKS Ottumwa, Iowa	
6014E		328 Twine Baler PR	24,242.00
		DESTINATION	
0202		North America United States	In Base Price
0184		Canada	No Added Cost
		OPERATOR'S MANUAL AND DECALS	
0409		English (U.S./ Canada ONLY)	In Base Price
0413		French (Canada ONLY) French operator manual and text free decals.	No Added Cost
		BALE CHUTES	
2000		Side Drop Bale Chute	406.00
2010		Regular Bale Chute	In Base Price
2095		Less Bale Chute	-121.00
		PACKAGE CONFIGURATIONS	
0850		Bale Chutes Side drop bale chute, regular bale chute, or less bale chute (Codes 2000,2010,2095) will automatically be added along with the associated incremental pricing for each.	In Base Price

DENSITY CONTROL

328 Twine Baler PR

Code	Attachment Identifier	Description	List Price Suggested USD (\$)
9300		DENSITY CONTROLContinued Side Hay Resistor	51.00
		BALE COUNTERS	
9100		Bale Counter	72.00
		WAGON HITCHES	
9000		Wagon Hitch, Center Telescoping with Bale Chute Extension	787.00
		GAUGE WHEELS	
9200		Gauge wheel and support	165.00
		ATTACHMENTS FOR FIELD CONVERSION	
	BE23404	BALE COUNTERS Bale Counter	79.20
	BE20120	DENSITY CONTROL Side Hay Resistor	56.10
	BE22172	GAUGE WHEELS Gauge wheel and support	181.50
	BE22065	WAGON HITCHES Wagon Hitch, Center Telescoping with Bale Chute Extension	865.70

338 Series Baler

Equipment for Base Machine

14 x 18 In. Bale 12 to 50 In. Long Regular Bale Chute 74 In. Pickup with 156 Teeth 80 Strokes per Minute, 30 In. Strokes Category 4, Three Joint Heavy Duty Powershaft with 540 RPM PTO Sliding Collar Hookup, Tongue, Equal Angle Hitch and Slip Clutch Support Bracket for Hydraulic Hose and PTO Hookup Pickup Compressor Jack 11L-14 In. 6 PR Rib Implement Tire on Left Hand Side 26-12.00-12 In. 4 PR High Flotation Tire on Right Hand Side Plungerhead Extensions Safety Chain

Code	Attachment Identifier	Description	List Price Suggested USD (\$)
		Select One Code From Each Required Category	
		BASE MACHINE	
		EX-WORKS Ottumwa, Iowa	
6241E		338 Series Baler	26,705.00
		DESTINATION	
		North America	
0202		United States	In Base Price
0184		Canada	No Added Cost
		OPERATOR'S MANUAL AND DECALS	
0409		English (U.S./ Canada ONLY)	In Base Price
0443		English/Spanish (U.S. ONLY) English and Spanish operator manuals and bilingual decals.	No Added Cost
0413		French (Canada ONLY) French operator manual and text free decals.	No Added Cost
		BALE CHUTES	
2000		Side Drop Bale Chute	406.00
2010		Regular Bale Chute	In Base Price
2095		Less Bale Chute	-121.00
		KNOTTER	
1000		Twine Knotters	In Base Price
1020		Wire Knotters	2,347.00

338 Series Baler

Continued

Code	Attachment Identifier	Description	List Price Suggested USD (\$)
		BALE EJECTION	
9003		Bale Ejector (Complete), Electric Distance and Tilt Controls (English Decals) U.S. and Canada Markets.	11,028.00
9004		Bale Ejector (Complete), Electric Distance and Hydraulic Tilt Controls Including Cylinder (English Decals) U.S. and Canada Markets.	10,437.00
9006		Bale Ejector (Complete), Electric Distance and Tilt Controls (No Text Decals) Export Markets Only.	11,028.00
9007		Bale Ejector (Complete), Electric Distance and Hydraulic Tilt Controls Including Cylinder (No Text Decals) Export Markets Only.	10,437.00
		DENSITY CONTROL	
9300		Side Hay Resistor	51.00
9400		Hydraulic Bale Tension	1,674.00
		BALE COUNTERS	
9100		Bale Counter	72.00
		WAGON HITCHES	
9000		Wagon Hitch, Center Telescoping with Bale Chute Extension	787.00
9001		Wagon Hitch, Remote Release	275.00
9005		Wagon Hitch, Center Telescoping with Support	629.00
		GAUGE WHEELS	
9200		Gauge wheel and support	165.00
		HYDRAULIC PICKUP LIFT	
9045		Hydraulic Pickup Lift	574.00
		HYDRAULICS	
9050		Hydraulic Tongue Positioning Cylinder	459.00
9500		Hydraulic Tongue Positioning Bracket	138.00
		ALLIED SUPPLIER INFORMATION	
		FOR TWINE CONTACT:	
		AMBRACO P.O. Box 506	
		Hwy. 61 & 155	
		Dubuque, IA 52001 Telephone: (800) 225-8946 Fax: (563) 583-3531	

FOR BALER'S CHOICE PRESERVATIVE AND PRESERVATIVE APPLICATOR:

338 Series Baler

Code	Attachment Identifier	Description	List Price Suggested USD (\$)
		ALLIED SUPPLIER INFORMATIONContinued Harvest Tec, Inc. P.O. Box 63 Hudson WI 54016 Telephone: (715) 386-9100 or (800) 635-7468 Fax: (715) 386-9509	
		Refer to the Agricultural Sales Manual for Additional Information.	
		ATTACHMENTS FOR FIELD CONVERSION	
	BE23404	BALE COUNTERS Bale Counter	79.20
	BE32066	BALE EJECTION Bale Ejector (Complete), Electric Distance and Hydraulic Tilt Controls Including Cylinder (English Decals) U.S. and Canada Markets.	11,480.70
	BE32224	Bale Ejector (Complete), Electric Distance and Hydraulic Tilt Controls Including Cylinder (No Text Decals) Export Markets Only.	11,480.70
	BE32065	Bale Ejector (Complete), Electric Distance and Tilt Controls (English Decals) U.S. and Canada Markets.	12,130.80
	BE32223	Bale Ejector (Complete), Electric Distance and Tilt Controls (No Text Decals) Export Markets Only.	12,130.80
	BE21497	Bale Ejection Bale Chute, Regular	144.10
	BE21723	Bale Chute, Side Drop with Guide	636.90
	BE23854	Bale Ejector, Distance Controls with Hydraulic Cylinder Supports Included in BE32066 Bale Ejector (Complete) Requires BE21036 and BE22060 if ordered separately.	783.20
	BE23853	Bale Ejector, Distance and Tilt Controls Included in BE32065 Bale Ejector (Complete) To adapt controls to tractor 3-Terminal Convenience Outlet, order AE50531 Harness, Convenience Outlet from Parts.	1,960.20
	BE21036	Bale Ejector, Hydraulic Cylinder for Tilt Control Included in BE32066 Bale Ejector (Complete)	80.30
	BE22060	Bale Ejector, Hydraulic Cylinder for Tilt Control Included in BE32066 Bale Ejector (Complete)	446.60
	BE21502	Bale Ejector, Wheel Extension - Left Side Included in BE32065 or BE32066 Bale Ejector (Complete)	440.00
	BE32064	DENSITY CONTROL Hydraulic Bale Tension	1,841.40

338 Series Baler

Code	Attachment Identifier	Description	List Price Suggested USD (\$)
	BE20120	ATTACHMENTS FOR FIELD CONVERSIONContinued Side Hay Resistor	56.10
	BE22172	GAUGE WHEELS Gauge wheel and support	181.50
	BE24263	HYDRAULIC PICKUP LIFT Hydraulic Pickup Lift	631.40
	BE22078	HYDRAULICS Hydraulic Tongue Positioning Bracket	151.80
	BE24273	Hydraulic Tongue Positioning Cylinder	504.90
	BE21895 BE22074	Hitch and Drawbar Wagon Hitch Support Included in BE32065 or BE32066 Bale Ejector (Complete) Wagon Hitch, Center Telescoping with Support	379.50 573.10
	BE24261	Miscellaneous Safety chain for towed equipment, 9071.8474 kg (20,000 lb)	93.50
	BE32309	Pickup Feeding Enhancement Kit 328, 338, and 348 Square Balers	531.30
	BE21437	Twine System Multi-Luber	745.80
	BE22065	WAGON HITCHES Wagon Hitch, Center Telescoping with Bale Chute Extension	865.70
	BE22557	Wagon Hitch, Remote Release	302.50

338 Series Baler PR

Equipment for Base Machine

14 x 18 In. Bale 12 to 50 In. Long Regular Bale Chute 74 In. Pickup with 156 Teeth 80 Strokes per Minute, 30 In. Strokes Category 4, Three Joint Heavy Duty Powershaft with 540 RPM PTO Sliding Collar Hookup, Tongue, Equal Angle Hitch and Slip Clutch Support Bracket for Hydraulic Hose and PTO Hookup Pickup Compressor Jack 11L-14 In. 6 PR Rib Implement Tire on Left Hand Side 26-12.00-12 In. 4 PR High Flotation Tire on Right Hand Side Plungerhead Extensions Safety Chain

Liter Balan

Code	Attachment Identifier	Description	List Price Suggested USD (\$)
		Select One Code From Each Required Category	
		BASE MACHINE	
		EX-WORKS Ottumwa, Iowa	_
6242E		338 Series Baler PR	26,705.00
		DESTINATION	
0202		North America United States	In Base Price
0184		Canada	No Added Cost
		OPERATOR'S MANUAL AND DECALS	
0409		English (U.S./ Canada ONLY)	In Base Price
0413		French (Canada ONLY) French operator manual and text free decals.	No Added Cost
		BALE CHUTES	
2000		Side Drop Bale Chute	406.00
2010		Regular Bale Chute	In Base Price
2095		Less Bale Chute	-121.00
		PACKAGE CONFIGURATIONS	
0850		Bale Chutes Twine Knotter System and Bale Chute. Twine Knotter System, Side Drop Bale Chute, Regular Bale Chute, or Less Bale Chute (Codes 1000, 2000/2010/2095) will automatically be added along with the associated incremental pricing for each.	In Base Price
		KNOTTER	

338 Series Baler PR

Code	Attachment Identifier	Description	List Price Suggested USD (\$)
1000		KNOTTERContinued Twine Knotters	In Base Price
9300		DENSITY CONTROL Side Hay Resistor	51.00
9100		BALE COUNTERS Bale Counter	72.00
9200		GAUGE WHEELS Gauge wheel and support	165.00
		ATTACHMENTS FOR FIELD CONVERSION	
	BE23404	BALE COUNTERS Bale Counter	79.20
	BE20120	DENSITY CONTROL Side Hay Resistor	56.10
	BE22172	GAUGE WHEELS Gauge wheel and support	181.50

348 Series Baler

Equipment for Base Machine

14 x 18 In. Bale 12 to 50 In. Long
Regular Bale Chute
74 In. Pickup with 156 Teeth
93 Strokes per Minute, 30 In. Strokes
Category 4, Three Joint Powershaft
with 540 RPM PTO Sliding Collar
Telescoping Hookup, Tongue, Equal
Angle Hitch and Slip Clutch
Support Bracket for Hydraulic Hose
and PTO Hookup
Pickup Compressor
Jack
Bale Counter

11L-14 In. 6 PR Rib Implement Tire on Left Hand Side 26-12.00-12 In. 4 PR High Flotation Tire on Right Hand Side Plungerhead Extensions (Serial Number 843101 and Above) Safety Chain

Code	Attachment Identifier	Description	List Price Suggested USD (\$)
		Select One Code From Each Required Category	
		BASE MACHINE	
		EX-WORKS Ottumwa, Iowa	
6251E		348 Series Baler	29,413.00
		DESTINATION	
0202		North America United States	In Base Price
0184		Canada	No Added Cost
		OPERATOR'S MANUAL AND DECALS	
0409		English (U.S./ Canada ONLY)	In Base Price
0443		English/Spanish (U.S. ONLY) English and Spanish operator manuals and bilingual decals.	No Added Cost
0413		French (Canada ONLY) French operator manual and text free decals.	No Added Cost
		BALE CHUTES	
2000		Side Drop Bale Chute	406.00
2010		Regular Bale Chute	In Base Price
2095		Less Bale Chute	-121.00
		KNOTTER	
1000		Twine Knotters	In Base Price
1010		Twine Baler With Multi-Luber	643.00

348 Series Baler

Continued

Code	Attachment Identifier	Description	List Price Suggested USD (\$)
1030		KNOTTERContinued Wire Baler With Multi-Luber	2,391.00
		POWER TAKE-OFF	
3000		Category 4 Category 4, Three-Joint Powershaft with 540 RPM PTO Sliding Collar Telescoping Hookup, Tongue, Equal Angle Hitch and Slip Clutch	In Base Price
3020		Category 5 Category 5, Three-Joint Powershaft with 540 RPM PTO Sliding Collar Telescoping Hookup, Tongue, Equal Angle Hitch, Slip Clutch and Brackets for Hydraulic Tongue Positioning.	866.00
		BALE EJECTION	
9003		Bale Ejector (Complete), Electric Distance and Tilt Controls (English Decals) U.S. and Canada Markets.	11,028.00
9004		Bale Ejector (Complete), Electric Distance and Hydraulic Tilt Controls Including Cylinder (English Decals) U.S. and Canada Markets.	10,437.00
9006		Bale Ejector (Complete), Electric Distance and Tilt Controls (No Text Decals) Export Markets Only.	11,028.00
9007		Bale Ejector (Complete), Electric Distance and Hydraulic Tilt Controls Including Cylinder (No Text Decals) Export Markets Only.	10,437.00
		DENSITY CONTROL	
9300		Side Hay Resistor	51.00
9400		Hydraulic Bale Tension	1,674.00
		WAGON HITCHES	
9000		Wagon Hitch, Center Telescoping with Bale Chute Extension	787.00
9001		Wagon Hitch, Remote Release	275.00
9005		Wagon Hitch, Center Telescoping with Support	629.00
		GAUGE WHEELS	
9200		Gauge wheel and support	165.00
		HYDRAULIC PICKUP LIFT	
9045		Hydraulic Pickup Lift	574.00
		HYDRAULICS	
9050		Hydraulic Tongue Positioning Cylinder	459.00
9500		Hydraulic Tongue Positioning Bracket	138.00

5-HAY & FORAGE- 2

LIGHTING

348 Series Baler

Code	Attachment Identifier	Description	List Price Suggested USD (\$)
9030		LIGHTINGContinued Auxiliary Lights - 12 Volt	327.00
		ALLIED SUPPLIER INFORMATION FOR TWINE CONTACT: AMBRACO P.O. Box 506 Hwy. 61 & 155 Dubuque, IA 52001 Telephone: (800) 225-8946 Fax: (563) 583-3531 FOR BALER'S CHOICE PRESERVATIVE AND PRESERVATIVE APPLICATOR: Harvest Tec, Inc. P.O. Box 63 Hudson WI 54016 Telephone: (715) 386-9100 or (800) 635-7468 Fax: (715) 386-9509 Refer to the Agricultural Sales Manual for Additional Information.	
		ATTACHMENTS FOR FIELD CONVERSION	
	BE32068	BALE EJECTION Bale Ejector (Complete), Electric Distance and Hydraulic Tilt Controls Including Cylinder (English Decals) U.S. and Canada Markets.	11,480.70
	BE32234	Bale Ejector (Complete), Electric Distance and Hydraulic Tilt Controls Including Cylinder (No Text Decals) Export Markets Only.	11,480.70
	BE32067	Bale Ejector (Complete), Electric Distance and Tilt Controls (English Decals) U.S. and Canada Markets.	12,130.80
	BE32233	Bale Ejector (Complete), Electric Distance and Tilt Controls (No Text Decals) Export Markets Only.	12,130.80
	BE21497	Bale Ejection Bale Chute, Regular	144.10
	BE21723	Bale Chute, Side Drop with Guide	636.90
	BE23854	Bale Ejector, Distance Controls with Hydraulic Cylinder Supports Included in BE32068 and Bale Ejector (Complete) Requires BE21036 and BE22060 if ordered separately.	783.20
	BE23853	Bale Ejector, Distance and Tilt Controls Included in BE32067 Bale Ejector (Complete) To adapt controls to tractor 3-Terminal Convenience Outlet, order AE50531 Harness, Convenience Outlet from Parts.	1,960.20
	BE21036	Bale Ejector, Hydraulic Cylinder for Tilt Control Included in BE32068 Bale Ejector (Complete)	80.30

348 Series Baler

Code	Attachment Identifier	Description	List Price Suggested USD (\$)
	BE22060	ATTACHMENTS FOR FIELD CONVERSIONContinued Bale Ejector, Hydraulic Cylinder for Tilt Control Included in BE32068 Bale Ejector (Complete)	446.60
	BE21023	Bale Ejector, Wheel Extension - Left Side Included in BE32067 or BE32068 Bale Ejector (Complete)	440.00
	BE32064	DENSITY CONTROL Hydraulic Bale Tension	1,841.40
	BE20120	Side Hay Resistor	56.10
	BE22172	GAUGE WHEELS Gauge wheel and support	181.50
	BE24263	HYDRAULIC PICKUP LIFT Hydraulic Pickup Lift	631.40
	BE22078	HYDRAULICS Hydraulic Tongue Positioning Bracket	151.80
	BE24273	Hydraulic Tongue Positioning Cylinder	504.90
	BE21895	Hitch and Drawbar Wagon Hitch Support Included in BE32067 or BE32068 Bale Ejector (Complete)	379.50
	BE22074	Wagon Hitch, Center Telescoping with Support	573.10
	BE21106	LIGHTING Auxiliary Lights - 12 Volt	359.70
	BE24261	Miscellaneous Safety chain for towed equipment, 9071.8474 kg (20,000 lb)	93.50
	BE32309	Pickup Feeding Enhancement Kit 328, 338, and 348 Square Balers	531.30
	BE21437	Twine System Multi-Luber	745.80
	BE22065	WAGON HITCHES Wagon Hitch, Center Telescoping with Bale Chute Extension	865.70
	BE22557	Wagon Hitch, Remote Release	302.50

348 Series Baler Continued

348 Series Baler Continued THIS PAGE INTENTIONALLY LEFT BLANK

348 Series Baler PR

Equipment for Base Machine

14 x 18 In. Bale 12 to 50 In. Long
Regular Bale Chute
74 In. Pickup with 156 Teeth
93 Strokes per Minute, 30 In. Strokes
Category 4, Three Joint Powershaft
with 540 RPM PTO Sliding Collar
Telescoping Hookup, Tongue, Equal
Angle Hitch and Slip Clutch
Support Bracket for Hydraulic Hose
and PTO Hookup
Pickup Compressor
Jack
Bale Counter

11L-14 In. 6 PR Rib Implement Tire on Left Hand Side 26-12.00-12 In. 4 PR High Flotation Tire on Right Hand Side Plungerhead Extensions (Serial Number 843101 and Above) Safety Chain

Code	Attachment Identifier	Description	List Price Suggested USD (\$)
		Select One Code From Each Required Category	
		BASE MACHINE	
		EX-WORKS Ottumwa, Iowa	·
6252E		348 Series Baler PR	29,413.00
		DESTINATION	
0202		North America United States	In Base Price
0184		Canada	No Added Cost
		OPERATOR'S MANUAL AND DECALS	
0409		English (U.S./ Canada ONLY)	In Base Price
0413		French (Canada ONLY) French operator manual and text free decals.	No Added Cost
		BALE CHUTES	
2000		Side Drop Bale Chute	406.00
2010		Regular Bale Chute	In Base Price
2095		Less Bale Chute	-121.00
		PACKAGE CONFIGURATIONS	
0850		Bale Chutes Twine Knotter System, Bale Chute, Cat. 4 Hookup or Cat. 5 Hookup. Twine Knotter System, Side Drop Bale Chute, Regular Bale Chute, or Less Bale Chute, Cat. 4 Hookup, or Cat. 5 Hookup (Codes 1000, 2000/2010/2095, 3000/3020) will automatically be added along with the associated incremental pricing for each.	In Base Price
0851		Twine Knotter System with Multi-Luber, Bale Chute, Cat. 4 Hookup or Cat. 5 Hookup	No Added Cost

348 Series Baler PR

Code	Attachment Identifier	Description	List Price Suggested USD (\$)
		PACKAGE CONFIGURATIONSContinued Twine Knotter System, Side Drop Bale Chute, Regular Bale Chute, or Less Bale Chute, Cat. 4 Hookup, or Cat. 5 Hookup (Codes 1010, 2000/2010/2095, 3000/3020) will automatically be added along with the associated incremental pricing for each.	
0852		Wire Knotter System with Multi-Luber, Bale Chute, Cat. 4 Hookup or Cat. 5 Hookup Wire Knotter System, Side Drop Bale Chute, Regular Bale Chute, or Less Bale Chute, Cat. 4 Hookup, or Cat. 5 Hookup (Codes 1030, 2000/2010/2095, 3000/3020) will automatically be added along with the associated incremental pricing for each.	No Added Cost
		KNOTTER	
1000		Twine Knotters	In Base Price
1010		Twine Baler With Multi-Luber	643.00
1030		Wire Baler With Multi-Luber	2,391.00
		POWER TAKE-OFF	
3000		Category 4 Category 4, Three-Joint Powershaft with 540 RPM PTO Sliding Collar Telescoping Hookup, Tongue, Equal Angle Hitch and Slip Clutch	In Base Price
3020		Category 5 Category 5, Three-Joint Powershaft with 540 RPM PTO Sliding Collar Telescoping Hookup, Tongue, Equal Angle Hitch, Slip Clutch and Brackets for Hydraulic Tongue Positioning.	866.00
		DENSITY CONTROL	
9300		Side Hay Resistor	51.00
		GAUGE WHEELS	
9200		Gauge wheel and support	165.00
		ATTACHMENTS FOR FIELD CONVERSION	
	BE20120	DENSITY CONTROL Side Hay Resistor	56.10
	BE22172	GAUGE WHEELS Gauge wheel and support	181.50

L331 Large Square Baler

Equipment for Base Machine

32in by 35in up to 118in Long Bale

MegaWide Pickup 88in (2.2m) Wide Pickup Eight Staggered Tooth Bars Side Flare Crop Guides Pickup Gauge Wheels, Right and Left Adjustable Roller Baffle Adjustable Height Control

Automatic Cam Clutch Alert

Heavy Duty, High Capacity Rotor Heavy Duty Plunger at 45 Strokes Per Minute Heavy Duty Fly Wheel

Constant Velocity 1000 RPM PTO Tractor Hookup 1-3/8in 1000 RPM PTO Driveline Shear Bolt Protected

Double Tie Knotter System
Gear and Shaft Driven
Knotter Cleaning Fans
Mechanical Knotter Trip
Cat 3, 38.1mm (1.5in) Hitch Bushing - Installed
Cat 4, 50.8mm (2.0in) Hitch Bushing
Single Axle Without Brakes
Two Single 600/50 - 22.5 Tires
Adjustable Hydraulic Density
Automatic Hydraulic Bale Chamber
3 Cylinders

Hydraulic Folding Roller Chute Bale Drop Sensor

Functional Styling
Single Row Twine Boxes
Twine Boxes Hold up to 30 Twine Balls
9 Degrees of Twine Box Movement
Gull Wing Composite Doors

Hydraulic Jack Flashing Warning Lights with Turning Signals 30,000 Lb. (133 kN) Safety Chain Hydraulic Pickup Lift Factory Installed Automatic Greasing System

Less ISOBUS Display, Display can be Ordered (Less Mounting Brackets)
Display Functions:
Knotter Flags
Driving Directions
Warning Codes and Alerts
Display Bale/Flake Size
Out of Twine Alert
Low Voltage Indicator
Display Error Codes

Since baler is equipped with hydraulic pickup, the tractor must be equipped with at least one ${\tt SCV}.$

Code	Attachment Identifier	Description	List Price Suggested USD (\$)
		Select One Code From Each Required Category	
		BASE MACHINE	
		EX-WORKS Ottumwa, IA	
3315E		L331 Large Square Baler	144,807.00
		DESTINATION	
0202		North America United States	In Base Price
0184		Canada	No Added Cost
		OPERATOR'S MANUAL AND DECALS	
0409		English	In Base Price
0413		French (Canada ONLY) French operator manual and text free decals.	No Added Cost
0437		Spanish operator manual and text free decals.	No Added Cost

Code	Attachment Identifier	Description	List Price Suggested USD (\$)
		OPERATOR'S MANUAL AND DECALS Continued	
0443		English/Spanish (U.S. ONLY) English and Spanish operator manual and bilingual decals.	No Added Cost
0448		English No Text English operator manual and text free decals.	No Added Cost
		POWER TAKE-OFF (PTO) DRIVELINE	
3551		1-3/8 in. 1000 RPM PTO	In Base Price
3553		1-3/4 in. 1000 RPM PTO	No Added Cost
		GEARBOX	
3570		Main Drive Gearbox w/ Shear Bolt Protection	-1,242.00
3571		Main Drive Gearbox w/ Flywheel Cam Clutch Protection	In Base Price
		PICKUP	
1250		2.2m MegaWide Pickup with Fixed Gauge Wheels	In Base Price
1251		2.2m Premium MegaWide Pickup with Fixed Guage Wheels	4,685.00
1253		2.2m MegaWide Pickup with Pivoting Gauge Wheels	380.00
1254		2.2m Premium MegaWide Pickup with Pivoting Guage Wheels	5,066.00
		ROTOR	
1700		2.2m Standard Rotor	In Base Price
1701		2.2m Precutter Rotor 13 knife precutter with spring overload protection.	19,043.00
		AXLES	
7001		Tandem Axle with Hydraulic Brakes	6,711.00
7002		Tandem Axle without Brakes	3,062.00
7021		Single Axle without Brakes	In Base Price
		WHEELS AND TIRES	
3020		4 - Tandem Axle Tires 500/55 - 20	861.00
3021		4 - Tandem Axle Tires 550/45 - 22.5	2,205.00
3030		2 - Single Axle Tires 600/50 - 22.5	In Base Price
3031		2 - Single Axle Tires 710/40R - 22.5 (Radial)	966.00
		TYING SYSTEM	

Code	Attachment Identifier	Description	List Price Suggested USD (\$)
1310		TYING SYSTEMContinued Mechanical Knotter Trip	In Base Price
1311		Electronic Knotter Trip	1,172.00
		DISPLAYS	
1820		Less GreenStar Display	In Base Price
1825		GreenStar 3 2630 Display Does not include display harness (BE32277). Display shipped separately.	5,895.00
1826		4240 Universal Display Does not include display harness (BE32277). Display shipped separately.	2,495.00
		MOISTURE SENSOR	
1280		Less Moisture Sensor	In Base Price
1281		Moisture Sensor	2,490.00
		WEIGHING SYSTEM	
1275		Less Weighing System	In Base Price
1276		Weighing System	3,656.00
		BALE CHUTES	
1600		Less Roller Chute For balers that will utilize a bale accumulator.	-2,608.00
1602		Bale Roller Chute Bale drop sensor is included with this option.	In Base Price
		PRESERVATIVE APPLICATOR	
1720		Less Preservative Applicator	In Base Price
1721		Preservative Applicator	10,841.00
		BALERASSIST	
8804		BalerAssist Drivetrain System	5,129.00
0444		KNIFE SLOT FILLERS	004.00
8111		Precutter Knife Filler Plates 3x3 - 13 Filler Plates	324.00
		KNIVES	
9113		Precutter Knives 3x3 - 13 knives	346.00

Code	Attachment Identifier	Description	List Price Suggested USD (\$)
9740		GATHERING WHEELS Converging Wheels Only available with the 2.2m MegaWide pickup.	1,933.00
9748		BRACKETS ISOBUS Display Mounting Bracket For 30, 40, 50, 55, 60, or 70 Series Tractors.	107.00
9749		ISOBUS Display Mounting Bracket For 6000, 7000, and 8000 Series Tractors.	103.00
9750		HARNESSES Auxiliary ISOBUS Harness For 30, 40, 50, 55, 60, or 70 Series Tractors or competitive tractor models without a current ISOBUS wiring harness installed. Requires a 3 terminal convenience outlet. Includes battery (AFH205692) harness and cab harness (AF205697). Due to restricted functionality, harness is recommended for baler use ONLY.	629.00
8805		YIELD MAPPING Bale Mobile For MY18 and newer machines equipped with Moisture and Mass Flow Sensors only. BaleMobile is used for yield mapping and will require an iPad for operation.	2,429.00
8005		PRE-COMPRESSION CHAMBER SILAGE KITS Precompression Chamber High Moisture Kit	627.00
9650		HITCHES Cat 3 40.0mm (1.7-in.) Hitch Bushing	78.00
9004		GREASING Auto Lube System Fast Fill Kit	139.00
9780		LIGHTING LED Field Light Kit Two Rearward Facing Lamps.	595.00
9660		WEAR PARTS BOX Wear Parts Box ALLIED SUPPLIER INFORMATION	2,386.00
		FOR BALER'S CHOICE PRESERVATIVE and PRESERVATIVE APPLICATION CONTACT: Harvest Tec, Inc. P.O. Box 63 Hudson, WI 54016 Telephone: (715) 386-9100 Fax: (715) 386-9509	

Code	Attachment Identifier	Description	List Price Suggested USD (\$)
		ALLIED SUPPLIER INFORMATIONContinued FOR LARGE SQUARE BALER ACCUMULATOR CONTACT: Website: www.PhiBerCanada.com PhiBer Manufacturing Inc. 108 New Hope Dr. Crystal City, MB, R0K 0N0 Canada Email: sales@phibercanada.com Phone: (866)264-8030	
		Refer to the Agricultural Sales Manual for Additional Information	
		ATTACHMENTS FOR FIELD CONVERSION Attachments ordered from this section are field installed. These Attachments are in addition to factory installed options.	
	BE32275	Baler Isobus Compatibility ISOBUS Display Mounting Bracket For 30, 40, 50, 55, 60, or 70 Series Tractors.	See Parts
	BE32276	ISOBUS Display Mounting Bracket For 6000, 7000, and 8000 Series Tractors.	See Parts
	BE32277	Tractor battery wiring harness for Non Isobus tractor For 30, 40, 50, 55, 60, or 70 Series Tractors or competitive tractor models without a current ISOBUS wiring harness installed. Requires a 3 terminal convenience outlet. Includes battery (AFH205692) harness and cab harness (AF205697). Due to restricted functionality, harness is recommended for baler use ONLY. For 30, 40, 50, 55, 60, or 70 Series Tractors or competitive tractor models without a current ISOBUS wiring harness installed. Requires a 3 terminal convenience outlet. Includes battery (AFH205692) harness and cab harness (AF205697). Due to restricted functionality, harness is recommended for Premium Round Baler use ONLY.	660.00
	BE23622	Drawbar Rubber Drawbar Shield 6" or "7" Series models.	60.50
	TY15133	Fire Extinguisher Fire Extinguisher Mounting Bracket Required for TY15132, TY15815, TY24793 or TY25183. Also order (4) 37M7058 Self-Tapping Screws from Parts. Required for TY25183. Also order four (4) 37M7058 Self-Tapping Screws from Parts. Required to mount TY25183 Fire Extinguisher. Also order (4) 37M7058 Self-Tapping Screws from Parts.	64.16
	TY25183	Fire Extinguisher, Water Type (United States and Canada) Requires TY15133, Mounting Bracket. Requires TY15133 Mounting Bracket and (4) 37M7058 Self-Tapping Screws from Parts. Requires AFH207443 Mounting Bracket and 03M7184, (5) 14M7298, (4) 19M7407, and (4) 24M7024 to mount bracket.	167.86

Code	Attachment Identifier	Description	List Price Suggested USD (\$)
		ATTACHMENTS FOR FIELD CONVERSIONContinued	
	RE17282	Harnesses 7-terminal electrical outlet socket For 4000, 2010, 2510, 3010, 4010, 5010, 1020, 1520, 2020, 2520, 3020, 4020, 4320, 4520, 5020, 7020, 7520, 830, 1530, 2030, 2630, 4030, 4230, 4430, 4630, 6030, 8430, 8630, 2040, 2240, 2440, 2640, 2840, 2940, 4240, 4440, 4640, 4840, 8440, 8640, 2150, 2350, 2550, 2950, 3150, 2155, 2355, 2355N, 2555, 2955, 3055, 3155, 3255. For tractor with no rear electrical outlet for implements.	97.90
	BE32569	Lighting LED field light kit Two Rearward Facing Lamps.	619.30
	BE32553	Miscellaneous Auto lube system fast fill kit Fast Fill For BekaMax Lube System.	145.20
	BE32634	Cat 3 38.1mm (1.5-in.) Hitch Bushing Baler comes equiped with a Cat 4 50.8mm (2.0-in) Hitch. This bundle contains just the bushing that can be swapped out with the pre-assembled bushing.	See Parts
	BE32635	Cat 3 40.0mm (1.7-in.) Hitch Bushing Baler comes equiped with a Cat 4 50.8mm (2.0-in) Hitch. This bundle contains just the bushing that can be swapped out with the pre-assembled bushing.	See Parts
	BE32582	Safety chain for towed equipment,13607.771 kg (30,000 lb.)	79.20
	BE32723	Pre-compression Chamber Silage Kits Pre-Compression Chamber Silage Kit - L331	454.30

L341 Large Square Baler

Equipment for Base Machine

35in by 46.5in up to 118in Long Bale

MegaWide Pickup 88in (2.2m) Wide Pickup Eight Staggered Tooth Bars Side Flare Crop Guides Pickup Gauge Wheels, Right and Left Adjustable Roller Baffle Adjustable Height Control

Automatic Cutout Clutch Alert

Heavy Duty, High Capacity Rotor Heavy Duty Plunger at 45 Strokes Per Minute Heavy Duty Fly Wheel and Clutch

Constant Velocity 1000 RPM PTO Tractor Hookup 1-3/8in 1000 RPM PTO Driveline Cam Clutch Protected

Double Tie Knotter System
Gear and Shaft Driven
Knotter Cleaning Fans
Mechanical Knotter Trip
Cat 3, 38.1mm (1.5in) Hitch Bushing - Installed
Cat 4, 50.8mm (2.0-in) Hitch
Adjustable Hydraulic Density
Automatic Hydraulic Bale Chamber
4 Cylinders

Hydraulic Folding Roller Chute Bale Drop Sensor

Functional Styling Single Row Twine Boxes Twine Boxes Hold up to 30 Balls of Twine 9 Degrees of Twine Box Movement Gull Wing Composite Doors

Hydraulic Jack
Hydraulic Roller Chute Lock
Flashing Warning Lights with Turning Signals
10,000 Lb. (45 kN) Safety Chain
Hydraulic Pickup Lift
Factory Installed Automatic Greasing System

Less ISOBUS Display, Display can be Ordered (Less Mounting Brackets)
Display Functions:
Knotter Flags
Driving Directions
Warning Codes and Alerts
Display Bale/Flake Size
Out of Twine Alert
Low Voltage Indicator
Display Error Codes

Since baler is equipped with hydraulic pickup, the tractor must be equipped with at least one ${\tt SCV}.$

	Attachment		List Price Suggested
Code	Identifier	Description	USD (\$)
		Select One Code From Each Required Category	7
			_
		BASE MACHINE	
		EX-WORKS Ottumwa, IA	_
3415E		L341 Large Square Baler	175,147.00
		DESTINATION	
		North America	
0202		United States	In Base Price
0184		Canada	No Added Cost
		OPERATOR'S MANUAL AND DECALS	
0409		English	In Base Price
0413		French (Canada ONLY) French operator manual and text free decals.	No Added Cost
0437		Spanish Spanish operator manual and text free decals.	No Added Cost

Code	Attachment Identifier	Description	List Price Suggested USD (\$)
0443		OPERATOR'S MANUAL AND DECALSContinued English/Spanish (U.S. ONLY) English and Spanish operator manual and bilingual decals.	No Added Cost
0448		English No Text English operator manual and text free decals.	No Added Cost
		POWER TAKE-OFF (PTO) DRIVELINE	
3551		1-3/8 in. 1000 RPM PTO	In Base Price
3553		1-3/4 in. 1000 RPM PTO	No Added Cost
		PICKUP	
1250		2.2m MegaWide Pickup with Fixed Gauge Wheels	In Base Price
1251		2.2m Premium MegaWide Pickup with Fixed Guage Wheels	4,685.00
1252		2.5m Premium MegaWide Pickup with Pivoting Gauge Wheels	6,592.00
1253		2.2m MegaWide Pickup with Pivoting Gauge Wheels	380.00
1254		2.2m Premium MegaWide Pickup with Pivoting Guage Wheels	5,066.00
		ROTOR	
1700		2.2m Standard Rotor	In Base Price
1701		2.2m Precutter Rotor 21 knife precutter with spring overload protection.	24,170.00
1706		2.5m Standard Rotor	No Added Cost
1707		2.5m Precutter Rotor 21 knife precutter with spring overload protection.	24,170.00
		AXLES	
7001		Tandem Axle with Hydraulic Brakes	6,711.00
7002		Tandem Axle without Brakes	3,062.00
7021		Single Axle without Brakes	In Base Price
		WHEELS AND TIRES	
3020		4 - Tandem Axle Tires 500/55 - 20	861.00
3021		4 - Tandem Axle Tires 550/45 - 22.5	2,205.00
3030		2 - Single Axle Tires 600/50 - 22.5	In Base Price
3031		2 - Single Axle Tires 710/40R - 22.5 (Radial)	966.00
		TYING SYSTEM	

Code	Attachment Identifier	Description	List Price Suggested USD (\$)
1310		TYING SYSTEMContinued Mechanical Knotter Trip	In Base Price
1311		Electronic Knotter Trip	1,172.00
		DISPLAYS	
1820		Less GreenStar Display	In Base Price
1825		GreenStar 3 2630 Display Does not include display harness (BE32277). Display shipped separately.	5,895.00
1826		4240 Universal Display Does not include display harness (BE32277). Display shipped separately.	2,495.00
		MOISTURE SENSOR	
1280		Less Moisture Sensor	In Base Price
1281		Moisture Sensor	2,490.00
		WEIGHING SYSTEM	
1275		Less Weighing System	In Base Price
1276		Weighing System	3,656.00
		BALE CHUTES	
1600		Less Roller Chute For balers that will utilize a bale accumulator.	-2,608.00
1602		Bale Roller Chute Bale drop sensor is included with this option.	In Base Price
		PRESERVATIVE APPLICATOR	
1720		Less Preservative Applicator	In Base Price
1721		Preservative Applicator	10,841.00
		BALERASSIST	
8804		BalerAssist Drivetrain System	5,129.00
		KNIFE SLOT FILLERS	
8111		Precutter Knife Filler Plates 3x4 - 21 Filler Plates	524.00
		KNIVES	
9113		Precutter Knives 3x4 - 21 knives	560.00

Code	Attachment Identifier	Description	List Price Suggested USD (\$)
9740		GATHERING WHEELS Converging Wheels Only available with the 2.2m MegaWide pickup.	1,933.00
9748		BRACKETS ISOBUS Display Mounting Bracket For 30, 40, 50, 55, 60, or 70 Series Tractors.	107.00
9749		ISOBUS Display Mounting Bracket For 6000, 7000, and 8000 Series Tractors.	103.00
9750		HARNESSES Auxiliary ISOBUS Harness For 30, 40, 50, 55, 60, or 70 Series Tractors or competitive tractor models without a current ISOBUS wiring harness installed. Requires a 3 terminal convenience outlet. Includes battery (AFH205692) harness and cab harness (AF205697). Due to restricted functionality, harness is recommended for baler use ONLY.	629.00
8805		YIELD MAPPING Bale Mobile For MY18 and newer machines equipped with Moisture and Mass Flow Sensors only. BaleMobile is used for yield mapping and will require an iPad for operation.	2,429.00
8005		PRE-COMPRESSION CHAMBER SILAGE KITS Precompression Chamber High Moisture Kit	627.00
9650		HITCHES Cat 3 40.0mm (1.7-in.) Hitch Bushing	78.00
9004		GREASING Auto Lube System Fast Fill Kit	139.00
9780		LIGHTING LED Field Light Kit Two Rearward Facing Lamps.	595.00
9660		WEAR PARTS BOX Wear Parts Box ALLIED SUPPLIER INFORMATION	2,386.00
		FOR BALER'S CHOICE PRESERVATIVE and PRESERVATIVE APPLICATION CONTACT: Harvest Tec, Inc. P.O. Box 63 Hudson, WI 54016 Telephone: (715) 386-9100 Fax: (715) 386-9509	

Code	Attachment Identifier	Description	List Price Suggested USD (\$)
		ALLIED SUPPLIER INFORMATIONContinued FOR LARGE SQUARE BALER ACCUMULATOR CONTACT: Website: www.PhiBerCanada.com PhiBer Manufacturing Inc. 108 New Hope Dr. Crystal City, MB, R0K 0N0 Canada Email: sales@phibercanada.com Phone: (866)264-8030	
		Refer to the Agricultural Sales Manual for Additional Information	
		ATTACHMENTS FOR FIELD CONVERSION Attachments ordered from this section are field installed. These Attachments are in addition to factory installed options.	
	BE32275	Baler Isobus Compatibility ISOBUS Display Mounting Bracket For 30, 40, 50, 55, 60, or 70 Series Tractors.	See Parts
	BE32276 ISOBUS Display Mounting Bracket For 6000, 7000, and 8000 Series Tractors.		See Parts
	BE32277	Tractor battery wiring harness for Non Isobus tractor For 30, 40, 50, 55, 60, or 70 Series Tractors or competitive tractor models without a current ISOBUS wiring harness installed. Requires a 3 terminal convenience outlet. Includes battery (AFH205692) harness and cab harness (AF205697). Due to restricted functionality, harness is recommended for baler use ONLY. For 30, 40, 50, 55, 60, or 70 Series Tractors or competitive tractor models without a current ISOBUS wiring harness installed. Requires a 3 terminal convenience outlet. Includes battery (AFH205692) harness and cab harness (AF205697). Due to restricted functionality, harness is recommended for Premium Round Baler use ONLY.	660.00
	BE23622	Drawbar Rubber Drawbar Shield 6" or "7" Series models.	60.50
	TY15133	Fire Extinguisher Fire Extinguisher Mounting Bracket Required for TY15132, TY15815, TY24793 or TY25183. Also order (4) 37M7058 Self-Tapping Screws from Parts. Required for TY25183. Also order four (4) 37M7058 Self-Tapping Screws from Parts. Required to mount TY25183 Fire Extinguisher. Also order (4) 37M7058 Self-Tapping Screws from Parts.	64.16
	TY25183	Fire Extinguisher, Water Type (United States and Canada) Requires TY15133, Mounting Bracket. Requires TY15133 Mounting Bracket and (4) 37M7058 Self-Tapping Screws from Parts. Requires AFH207443 Mounting Bracket and 03M7184, (5) 14M7298, (4) 19M7407, and (4) 24M7024 to mount bracket.	167.86

Code	Attachment Identifier	Description	List Price Suggested USD (\$)
	RE17282	ATTACHMENTS FOR FIELD CONVERSIONContinued Harnesses 7-terminal electrical outlet socket For 4000, 2010, 2510, 3010, 4010, 5010, 1020, 1520, 2020, 2520, 3020, 4020, 4320, 4520, 5020, 7020, 7520, 830, 1530, 2030, 2630, 4030, 4230, 4430, 4630, 6030, 8430, 8630, 2040, 2240, 2440, 2640, 2840, 2940, 4240, 4440, 4640, 4840, 8440, 8640, 2150, 2350, 2550, 2950, 3150, 2155, 2355, 2355N, 2555, 2955, 3055, 3155, 3255. For tractor with no rear electrical outlet for implements.	97.90
	BE32569	Lighting LED field light kit Two Rearward Facing Lamps.	619.30
	BE32553	Miscellaneous Auto lube system fast fill kit Fast Fill For BekaMax Lube System.	145.20
	BE32634	Cat 3 38.1mm (1.5-in.) Hitch Bushing Baler comes equiped with a Cat 4 50.8mm (2.0-in) Hitch. This bundle contains just the bushing that can be swapped out with the pre-assembled bushing.	See Parts
	BE32635	Cat 3 40.0mm (1.7-in.) Hitch Bushing Baler comes equiped with a Cat 4 50.8mm (2.0-in) Hitch. This bundle contains just the bushing that can be swapped out with the pre-assembled bushing.	See Parts
	BE32582	Safety chain for towed equipment,13607.771 kg (30,000 lb.)	79.20

F310R Front Mower Conditioner - Steel Impeller Conditioning

Equipment for Base Machine

Cutterbar

Oil Immersed Gear Driven Cutting Bed with 3.1 m (10 $\,$

ft 2 in) Cutting Width

8 Oval Shaped Low Profile Discs with 2986 rpm Speed Two Quick Change Knives on each Disc

Cutting Height 30 - 80 mm (1.2 - 3.2 in)

Conditioner

2.64 m (8 ft 8 in) Wide Rotor with 54 Free Swinging Steel Fingers, 540 mm (21 ft 3 in) diameter Belt Driven with Two Speeds - 780 rpm (factory setting) or 1000 rpm

Adjustable (2 x 6 Positions) Conditioning Hood

Windrow

Swath Width 1.2 - 2 m (4 ft to 6 ft 7 in)

Drive

1-3/8 in (34.9 mm) 21-Spline Driveline 1-3/4 in (44.5 mm) 20-Spline Yoke Available Through

Parts

1000 rpm with Friction Slip Clutch

Clockwise PTO Input (factory setting), Convertible

to Counter Clockwise

Chassis

A-Frame Mounting System

A-Frame Adapter (Category 2)

Adjustable Hydro Pneumatic Suspension System Lift Cylinder works with Tractor Hydraulics to

Maximize Ground Clearance

Breakaway System to Protect Cutting Bed & Allow Continual Work

Transport Lock Standard

Maximum Transport Width 3.1 m (10 ft 2 in) Weight 1270 kg (2800 lb)

Miscellaneous

Operators Manual

Toolbox

Recommended Tractor Specifications PTO Power 100 HP (75 kW)

Front hitch with downstop chain supports or return

to position hitch

One Single Acting Front SCV (independent of front

hitch)

Auxilliary Driving Lights / Loader Light Kit

			List Price
	Attachment		Suggested
Code	Identifier	Description	USD (\$)

Select One Code From Each Required Category

BASE MACHINE

EX-WORKS Ottumwa, Iowa

0741XF F310R Front Mower Conditioner - Steel Impeller Conditioning

Note: A-frame hitch Adapter not required. Recommend tractor be equipped with Auxiliary Driving/Loader Light Kit. Front-mounted mower-conditioner must be operated by an SCV with float position that is independent of front lift cylinders. Mower is equipped with Fast-Fit Quick Change Knives. (Fast-Fit Tool included with Front Mower unit only) See parts if additional

tools required.

Note: Steel impeller conditioning only.

31.225.00

OPERATOR'S MANUAL AND DECALS

French Operator's Manual and Decals (Front F310R and F350R) 9200

No Added Cost

9300 Spanish Operator's Manual and Decals (Front F310R and F350R)

No Added Cost

F310R Front Mower Conditioner - Steel Impeller Conditioning Continued THIS PAGE INTENTIONALLY LEFT BLANK

F350R Front Mower Conditioner - Steel Impeller Conditioning

Equipment for Base Machine

Cutterbar

Oil Immersed Gear Driven Cutting Bed with 3.5 m (11 $\,$

ft 6 in) Cutting Width

8 Oval Shaped Low Profile Discs with 2986 rpm Speed Two Quick Change Knives on each Disc

Cutting Height 30 - 80 mm (1.2 - 3.2 in)

Conditioner

2.64 m (8 ft 8 in) Wide Rotor with 54 Free Swinging Steel Fingers, 540 mm (21 ft 3 in) diameter Belt Driven with Two Speeds - 780 rpm (factory setting) or 1000 rpm

Adjustable (2 x 6 Positions) Conditioning Hood

Windrow

Swath Width 1.2 - 2 m (4 ft to 6 ft 7 in)

Drive

1-3/8 in (34.9 mm) 21-Spline Driveline 1-3/4 in (44.5 mm) 20-Spline Yoke Available Through

Parts

1000 rpm with Friction Slip Clutch

Clockwise PTO Input (factory setting), Convertible

to Counter Clockwise

Chassis

A-Frame Mounting System

A-Frame Adapter (Category 2)

Adjustable Hydro Pneumatic Suspension System Lift Cylinder works with Tractor Hydraulics to

Maximize Ground Clearance

Breakaway System to Protect Cutting Bed & Allow Continual Work

Transport Lock Standard

Maximum Transport Width 3.5 m (11 ft 6 in) Weight 1330 kg (2932 lb)

Miscellaneous Operators Manual

Toolbox

Recommended Tractor Specifications PTO Power 100 HP (75 kW)

Front hitch with downstop chain supports or return

to position hitch

One Single Acting Front SCV (independent of front

hitch)

Auxilliary Driving Lights / Loader Light Kit

			List Price
	Attachment		Suggested
Code	Identifier	Description	USD (\$)

Select One Code From Each Required Category

BASE MACHINE

EX-WORKS Ottumwa, Iowa

0751XF F350R Front Mower Conditioner - Steel Impeller Conditioning

Note: A-frame hitch Adapter not required. Recommend tractor be equipped with Auxiliary Driving/Loader Light Kit. Front-mounted mower-conditioner must be operated by an SCV with float position that is independent of front lift cylinders. Mower is equipped with Fast-Fit Quick Change Knives. (Fast-Fit Tool included with Front Mower unit only) See parts if additional

tools required.

Note: Steel impeller conditioning

33,736.00

OPERATOR'S MANUAL AND DECALS

French Operator's Manual and Decals (Front F310R and F350R) 9200

No Added Cost

9300 Spanish Operator's Manual and Decals (Front F310R and F350R)

No Added Cost

F350R Front Mower Conditioner - Steel Impeller Conditioning Continued THIS PAGE INTENTIONALLY LEFT BLANK

F350R Front Mower Conditioner - Square Flex Rolls

Equipment for Base Machine

Cutterbar

Oil Immersed Gear Driven Cutting Bed with 3.5 m (11 $\,$

ft 6 in) Cutting Width

8 Oval Shaped Low Profile Discs with 2986 rpm Speed Two Quick Change Knives on each Disc

Cutting Height 30 - 80 mm (1.2 - 3.2 in)

Conditioner

Square Flex rubber rolls

Belt Driven with Two Speeds - 780 rpm (factory

setting) or 1000 rpm

Adjustable (2 x 6 Positions) Conditioning Hood

Windrow

Swath Width 1.2 - 2 m (4 ft to 6 ft 7 in)

Drive

1-3/8 in (34.9 mm) 21-Spline Driveline

1-3/4 in (44.5 mm) 20-Spline Yoke Available Through

Parts

1000 rpm with Friction Slip Clutch Clockwise PTO Input (factory setting), Convertible

to Counter Clockwise

Chassis

0752XF

Category 2 hitch

Adjustable Hydro Pneumatic Suspension System Lift Cylinder works with Tractor Hydraulics to Maximize Ground Clearance

Breakaway System to Protect Cutting Bed & Allow

Continual Work

Transport Lock Standard

Maximum Transport Width 3.45 m (11 ft 4 in)

Weight 1330 kg (2932 lb)

Miscellaneous

Operators Manual

Toolbox

Recommended Tractor Specifications

PTO Power 115 HP (75 kW)

Front hitch with downstop chain supports or return

to position hitch

One Single Acting Front SCV (independent of front

35.157.00

hitch) Auxilliary Driving Lights / Loader Light Kit

List Price Attachment Suggested Identifier Description USD (\$) Code

Select One Code From Each Required Category

BASE MACHINE

EX-WORKS Ottumwa, Iowa

F350R Front Mower Conditioner - Square Flex Rolls Note: A-frame hitch Adapter not required. Recommend tractor be equipped with Auxiliary

Driving/Loader Light Kit. Front-mounted mower-conditioner must be operated by an SCV with float position that is independent of front lift cylinders. Mower is equipped with Fast-Fit Quick Change Knives. (Fast-Fit Tool included with Front Mower unit only) See parts if additional

Note: Equipped with Square Flex rubber roll conditioning system

OPERATOR'S MANUAL AND DECALS

9200 French Operator's Manual and Decals (Front F310R and F350R) No Added Cost

9300 Spanish Operator's Manual and Decals (Front F310R and F350R) No Added Cost

F350R Front Mower Conditioner - Square Flex Rolls Continued THIS PAGE INTENTIONALLY LEFT BLANK

R870R Twin Rear Mower Conditioner - Steel Impeller Conditioning

Equipment for Base Machine

Cutterbar

2 Oil Immersed Gear Driven Cutting Beds Providing 8.7~m (28 ft 8 in) Cutting Width

(Includes Front Moco)

 2×7 Oval Shaped Low Profile Discs with 2986 rpm Speed

Two Quick Change Knives on each Disc Cutting Height 30 - 80 mm (1.2 - 3.2 in)

Conditioner

 $2 \times 2.64 \text{ m}$ (8 ft 8 in) Wide Rotor with 54 Free Swinging Steel Fingers, 540 mm (21 ft 3 in) diameter

Belt Driven with Two Speeds - 780 rpm (factory

setting) or 1000 rpm Adjustable (2 x 6 Positions) Conditioning Hood

Windrow

2x Adjustable Swath Width 1.2 to 2.5 m (4 ft to 8 ft 2 in)

Drive

1-3/4 in (44.5 mm) 20-Spline Driveline 1000 rpm with Overrunning and Slip Clutch Protection

Chassis

Adjustable Hydro Pneumatic Suspension System with

Independent Settings for each Unit Independent Breakaway System

Machine Offset Controlled From Cab: 270 mm (10.6 in) Left or Right

Machine Overlap Between Front and Rear Cutting

Platforms 0.3-0.5 cm (1-1.6 ft)
Maximum Transport Width 2.95 m (9 ft 8 in)
Maximum Transport Height 4 m (13 ft 1 in)

Weight 3025 kg (6669 lb)

Miscellaneous

Operators Manual Operators Manual Container

Transport Lights

Toolbox

Recommended Tractor Specifications PTO Power 210 HP (155 kW) - Includes Front Moco Category 3, 3-Point Hitch (3 And 4N Quick Hitch Compatible)

Electrical Outlets (7 Pin Connector for lights/3 Pin Connector for Control Box)

Two Double Acting SCV s

Front Moco is Required

			List Price
	Attachment		Suggested
Code	Identifier	Description	USD (\$)

Select One Code From Each Required Category

BASE MACHINE

EX-WORKS Ottumwa, Iowa

0761XF R870R Twin Rear Mower Conditioner - Steel Impeller Conditioning

Note: Compatible with F310R- 3.1m Front Mower Conditioner Only. Includes wide spread windrow feature. Mower is equipped with Fast-Fit Quick Change Knives. (Fast-Fit Tool

included with Front Mower unit only) See parts if additional tools required.

Note: Steel impeller conditioning only.

OPERATOR'S MANUAL AND DECALS

French Operator's Manual and Decals (Rear- R870R, R910R, R950R) 9013 No Added Cost

9037 Spanish Operator's Manual and Decals (Rear-R870R, R910R, R950R)

No Added Cost

76.472.00

	331 II 2 2 1 II 1 2 3 II II 2 1 II 1 1 1 1 1 1 1 1 1 1 1 1 1
R87	70R Twin Rear Mower Conditioner - Steel Impeller Conditioning Continued
	THIS PAGE INTENTIONALLY LEFT BLANK

R950R Twin Rear Mower Conditioner - Steel Impeller Conditioner

Equipment for Base Machine

Cutterbar

2 Oil Immersed Gear Driven Cutting Beds Providing 9.5~m (31 ft 2 in) Cutting Width

(Includes Front Moco)

 2×8 Oval Shaped Low Profile Discs with 2986 rpm Speed

Two Quick Change Knives on each Disc Cutting Height 30 - 80 mm (1.2 - 3.2 in)

Conditioner

 $2 \times 2.64 \text{ m}$ (8 ft 8 in) Wide Rotor with 54 Free Swinging Steel Fingers, 540 mm (21 ft 3 in)

diameter

Belt Driven with Two Speeds - 780 rpm (factory

setting) or 1000 rpm Adjustable (2 x 6 Positions) Conditioning Hood

Windrow

2x Adjustable Swath Width 1.2 to 2.5 m (4 ft to 8 ft 2 in)

Drive

1-3/4 in (44.5 mm) 20-Spline Driveline 1000 rpm with Overrunning and Slip Clutch

Protection

Chassis

Adjustable Hydro Pneumatic Suspension System with

Independent Settings for each Unit Independent Breakaway System

Machine Offset Controlled From Cab: 270 mm (10.6 in) Left or Right

Machine Overlap Between Front and Rear Cutting

Platforms 0.3-0.5 cm (1-1.6 ft)
Maximum Transport Width 2.95 m (9 ft 8 in)
Maximum Transport Height 4 m (13 ft 1 in)

Weight 3175 kg (7000 lb)

Miscellaneous

Operators Manual

Operators Manual Container

Transport Lights

Toolbox

Recommended Tractor Specifications PTO Power 230 HP (170 kW) - Includes Front Moco Category 3, 3-Point Hitch (3 And 4N Quick Hitch Compatible)

Electrical Outlets (7 Pin Connector for lights/3 Pin Connector for Control Box)

Two Double Acting SCV s

Front Moco is Required

			List Price
	Attachment		Suggested
Code	Identifier	Description	USD (\$)

Select One Code From Each Required Category

BASE MACHINE

EX-WORKS Ottumwa, Iowa

0771XF R950R Twin Rear Mower Conditioner - Steel Impeller Conditioner

Note: Compatible with F310R- 3.1m Front Mower Conditioner Only. Includes wide spread windrow feature. Mower is equipped with Fast-Fit Quick Change Knives. (Fast-Fit Tool

included with Front Mower unit only) See parts if additional tools required.

Note: Steel impeller conditioning only.

OPERATOR'S MANUAL AND DECALS

French Operator's Manual and Decals (Rear- R870R, R910R, R950R) 9013 No Added Cost

9037 Spanish Operator's Manual and Decals (Rear-R870R, R910R, R950R) No Added Cost

79.147.00

R950R Twin Rear Me	ower Conditioner - S Continued	teel Impeller Conditioner	
THIS PA	GE INTENTIONALLY	LEFT BLANK	

R990R Twin Rear Mower Conditioner - Steel Impeller Conditioning

Equipment for Base Machine

Cutterbar

2 Oil Immersed Gear Driven Cutting Beds Providing 9.9~m (32 ft 6 in) Cutting Width

(Includes Front Moco)

 2×8 Oval Shaped Low Profile Discs with 2986 rpm Speed

Two Quick Change Knives on each Disc Cutting Height 30 - 80 mm (1.2 - 3.2 in)

Conditioner

 $2 \times 2.64 \text{ m}$ (8 ft 8 in) Wide Rotor with 54 Free Swinging Steel Fingers, 540 mm (21 ft 3 in) diameter

Belt Driven with Two Speeds - 780 rpm (factory

setting) or 1000 rpm Adjustable (2 x 6 Positions) Conditioning Hood

Windrow

2x Adjustable Swath Width 1.2 to 2.5 m (4 ft to 8 ft 2 in)

Drive

1-3/4 in (44.5 mm) 20-Spline Driveline 1000 rpm with Overrunning and Slip Clutch Protection

Chassis

Adjustable Hydro Pneumatic Suspension System with

Independent Settings for each Unit Independent Breakaway System

Machine Offset Controlled From Cab: 270 mm (10.6 in) Left or Right

Machine Overlap Between Front and Rear Cutting

Platforms 0.3-0.5 cm (1-1.6 ft)
Maximum Transport Width 3.35 m (11 ft)
Maximum Transport Height 4 m (13 ft 1 in)

Weight 3225 kg (7110 lb)

Operators Manual Operators Manual Container

Transport Lights Toolbox

Miscellaneous

Recommended Tractor Specifications PTO Power 250 HP (185 kW) - Includes Front Moco Category 3, 3-Point Hitch (3 And 4N Quick Hitch Compatible)

Electrical Outlets (7 Pin Connector for lights/3 Pin Connector for Control Box)

81.368.00

Two Double Acting SCV s

Front Moco is Required

			List Price
	Attachment		Suggested
Code	Identifier	Description	USD (\$)

Select One Code From Each Required Category

BASE MACHINE

EX-WORKS Ottumwa, Iowa

0781XF R990R Twin Rear Mower Conditioner - Steel Impeller Conditioning

Note: Compatible with F350R- 3.5m Front Mower Conditioner Only. Includes wide spread windrow feature. Mower is equipped with Fast-Fit Quick Change Knives. (Fast-Fit Tool

included with Front Mower unit only) See parts if additional tools required.

Note: Steel Impeller Conditioner

OPERATOR'S MANUAL AND DECALS

French Operator's Manual and Decals (Rear- R870R, R910R, R950R) 9013 No Added Cost

9037 Spanish Operator's Manual and Decals (Rear-R870R, R910R, R950R) No Added Cost

	001111111111111111111111111111111111111		
R990R Twin F	Rear Mower Conditione Continue	r - Steel Impeller Cond	litioning
T	THIS PAGE INTENTION	ALLY LEFT BLANK	

R990R Twin Rear Mower Conditioner - Square Flex Rolls

Equipment for Base Machine

Cutterbar

2 Oil Immersed Gear Driven Cutting Beds Providing 9.9~m (32 ft 6 in) Cutting Width

(Includes Front Moco)

 2×8 Oval Shaped Low Profile Discs with 2986 rpm

Speed

Two Quick Change Knives on each Disc

Cutting Height 30 - 80 mm (1.2 - 3.2 in)

Conditioner

Conditioner $2 \times 2.64 \text{ m}$ (8 ft 8 in) Wide Rotor with Square Flex rubber rolls, 540 mm (21 ft 3 in) diameter Belt Driven with Two Speeds - 780 rpm (factory setting) or 1000 rpm

Adjustable (2 x 6 $\bar{\text{Positions}}$) Conditioning Hood

2x Adjustable Swath Width 1.2 to 2.5 m (4 ft to 8 ft 2 in)

Drive

1-3/4 in (44.5 mm) 20-Spline Driveline 1000 rpm with Overrunning and Slip Clutch

Protection

Chassis

9037

Adjustable Hydro Pneumatic Suspension System with

Independent Settings for each Unit

Independent Breakaway System

Machine Offset Controlled From Cab: 270 mm (10.6 in) Left or Right

Machine Overlap Between Front and Rear Cutting

Platforms 0.3-0.5 cm (1-1.6 ft)
Maximum Transport Width 3.35 m (11 ft)
Maximum Transport Height 4 m (13 ft 1 in)

Weight 3225 kg (7110 lb)

Miscellaneous

Operators Manual

Operators Manual Container

Transport Lights

Toolbox

Recommended Tractor Specifications PTO Power 250 HP (185 kW) - Includes Front Moco Category 3, 3-Point Hitch (3 And 4N Quick Hitch Compatible)

Electrical Outlets (7 Pin Connector for lights/3 Pin Connector for Control Box)

Two Double Acting SCV s

Front Moco is Required

			List Price
	Attachment		Suggested
Code	Identifier	Description	USD (\$)

Select One Code From Each Required Category

BASE MACHINE

EX-WORKS Ottumwa, Iowa

0782XF R990R Twin Rear Mower Conditioner - Square Flex Rolls

Note: Compatible with F350R- 3.5m Front Mower Conditioner Only. Includes wide spread

windrow feature. Mower is equipped with Fast-Fit Quick Change Knives. (Fast-Fit Tool

included with Front Mower unit only) See parts if additional tools required.

Note: Equipped with Square Flex rubber roll conditioning system

OPERATOR'S MANUAL AND DECALS

French Operator's Manual and Decals (Rear- R870R, R910R, R950R) 9013

84.745.00

No Added Cost

Spanish Operator's Manual and Decals (Rear- R870R, R910R, R950R) No Added Cost

R990R Twin Rear Mower Conditioner - Square Flex Rolls Continued THIS PAGE INTENTIONALLY LEFT BLANK

625 Side-Pull Rotary Mower-Conditioner with Impeller Conditioner

Equipment for Base Machine

Impeller Conditioner Only 8 Ft. 2 In. Cutting Width Low-Profile Modular Cutterbar Made of High-Strength Nodular Iron Castings 5 Shear-Protected Cutting Disks with Replaceable Heat Treated Inserts Two Reversible Cutting Knives per Disk Replaceable Skid Plate Under Each Cutting Disk Adjustable Gauge Shoes Impeller Conditioner: 33 Equally Spaced, V-tines Two-speed Conditioner Drive Crank Adjustable Conditioning Hood with Gauge Clevis Hitch and Standard Tongue
540 RPM ASAE Category 4 Telescoping
Hookup with Sliding Collar for
Tractors with 1-3/8 In. Diameter PTO Shaft Overrunning Driveline Slip Clutch 3-V Power Band Belt Drive No-Tools Cutterbar Flotation Adjustment Integral Hydraulic

Platform Lift System with Cylinders, Hoses and Breakaway Couplers Hydraulic Platform Cylinder Lockouts Screw-Type Jack No-Tools Forming Shield Adjustment Adjustable Cutterbar Angle-Turnbuckle Two Wheels with 11LX15, 8 PR Hi-Flotation Tires Hydraulic Tongue Positioner Transport Lock (Tongue) SMV Sign Flashing Warning Lights Safety Chain For protection from thrown objects, it is required that this Mower-Conditioner be used with a tractor equipped with a complete operator enclosure.

Code	Attachment Identifier	Description	List Price Suggested USD (\$)
		Select One Code From Each Required Category	
		BASE MACHINE	
		EX-WORKS Ottumwa, Iowa	
2130E		625 Side-Pull Rotary Mower-Conditioner with Impeller Conditioner	26,006.00
		DESTINATION	
0202		North America United States	In Base Price
0184		Canada	No Added Cost
		OPERATOR'S MANUAL, DECALS, AND LANGUAGE	
0409		English (U.S. / Canada ONLY)	In Base Price
0443		English/Spanish (U.S. ONLY) English and Spanish operator manual and bilingual decals.	No Added Cost
0413		French (Canada ONLY) Text free decals and French operator manual.	No Added Cost
		HITCHES	

Turn Limiters, order code 9000 or 9001, may be required for tractors having a hitch point beyond the rear drive wheels; EXCLUDING machines equipped with Rockshaft Swivel Hitches. See "Attachments - Order as Desired" or Agricultural Sales Manual for additional

Code	Attachment Identifier	Description	List Price Suggested USD (\$)
		HITCHESContinued ordering information.	
2500		Clevis Hitch with Standard Tongue	In Base Price
2510		Ball-Joint Hitch and Slip-On Drawbar Extension with Standard Tongue	373.00
		WHEELS AND TIRES	
4000		11L X 15, 8 PR Hi-Flotation Wheels and Tires	In Base Price
4010		31 X 13.5-15, 8 PR Hi-Flotation Wheels and Tires	552.00
		ANGLE ADJUSTMENT	
5000		Turnbuckle Top Link	In Base Price
5010		Hydraulic Tilt Control - Independent Requires separate selective control valve. Total of Three SCVs are required for operation.	371.00
		REAR POWERLINE	
6500		Rear Powerline with Standard U-Joints	In Base Price
6510		Rear Powerline with Single CV U-Joint Enables platform to be repositioned, under power, for limited amounts of time.	801.00
		HITCHES	
9000		Turn Limiters, Narrow	208.00
9001		Turn Limiters, Wide	309.00
		ATTACHMENTS FOR FIELD CONVERSION	
	AFH200183	Angle Adjustment Cutting Angle Adjustment, Turnbuckle Top Link For 500 Series models.	298.96
	BE32046	Cutting angle adjustment, hydraulic tilt control Requires separate selective control valve. Three SCVs are required when machine is equipped with Hydraulic Tilt Control. 945 or 955 models. Requires separate selective control valve. Three SCVs are required when machine is equipped	774.40
		with Hydraulic Tilt Control.	
	BE32040	Cutting angle adjustment, hydraulic tilt control Requires separate selective control valve. Total of three SCVs are required for operation. For 500 Series models. Requires separate selective control valve. Total of three SCVs are required for operation.	766.70
	BE32041	Cutting angle adjustment, hydraulic tilt control Requires separate selective control valve. Total of three SCVs are required for operation. For 700 Series models. Requires separate selective control valve. Total of three SCVs are required for operation.	778.80

Code	Attachment Identifier	Description	List Price Suggested USD (\$)
	BE23921	ATTACHMENTS FOR FIELD CONVERSIONContinued Cutting angle adjustment, turnbuckle top link	327.80
	CC104769	Gauge Shoe Extension - Four Required Used to increase maximum cutting height. Also requires the following items from Parts for installation: 8-19M7790 Bolts (M12 X 35) 8-14M7401 Lock Nuts For 500 or 700 Series models. Used to increase maximum cutting height. Also requires the following items from Parts for installation: 8-19M7790 Bolts (M12 X 35) 8-14M7401 Lock Nuts	37.30
	BE31182	Rotary stripper bundle	387.20
	AE54912	Conditioner Lower Roll Shield 1) Helps prevent wrapping of lower roll in heavy, viney type crops such as Cali or Star Grass. 2) Also requires the following items from Parts for installation: 2-19M7788 Hex Head Flange Bolt (M12 X 25) 2-E63527 Spinlock Nut (M12) 2-03M7197 Carriage Bolt (M12 X 25) 945 or 955 models. 1) Helps prevent wrapping of lower roll in heavy, viney type crops such as Cali or Star Grass. 2) Also requires the following items from Parts for installation: 2-19M7788 Hex Head Flange Bolt (M12 X 25) 2-E63527 Spinlock Nut (M12) 2-03M7197 Carriage Bolt (M12 X 25)	690.15
	BE23622	Drawbar Rubber Drawbar Shield "6" or "7" Series models.	60.50
	AE56235	Drivelines Front Yoke with Lockback Collar, 1-3/4 In. 1000 RPM Requires AC15878, Cross and Bearing Assembly from Parts. See Service Parts to confirm application. In case of conflicting information, Service Parts information supersedes that below. Requires AC15878, U-Joint Assembly from Parts. 945 or 955 models. Requires AC15878, U-Joint Assembly from Parts.	565.55
	AE54916	Front Yoke with Lockback Collar, 1-3/8 In. 1000 RPM Requires AC15878, Cross and Bearing Assembly from Parts. See Service Parts to confirm application. In case of conflicting information, Service Parts information supersedes that below. Requires AC15878, U-Joint Assembly from Parts. 945 or 955 models. Requires AC15878, U-Joint Assembly from Parts.	455.92
	TY15133	Fire Extinguisher Fire Extinguisher Mounting Bracket Required to mount TY25183 Fire Extinguisher. Also order (4) 37M7058 Self-Tapping Screws from Parts. Required for TY15132, TY15815, TY24793 or TY25183. Also order (4) 37M7058 Self-Tapping Screws from Parts.	64.16

Code	Attachment Identifier	Description	List Price Suggested USD (\$)
	TY25183	ATTACHMENTS FOR FIELD CONVERSIONContinued Fire Extinguisher, Water Type (United States and Canada) Requires AFH207443 Mounting Bracket and 03M7184, (5) 14M7298, (4) 19M7407, and (4) 24M7024 to mount bracket. Requires TY15133, Mounting Bracket. Requires TY15133 Mounting Bracket and (4) 37M7058 Self-Tapping Screws from Parts.	167.86
	RE17282	Harnesses 7-terminal electrical outlet socket For 4000, 2010, 2510, 3010, 4010, 5010, 1020, 1520, 2020, 2520, 3020, 4020, 4320, 4520, 5020, 7020, 7520, 830, 1530, 2030, 2630, 4030, 4230, 4430, 4630, 6030, 8430, 8630, 2040, 2240, 2440, 2640, 2840, 2940, 4240, 4440, 4640, 4840, 8440, 8640, 2150, 2350, 2550, 2950, 3150, 2155, 2355, 2355N, 2555, 2955, 3055, 3155, 3255. For tractor with no rear electrical outlet for implements.	97.90
	BE31176	Hitches Ball-joint hitch and slip-on drawbar extension Gearcase must match RPM of tractor hookup. Also requires BE10055, 540 RPM tractor hookup for Ball-Joint Hitch. Used to convert standard tongue with Clevis Hitch. Gearcase must match RPM of tractor hookup. Also requires BE10056, 1000 RPM tractor hookup for Ball-Joint Hitch. Used to convert standard tongue with 1000 RPM Clevis Hitch. For 500 Series models. Gearcase must match RPM of tractor hookup. Also requires BE10056, 1000 RPM tractor hookup for Ball-Joint Hitch OR BE10055, 540 RPM tractor hookup for Ball-Joint Hitch. Used to convert standard tongue with Clevis Hitch.	678.70
	BE31153	Clevis hitch Gearcase must match RPM of tractor hookup. Also requires BE10057, 540 RPM tractor hookup for Clevis Hitch. Used to convert standard tongue with Ball-Joint Hitch and Drawbar Extension. Gearcase must match RPM of tractor hookup. Also requires BE10058, 1000 RPM tractor hookup for Clevis Hitch OR BE10057, 540 RPM tractor hookup for Clevis Hitch. Used to convert standard tongue with Ball-Joint Hitch and Drawbar Extension. Gearcase must match RPM of tractor hookup. Also requires BE10058, 1000 RPM tractor hookup for Clevis Hitch. Used to convert standard tongue with Ball-Joint Hitch and Drawbar Extension. For 500 Series models. Gearcase must match RPM of tractor hookup. Also requires BE10058, 1000 RPM tractor hookup for Clevis Hitch OR BE10057, 540 RPM tractor hookup for Clevis Hitch. Used to convert standard tongue with Ball-Joint Hitch and Drawbar Extension.	239.80
	PM03015	Quick Hitch Bushing - Two Required For 500 or 700 Series models. To adapt swivel hitch for use with quik-coupler.	11.60
	BE24260	Safety chain for towed equipment, 4535.924 kg (10,000 lb) Order from JD Ottumwa Works.	45.10
	BE31086	Turn limiters, narrow For 500 Series models.	228.80
	BE31087	Turn limiters, wide For 500 Series models.	339.90

Code	Attachment Identifier	Description	List Price Suggested USD (\$)
		ATTACHMENTS FOR FIELD CONVERSIONContinued	
	BE32368	Miscellaneous Additional gauge shoes (quantity 2) Dealer installed. One set can be installed in outboard position. One set of shoes is factory installed (inboard mounted on all models). Can also be used as replacement sets.	678.70
	BE23877	Hose support for Quik-Coupler Helps to prevent damage to hoses when using Quik-Coupler.	122.10
	BE31163	Turn limiters, narrow	228.80
	BE31164	Turn limiters, wide	332.20
	BE10055	Power Take-off (Pto) Driveline Power take-off (PTO) driveline, 540 rpm telescoping tractor hookup for ball-joint hitch For 525 or 530 models. Gearcase must match RPM of tractor hookup. Used to convert standard tongue with 540 RPM Clevis Hitch. Gearcase must match RPM of tractor hookup. Used to convert standard tongue with 540 RPM Clevis Hitch.	781.00
	BE10057	Power take-off (PTO) driveline, 540 rpm telescoping tractor hookup for clevis hitch For 525 or 530 models. Gearcase must match RPM of tractor hookup. Used to convert standard tongue with 540 RPM Ball-Joint Hitch and Drawbar Extension.	781.00
	BE32038	Rear PTO Driveline, 540 RPM with Single CV U-Joint For 525 or 530 Side-Pull Mower-Conditioners. Enables platform to be repositioned, under power, for limited amounts of time.	2,167.00
	BE32032	Rear power take-off (PTO) driveline, 540 rpm with standard u-joints for standard tongue For 525 or 530 models.	1,192.40

OOTHA BEETTE TIME EQUIT METAT
625 Side-Pull Rotary Mower-Conditioner with Impeller Conditioner Continued
THIS PAGE INTENTIONALLY LEFT BLANK

625 Side-Pull Rotary Mower-Conditioner with Impeller Conditioner PR

Equipment for Base Machine

625 PR MOCO Impeller Conditioner Only 8 Ft. 2 In. Cutting Width Low-Profile Modular Cutterbar Made of High-Strength Nodular Iron Castings 5 Shear-Protected Cutting Disks with Replaceable Heat Treated Inserts Two Reversible Cutting Knives per Disk Replaceable Skid Plate Under Each Cutting Disk Adjustable Gauge Shoes Impeller Conditioner: Two-speed Conditioner Drive
Crank Adjustable Conditioning Hood with Gauge
Clevis Hitch and Standard Tongue 540 RPM ASAE Category 4 Telescoping Hookup with Sliding Collar for Tractors with 1-3/8 In. Diameter PTO Shaft Overrunning Driveline Slip Clutch No-Tools Cutterbar Flotation Adjustment Integral Hydraulic

Platform Lift System with Cylinders, Hoses and Breakaway Couplers Hydraulic Platform Cylinder Lockouts Screw-Type Jack No-Tools Forming Shield Adjustment Adjustable Cutterbar Angle-Turnbuckle Two Wheels with 11LX15, 8 PR Hi-Flotation Tires Hydraulic Tongue Positioner Transport Lock (Tongue) SMV Sign Flashing Warning Lights Safety Chain

For protection from thrown objects, it is required that this Mower-Conditioner be used with a tractor equipped with a complete operator enclosure.

	Attachment		List Price Suggested
Code	Identifier	Description	USD (\$)
		Select One Code From Each Required Category	
		BASE MACHINE	
		EX-WORKS Ottumwa, Iowa	
2131E		625 Side-Pull Rotary Mower-Conditioner with Impeller Conditioner PR	26,006.00
		DESTINATION	
0202		North America United States	In Base Price
0202		Office Offices	in base i nice
0184		Canada	No Added Cost
		OPERATOR'S MANUAL, DECALS, AND LANGUAGE	
0409		English (U.S. / Canada ONLY)	In Base Price
0413		French (Canada ONLY)	No Added Cost
		HITCHES	
		Turn Limiters, order code 9000 or 9001, may be required for tractors having a hitch point beyond the rear drive wheels; EXCLUDING machines equipped with Rockshaft Swivel Hitches. See "Attachments - Order as Desired" or Agricultural Sales Manual for additional ordering information.	
2500		Clevis Hitch with Standard Tongue	In Base Price
2510		Ball-Joint Hitch and Slip-On Drawbar Extension with Standard Tongue	373.00

Code	Attachment Identifier	Description	List Price Suggested USD (\$)
		HITCHESContinued	
		WHEELS AND TIRES	
4000		11L X 15, 8 PR Hi-Flotation Wheels and Tires	In Base Price
4010		31 X 13.5-15, 8 PR Hi-Flotation Wheels and Tires	552.00
		ANGLE ADJUSTMENT	
5000		Turnbuckle Top Link	In Base Price
5010		Hydraulic Tilt Control - Independent	371.00
		PACKAGES	
0850		Rotary Mower-Conditioner PR Packages 540 RPM Impeller Conditioner Package Requires manual selection from the Hitch, Tires and Wheels, Cutterbar Angle, and Rear Powerline sections.	In Base Price
		REAR POWERLINE	
6500		Rear Powerline with Standard U-Joints	In Base Price
6510		Rear Powerline with Single CV U-Joint	801.00
		ATTACHMENTS FOR FIELD CONVERSION	
	AFH200183	Angle Adjustment Cutting Angle Adjustment, Turnbuckle Top Link For 500 Series models.	298.96
	BE32046	Cutting angle adjustment, hydraulic tilt control Requires separate selective control valve. Three SCVs are required when machine is equipped with Hydraulic Tilt Control. 945 or 955 models. Requires separate selective control valve. Three SCVs are required when machine is equipped with Hydraulic Tilt Control.	774.40
	BE32040	Cutting angle adjustment, hydraulic tilt control Requires separate selective control valve. Total of three SCVs are required for operation. For 500 Series models. Requires separate selective control valve. Total of three SCVs are required for operation.	766.70
	BE32041	Cutting angle adjustment, hydraulic tilt control Requires separate selective control valve. Total of three SCVs are required for operation. For 700 Series models. Requires separate selective control valve. Total of three SCVs are required for operation.	778.80
	BE23921	Cutting angle adjustment, turnbuckle top link	327.80
	BE31182	Rotary stripper bundle	387.20

Code	Attachment Identifier	Description	List Price Suggested USD (\$)
		ATTACHMENTS FOR FIELD CONVERSIONContinued	
	AE54912	Conditioner Lower Roll Shield 1) Helps prevent wrapping of lower roll in heavy, viney type crops such as Cali or Star Grass. 2) Also requires the following items from Parts for installation: 2-19M7788 Hex Head Flange Bolt (M12 X 25) 2-E63527 Spinlock Nut (M12) 2-03M7197 Carriage Bolt (M12 X 25) 945 or 955 models. 1) Helps prevent wrapping of lower roll in heavy, viney type crops such as Cali or Star Grass. 2) Also requires the following items from Parts for installation: 2-19M7788 Hex Head Flange Bolt (M12 X 25) 2-E63527 Spinlock Nut (M12) 2-03M7197 Carriage Bolt (M12 X 25)	690.15
	AE56235	Drivelines Front Yoke with Lockback Collar, 1-3/4 In. 1000 RPM Requires AC15878, Cross and Bearing Assembly from Parts. See Service Parts to confirm application. In case of conflicting information, Service Parts information supersedes that below. Requires AC15878, U-Joint Assembly from Parts. 945 or 955 models. Requires AC15878, U-Joint Assembly from Parts.	565.55
	AE54916	Front Yoke with Lockback Collar, 1-3/8 In. 1000 RPM Requires AC15878, Cross and Bearing Assembly from Parts. See Service Parts to confirm application. In case of conflicting information, Service Parts information supersedes that below. Requires AC15878, U-Joint Assembly from Parts. 945 or 955 models. Requires AC15878, U-Joint Assembly from Parts.	455.92
	TY15133	Fire Extinguisher Fire Extinguisher Mounting Bracket Required to mount TY25183 Fire Extinguisher. Also order (4) 37M7058 Self-Tapping Screws from Parts. Required for TY15132, TY15815, TY24793 or TY25183. Also order (4) 37M7058 Self-Tapping Screws from Parts.	64.16
	TY25183	Fire Extinguisher, Water Type (United States and Canada) Requires AFH207443 Mounting Bracket and 03M7184, (5) 14M7298, (4) 19M7407, and (4) 24M7024 to mount bracket. Requires TY15133, Mounting Bracket. Requires TY15133 Mounting Bracket and (4) 37M7058 Self-Tapping Screws from Parts.	167.86
	RE17282	Harnesses 7-terminal electrical outlet socket For 4000, 2010, 2510, 3010, 4010, 5010, 1020, 1520, 2020, 2520, 3020, 4020, 4320, 4520, 5020, 7020, 7520, 830, 1530, 2030, 2630, 4030, 4230, 4430, 4630, 6030, 8430, 8630, 2040, 2240, 2440, 2640, 2840, 2940, 4240, 4440, 4640, 4840, 8440, 8640, 2150, 2350, 2550, 2950, 3150, 2155, 2355, 2355N, 2555, 2955, 3055, 3155, 3255. For tractor with no rear electrical outlet for implements.	97.90
	BE32368	Miscellaneous Additional gauge shoes (quantity 2) Dealer installed. One set can be installed in outboard position. One set of shoes is factory installed (inboard mounted on all models). Can also be used as replacement sets.	678.70

Code	Attachment Identifier	Description	List Price Suggested USD (\$)
	BE23877	ATTACHMENTS FOR FIELD CONVERSIONContinued Hose support for Quik-Coupler Helps to prevent damage to hoses when using Quik-Coupler.	122.10
	BE31163	Turn limiters, narrow	228.80
	BE31164	Turn limiters, wide	332.20

630 Side-Pull Rotary Mower-Conditioner

Equipment for Base Machine

Impeller Conditioner or Urethane Roll Optional 9 Ft. 9 In. (3M) Cutting Width Low-profile, Modular Cutterbar Made of High-Strength Nodular Iron Castings 6 Shear-Protected Cutting Disks with Replaceable Heat ${\tt Treated}^{-}{\tt Inserts}$ Two reversible Cutting Knives Per Disk Replaceable Skid Plate under each Cutting Disk Adjustable Gauge Shoes Impeller Conditioner:
45 Equally Spaced V-Tines
Two-Speed Conditioner Drive Crank Adjustable Conditioning Hood with Gauge Clevis Hitch and Standard Tongue 1000 RPM ASSAE Category 4 Telescoping Hookup with Sliding Collar for Tractors with 1-3/8 In. Diameter PTO Shaft Overrunning Driveline 3-V Power Band Belt Drive

No-Tools Cutterbar Flotation Adjustment
Integral Hydraulic Platform
Lift System with Cylinders,
Hoses, and Breakaway Couplers
Hydraulic Platform Cylinder Lockouts
Screw-Type Jack
No-Tools Forming Shield Adjustment
Adjustable Cutterbar Angle-Turnbuckle
Two Wheels with 11L X 15 8 PR
Hi-Flotation Tires
Hydraulic Tongue Positioner
Transport Lock (Tongue)
SMV Sign
Flashing Warning Lights
Safety Chain

For protection from thrown objects, it is required that this Mower-Conditioner be used with a tractor equipped with a complete operator enclosure.

Code	Attachment Identifier	Description	List Price Suggested USD (\$)
		Select One Code From Each Required Category	
		BASE MACHINE	
		EX-WORKS Ottumwa, Iowa	
2140E		630 Side-Pull Rotary Mower-Conditioner	30,142.00
		DESTINATION	
0202		North America United States	In Base Price
0184		Canada	No Added Cost
		OPERATOR'S MANUAL, DECALS, AND LANGUAGE	
0409		English (U.S. / Canada ONLY)	In Base Price
0443		English/Spanish (U.S. ONLY) English and Spanish operator manual and bilingual decals.	No Added Cost
0413		French (Canada ONLY) Text free decals and French operator manual.	No Added Cost
		HITCHES	

Turn Limiters, order code 9000 or 9001, may be required for tractors having a hitch point beyond the rear drive wheels; EXCLUDING machines equipped with Rockshaft Swivel

Code	Attachment Identifier	Description	List Price Suggested USD (\$)
		HITCHESContinued Hitches. See "Attachments - Order as Desired" or Agricultural Sales Manual for additional ordering information.	
2500		Clevis Hitch with Standard Tongue CANNOT be converted to Rockshaft Swivel Hitch.	In Base Price
2510		Ball-Joint Hitch and Slip-On Drawbar Extension with Standard Tongue CANNOT be converted to Rockshaft Swivel Hitch.	373.00
2520		Rockshaft Swivel Hitch and Tongue Code 2520 is for Category 2 or 3N, three-point hitch with or without Quik-Coupler. Includes Downstop Chain. CANNOT be converted to Standard Tongue.	2,037.00
		WHEELS AND TIRES	
4000		11L X 15, 8 PR Hi-Flotation Wheels and Tires	In Base Price
4010		31 X 13.5-15, 8 PR Hi-Flotation Wheels and Tires	552.00
		ANGLE ADJUSTMENT	
5000		Turnbuckle Top Link	In Base Price
5010		Hydraulic Tilt Control - Independent Requires separate selective control valve. Total of Three SCVs are required for operation.	371.00
		PACKAGES	
0902		Impeller Conditioner Packages 540 RPM Impeller Conditioner Package Codes 1000 and 1510 will automatically be added along with the associated incremental pricing for each. Requires manual selection from the Hitch; Tires and Wheels; and Cutterbar Angle sections.	No Added Cost
0901		1000 RPM Impeller Conditioner Package Codes 1000 and 1500 will automatically be added along with the associated incremental pricing for each. Requires manual selection from the Hitch; Tires and Wheels; Cutterbar Angle; and Rear Powerline sections.	In Base Price
0912		Roll Conditioner Packages 540 RPM Urethane Roll Conditioner Package Codes 1010 and 1510 will automatically be added along with the associated incremental pricing for each. Requires manual selection from the Hitch; Tires and Wheels; Cutterbar Angle; and Rear Powerline sections.	No Added Cost
0911		1000 RPM Urethane Roll Conditioner Package Codes 1010 and 1500 will automatically be added along with the associated incremental pricing for each. Requires manual selection from the Hitch; Tires and Wheels; Cutterbar Angle; and Rear Powerline sections.	No Added Cost

Code	Attachment Identifier	Description	List Price Suggested USD (\$)
0922		PACKAGESContinued 540 RPM V10 Steel Roll Conditioner Package Order Code 1025 and 1510 will automatically be added along with the associated incremental pricing. Requires manual selection from Swivel Hitch section and Cutterbar Angle Adjustment section.	No Added Cost
0921		1000 RPM V10 Steel Roll Conditioner Package Order Code 1025 and 1500 will automatically be added along with the associated incremental pricing. Requires manual selection from Swivel Hitch section and Cutterbar Angle Adjustment section.	No Added Cost
		CONDITIONER	
1000		Impeller Conditioner	In Base Price
1010		Urethane Roll Conditioner 74 In. long with Recessed Intermittent Cleats - 10 In. Diameter. Quick-Adjust Roll Spacing. Adjustable Roll Pressure independent of Float Pressure.	1,617.00
1025		V10 Steel Roll Conditioner 74 In. (1878 mm) long with ten intermeshing flutes in V-pattern - 10 In. (254 mm) diameter Shaft drive to conditioner Quick-Adjust Roll Spacing Adjustable Roll Pressure Cushioned Roll Stops	2,314.00
		HOOKUP Mower-Conditioner is shipped with Gearcase RPM matching the PTO Hookup ordered.	
		Gearcase Speed CANNOT be converted.	
1500		1000 RPM Tractor Hookup, ASAE Category 4, 1-3/8 In. Diameter PTO Shaft	In Base Price
1510		540 RPM Tractor Hookup, ASAE Category 4, 1-3/8 In. Diameter PTO Shaft Not compatible with Swivel Hitch Code 2520.	301.00
		REAR POWERLINE	
6500		Rear Powerline with Standard U-Joints	In Base Price
6510		Rear Powerline with Single CV U-Joint Enables platform to be repositioned, under power, for limited amounts of time.	801.00
		HITCHES	
9000		Turn Limiters, Narrow	208.00
9001		Turn Limiters, Wide	309.00
		WINDROW DISTRIBUTION KIT	
8300		Impeller Conditioner - Windrow Distribution Kit The Wide Swath Kit consists of a series of four steel fins that are bolted to the bottom side of the swath board and is designed to spread the swath wider than the base configuration of the machine.	245.00

Code	Attachment Identifier	Description	List Price Suggested USD (\$)
8305		WINDROW DISTRIBUTION KITContinued Roll Conditioner - Windrow Distribution KIT The Wide Swath Kit consists of a series of six steel fins that are bolted to the bottom side of the swath board and is designed to spread the swath wider than the base configuration of the machine.	245.00
		ATTACHMENTS FOR FIELD CONVERSION	
	AFH200183	Angle Adjustment Cutting Angle Adjustment, Turnbuckle Top Link For 500 Series models.	298.96
	BE32046	Cutting angle adjustment, hydraulic tilt control Requires separate selective control valve. Three SCVs are required when machine is equipped with Hydraulic Tilt Control. 945 or 955 models. Requires separate selective control valve. Three SCVs are required when machine is equipped with Hydraulic Tilt Control.	774.40
	BE32040	Cutting angle adjustment, hydraulic tilt control Requires separate selective control valve. Total of three SCVs are required for operation. For 500 Series models. Requires separate selective control valve. Total of three SCVs are required for operation.	766.70
	BE32041	Cutting angle adjustment, hydraulic tilt control Requires separate selective control valve. Total of three SCVs are required for operation. For 700 Series models. Requires separate selective control valve. Total of three SCVs are required for operation.	778.80
	BE23921	Cutting angle adjustment, turnbuckle top link	327.80
	CC104769	Gauge Shoe Extension - Four Required Used to increase maximum cutting height. Also requires the following items from Parts for installation: 8-19M7790 Bolts (M12 X 35) 8-14M7401 Lock Nuts For 500 or 700 Series models. Used to increase maximum cutting height. Also requires the following items from Parts for installation: 8-19M7790 Bolts (M12 X 35) 8-14M7401 Lock Nuts	37.30
	BE31182	Rotary stripper bundle	387.20
	AE54912	Conditioner Lower Roll Shield 1) Helps prevent wrapping of lower roll in heavy, viney type crops such as Cali or Star Grass. 2) Also requires the following items from Parts for installation: 2-19M7788 Hex Head Flange Bolt (M12 X 25) 2-E63527 Spinlock Nut (M12) 2-03M7197 Carriage Bolt (M12 X 25) 945 or 955 models. 1) Helps prevent wrapping of lower roll in heavy, viney type crops such as Cali or Star Grass. 2) Also requires the following items from Parts for installation: 2-19M7788 Hex Head Flange Bolt (M12 X 25) 2-E63527 Spinlock Nut (M12) 2-03M7197 Carriage Bolt (M12 X 25)	690.15

Code	Attachment Identifier	Description	List Price Suggested USD (\$)
		ATTACHMENTS FOR FIELD CONVERSIONContinued	
	BE23622	Drawbar Rubber Drawbar Shield "6" or "7" Series models.	60.50
	AE56235	Drivelines Front Yoke with Lockback Collar, 1-3/4 In. 1000 RPM Requires AC15878, Cross and Bearing Assembly from Parts. See Service Parts to confirm application. In case of conflicting information, Service Parts information supersedes that below. Requires AC15878, U-Joint Assembly from Parts. 945 or 955 models. Requires AC15878, U-Joint Assembly from Parts.	565.55
	AE54916	Front Yoke with Lockback Collar, 1-3/8 In. 1000 RPM Requires AC15878, Cross and Bearing Assembly from Parts. See Service Parts to confirm application. In case of conflicting information, Service Parts information supersedes that below. Requires AC15878, U-Joint Assembly from Parts. 945 or 955 models. Requires AC15878, U-Joint Assembly from Parts.	455.92
	TY15133	Fire Extinguisher Fire Extinguisher Mounting Bracket Required to mount TY25183 Fire Extinguisher. Also order (4) 37M7058 Self-Tapping Screws from Parts. Required for TY15132, TY15815, TY24793 or TY25183. Also order (4) 37M7058 Self-Tapping Screws from Parts.	64.16
	TY25183	Fire Extinguisher, Water Type (United States and Canada) Requires AFH207443 Mounting Bracket and 03M7184, (5) 14M7298, (4) 19M7407, and (4) 24M7024 to mount bracket. Requires TY15133, Mounting Bracket. Requires TY15133 Mounting Bracket and (4) 37M7058 Self-Tapping Screws from Parts.	167.86
	RE17282	Harnesses 7-terminal electrical outlet socket For 4000, 2010, 2510, 3010, 4010, 5010, 1020, 1520, 2020, 2520, 3020, 4020, 4320, 4520, 5020, 7020, 7520, 830, 1530, 2030, 2630, 4030, 4230, 4430, 4630, 6030, 8430, 8630, 2040, 2240, 2440, 2640, 2840, 2940, 4240, 4440, 4640, 4840, 8440, 8640, 2150, 2350, 2550, 2950, 3150, 2155, 2355, 2355N, 2555, 2955, 3055, 3155, 3255. For tractor with no rear electrical outlet for implements.	97.90
	BE31176	Hitches Ball-joint hitch and slip-on drawbar extension Gearcase must match RPM of tractor hookup. Also requires BE10055, 540 RPM tractor hookup for Ball-Joint Hitch. Used to convert standard tongue with Clevis Hitch. Gearcase must match RPM of tractor hookup. Also requires BE10056, 1000 RPM tractor hookup for Ball-Joint Hitch. Used to convert standard tongue with 1000 RPM Clevis Hitch. For 500 Series models. Gearcase must match RPM of tractor hookup. Also requires BE10056, 1000 RPM tractor hookup for Ball-Joint Hitch OR BE10055, 540 RPM tractor hookup for Ball-Joint Hitch. Used to convert standard tongue with Clevis Hitch.	678.70

Code	Attachment Identifier	Description	List Price Suggested USD (\$)
	BE31153	Clevis hitch Gearcase must match RPM of tractor hookup. Also requires BE10057, 540 RPM tractor hookup for Clevis Hitch. Used to convert standard tongue with Ball-Joint Hitch and Drawbar Extension. Gearcase must match RPM of tractor hookup. Also requires BE10058, 1000 RPM tractor hookup for Clevis Hitch OR BE10057, 540 RPM tractor hookup for Clevis Hitch. Used to convert standard tongue with Ball-Joint Hitch and Drawbar Extension. Gearcase must match RPM of tractor hookup. Also requires BE10058, 1000 RPM tractor hookup for Clevis Hitch. Used to convert standard tongue with Ball-Joint Hitch and Drawbar Extension. For 500 Series models. Gearcase must match RPM of tractor hookup. Also requires BE10058, 1000 RPM tractor hookup. Also requires BE10058, 1000 RPM tractor hookup for Clevis Hitch OR BE10057, 540 RPM tractor hookup for Clevis Hitch. Used to convert standard tongue with Ball-Joint Hitch and Drawbar Extension.	239.80
	PM03015	Quick Hitch Bushing - Two Required For 500 or 700 Series models. To adapt swivel hitch for use with quik-coupler.	11.60
	BE24260	Safety chain for towed equipment, 4535.924 kg (10,000 lb) Order from JD Ottumwa Works.	45.10
	BE31086	Turn limiters, narrow For 500 Series models.	228.80
	BE31087	Turn limiters, wide For 500 Series models.	339.90
	BE32368	Miscellaneous Additional gauge shoes (quantity 2) Dealer installed. One set can be installed in outboard position. One set of shoes is factory installed (inboard mounted on all models). Can also be used as replacement sets.	678.70
	BE23877	Hose support for Quik-Coupler Helps to prevent damage to hoses when using Quik-Coupler.	122.10
	BE31163	Turn limiters, narrow	228.80
	BE31164	Turn limiters, wide	332.20
	BE31141	Universal Driveshaft, 540 RPM Hookup For 630, 635, 830, 835 Models. For use with 6R tractors that utilize the quick hitch and 2 pt.	855.80
	BE10056	Power Take-off (Pto) Driveline Power take-off (PTO) driveline, 34.925-mm (1 3/8-in.) 1000 rpm telescoping tractor hookup for ball-joint hitch Used to convert standard tongue with 1000 RPM Clevis Hitch. For 530 or 535 models. Gearcase must match RPM of tractor hookup. Used to convert standard tongue with 1000 RPM Clevis Hitch.	781.00

Code	Attachment Identifier	Description	List Price Suggested USD (\$)
	BE10058	ATTACHMENTS FOR FIELD CONVERSIONContinued Power take-off (PTO) driveline, 34.925-mm (1 3/8-in.) 1000 rpm telescoping tractor hookup for clevis hitch Gearcase must match RPM of Tractor Hookup. Used to convert standard tongue with 1000 RPM Ball-Joint Hitch and Drawbar Extension. Used to convert standard tongue with 1000 RPM Ball-Joint Hitch and Drawbar Extension. For 530 or 535 models. Gearcase must match RPM of Tractor Hookup. Used to convert standard tongue with 1000 RPM Ball-Joint Hitch and Drawbar Extension.	781.00
	BE32031	Power take-off (PTO) driveline, 34.925-mm (1 3/8-in.) 1000 rpm telescoping tractor hookup for swivel hitch For 530 or 535 models.	682.00
	BE10055	Power take-off (PTO) driveline, 540 rpm telescoping tractor hookup for ball-joint hitch For 525 or 530 models. Gearcase must match RPM of tractor hookup. Used to convert standard tongue with 540 RPM Clevis Hitch. Gearcase must match RPM of tractor hookup. Used to convert standard tongue with 540 RPM Clevis Hitch.	781.00
	BE10057	Power take-off (PTO) driveline, 540 rpm telescoping tractor hookup for clevis hitch For 525 or 530 models. Gearcase must match RPM of tractor hookup. Used to convert standard tongue with 540 RPM Ball-Joint Hitch and Drawbar Extension.	781.00
	BE32038	Rear PTO Driveline, 540 RPM with Single CV U-Joint For 525 or 530 Side-Pull Mower-Conditioners. Enables platform to be repositioned, under power, for limited amounts of time.	2,167.00
	BE32034	Rear power take-off (PTO) driveline, 1000 rpm with single constant-velocity (CV) u-joint For 530 or 535 models. Enables platform to be repositioned, under power, for limited amounts of time.	1,816.10
	BE32033	Rear power take-off (PTO) driveline, 1000 rpm with standard u-joints for standard tongue For 530 or 535 Side-Pull Mower-Conditioners.	852.50
	BE32035	Rear power take-off (PTO) driveline, 1000 rpm with standard u-joints for swivel tongue For 530 or 535 models.	852.50
	BE32032	Rear power take-off (PTO) driveline, 540 rpm with standard u-joints for standard tongue For 525 or 530 models.	1,192.40
	BE31142	Universal driveshaft, 1000 rpm hookup For 630, 635, 830, 835 Models. For use with 6R tractors that utilize the quick hitch and 2 pt.	855.80

630 Side-Pull Rotary Mower-ConditionerContinued THIS PAGE INTENTIONALLY LEFT BLANK

630 Side-Pull Rotary Mower-Conditioner PR

Equipment for Base Machine

Impeller Conditioner or Urethane Roll Optional 9 Ft. 9 In. (3M) Cutting Width Low-profile, Modular Cutterbar Made of High-Strength Nodular Iron Castings 6 Shear-Protected Cutting Disks with Replaceable Heat ${\tt Treated}^{-}{\tt Inserts}$ Two reversible Cutting Knives Per Disk Replaceable Skid Plate under each Cutting Disk Adjustable Gauge Shoes Impeller Conditioner:
45 Equally Spaced V-Tines
Two-Speed Conditioner Drive Crank Adjustable Conditioning Hood with Gauge Clevis Hitch and Standard Tongue 1000 RPM ASAE Category 4 Telescoping Hookup with Sliding Collar for Tractors with 1-3/8 In. Diameter PTO Shaft Overrunning Driveline 3-V Power Band Belt Drive

No-Tools Cutterbar Flotation Adjustment
Integral Hydraulic Platform
Lift System with Cylinders,
Hoses, and Breakaway Couplers
Hydraulic Platform Cylinder Lockouts
Screw-Type Jack
No-Tools Forming Shield Adjustment
Adjustable Cutterbar Angle-Turnbuckle
Two Wheels with 11L X 15 8 PR
Hi-Flotation Tires
Hydraulic Tongue Positioner
Transport Lock (Tongue)
SMV Sign
Flashing Warning Lights
Safety Chain

For protection from thrown objects, it is required that this Mower-Conditioner be used with a tractor equipped with a complete operator enclosure.

Code	Attachment Identifier	Description	List Price Suggested USD (\$)
		Select One Code From Each Required Category	
		BASE MACHINE	
2141E		EX-WORKS Ottumwa, Iowa 630 Side-Pull Rotary Mower-Conditioner PR	30,443.00
		DESTINATION	
0202		North America United States	In Base Price
0184		Canada	No Added Cost
		OPERATOR'S MANUAL, DECALS, AND LANGUAGE	
0409		English (U.S. / Canada ONLY)	In Base Price
0413		French (Canada ONLY) Text free decals and French operator manual.	No Added Cost
		HITCHES	

Turn Limiters, order code 9000 or 9001, may be required for tractors having a hitch point beyond the rear drive wheels; EXCLUDING machines equipped with Rockshaft Swivel Hitches. See "Attachments - Order as Desired" or Agricultural Sales Manual for additional ordering information.

Code	Attachment Identifier	Description	List Price Suggested USD (\$)
2500		HITCHESContinued Clevis Hitch with Standard Tongue CANNOT be converted to Rockshaft Swivel Hitch.	In Base Price
2510		Ball-Joint Hitch and Slip-On Drawbar Extension with Standard Tongue CANNOT be converted to Rockshaft Swivel Hitch.	373.00
		WHEELS AND TIRES	
4000		11L X 15, 8 PR Hi-Flotation Wheels and Tires	In Base Price
4010		31 X 13.5-15, 8 PR Hi-Flotation Wheels and Tires	552.00
		ANGLE ADJUSTMENT	
5000		Turnbuckle Top Link	In Base Price
5010		Hydraulic Tilt Control - Independent Requires separate selective control valve. Total of Three SCVs are required for operation.	371.00
		PACKAGES	
0850		Rotary Mower-Conditioner PR Packages 540 RPM Impeller Conditioner Package Requires manual selection from the Hitch, Tires and Wheels, Cutterbar Angle, and Rear Powerline sections. Codes 1000 and 1510 will automatically be added along with the associated incremental pricing for each.	In Base Price
0851		540 RPM Roll Conditioner PR Package Codes 1010 and 1510 will automatically be added along with the associated incremental pricing for each. Requires manual selection from the Hitch, Tires and Wheels, Cutterbar Angle, and Rear Powerline sections.	No Added Cost
0852		540 RPM V10 Steel Roll Conditioner Package Codes 1025 and 1510 will automatically be added along with the associated incremental pricing for each. Requires manual selection from the Hitch, Tires and Wheels, Cutterbar Angle, and Rear Powerline sections.	No Added Cost
		CONDITIONER	
1000		Impeller Conditioner	In Base Price
1010		Urethane Roll Conditioner 74 In. long with Recessed Intermittent Cleats - 10 In. Diameter. Quick-Adjust Roll Spacing. Adjustable Roll Pressure independent of Float Pressure.	1,617.00
1025		V10 Steel Roll Conditioner 74 In. (1878 mm) long with ten intermeshing flutes in V-pattern - 10 In. (254 mm) diameter Shaft drive to conditioner Quick-Adjust Roll Spacing Adjustable Roll Pressure Cushioned Roll Stops	2,314.00

Code	Attachment Identifier	Description	List Price Suggested USD (\$)
		HOOKUP	
		Mower-Conditioner is shipped with Gearcase RPM matching the PTO Hookup ordered. Gearcase Speed CANNOT be converted.	
1510		540 RPM Tractor Hookup, ASAE Category 4, 1-3/8 In. Diameter PTO Shaft Not compatible with Swivel Hitch Code 2520.	In Base Price
		REAR POWERLINE	
6500		Rear Powerline with Standard U-Joints	In Base Price
6510		Rear Powerline with Single CV U-Joint Enables platform to be repositioned, under power, for limited amounts of time.	801.00
		ATTACHMENTS FOR FIELD CONVERSION	
	AFH200183	Angle Adjustment Cutting Angle Adjustment, Turnbuckle Top Link For 500 Series models.	298.96
	BE32046	Cutting angle adjustment, hydraulic tilt control Requires separate selective control valve. Three SCVs are required when machine is equipped with Hydraulic Tilt Control. 945 or 955 models. Requires separate selective control valve. Three SCVs are required when machine is equipped with Hydraulic Tilt Control.	774.40
	BE32040	Cutting angle adjustment, hydraulic tilt control Requires separate selective control valve. Total of three SCVs are required for operation. For 500 Series models. Requires separate selective control valve. Total of three SCVs are required for operation.	766.70
	BE32041	Cutting angle adjustment, hydraulic tilt control Requires separate selective control valve. Total of three SCVs are required for operation. For 700 Series models. Requires separate selective control valve. Total of three SCVs are required for operation.	778.80
	BE23921	Cutting angle adjustment, turnbuckle top link	327.80
	BE31182	Rotary stripper bundle	387.20
	AE54912	Conditioner Lower Roll Shield 1) Helps prevent wrapping of lower roll in heavy, viney type crops such as Cali or Star Grass. 2) Also requires the following items from Parts for installation: 2-19M7788 Hex Head Flange Bolt (M12 X 25) 2-E63527 Spinlock Nut (M12) 2-03M7197 Carriage Bolt (M12 X 25) 945 or 955 models. 1) Helps prevent wrapping of lower roll in heavy, viney type crops such as Cali or Star Grass. 2) Also requires the following items from Parts for installation: 2-19M7788 Hex Head Flange Bolt (M12 X 25) 2-E63527 Spinlock Nut (M12) 2-03M7197 Carriage Bolt (M12 X 25)	690.15

Code	Attachment Identifier	Description	List Price Suggested USD (\$)
		ATTACHMENTS FOR FIELD CONVERSIONContinued	
	AE56235	Drivelines Front Yoke with Lockback Collar, 1-3/4 In. 1000 RPM Requires AC15878, Cross and Bearing Assembly from Parts. See Service Parts to confirm application. In case of conflicting information, Service Parts information supersedes that below. Requires AC15878, U-Joint Assembly from Parts. 945 or 955 models. Requires AC15878, U-Joint Assembly from Parts.	565.55
	AE54916	Front Yoke with Lockback Collar, 1-3/8 In. 1000 RPM Requires AC15878, Cross and Bearing Assembly from Parts. See Service Parts to confirm application. In case of conflicting information, Service Parts information supersedes that below. Requires AC15878, U-Joint Assembly from Parts. 945 or 955 models. Requires AC15878, U-Joint Assembly from Parts.	455.92
	TY15133	Fire Extinguisher Fire Extinguisher Mounting Bracket Required to mount TY25183 Fire Extinguisher. Also order (4) 37M7058 Self-Tapping Screws from Parts. Required for TY15132, TY15815, TY24793 or TY25183. Also order (4) 37M7058 Self-Tapping Screws from Parts.	64.16
	TY25183	Fire Extinguisher, Water Type (United States and Canada) Requires AFH207443 Mounting Bracket and 03M7184, (5) 14M7298, (4) 19M7407, and (4) 24M7024 to mount bracket. Requires TY15133, Mounting Bracket. Requires TY15133 Mounting Bracket and (4) 37M7058 Self-Tapping Screws from Parts.	167.86
	RE17282	Harnesses 7-terminal electrical outlet socket For 4000, 2010, 2510, 3010, 4010, 5010, 1020, 1520, 2020, 2520, 3020, 4020, 4320, 4520, 5020, 7020, 7520, 830, 1530, 2030, 2630, 4030, 4230, 4430, 4630, 6030, 8430, 8630, 2040, 2240, 2440, 2640, 2840, 2940, 4240, 4640, 4840, 8440, 8640, 2150, 2350, 2550, 2950, 3150, 2155, 2355, 2355N, 2555, 2955, 3055, 3155, 3255. For tractor with no rear electrical outlet for implements.	97.90
	BE32368	Miscellaneous Additional gauge shoes (quantity 2) Dealer installed. One set can be installed in outboard position. One set of shoes is factory installed (inboard mounted on all models). Can also be used as replacement sets.	678.70
	BE23877	Hose support for Quik-Coupler Helps to prevent damage to hoses when using Quik-Coupler.	122.10
	BE31163	Turn limiters, narrow	228.80
	BE31164	Turn limiters, wide	332.20

635 Side-Pull Rotary Mower-Conditioner

Equipment for Base Machine

Impeller Conditioner or Urethane Roll Optional 11 Ft. 6 In. (3.5M) Cutting Width Low-Profile Modular Cutterbar Made of High-Strength Nodular Iron Castings 7 Shear-Protected Cutting Disks with Replaceable Heat ${\tt Treated}^{-}{\tt Inserts}$ Two Reversible Cutting Knives Per Disk Replaceable Skid Plate Under Each Cutting Disk Adjustable Gauge Shoes Impeller Conditioner:
57 Equally Spaced V-Tines
Two-Speed Conditioner Drive Crank Adjustable Conditioning Hood with Gauge Clevis Hitch and Standard Tongue 1000 RPM ASAE Category 4 Telescoping Hookup with Sliding Collar for Tractors with 1-3/8 In. Diameter PTO Shaft Overrunning Driveline 3-V Power Band Belt Drive

No-Tools Cutterbar Flotation Adjustment
Integral Hydraulic Platform
Lift System with Cylinders,
Hoses, and Breakaway Couplers
Hydraulic Platform Cylinder Lockouts
Screw-Type Jack
No-Tools Forming Shield Adjustment
Adjustable Cutterbar Angle-Turnbuckle
Two Wheels with 11L X 15 8 PR
Hi-Flotation Tires
Hydraulic Tongue Positioner
Transport Lock (Tongue)
SMV Sign
Flashing Warning Lights
Safety Chain

For protection from thrown objects, it is required that this Mower-Conditioner be used with a tractor equipped with a complete operator enclosure.

Code	Attachment Identifier	Description	List Price Suggested USD (\$)
		Select One Code From Each Required Category]
		BASE MACHINE	
		EX-WORKS Ottumwa, Iowa	
2150E		635 Side-Pull Rotary Mower-Conditioner	34,205.00
		DESTINATION	
0202		North America United States	In Base Price
0184		Canada	No Added Cost
		OPERATOR'S MANUAL, DECALS, AND LANGUAGE	
0409		English (U.S. / Canada ONLY)	In Base Price
0443		English/Spanish (U.S. ONLY) English and Spanish operator manual and bilingual decals.	No Added Cost
0413		French (Canada ONLY) Text free decals and French operator manual.	No Added Cost
		HITCHES	

Turn Limiters, order code 9000 or 9001, may be required for tractors having a hitch point beyond the rear drive wheels; EXCLUDING machines equipped with Rockshaft Swivel

Code	Attachment Identifier	Description	List Price Suggested USD (\$)
		HITCHESContinued Hitches. See "Attachments - Order as Desired" or Agricultural Sales Manual for additional ordering information.	
2500		Clevis Hitch with Standard Tongue Clevis Hitch with Standard Tongue and 1000 RPM Tractor Hookup, ASAE Category 4, 1-3/8 In. Diameter PTO Shaft CANNOT be converted to Rockshaft Swivel Hitch.	In Base Price
2510		Ball-Joint Hitch and Slip-On Drawbar Extension with Standard Tongue Ball-Joint Hitch and Slip-On Drawbar Extension with Standard Tongue and 1000 RPM Tractor Hookup, ASAE Category 4, 1-3/8 In. Diameter PTO Shaft CANNOT be converted to Rockshaft Swivel Hitch.	373.00
2520		Rockshaft Swivel Hitch and Tongue Rockshaft Swivel Hitch and tongue with 1000 RPM Tractor Hookup, ASAE Category 4, 1-3/8 In. Diameter PTO Shaft Code 2520 is for Category 2 or 3N, three-point hitch with or without Quik-Coupler. Includes Downstop Chain. CANNOT be converted to Standard Tongue.	2,037.00
		WHEELS AND TIRES	
4000		11L X 15, 8 PR Hi-Flotation Wheels and Tires	In Base Price
4010		31 X 13.5-15, 8 PR Hi-Flotation Wheels and Tires	552.00
		ANGLE ADJUSTMENT	
5000		Turnbuckle Top Link	In Base Price
5010		Hydraulic Tilt Control - Independent Requires separate selective control valve. Total of Three SCVs are required for operation.	371.00
		PACKAGES	
0901		Impeller Conditioner Packages 1000 RPM Impeller Conditioner Package Code 1000 will automatically be added along with the associated incremental pricing. Requires manual selection from the Hitch; Tires and Wheels; Cutterbar Angle; and Rear Powerline sections.	In Base Price
0911		Roll Conditioner Packages 1000 RPM Urethane Roll Conditioner Package Code 1010 will automatically be added along with the associated incremental pricing. Requires manual selection from the Hitch; Tires and Wheels; Cutterbar Angle; and Rear Powerline sections.	No Added Cost
0921		1000 RPM V10 Steel Roll Conditioner Package Code 1025 will automatically be added along with the associated incremental pricing. Requires manual selection from the Hitch; Tires and Wheels; Cutterbar Angle; and Rear Powerline sections.	No Added Cost
		CONDITIONER	
1000		Impeller Conditioner	In Base Price

Code	Attachment Identifier	Description	List Price Suggested USD (\$)
		CONDITIONERContinued	
1010		Urethane Roll Conditioner 93 In. Long with recessed intermittent Cleats - 10 In. Diameter. Quick-Adjust Roll Spacing. Adjustable Roll Pressure independent of Float Pressure.	1,959.00
1025		V10 Steel Roll Conditioner 93 In. (2362 mm) long with ten intermeshing flutes in V-pattern - 10 In. (254 mm) diameter Shaft drive to conditioner Quick-Adjust Roll Spacing Adjustable Roll Pressure Cushioned Roll Stops	2,833.00
		REAR POWERLINE	
6500		Rear Powerline with Standard U-Joints	In Base Price
6510		Rear Powerline with Single CV U-Joint Enables platform to be repositioned, under power, for limited amounts of time.	801.00
		HITCHES	
9000		Turn Limiters, Narrow	208.00
9001		Turn Limiters, Wide	309.00
		WINDROW DISTRIBUTION KIT	
8300		Impeller Conditioner - Windrow Distribution Kit The Wide Swath Kit consists of a series of six steel fins that are bolted to the bottom side of the swath board and is designed to spread the swath wider than the base configuration of the machine.	245.00
8305		Roll Conditioner - Windrow Distribution Kit The Wide Swath Kit consists of a series of eight steel fins that are bolted to the bottom side of the swath board and is designed to spread the swath wider than the base configuration of the machine.	245.00
		ATTACHMENTS FOR FIELD CONVERSION	
	AFH200183	Angle Adjustment Cutting Angle Adjustment, Turnbuckle Top Link For 500 Series models.	298.96
	BE32046	Cutting angle adjustment, hydraulic tilt control Requires separate selective control valve. Three SCVs are required when machine is equipped with Hydraulic Tilt Control. 945 or 955 models. Requires separate selective control valve. Three SCVs are required when machine is equipped	774.40
	BE32040	with Hydraulic Tilt Control. Cutting angle adjustment, hydraulic tilt control Requires separate selective control valve. Total of three SCVs are required for operation. For 500 Series models. Requires separate selective control valve. Total of three SCVs are required for operation.	766.70

Code	Attachment Identifier	Description	List Price Suggested USD (\$)
	BE32041	ATTACHMENTS FOR FIELD CONVERSIONContinued Cutting angle adjustment, hydraulic tilt control Requires separate selective control valve. Total of three SCVs are required for operation. For 700 Series models. Requires separate selective control valve. Total of three SCVs are required for operation.	778.80
	BE23921	Cutting angle adjustment, turnbuckle top link	327.80
	CC104769	Gauge Shoe Extension - Four Required Used to increase maximum cutting height. Also requires the following items from Parts for installation: 8-19M7790 Bolts (M12 X 35) 8-14M7401 Lock Nuts For 500 or 700 Series models. Used to increase maximum cutting height. Also requires the following items from Parts for installation: 8-19M7790 Bolts (M12 X 35) 8-14M7401 Lock Nuts	37.30
	BE31182	Rotary stripper bundle	387.20
	AE54912	Conditioner Lower Roll Shield 1) Helps prevent wrapping of lower roll in heavy, viney type crops such as Cali or Star Grass. 2) Also requires the following items from Parts for installation: 2-19M7788 Hex Head Flange Bolt (M12 X 25) 2-E63527 Spinlock Nut (M12) 2-03M7197 Carriage Bolt (M12 X 25) 945 or 955 models. 1) Helps prevent wrapping of lower roll in heavy, viney type crops such as Cali or Star Grass. 2) Also requires the following items from Parts for installation: 2-19M7788 Hex Head Flange Bolt (M12 X 25) 2-E63527 Spinlock Nut (M12) 2-03M7197 Carriage Bolt (M12 X 25)	690.15
	BE23622	Drawbar Rubber Drawbar Shield "6" or "7" Series models.	60.50
	AE56235	Drivelines Front Yoke with Lockback Collar, 1-3/4 In. 1000 RPM Requires AC15878, Cross and Bearing Assembly from Parts. See Service Parts to confirm application. In case of conflicting information, Service Parts information supersedes that below. Requires AC15878, U-Joint Assembly from Parts. 945 or 955 models. Requires AC15878, U-Joint Assembly from Parts.	565.55
	AE54916	Front Yoke with Lockback Collar, 1-3/8 In. 1000 RPM Requires AC15878, Cross and Bearing Assembly from Parts. See Service Parts to confirm application. In case of conflicting information, Service Parts information supersedes that below. Requires AC15878, U-Joint Assembly from Parts. 945 or 955 models. Requires AC15878, U-Joint Assembly from Parts.	455.92

Code	Attachment Identifier	Description	List Price Suggested USD (\$)
		ATTACHMENTS FOR FIELD CONVERSIONContinued	
	TY15133	Fire Extinguisher Fire Extinguisher Mounting Bracket Required to mount TY25183 Fire Extinguisher. Also order (4) 37M7058 Self-Tapping Screws from Parts. Required for TY15132, TY15815, TY24793 or TY25183. Also order (4) 37M7058 Self-Tapping Screws from Parts.	64.16
	TY25183	Fire Extinguisher, Water Type (United States and Canada) Requires AFH207443 Mounting Bracket and 03M7184, (5) 14M7298, (4) 19M7407, and (4) 24M7024 to mount bracket. Requires TY15133, Mounting Bracket. Requires TY15133 Mounting Bracket and (4) 37M7058 Self-Tapping Screws from Parts.	167.86
	RE17282	Harnesses 7-terminal electrical outlet socket For 4000, 2010, 2510, 3010, 4010, 5010, 1020, 1520, 2020, 2520, 3020, 4020, 4320, 4520, 5020, 7020, 7520, 830, 1530, 2030, 2630, 4030, 4230, 4430, 4630, 6030, 8430, 8630, 2040, 2240, 2440, 2640, 2840, 2940, 4240, 4440, 4640, 4840, 8440, 8640, 2150, 2350, 2550, 2950, 3150, 2155, 2355, 2355N, 2555, 2955, 3055, 3155, 3255. For tractor with no rear electrical outlet for implements.	97.90
	BE31176	Hitches Ball-joint hitch and slip-on drawbar extension Gearcase must match RPM of tractor hookup. Also requires BE10055, 540 RPM tractor hookup for Ball-Joint Hitch. Used to convert standard tongue with Clevis Hitch. Gearcase must match RPM of tractor hookup for Ball-Joint Hitch. Used to convert standard tongue with 1000 RPM Clevis Hitch. Used to convert standard tongue with 1000 RPM Clevis Hitch. For 500 Series models. Gearcase must match RPM of tractor hookup. Also requires BE10056, 1000 RPM tractor hookup for Ball-Joint Hitch OR BE10055, 540 RPM tractor hookup for Ball-Joint Hitch. Used to convert standard tongue with Clevis Hitch.	678.70
	BE31153	Clevis hitch Gearcase must match RPM of tractor hookup. Also requires BE10057, 540 RPM tractor hookup for Clevis Hitch. Used to convert standard tongue with Ball-Joint Hitch and Drawbar Extension. Gearcase must match RPM of tractor hookup. Also requires BE10058, 1000 RPM tractor hookup for Clevis Hitch OR BE10057, 540 RPM tractor hookup for Clevis Hitch. Used to convert standard tongue with Ball-Joint Hitch and Drawbar Extension. Gearcase must match RPM of tractor hookup. Also requires BE10058, 1000 RPM tractor hookup for Clevis Hitch. Used to convert standard tongue with Ball-Joint Hitch and Drawbar Extension. For 500 Series models. Gearcase must match RPM of tractor hookup. Also requires BE10058, 1000 RPM tractor hookup for Clevis Hitch OR BE10057, 540 RPM tractor hookup for Clevis Hitch. Used to convert standard tongue with Ball-Joint Hitch and Drawbar Extension.	239.80
	PM03015	Quick Hitch Bushing - Two Required For 500 or 700 Series models. To adapt swivel hitch for use with quik-coupler.	11.60
	BE24260	Safety chain for towed equipment, 4535.924 kg (10,000 lb) Order from JD Ottumwa Works.	45.10

Code	Attachment Identifier	Description	List Price Suggested USD (\$)
	BE31086	ATTACHMENTS FOR FIELD CONVERSIONContinued Turn limiters, narrow For 500 Series models.	228.80
	BE31087	Turn limiters, wide For 500 Series models.	339.90
	BE32368	Miscellaneous Additional gauge shoes (quantity 2) Dealer installed. One set can be installed in outboard position. One set of shoes is factory installed (inboard mounted on all models). Can also be used as replacement sets.	678.70
	BE23877	Hose support for Quik-Coupler Helps to prevent damage to hoses when using Quik-Coupler.	122.10
	BE31163	Turn limiters, narrow	228.80
	BE31164	Turn limiters, wide	332.20
	BE31141	Universal Driveshaft, 540 RPM Hookup For 630, 635, 830, 835 Models. For use with 6R tractors that utilize the quick hitch and 2 pt.	855.80
	BE10056	Power Take-off (Pto) Driveline Power take-off (PTO) driveline, 34.925-mm (1 3/8-in.) 1000 rpm telescoping tractor hookup for ball-joint hitch Gearcase must match RPM of tractor hookup. Used to convert standard tongue with 1000 RPM Clevis Hitch. Used to convert standard tongue with 1000 RPM Clevis Hitch. For 530 or 535 models. Gearcase must match RPM of tractor hookup. Used to convert standard tongue with 1000 RPM Clevis Hitch.	781.00
	BE10058	Power take-off (PTO) driveline, 34.925-mm (1 3/8-in.) 1000 rpm telescoping tractor hookup for clevis hitch Gearcase must match RPM of Tractor Hookup. Used to convert standard tongue with 1000 RPM Ball-Joint Hitch and Drawbar Extension. Used to convert standard tongue with 1000 RPM Ball-Joint Hitch and Drawbar Extension. For 530 or 535 models. Gearcase must match RPM of Tractor Hookup. Used to convert standard tongue with 1000 RPM Ball-Joint Hitch and Drawbar Extension.	781.00
	BE32031	Power take-off (PTO) driveline, 34.925-mm (1 3/8-in.) 1000 rpm telescoping tractor hookup for swivel hitch For 530 or 535 models.	682.00
	BE32034	Rear power take-off (PTO) driveline, 1000 rpm with single constant-velocity (CV) u-joint For 530 or 535 models. Enables platform to be repositioned, under power, for limited amounts of time.	1,816.10
	BE32033	Rear power take-off (PTO) driveline, 1000 rpm with standard u-joints for standard tongue For 530 or 535 Side-Pull Mower-Conditioners.	852.50
	BE32035	Rear power take-off (PTO) driveline, 1000 rpm with standard u-joints for swivel tongue For 530 or 535 models.	852.50

635 Side-Pull Rotary Mower-Conditioner Continued

Code	Attachment Identifier	Description	List Price Suggested USD (\$)
	BE31142	ATTACHMENTS FOR FIELD CONVERSIONContinued Universal driveshaft, 1000 rpm hookup For 630, 635, 830, 835 Models. For use with 6R tractors that utilize the quick hitch and 2 pt.	855.80

635 Side-Pull Rotary Mower-ConditionerContinued THIS PAGE INTENTIONALLY LEFT BLANK

830 Center-Pivot Rotary Mower-Conditioner

Equipment for Base Machine

Impeller Conditioner or Urethane Roll Optional
9 Ft. 9 In. (3 m) Cutting Width
Low-Profile, Modular Cutterbar Made of
High-Strength Nodular Iron Castings
6 Shear-Protected Cutting Disks with
Replaceable Heat Treated Inserts
Two Reversible Cutting Knives per Disk
Replaceable Skid Plate Under Each
Cutting Disk
Adjustable Gauge Shoes
Impeller Conditioner:
45 Equally Spaced V-Tines
Two-Speed Conditioner Drive
Crank Adjustable
Conditioning Hood with Gauge
Ball-Joint Hitch and Slip-On Drawbar
Extension with Standard Tongue
1000 RPM ASAE Category 5 Telescoping
Hookup with Sliding Collar for
Tractors with 1-3/8 In. Diameter
PTO Shaft
Overrunning Driveline

3-V Power Band Belt Drive
No-Tools Cutterbar Flotation Adjustment
Screw-Type Jack
No-Tools Forming Shield Adjustment
Adjustable Cutterbar Angle - Turnbuckle
Two Wheels with 11L X 15,
8 PR Hi-Flotation Tires
Transport Lock (Tongue)
Hydraulic Cylinders (Both Lift and Pivot)
Hydraulic Platform Cylinder Lockouts
SMV Sign
Flashing Warning Lights
Safety Chain

For protection from thrown objects, it is required that this Mower-Conditioner be used with a tractor equipped with a complete operator enclosure.

Code	Attachment Identifier	Description	List Price Suggested USD (\$)
		Select One Code From Each Required Category	
		BASE MACHINE	
2160E		830 Center-Pivot Rotary Mower-Conditioner	36,054.00
		DESTINATION	
0202		North America United States	In Base Price
0184		Canada	No Added Cost
		OPERATOR'S MANUAL, DECALS, AND LANGUAGE	
0409		English (U.S. / Canada ONLY)	In Base Price
0443		English/Spanish (U.S. ONLY) English and Spanish operator manual and bilingual decals.	No Added Cost
0413		French (Canada ONLY) Text free decals and French operator manual.	No Added Cost
		PACKAGES	

Code	Attachment Identifier	Description	List Price Suggested USD (\$)
		PACKAGESContinued	
0902		Impeller Conditioner Packages 540 RPM Impeller Conditioner Package Codes 1000 and 1510 will automatically be added along with the associated incremental pricing for each. Requires manual selection from the Hitch; Tires and Wheels; and Cutterbar Angle sections.	No Added Cost
0901		1000 RPM Impeller Conditioner Package Codes 1000 and 1500 will automatically be added along with the associated incremental pricing for each. Requires manual selection from the Hitch; Tires and Wheels; and Cutterbar Angle sections.	In Base Price
0912		Roll Conditioner Packages 540 RPM Urethane Roll Conditioner Package Codes 1010 and 1510 will automatically be added along with the associated incremental pricing for each. Requires manual selection from the Hitch; Tires and Wheels; and Cutterbar Angle sections.	No Added Cost
0911		1000 RPM Urethane Roll Conditioner Package Codes 1010 and 1500 will automatically be added along with the associated incremental pricing for each. Requires manual selection from the Hitch; Tires and Wheels; and Cutterbar Angle sections.	No Added Cost
0922		540 RPM V10 Steel Roll Conditioner Package Order Code 1025 and 1510 will automatically be added along with the associated incremental pricing. Requires manual selection from Swivel Hitch section and Cutterbar Angle Adjustment section.	No Added Cost
0921		1000 RPM V10 Steel Roll Conditioner Package Order Code 1025 and 1500 will automatically be added along with the associated incremental pricing. Requires manual selection from Swivel Hitch section and Cutterbar Angle Adjustment section.	No Added Cost
		CONDITIONER	
1000		Impeller Conditioner	In Base Price
1010		Urethane Roll Conditioner 74 In. long with Recessed Intermittent Cleats - 10 In. Diameter. Quick-Adjust Roll Spacing. Adjustable Roll Pressure independent of Float Pressure.	1,646.00
1025		V10 Steel Roll Conditioner 74 In. (1878 mm) long with ten intermeshing flutes in V-pattern - 10 In. (254 mm) diameter Shaft drive to conditioner Quick-Adjust Roll Spacing Adjustable Roll Pressure Cushioned Roll Stops	2,342.00
		HOOKUP	
		Mower-Conditioner is shipped with Gearcase positioned to match the PTO Hookup ordered.	
		Gearcase speed CANNOT be converted.	
1500		1000 RPM Tractor Hookup, ASAE Category 5, 1-3/8 In. Diameter PTO Shaft	In Base Price

830 Center-Pivot Rotary Mower-Conditioner

Continued

Code	Attachment Identifier	Description	List Price Suggested USD (\$)
1510		HOOKUPContinued 540 RPM Tractor Hookup, ASAE Category 5, 1-3/8 In. Diameter PTO Shaft Not compatible with Swivel Hitch Code 2520.	302.00
		TONGUE AND HITCH	
		Turn Limiters, order code 9000 or 9001, may be required for tractors having a hitch point beyond the rear drive wheels; EXCLUDING machines equipped with Rockshaft Swivel Hitches. See "Attachments - Order as Desired" or Agricultural Sales Manual for additional ordering information.	
2500		Ball-Joint Hitch and Slip-On Drawbar Extension with Standard Tongue 1) Code 2500 includes a 10,000 lb. (45kN) Safety Chain to be used as an Auxiliary Attaching System to the tractor. 2) CANNOT be converted to Rockshaft Swivel Hitch.	In Base Price
2520		Rockshaft Swivel Hitch and Tongue 1) Code 2520 is for Category 2 or 3N, three-point hitch with or without Quik-Coupler. 2) Includes Downstop Chain. 3) CANNOT be converted to Drawbar Ball-Joint Hitch.	1,705.00
		WHEELS AND TIRES	
4000		11L X 15, 8 PR Hi-Flotation Wheels and Tires	In Base Price
4010		31 X 13.5-15, 8 PR Hi-Flotation Wheels and Tires	562.00
		ANGLE ADJUSTMENT	
5000		Turnbuckle Cutterbar Angle Adjustment	In Base Price
5010		Hydraulic Tilt Control - Independent Requires separate selective control valve. Total of Three SCVs are required for operation.	377.00
		WINDROW DISTRIBUTION KIT	
8300		Impeller Conditioner - Windrow Distribution Kit The Wide Swath Kit consists of a series of four steel fins that are bolted to the bottom side of the swath board and is designed to spread the swath wider than the base configuration of the machine.	245.00
8305		Roll Conditioner - Windrow Distribution Kit The Wide Swath Kit consists of a series of six steel fins that are bolted to the bottom side of the swath board and is designed to spread the swath wider than the base configuration of the machine.	245.00
		HITCHES	
9000		Turn Limiters, Narrow	208.00
9001		Turn Limiters, Wide	302.00

CUSTOMER GOLD KEY PROGRAMS

The Gold Key Customer Experience Tour is a personal guided tour that provides you with the unique opportunity to watch a machine similar to the one you are purchasing during its final stages of manufacturing. This tour can be scheduled by visiting goldkey.deere.com, a part of

			List Price
Code	Attachment Identifier	Description	Suggested USD (\$)
		CUSTOMER GOLD KEY PROGRAMSContinued the Dealer Advertising Resources site.	
		ATTACHMENTS FOR FIELD CONVERSION	
	AFH200183	Angle Adjustment Cutting Angle Adjustment, Turnbuckle Top Link For 500 Series models.	298.96
	BE32046	Cutting angle adjustment, hydraulic tilt control Requires separate selective control valve. Three SCVs are required when machine is equipped with Hydraulic Tilt Control. 945 or 955 models. Requires separate selective control valve. Three SCVs are required when machine is equipped	774.40
	DE22040	with Hydraulic Tilt Control.	700 70
	BE32040	Cutting angle adjustment, hydraulic tilt control Requires separate selective control valve. Total of three SCVs are required for operation. For 500 Series models. Requires separate selective control valve. Total of three SCVs are required for operation.	766.70
	BE32041	Cutting angle adjustment, hydraulic tilt control Requires separate selective control valve. Total of three SCVs are required for operation. For 700 Series models. Requires separate selective control valve. Total of three SCVs are required for operation.	778.80
	BE23921	Cutting angle adjustment, turnbuckle top link	327.80
	CC104769	Gauge Shoe Extension - Four Required Used to increase maximum cutting height. Also requires the following items from Parts for installation: 8-19M7790 Bolts (M12 X 35) 8-14M7401 Lock Nuts For 500 or 700 Series models. Used to increase maximum cutting height. Also requires the following items from Parts for installation: 8-19M7790 Bolts (M12 X 35) 8-14M7401 Lock Nuts	37.30
	BE31182	Rotary stripper bundle	387.20
	AE54912	Conditioner Lower Roll Shield 1) Helps prevent wrapping of lower roll in heavy, viney type crops such as Cali or Star Grass. 2) Also requires the following items from Parts for installation: 2-19M7788 Hex Head Flange Bolt (M12 X 25) 2-E63527 Spinlock Nut (M12) 2-03M7197 Carriage Bolt (M12 X 25) 945 or 955 models. 1) Helps prevent wrapping of lower roll in heavy, viney type crops such as Cali or Star Grass. 2) Also requires the following items from Parts for installation: 2-19M7788 Hex Head Flange Bolt (M12 X 25) 2-E63527 Spinlock Nut (M12) 2-03M7197 Carriage Bolt (M12 X 25)	690.15

Code	Attachment Identifier	Description	List Price Suggested USD (\$)
		ATTACHMENTS FOR FIELD CONVERSIONContinued	
	BE23622	Drawbar Rubber Drawbar Shield "6" or "7" Series models.	60.50
	AE54916	Drivelines Front Yoke with Lockback Collar, 1-3/8 In. 1000 RPM See Service Parts to confirm application. In case of conflicting information, Service Parts information supersedes that below.	455.92
	TY15133	Fire Extinguisher Fire Extinguisher Mounting Bracket Required to mount TY25183 Fire Extinguisher. Also order (4) 37M7058 Self-Tapping Screws from Parts. Required for TY15132, TY15815, TY24793 or TY25183. Also order (4) 37M7058 Self-Tapping Screws from Parts.	64.16
	TY25183	Fire Extinguisher, Water Type (United States and Canada) Requires AFH207443 Mounting Bracket and 03M7184, (5) 14M7298, (4) 19M7407, and (4) 24M7024 to mount bracket. Requires TY15133, Mounting Bracket. Requires TY15133 Mounting Bracket and (4) 37M7058 Self-Tapping Screws from Parts.	167.86
	RE17282	Harnesses 7-terminal electrical outlet socket For 4000, 2010, 2510, 3010, 4010, 5010, 1020, 1520, 2020, 2520, 3020, 4020, 4320, 4520, 5020, 7020, 7520, 830, 1530, 2030, 2630, 4030, 4230, 4430, 4630, 6030, 8430, 8630, 2040, 2240, 2440, 2640, 2840, 2940, 4240, 4440, 4640, 4840, 8440, 8640, 2150, 2350, 2550, 2950, 3150, 2155, 2355, 2355N, 2555, 2955, 3055, 3155, 3255. For tractor with no rear electrical outlet for implements.	97.90
	PM03015	Hitches Quick Hitch Bushing - Two Required For 500 or 700 Series models. To adapt swivel hitch for use with quik-coupler.	11.60
	BE24260	Safety chain for towed equipment, 4535.924 kg (10,000 lb) Order from JD Ottumwa Works.	45.10
	BE32368	Miscellaneous Additional gauge shoes (quantity 2) Dealer installed. One set can be installed in outboard position. One set of shoes is factory installed (inboard mounted on all models). Can also be used as replacement sets.	678.70
	BE23877	Hose support for Quik-Coupler Helps to prevent damage to hoses when using Quik-Coupler.	122.10
	BE31163	Turn limiters, narrow	228.80
	BE31164	Turn limiters, wide	332.20

Code	Attachment Identifier	Description	List Price Suggested USD (\$)
	BE31141	ATTACHMENTS FOR FIELD CONVERSIONContinued Universal Driveshaft, 540 RPM Hookup For 630, 635, 830, 835 Models. For use with 6R tractors that utilize the quick hitch and 2 pt.	855.80
	BE31142	Power Take-off (Pto) Driveline Universal driveshaft, 1000 rpm hookup For 630, 635, 830, 835 Models. For use with 6R tractors that utilize the quick hitch and 2 pt.	855.80

835 Center-Pivot Rotary Mower-Conditioner

Equipment for Base Machine

Impeller Conditioner or Urethane Roll Optional 11 Ft. 6 In. (3.5 m) Cutting Width Low-Profile, Modular Cutterbar Made of High-Strength Nodular Iron Castings 7 Shear-Protected Cutting Disks with Replaceable Heat Treated Inserts Two Reversible Cutting Knives per Disk Replaceable Skid Plate Under Each Cutting Disk Adjustable Gauge Shoes Impeller Conditioner:
57 Equally Spaced V-Tines
Two-Speed Conditioner Drive Crank Adjustable Conditioning Hood with Gauge Ball-Joint Hitch and Slip-On Drawbar Extension with Standard Tongue 1000 RPM ASAE Category 5 Telescoping Hookup with Sliding Collar for Tractors with 1-3/8 In. Diameter PTO Shaft

Overrunning Driveline
3-V Power Band Belt Drive
No-Tools Forming Shield Adjustment
Screw-Type Jack
No-Tools Forming Shield Adjustment
Adjustable Cutterbar Angle - Turnbuckle
Two Wheels with 1LL X 15,
8 PR Hi-Flotation Tires
Transport Lock (Tongue)
Hydraulic Cylinders (Both Lift and Pivot)
Hydraulic Platform Cylinder Lockouts
SMV Sign
Flashing Warning Lights
Safety Chain

For protection from thrown objects, it is required that this Mower-Conditioner be used with a tractor equipped with a complete operator enclosure.

Code	Attachment Identifier	Description	List Price Suggested USD (\$)
		Select One Code From Each Required Category	
		BASE MACHINE	
2170E		835 Center-Pivot Rotary Mower-Conditioner	38,960.00
		DESTINATION	
0202		North America United States	In Base Price
0184		Canada	No Added Cost
		OPERATOR'S MANUAL, DECALS, AND LANGUAGE	
0409		English (U.S. / Canada ONLY)	In Base Price
0443		English/Spanish (U.S. ONLY) English and Spanish operator manual and bilingual decals.	No Added Cost
0413		French (Canada ONLY) Text free decals and French operator manual.	No Added Cost
		PACKAGES	

Code	Attachment Identifier	Description	List Price Suggested USD (\$)
		PACKAGESContinued	
0901		Impeller Conditioner Packages 1000 RPM Impeller Conditioner Package Code 1000 will automatically be added along with the associated incremental pricing. Requires manual selection from the Hitch; Tires and Wheels; and Cutterbar Angle sections.	In Base Price
0911		Roll Conditioner Packages 1000 RPM Urethane Roll Conditioner Package Code 1010 will automatically be added along with the associated incremental pricing. Requires manual selection from the Hitch; Tires and Wheels; and Cutterbar Angle sections.	No Added Cost
0921		1000 RPM V10 Steel Roll Conditioner Package Code 1025 will automatically be added along with the associated incremental pricing. Requires manual selection from the Hitch; Tires and Wheels; Cutterbar Angle; and Rear Powerline sections.	No Added Cost
		CONDITIONER	
1000		Impeller Conditioner	In Base Price
1010		Urethane Roll Conditioner 93 In. Long with recessed intermittent Cleats - 10 In. Diameter. Quick-Adjust Roll Spacing. Adjustable Roll Pressure independent of Float Pressure.	1,996.00
1025		V10 Steel Roll Conditioner 93 In. (2362 mm) long with ten intermeshing flutes in V-pattern - 10 In. (254 mm) diameter Shaft drive to conditioner Quick-Adjust Roll Spacing Adjustable Roll Pressure Cushioned Roll Stops	2,868.00
		TONGUE AND HITCH	
		Turn Limiters, order code 9000 or 9001, may be required for tractors having a hitch point beyond the rear drive wheels; EXCLUDING machines equipped with Rockshaft Swivel Hitches. See "Attachments - Order as Desired" or Agricultural Sales Manual for additional ordering information.	
2500		Ball-Joint Hitch and Slip-On Drawbar Extension with Standard Tongue 1) Code 2500 includes a 10,000 lb. (45kN) Safety Chain to be used as an Auxiliary Attaching System to the tractor. 2) CANNOT be converted to Rockshaft Swivel Hitch.	In Base Price
2520		Rockshaft Swivel Hitch and Tongue 1) Code 2520 is for Category 2 or 3N, three-point hitch with or without Quik-Coupler. 2) Includes Downstop Chain. 3) CANNOT be converted to Drawbar Ball-Joint Hitch.	1,705.00
		WHEELS AND TIRES	
4000		11L X 15, 8 PR Hi-Flotation Wheels and Tires	In Base Price
4010		31 X 13.5-15, 8 PR Hi-Flotation Wheels and Tires	562.00

Code	Attachment Identifier	Description	List Price Suggested USD (\$)
		ANGLE ADJUSTMENT	
5000		Turnbuckle Cutterbar Angle Adjustment	In Base Price
5010		Hydraulic Tilt Control - Independent Requires separate selective control valve. Total of Three SCVs are required for operation.	377.00
		WINDROW DISTRIBUTION KIT	
8300		Impeller Conditioner - Windrow Distribution Kit The Wide Swath Kit consists of a series of six steel fins that are bolted to the bottom side of the swath board and is designed to spread the swath wider than the base configuration of the machine.	245.00
8305		Roll Conditioner - Windrow Distribution Kit The Wide Swath Kit consists of a series of eight steel fins that are bolted to the bottom side of the swath board and is designed to spread the swath wider than the base configuration of the machine.	245.00
		HITCHES	
9000		Turn Limiters, Narrow	208.00
9001		Turn Limiters, Wide	302.00
		CUSTOMER GOLD KEY PROGRAMS	
		The Gold Key Customer Experience Tour is a personal guided tour that provides you with the unique opportunity to watch a machine similar to the one you are purchasing during its final stages of manufacturing. This tour can be scheduled by visiting goldkey.deere.com, a part of the Dealer Advertising Resources site.	
		ATTACHMENTS FOR FIELD CONVERSION	
	AFH200183	Angle Adjustment Cutting Angle Adjustment, Turnbuckle Top Link For 500 Series models.	298.96
	DC200311	Cutting Angle Adjustment, Turnbuckle Top Link For 700 Series models.	211.84
	BE32046	Cutting angle adjustment, hydraulic tilt control Requires separate selective control valve. Three SCVs are required when machine is equipped with Hydraulic Tilt Control. 945 or 955 models. Requires separate selective control valve. Three SCVs are required when machine is equipped with Hydraulic Tilt Control.	774.40
	BE32040	Cutting angle adjustment, hydraulic tilt control Requires separate selective control valve. Total of three SCVs are required for operation. For 500 Series models. Requires separate selective control valve. Total of three SCVs are required for operation.	766.70
	BE32041	Cutting angle adjustment, hydraulic tilt control Requires separate selective control valve. Total of three SCVs are required for operation. For 700 Series models. Requires separate selective control valve. Total of three SCVs are required for operation.	778.80

Code	Attachment Identifier	Description	List Price Suggested USD (\$)
	CC104769	ATTACHMENTS FOR FIELD CONVERSIONContinued Gauge Shoe Extension - Four Required Used to increase maximum cutting height. Also requires the following items from Parts for installation: 8-19M7790 Bolts (M12 X 35) 8-14M7401 Lock Nuts For 500 or 700 Series models. Used to increase maximum cutting height. Also requires the following items from Parts for installation: 8-19M7790 Bolts (M12 X 35) 8-14M7401 Lock Nuts	37.30
	AE54912	Conditioner Lower Roll Shield 1) Helps prevent wrapping of lower roll in heavy, viney type crops such as Cali or Star Grass. 2) Also requires the following items from Parts for installation: 2-19M7788 Hex Head Flange Bolt (M12 X 25) 2-E63527 Spinlock Nut (M12) 2-03M7197 Carriage Bolt (M12 X 25) 945 or 955 models. 1) Helps prevent wrapping of lower roll in heavy, viney type crops such as Cali or Star Grass. 2) Also requires the following items from Parts for installation: 2-19M7788 Hex Head Flange Bolt (M12 X 25) 2-E63527 Spinlock Nut (M12) 2-03M7197 Carriage Bolt (M12 X 25)	690.15
	BE23622	Drawbar Rubber Drawbar Shield "6" or "7" Series models.	60.50
	AE56235	Drivelines Front Yoke with Lockback Collar, 1-3/4 In. 1000 RPM Requires AC15878, Cross and Bearing Assembly from Parts. See Service Parts to confirm application. In case of conflicting information, Service Parts information supersedes that below. Requires AC15878, U-Joint Assembly from Parts. 945 or 955 models. Requires AC15878, U-Joint Assembly from Parts.	565.55
	AE54916	Front Yoke with Lockback Collar, 1-3/8 In. 1000 RPM Requires AC15878, Cross and Bearing Assembly from Parts. See Service Parts to confirm application. In case of conflicting information, Service Parts information supersedes that below. Requires AC15878, U-Joint Assembly from Parts. 945 or 955 models. Requires AC15878, U-Joint Assembly from Parts.	455.92
	TY15133	Fire Extinguisher Fire Extinguisher Mounting Bracket Required to mount TY25183 Fire Extinguisher. Also order (4) 37M7058 Self-Tapping Screws from Parts. Required for TY15132, TY15815, TY24793 or TY25183. Also order (4) 37M7058 Self-Tapping Screws from Parts.	64.16

	Attachment		List Price Suggested
Code	Identifier	Description	USD (\$)
	TY25183	ATTACHMENTS FOR FIELD CONVERSIONContinued Fire Extinguisher, Water Type (United States and Canada) Requires AFH207443 Mounting Bracket and 03M7184, (5) 14M7298, (4) 19M7407, and (4) 24M7024 to mount bracket. Requires TY15133, Mounting Bracket. Requires TY15133 Mounting Bracket and (4) 37M7058 Self-Tapping Screws from Parts.	167.86
	RE17282	Harnesses 7-terminal electrical outlet socket For 4000, 2010, 2510, 3010, 4010, 5010, 1020, 1520, 2020, 2520, 3020, 4020, 4320, 4520, 5020, 7020, 7520, 830, 1530, 2030, 2630, 4030, 4230, 4430, 4630, 6030, 8430, 8630, 2040, 2240, 2440, 2640, 2840, 2940, 4240, 4440, 4640, 4840, 8440, 8640, 2150, 2350, 2550, 2950, 3150, 2155, 2355, 2355N, 2555, 2955, 3055, 3155, 3255. For tractor with no rear electrical outlet for implements.	97.90
	BE31153	Hitches Clevis hitch Gearcase must match RPM of tractor hookup. Also requires BE10057, 540 RPM tractor hookup for Clevis Hitch. Used to convert standard tongue with Ball-Joint Hitch and Drawbar Extension. Gearcase must match RPM of tractor hookup for Clevis Hitch OR BE10057, 540 RPM tractor hookup for Clevis Hitch OR BE10057, 540 RPM tractor hookup for Clevis Hitch. Used to convert standard tongue with Ball-Joint Hitch and Drawbar Extension. Gearcase must match RPM of tractor hookup. Also requires BE10058, 1000 RPM tractor hookup for Clevis Hitch. Used to convert standard tongue with Ball-Joint Hitch and Drawbar Extension. For 500 Series models. Gearcase must match RPM of tractor hookup. Also requires BE10058, 1000 RPM tractor hookup for Clevis Hitch OR BE10057, 540 RPM tractor hookup for Clevis Hitch OR December 1970 Clevis Hitch. Used to convert standard tongue with Ball-Joint Hitch and Drawbar Extension.	239.80
	PM03015	Quick Hitch Bushing - Two Required For 500 or 700 Series models. To adapt swivel hitch for use with quik-coupler.	11.60
	BE24260	Safety chain for towed equipment, 4535.924 kg (10,000 lb)	45.10
	BE31086	Turn limiters, narrow For 500 Series models.	228.80
	BE31087	Turn limiters, wide For 500 Series models.	339.90
	BE32368	Miscellaneous Additional gauge shoes (quantity 2) Dealer installed. One set can be installed in outboard position. One set of shoes is factory installed (inboard mounted on all models). Can also be used as replacement sets.	678.70
	BE32358	Gauge rollers (quantity 2) Dealer installed. One set can be installed in outboard position only. Dealer installed, outboard position. If desired, order additional gauge roller set BE32358 to replace inboard mounted gauge shoes. Dealer Installed, can replace gauge shoes.	1,965.70
	BE23877	Hose support for Quik-Coupler Helps to prevent damage to hoses when using Quik-Coupler.	122.10

Code	Attachment Identifier	Description	List Price Suggested USD (\$)
	BE32383	ATTACHMENTS FOR FIELD CONVERSIONContinued Non clog guards 5.4864 m (18 ft.) These are in addition to or for replacement of pointed guards in base equipment. Dealer Installed. It is in addition to or for replacement of pointed guards in base equipment.	3,100.90
	BE32526	Service Side Sheet Kit Replacement Side Sheet for 946, 995 Mower Conditioners.	479.60
	BE32535	Service Side Sheet Kit Replacement Side Sheet for 946, 995 Mower Conditioners.	479.60
	BE32527	Service Side Sheet Kit Replacement Side Sheet for 946, 995 Mower Conditioners.	154.00
	BE32534	Service Side Sheet Kit - LH Replacement Side Sheet for 946 and 956 Mowers.	466.40
	BE32399	Tall crop divider Dealer installed. Includes left and right side crop dividers, hardware, and extensions to raise knock down bar for harvesting tall crops.	837.10
	BE31163	Turn limiters, narrow	228.80
	BE31164	Turn limiters, wide	332.20
	BE31141	Universal Driveshaft, 540 RPM Hookup For 630, 635, 830, 835 Models. For use with 6R tractors that utilize the quick hitch and 2 pt.	855.80
	BE31142	Power Take-off (Pto) Driveline Universal driveshaft, 1000 rpm hookup For 630, 635, 830, 835 Models. For use with 6R tractors that utilize the quick hitch and 2 pt.	855.80

835 Center-Pivot Rotary Mower-Conditioner PR

Equipment for Base Machine

Impeller Conditioner
11 Ft. 6 In. (3.5 m) Cutting Width
Low-Profile, Modular Cutterbar
Made of High-Strength Nodular
Iron Castings
7 Shear-Protected Cutting
Disks with Replaceable Heat
Treated Inserts
Two Reversible Cutting Knives
per Disk
Replaceable Skid Plate Under
Each Cutting Disk
Adjustable Gauge Shoes
Impeller Conditioner:
57 Equally Spaced V-Tines
Two-Speed Conditioner Drive
Crank Adjustable
Conditioning Hood with Gauge
Ball-Joint Hitch and Slip-On Drawbar
Extension with Standard Tongue
1000 RPM ASAE Category 5 Telescoping
Hookup with Sliding Collar for

Tractors with 1-3/8 In. Diameter PTO Shaft
Overrunning Driveline
3-V Power Band Belt Drive
No-Tools Forming Shield Adjustment
Screw-Type Jack
No-Tools Forming Shield Adjustment
Adjustable Cutterbar Angle - Turnbuckle
Two Wheels with 11L X 15,
8 PR Hi-Flotation Tires
Transport Lock (Tongue)
Hydraulic Cylinders (Both Lift and Pivot)
Hydraulic Platform Cylinder Lockouts
SMV Sign
Flashing Warning Lights
Safety Chain

Code	Attachment Identifier	Description	List Price Suggested USD (\$)
		Select One Code From Each Required Category	
		BASE MACHINE	
2171E		835 Center-Pivot Rotary Mower-Conditioner PR	38,960.00
		DESTINATION	_
0202		North America United States	In Base Price
0184		Canada	No Added Cost
		OPERATOR'S MANUAL, DECALS, AND LANGUAGE	
0409		English (U.S. / Canada ONLY)	In Base Price
0413		French (Canada ONLY) Text free decals and French operator manual.	No Added Cost
		PACKAGES	
0850		Rotary Mower-Conditioner PR Packages 1000 RPM Impeller Conditioner Package Code 1000 will automatically be added along with the associated incremental pricing. Requires manual selection from the Hitch; Tires and Wheels; and Cutterbar Angle sections.	In Base Price
		CONDITIONER	
1000		Impeller Conditioner	In Base Price

Code	Attachment Identifier	Description	List Price Suggested USD (\$)
		CONDITIONERContinued	
		TONOUE AND LUTOU	
		TONGUE AND HITCH Turn Limiters, order code 9000 or 9001, may be required for tractors having a hitch point beyond the rear drive wheels; EXCLUDING machines equipped with Rockshaft Swivel Hitches. See "Attachments - Order as Desired" or Agricultural Sales Manual for additional ordering information.	
2500		Ball-Joint Hitch and Slip-On Drawbar Extension with Standard Tongue 1) Code 2500 includes a 10,000 lb. (45kN) Safety Chain to be used as an Auxiliary Attaching System to the tractor. 2) CANNOT be converted to Rockshaft Swivel Hitch.	In Base Price
2520		Rockshaft Swivel Hitch and Tongue 1) Code 2520 is for Category 2 or 3N, three-point hitch with or without Quik-Coupler. 2) Includes Downstop Chain. 3) CANNOT be converted to Drawbar Ball-Joint Hitch.	1,705.00
		WHEELS AND TIRES	
4000		11L X 15, 8 PR Hi-Flotation Wheels and Tires	In Base Price
4010		31 X 13.5-15, 8 PR Hi-Flotation Wheels and Tires	562.00
		ANGLE ADJUSTMENT	
5000		Turnbuckle Cutterbar Angle Adjustment	In Base Price
5010		Hydraulic Tilt Control - Independent Requires separate selective control valve. Total of Three SCVs are required for operation.	377.00
		ATTACHMENTS FOR FIELD CONVERSION	
	AFH200183	Angle Adjustment Cutting Angle Adjustment, Turnbuckle Top Link For 500 Series models.	298.96
	BE32046	Cutting angle adjustment, hydraulic tilt control Requires separate selective control valve. Three SCVs are required when machine is equipped with Hydraulic Tilt Control. 945 or 955 models. Requires separate selective control valve. Three SCVs are required when machine is equipped with Hydraulic Tilt Control.	774.40
	BE32040	Cutting angle adjustment, hydraulic tilt control Requires separate selective control valve. Total of three SCVs are required for operation. For 500 Series models. Requires separate selective control valve. Total of three SCVs are required for operation.	766.70
	BE32041	Cutting angle adjustment, hydraulic tilt control Requires separate selective control valve. Total of three SCVs are required for operation. For 700 Series models. Requires separate selective control valve. Total of three SCVs are required for operation.	778.80

Code	Attachment Identifier	Description	List Price Suggested USD (\$)
		ATTACHMENTS FOR FIELD CONVERSIONContinued	
	AE54912	Conditioner Lower Roll Shield 1) Helps prevent wrapping of lower roll in heavy, viney type crops such as Cali or Star Grass. 2) Also requires the following items from Parts for installation: 2-19M7788 Hex Head Flange Bolt (M12 X 25) 2-E63527 Spinlock Nut (M12) 2-03M7197 Carriage Bolt (M12 X 25) 945 or 955 models. 1) Helps prevent wrapping of lower roll in heavy, viney type crops such as Cali or Star Grass. 2) Also requires the following items from Parts for installation: 2-19M7788 Hex Head Flange Bolt (M12 X 25) 2-E63527 Spinlock Nut (M12) 2-03M7197 Carriage Bolt (M12 X 25)	690.15
	BE23622	Drawbar Rubber Drawbar Shield "6" or "7" Series models.	60.50
	AE56235	Drivelines Front Yoke with Lockback Collar, 1-3/4 In. 1000 RPM Requires AC15878, Cross and Bearing Assembly from Parts. See Service Parts to confirm application. In case of conflicting information, Service Parts information supersedes that below. Requires AC15878, U-Joint Assembly from Parts. 945 or 955 models. Requires AC15878, U-Joint Assembly from Parts.	565.55
	AE54916	Front Yoke with Lockback Collar, 1-3/8 In. 1000 RPM Requires AC15878, Cross and Bearing Assembly from Parts. See Service Parts to confirm application. In case of conflicting information, Service Parts information supersedes that below. Requires AC15878, U-Joint Assembly from Parts. 945 or 955 models. Requires AC15878, U-Joint Assembly from Parts.	455.92
	TY15133	Fire Extinguisher Fire Extinguisher Mounting Bracket Required to mount TY25183 Fire Extinguisher. Also order (4) 37M7058 Self-Tapping Screws from Parts. Required for TY15132, TY15815, TY24793 or TY25183. Also order (4) 37M7058 Self-Tapping Screws from Parts.	64.16
	TY25183	Fire Extinguisher, Water Type (United States and Canada) Requires AFH207443 Mounting Bracket and 03M7184, (5) 14M7298, (4) 19M7407, and (4) 24M7024 to mount bracket. Requires TY15133, Mounting Bracket. Requires TY15133 Mounting Bracket and (4) 37M7058 Self-Tapping Screws from Parts.	167.86
	RE17282	Harnesses 7-terminal electrical outlet socket For 4000, 2010, 2510, 3010, 4010, 5010, 1020, 1520, 2020, 2520, 3020, 4020, 4320, 4520, 5020, 7020, 7520, 830, 1530, 2030, 2630, 4030, 4230, 4430, 4630, 6030, 8430, 8630, 2040, 2240, 2440, 2640, 2840, 2940, 4240, 4440, 4640, 4840, 8440, 8640, 2150, 2350, 2550, 2950, 3150, 2155, 2355, 2355N, 2555, 2955, 3055, 3155, 3255. For tractor with no rear electrical outlet for implements.	97.90

Code	Attachment Identifier	Description	List Price Suggested USD (\$)
		ATTACHMENTS FOR FIELD CONVERSIONContinued	
	BE31153	Hitches Clevis hitch Gearcase must match RPM of tractor hookup. Also requires BE10057, 540 RPM tractor hookup for Clevis Hitch. Used to convert standard tongue with Ball-Joint Hitch and Drawbar Extension. Gearcase must match RPM of tractor hookup. Also requires BE10058, 1000 RPM tractor hookup for Clevis Hitch OR BE10057, 540 RPM tractor hookup for Clevis Hitch. Used to convert standard tongue with Ball-Joint Hitch and Drawbar Extension. Gearcase must match RPM of tractor hookup. Also requires BE10058, 1000 RPM tractor hookup for Clevis Hitch. Used to convert standard tongue with Ball-Joint Hitch and Drawbar Extension. For 500 Series models. Gearcase must match RPM of tractor hookup. Also requires BE10058, 1000 RPM tractor hookup for Clevis Hitch OR BE10057, 540 RPM tractor hookup for Clevis Hitch. Used to convert standard tongue with Ball-Joint Hitch and Drawbar Extension.	239.80
	PM03015	Quick Hitch Bushing - Two Required For 500 or 700 Series models. To adapt swivel hitch for use with quik-coupler.	11.60
	BE24260	Safety chain for towed equipment, 4535.924 kg (10,000 lb) Order from JD Ottumwa Works.	45.10
	BE31086	Turn limiters, narrow For 500 Series models.	228.80
	BE31087	Turn limiters, wide For 500 Series models.	339.90
	BE32368	Miscellaneous Additional gauge shoes (quantity 2) Dealer installed. One set can be installed in outboard position. One set of shoes is factory installed (inboard mounted on all models). Can also be used as replacement sets.	678.70
	BE32358	Gauge rollers (quantity 2) Dealer installed. One set can be installed in outboard position only. Dealer installed, outboard position. If desired, order additional gauge roller set BE32358 to replace inboard mounted gauge shoes. Dealer Installed, can replace gauge shoes.	1,965.70
	BE23877	Hose support for Quik-Coupler Helps to prevent damage to hoses when using Quik-Coupler.	122.10
	BE32383	Non clog guards 5.4864 m (18 ft.) These are in addition to or for replacement of pointed guards in base equipment. Dealer Installed. It is in addition to or for replacement of pointed guards in base equipment.	3,100.90
	BE32526	Service Side Sheet Kit Replacement Side Sheet for 946, 995 Mower Conditioners.	479.60
	BE32535	Service Side Sheet Kit Replacement Side Sheet for 946, 995 Mower Conditioners.	479.60
	BE32527	Service Side Sheet Kit Replacement Side Sheet for 946, 995 Mower Conditioners.	154.00

Code	Attachment Identifier	Description	List Price Suggested USD (\$)
	BE32534	ATTACHMENTS FOR FIELD CONVERSIONContinued Service Side Sheet Kit - LH Replacement Side Sheet for 946 and 956 Mowers.	466.40
	BE32399	Tall crop divider Dealer installed. Includes left and right side crop dividers, hardware, and extensions to raise knock down bar for harvesting tall crops.	837.10
	BE31163	Turn limiters, narrow	228.80
	BE31164	Turn limiters, wide	332.20
	BE31141	Universal Driveshaft, 540 RPM Hookup For 630, 635, 830, 835 Models. For use with 6R tractors that utilize the quick hitch and 2 pt.	855.80
	BE31142	Power Take-off (Pto) Driveline Universal driveshaft, 1000 rpm hookup For 630, 635, 830, 835 Models. For use with 6R tractors that utilize the quick hitch and 2 pt.	855.80

835 Center-Pivot Rotary Mower-Conditioner PR Continued THIS PAGE INTENTIONALLY LEFT BLANK

946 Center-Pivot Rotary Mower-Conditioner

Equipment for Base Machine

Impeller conditioner - Urethane, V10 steel or Tri-Lobe steel roll optional Center-pivot design 4.0 m (13 ft) cutting width Low-profile, modular cutterbar made of high-strength nodular iron castings 8 shear-protected cutting disks with replaceable heat treated inserts Two reversible cutting knives per disk Replaceable skid plate under each cutting disk Mechanical drive 1000 RPM ASAE Category 5 telescoping tractor hookup with lock back collar for tractors with 1.59 cm (1-3/8 in.) diameter power take-off (PTO) shaft Overrunning driveline 3-V power band belt drive Two wheels with 12.5L x 15, 8PR hi-flotation tires Right-hand and left-hand adjustable gauge shoes Quick-adjust platform float Swivel hitch (compatible with Category 2 or 3N, three-point hitch with or without quik-coupler)

Adjustable cutterbar angle
Hydraulic cylinders (both lift and pivot)
Adjustable swathboard
Transport lock (tongue)
Platform cylinder locks
Slow-moving vehicle (SMV) sign
Transport warning lights
Impeller Conditioner:
Two-speed conditioner drive
4-V power band belt drive
72 V-shaped tines
Lever adjustable conditioning hood
For protection from thrown objects, it is required
that this Mower-Conditioner be used with a tractor
equipped with a complete operator enclosure.

Code	Attachment Identifier	Description	List Price Suggested USD (\$)
		Select One Code From Each Required Category	
		BASE MACHINE	
		EX-WORKS Ottumwa, Iowa This note was created to enable step forward 8/20/18. LG50678. Please delete.	
1435E		946 Center-Pivot Rotary Mower-Conditioner The above specifications are indicative of the base feature machine only and may differ if alternative options / attachments are ordered.	45,592.00
		Pricing and Specifications are Subject to Change without Notice.	
		DESTINATION	
0202		North America United States	In Base Price
0184		Canada	No Added Cost
		OPERATOR'S MANUAL, DECALS, AND LANGUAGE	
0409		English (United States and Canada ONLY)	In Base Price
0443		English/Spanish (United States ONLY) English and Spanish operator manual and bilingual decals.	No Added Cost
0413		French (Canada ONLY) French operator manual and text free decal.	No Added Cost
		PACKAGES	

Code	Attachment Identifier	Description	List Price Suggested USD (\$)
0901		PACKAGESContinued Impeller conditioner package Order Code 1000 will automatically be added along with the associated incremental pricing. Requires manual selection from swivel hitch section and cutterbar angle adjustment section.	No Added Cost
0911		Urethane roll conditioner package Order Code 1010 will automatically be added along with the associated incremental pricing. Requires manual selection from swivel hitch section and cutterbar angle adjustment section.Order Code 1010 will automatically be added along with the associated incremental pricing. Requires manual selection from swivel hitch section and cutterbar angle adjustment section.	No Added Cost
0921		V-10 steel roll conditioner package Order Code 1025 will automatically be added along with the associated incremental pricing. Requires manual selection from swivel hitch section and cutterbar angle adjustment section.	No Added Cost
0931		Tri-Lobe steel roll conditioner package Order Code 1030 will automatically be added along with the associated incremental pricing. Requires manual selection from swivel hitch section and cutterbar angle adjustment section.	No Added Cost
		CONDITIONER	
1000		Impeller conditioner	In Base Price
1010		Urethane roll conditioner 2680 mm (106 in.) long with recessed intermittent cleats - 254 mm (10 in.) diameter Quick-adjust roll spacing Adjustable roll pressure Cushioned roll stops 4-V power band belt drive Gear and shaft driven conditioner rolls	1,938.00
1025		V10 steel roll conditioner 2680 mm (106 in.) long with ten intermeshing flutes in V-pattern - 254 mm (10 in.) diameter 4-V powerband belt to gearcase Shaft drive to conditioner Quick-adjust roll spacing Adjustable roll pressure Cushioned roll stops	2,933.00
1030		Tri-Lobe steel roll conditioner 2680 mm (106 in.) long with three continuous contact intermeshing flutes - 254 mm (10 in.) diameter 4-V powerband belt to gearcase Shaft drive to conditioner Quick-adjust roll spacing Adjustable roll pressure Cushioned roll stops	13,122.00
		SWIVEL HITCH	
2500		Rockshaft swivel hitch for tractor with 3.49 cm (1-3/8 in.) diameter power take-off (PTO) shaft 1) For Category 2 or 3N, three-point hitch with or without quik-coupler. 2) Safety chain not required. 3) CANNOT be converted to drawbar swivel hitch. 4) To convert to 4.44 cm (1-3/4 in.) diameter PTO shaft order the following items from Parts: 1 - AE56235 Yoke 1 - AC15878 Cross and bearing assembly	In Base Price
2510		Drawbar swivel hitch for tractor with 3.49 cm (1-3/8 in.) diameter power take-off (PTO) shaft	No Added Cost

		Continuou	
Code	Attachment Identifier	Description	List Price Suggested USD (\$)
		SWIVEL HITCHContinued 1) Includes a 45 kN (10,000 lb) safety chain to be used as an auxiliary attaching system to the tractor. 2) CANNOT be converted to rockshaft swivel hitch. 3) To convert to 4.44 cm (1-3/4 in.) diameter PTO Shaft order the following items from Parts: 1 - AE56235 Yoke 1 - AC15878 Cross and bearing assembly	
		ANGLE ADJUSTMENT	
5000		Turnbuckle top link with adjusting wrench	In Base Price
5020		Hydraulic tilt control Requires separate selective control valve (SCV). Total of three SCVs are required for operation.	380.00
		HITCHES	
9005		Hose support for quik-coupler Helps to prevent damage to hoses when using quik-coupler.	111.00
		CUSTOMER GOLD KEY PROGRAMS	
		The Gold Key Customer Experience Tour is a personal guided tour that provides you with the unique opportunity to watch a machine similar to the one you are purchasing during its final stages of manufacturing. This tour can be scheduled by visiting goldkey.deere.com, a part of the Dealer Advertising Resources site.	
		ATTACHMENTS FOR FIELD CONVERSION	
	AFH200183	Angle Adjustment Cutting Angle Adjustment, Turnbuckle Top Link For 500 Series models.	298.96
	BE32046	Cutting angle adjustment, hydraulic tilt control Requires separate selective control valve. Three SCVs are required when machine is equipped with Hydraulic Tilt Control. 945 or 955 models. Requires separate selective control valve. Three SCVs are required when machine is equipped with Hydraulic Tilt Control.	774.40
	BE32040	Cutting angle adjustment, hydraulic tilt control Requires separate selective control valve. Total of three SCVs are required for operation. For 500 Series models. Requires separate selective control valve. Total of three SCVs are required for operation.	766.70
	BE32041	Cutting angle adjustment, hydraulic tilt control Requires separate selective control valve. Total of three SCVs are required for operation. For 700 Series models. Requires separate selective control valve. Total of three SCVs are required for operation.	778.80
	BE23921	Cutting angle adjustment, turnbuckle top link	327.80
	BE31182	Rotary stripper bundle	387.20

Code	Attachment Identifier	Description	List Price Suggested USD (\$)
		ATTACHMENTS FOR FIELD CONVERSION Continued	
	AE54912	Conditioner Lower Roll Shield 1) Helps prevent wrapping of lower roll in heavy, viney type crops such as Cali or Star Grass. 2) Also requires the following items from Parts for installation: 2-19M7788 Hex Head Flange Bolt (M12 X 25) 2-E63527 Spinlock Nut (M12) 2-03M7197 Carriage Bolt (M12 X 25) 945 or 955 models. 1) Helps prevent wrapping of lower roll in heavy, viney type crops such as Cali or Star Grass. 2) Also requires the following items from Parts for installation: 2-19M7788 Hex Head Flange Bolt (M12 X 25) 2-E63527 Spinlock Nut (M12) 2-03M7197 Carriage Bolt (M12 X 25)	690.15
	BE23622	Drawbar Rubber Drawbar Shield "6" or "7" Series models.	60.50
	AE56235	Drivelines Front Yoke with Lockback Collar, 1-3/4 In. 1000 RPM Requires AC15878, Cross and Bearing Assembly from Parts. See Service Parts to confirm application. In case of conflicting information, Service Parts information supersedes that below. Requires AC15878, U-Joint Assembly from Parts. 945 or 955 models. Requires AC15878, U-Joint Assembly from Parts.	565.55
	AE54916	Front Yoke with Lockback Collar, 1-3/8 In. 1000 RPM Requires AC15878, Cross and Bearing Assembly from Parts. See Service Parts to confirm application. In case of conflicting information, Service Parts information supersedes that below. Requires AC15878, U-Joint Assembly from Parts. 945 or 955 models. Requires AC15878, U-Joint Assembly from Parts.	455.92
	TY15133	Fire Extinguisher Fire Extinguisher Mounting Bracket Required to mount TY25183 Fire Extinguisher. Also order (4) 37M7058 Self-Tapping Screws from Parts. Required for TY15132, TY15815, TY24793 or TY25183. Also order (4) 37M7058 Self-Tapping Screws from Parts.	64.16
	TY25183	Fire Extinguisher, Water Type (United States and Canada) Requires AFH207443 Mounting Bracket and 03M7184, (5) 14M7298, (4) 19M7407, and (4) 24M7024 to mount bracket. Requires TY15133, Mounting Bracket. Requires TY15133 Mounting Bracket and (4) 37M7058 Self-Tapping Screws from Parts.	167.86
	RE17282	Harnesses 7-terminal electrical outlet socket For 4000, 2010, 2510, 3010, 4010, 5010, 1020, 1520, 2020, 2520, 3020, 4020, 4320, 4520, 5020, 7020, 7520, 830, 1530, 2030, 2630, 4030, 4230, 4430, 4630, 6030, 8430, 8630, 2040, 2240, 2440, 2640, 2840, 2940, 4240, 4440, 4640, 4840, 8440, 8640, 2150, 2350, 2550, 2950, 3150, 2155, 2355, 2355N, 2555, 2955, 3055, 3155, 3255. For tractor with no rear electrical outlet for implements.	97.90

Code	Attachment Identifier	Description	List Price Suggested USD (\$)
		ATTACHMENTS FOR FIELD CONVERSION Continued	
	BE32368	Miscellaneous Additional gauge shoes (quantity 2) Dealer installed. One set can be installed in outboard position. One set of shoes is factory installed (inboard mounted on all models). Can also be used as replacement sets.	678.70
	BE23877	Hose support for Quik-Coupler Helps to prevent damage to hoses when using Quik-Coupler.	122.10
	BE32525	Service Side Sheet Right Hand Replacement Side Sheet for 946 and 956 Mowers.	466.40
	BE32526	Service Side Sheet Kit Replacement Side Sheet for 946, 995 Mower Conditioners.	479.60
	BE32535	Service Side Sheet Kit Replacement Side Sheet for 946, 995 Mower Conditioners.	479.60
	BE32527	Service Side Sheet Kit Replacement Side Sheet for 946, 995 Mower Conditioners.	154.00
	BE32534	Service Side Sheet Kit - LH Replacement Side Sheet for 946 and 956 Mowers.	466.40
	BE31163	Turn limiters, narrow	228.80
	BE31164	Turn limiters, wide	332.20

946 Center-Pivot Rotary Mower-Conditioner Continued THIS PAGE INTENTIONALLY LEFT BLANK

946 Center-Pivot Rotary Mower-Conditioner PR

Equipment for Base Machine

Impeller conditioner or V10 steel rolls Center-pivot design 4.0 m (13 ft) cutting width Low-profile, modular cutterbar made of high-strength nodular iron castings 8 shear-protected cutting disks with replaceable heat treated inserts Two reversible cutting knives per disk Replaceable skid plate under each cutting disk Mechanical drive 1000 RPM ASAE Category 5 telescoping tractor hookup with lock back collar for tractors with 1.59 cm (1-3/8 in.) diameter power take-off (PTO) shaft Overrunning driveline 3-V power band belt drive Two wheels with 12.5L x 15, 8PR hi-flotation tires Right-hand and left-hand adjustable gauge shoes Quick-adjust platform float Swivel hitch (compatible with Category 2 or 3N, three-point hitch with or without quik-coupler) Adjustable cutterbar angle

Hydraulic cylinders (both lift and pivot)
Adjustable swathboard
Transport lock (tongue)
Platform cylinder locks
Slow-moving vehicle (SMV) sign
Transport warning lights
Impeller Conditioner:
Two-speed conditioner drive
4-V power band belt drive
72 V-shaped tines
Lever adjustable conditioning hood
For protection from thrown objects, it is required
that this Mower-Conditioner be used with a tractor
equipped with a complete operator enclosure.

Code	Attachment Identifier	Description	List Price Suggested USD (\$)
		Select One Code From Each Required Category	
		BASE MACHINE	
		EX-WORKS Ottumwa, Iowa This note was created to enable step forward 8/20/18. LG50678. Please delete.	
1436E		946 Center-Pivot Rotary Mower-Conditioner PR	45,592.00
		DESTINATION	
0202		North America United States	In Base Price
0184		Canada	No Added Cost
		OPERATOR'S MANUAL, DECALS, AND LANGUAGE	
0409		English (United States and Canada ONLY)	In Base Price
0413		French (Canada ONLY) French operator manual and text free decal.	No Added Cost
		PACKAGES	
0850		Rotary Mower-Conditioner PR Packages 1000 RPM impeller conditioner package Code 1000 will automatically be added along with the associated incremental pricing. Requires manual selection from the hitch, tires and wheels, and cutterbar angle sections.	No Added Cost

Code	Attachment Identifier	Description	List Price Suggested USD (\$)
0851		PACKAGESContinued 1000 RPM steel roll conditioner package Code 1025 will automatically be added along with the associated incremental pricing. Requires manual selection from the hitch, tires and wheels, and cutterbar angle sections.	No Added Cost
		CONDITIONER	
1000		Impeller conditioner	In Base Price
1025		V10 steel roll conditioner 2680 mm (106 in.) long with ten intermeshing flutes in V-pattern - 254 mm (10 in.) diameter 4-V powerband belt to gearcase Shaft drive to conditioner Quick-adjust roll spacing Adjustable roll pressure Cushioned roll stops	2,933.00
		SWIVEL HITCH	
2500		Rockshaft swivel hitch for tractor with 3.49 cm (1-3/8 in.) diameter power take-off (PTO) shaft 1) For Category 2 or 3N, three-point hitch with or without quik-coupler. 2) Safety chain not required. 3) CANNOT be converted to drawbar swivel hitch. 4) To convert to 4.44 cm (1-3/4 in.) diameter PTO shaft order the following items from Parts: 1 - AE56235 Yoke 1 - AC15878 Cross and bearing assembly	In Base Price
2510		Drawbar swivel hitch for tractor with 3.49 cm (1-3/8 in.) diameter power take-off (PTO) shaft 1) Includes a 45 kN (10,000 lb) safety chain to be used as an auxiliary attaching system to the tractor. 2) CANNOT be converted to rockshaft swivel hitch. 3) To convert to 4.44 cm (1-3/4 in.) diameter PTO Shaft order the following items from Parts: 1 - AE56235 Yoke 1 - AC15878 Cross and bearing assembly	No Added Cost
		ANGLE ADJUSTMENT	
5000		Turnbuckle top link with adjusting wrench	In Base Price
5020		Hydraulic tilt control Requires separate selective control valve (SCV). Total of three SCVs are required for operation.	380.00
		ATTACHMENTS FOR FIELD CONVERSION	
	BE32046	Angle Adjustment Cutting angle adjustment, hydraulic tilt control Requires separate selective control valve. Three SCVs are required when machine is equipped with Hydraulic Tilt Control. 945 or 955 models. Requires separate selective control valve. Three SCVs are required when machine is equipped with Hydraulic Tilt Control.	774.40

Code	Attachment Identifier	Description	List Price Suggested USD (\$)
	BE32040	ATTACHMENTS FOR FIELD CONVERSIONContinued Cutting angle adjustment, hydraulic tilt control Requires separate selective control valve. Total of three SCVs are required for operation. For 500 Series models. Requires separate selective control valve. Total of three SCVs are required for operation.	766.70
	BE23921	Cutting angle adjustment, turnbuckle top link	327.80
	BE31182	Rotary stripper bundle	387.20
	AE54912	Conditioner Lower Roll Shield 1) Helps prevent wrapping of lower roll in heavy, viney type crops such as Cali or Star Grass. 2) Also requires the following items from Parts for installation: 2-19M7788 Hex Head Flange Bolt (M12 X 25) 2-E63527 Spinlock Nut (M12) 2-03M7197 Carriage Bolt (M12 X 25) 945 or 955 models. 1) Helps prevent wrapping of lower roll in heavy, viney type crops such as Cali or Star Grass. 2) Also requires the following items from Parts for installation: 2-19M7788 Hex Head Flange Bolt (M12 X 25) 2-E63527 Spinlock Nut (M12) 2-03M7197 Carriage Bolt (M12 X 25)	690.15
	TY15133	Fire Extinguisher Fire Extinguisher Mounting Bracket Required to mount TY25183 Fire Extinguisher. Also order (4) 37M7058 Self-Tapping Screws from Parts. Required for TY15132, TY15815, TY24793 or TY25183. Also order (4) 37M7058 Self-Tapping Screws from Parts.	64.16
	TY25183	Fire Extinguisher, Water Type (United States and Canada) Requires AFH207443 Mounting Bracket and 03M7184, (5) 14M7298, (4) 19M7407, and (4) 24M7024 to mount bracket. Requires TY15133, Mounting Bracket. Requires TY15133 Mounting Bracket and (4) 37M7058 Self-Tapping Screws from Parts.	167.86
	RE17282	Harnesses 7-terminal electrical outlet socket For 4000, 2010, 2510, 3010, 4010, 5010, 1020, 1520, 2020, 2520, 3020, 4020, 4320, 4520, 5020, 7020, 7520, 830, 1530, 2030, 2630, 4030, 4230, 4430, 4630, 6030, 8430, 8630, 2040, 2240, 2440, 2640, 2840, 2940, 4240, 4440, 4640, 4840, 8440, 8640, 2150, 2350, 2550, 2950, 3150, 2155, 2355, 2355N, 2555, 2955, 3055, 3155, 3255. For tractor with no rear electrical outlet for implements.	97.90
	BE32368	Miscellaneous Additional gauge shoes (quantity 2) Dealer installed. One set can be installed in outboard position. One set of shoes is factory installed (inboard mounted on all models). Can also be used as replacement sets.	678.70
	BE23877	Hose support for Quik-Coupler Helps to prevent damage to hoses when using Quik-Coupler.	122.10
	BE32525	Service Side Sheet Right Hand Replacement Side Sheet for 946 and 956 Mowers.	466.40

Code	Attachment Identifier	Description	List Price Suggested USD (\$)
	BE32526	ATTACHMENTS FOR FIELD CONVERSIONContinued Service Side Sheet Kit Replacement Side Sheet for 946, 995 Mower Conditioners.	479.60
	BE32535	Service Side Sheet Kit Replacement Side Sheet for 946, 995 Mower Conditioners.	479.60
	BE32527	Service Side Sheet Kit Replacement Side Sheet for 946, 995 Mower Conditioners.	154.00
	BE32534	Service Side Sheet Kit - LH Replacement Side Sheet for 946 and 956 Mowers.	466.40
	BE31163	Turn limiters, narrow	228.80
	BE31164	Turn limiters, wide	332.20

956 Center-Pivot Rotary Mower-Conditioner

Equipment for Base Machine

Impeller conditioner - Urethane, V10 steel or Tri-Lobe steel roll optional Center-pivot design 4.5 m (14 ft 6 in.) cutting width Low-profile, modular cutterbar made of high-strength nodular iron castings 9 shear-protected cutting disks with replaceable heat treated inserts Two reversible cutting knives per disk Replaceable skid plate under each cutting disk Mechanical drive 1000 RPM ASAE Category 5 telescoping tractor hookup with lock back collar for tractors with 1.59 cm (1-3/8 in.) diameter power take-off (PTO) shaft Overrunning driveline 3-V power band belt drive Two wheels with 31 X 13.5 - 15, 8 PR hi-flotation tires Right-hand and left-hand adjustable gauge shoes Quick-adjust platform float Swivel hitch (compatible with Category 2 or 3N, three-point hitch with or without quik-coupler)

Adjustable cutterbar angle
Hydraulic cylinders (both lift and pivot)
Adjustable swathboard
Transport lock (tongue)
Platform cylinder locks
Slow-moving vehicle (SMV) sign
Transport warning lights
Impeller Conditioner:
Two-speed conditioner drive
4-V power band belt drive
72 V-shaped tines
Lever adjustable conditioning hood
For protection from thrown objects, it is required
that this Mower-Conditioner be used with a tractor
equipped with a complete operator enclosure.

No Added Cost

Code	Attachment Identifier	Description	List Price Suggested USD (\$)
		Select One Code From Each Required Category	
		BASE MACHINE	
		EX-WORKS Ottumwa, Iowa This note was created to enable step forward 8/20/18. LG50678. Please delete.	
1445E		956 Center-Pivot Rotary Mower-Conditioner The above specifications are indicative of the base feature machine only and may differ if alternative options / attachments are ordered.	52,946.00
		Pricing and Specifications are Subject to Change without Notice.	
		DESTINATION	
0202		North America United States	In Base Price
0184		Canada	No Added Cost
		OPERATOR'S MANUAL, DECALS, AND LANGUAGE	
0409		English (United States and Canada ONLY)	In Base Price
0443		English/Spanish (United States ONLY)	No Added Cost

English and Spanish operator manual and bilingual decals.

French operator manual and text free decal.

French (Canada ONLY)

0413

Code	Attachment Identifier	Description	List Price Suggested USD (\$)
		PACKAGES	
0901		Impeller conditioner package Order Code 1000 will automatically be added along with the associated incremental pricing. Requires manual selection from swivel hitch section and cutterbar angle adjustment section.	No Added Cost
0911		Urethane roll conditioner package Order Code 1010 will automatically be added along with the associated incremental pricing. Requires manual selection from swivel hitch section and cutterbar angle adjustment section.Order Code 1010 will automatically be added along with the associated incremental pricing. Requires manual selection from swivel hitch section and cutterbar angle adjustment section.	No Added Cost
0921		V-10 steel roll conditioner package Order Code 1025 will automatically be added along with the associated incremental pricing. Requires manual selection from swivel hitch section and cutterbar angle adjustment section.	No Added Cost
0931		Tri-Lobe steel roll conditioner package Order Code 1030 will automatically be added along with the associated incremental pricing. Requires manual selection from swivel hitch section and cutterbar angle adjustment section.	No Added Cost
		CONDITIONER	
1000		Impeller conditioner	In Base Price
1010		Urethane roll conditioner 2680 mm (106 in.) long with recessed intermittent cleats - 254 mm (10 in.) diameter Quick-adjust roll spacing Adjustable roll pressure Cushioned roll stops 4-V power band belt drive Gear and shaft driven conditioner rolls	414.00
1025		V10 steel roll conditioner 2680 mm (106 in.) long with ten intermeshing flutes in V-pattern - 254 mm (10 in.) diameter 4-V powerband belt to gearcase Shaft drive to conditioner Quick-adjust roll spacing Adjustable roll pressure Cushioned roll stops	1,417.00
1030		Tri-Lobe steel roll conditioner 2680 mm (106 in.) long with three continuous contact intermeshing flutes - 254 mm (10 in.) diameter 4-V powerband belt to gearcase Shaft drive to conditioner Quick-adjust roll spacing Adjustable roll pressure Cushioned roll stops	11,606.00
		SWIVEL HITCH	
2500		Rockshaft swivel hitch for tractor with 3.49 cm (1-3/8 in.) diameter power take-off (PTO) shaft 1) For Category 2 or 3N, three-point hitch with or without quik-coupler. 2) Safety chain not required. 3) CANNOT be converted to drawbar swivel hitch. 4) To convert to 4.44 cm (1-3/4 in.) diameter PTO shaft order the following items from Parts: 1 - AE56235 Yoke 1 - AC15878 Cross and bearing assembly	In Base Price

Code	Attachment Identifier	Description	List Price Suggested USD (\$)
2510		SWIVEL HITCHContinued Drawbar swivel hitch for tractor with 3.49 cm (1-3/8 in.) diameter power take-off (PTO) shaft 1) Includes a 45 kN (10,000 lb) safety chain to be used as an auxiliary attaching system to the tractor. 2) CANNOT be converted to rockshaft swivel hitch. 3) To convert to 4.44 cm (1-3/4 in.) diameter PTO Shaft order the following items from Parts: 1 - AE56235 Yoke 1 - AC15878 Cross and bearing assembly	No Added Cost
		ANGLE ADJUSTMENT	
5000		Turnbuckle top link with adjusting wrench	In Base Price
5020		Hydraulic tilt control Requires separate selective control valve (SCV). Total of three SCVs are required for operation.	380.00
		HITCHES	
9005		Hose support for quik-coupler Helps to prevent damage to hoses when using quik-coupler.	111.00
		CUSTOMER GOLD KEY PROGRAMS The Gold Key Customer Experience Tour is a personal guided tour that provides you with the unique opportunity to watch a machine similar to the one you are purchasing during its final stages of manufacturing. This tour can be scheduled by visiting goldkey.deere.com, a part of the Dealer Advertising Resources site.	
		ATTACHMENTS FOR FIELD CONVERSION	
	AFH200183	Angle Adjustment Cutting Angle Adjustment, Turnbuckle Top Link For 500 Series models.	298.96
	BE32046	Cutting angle adjustment, hydraulic tilt control Requires separate selective control valve. Three SCVs are required when machine is equipped with Hydraulic Tilt Control. 945 or 955 models. Requires separate selective control valve. Three SCVs are required when machine is equipped with Hydraulic Tilt Control.	774.40
	BE32040	Cutting angle adjustment, hydraulic tilt control Requires separate selective control valve. Total of three SCVs are required for operation. For 500 Series models. Requires separate selective control valve. Total of three SCVs are required for operation.	766.70
	BE32041	Cutting angle adjustment, hydraulic tilt control Requires separate selective control valve. Total of three SCVs are required for operation. For 700 Series models. Requires separate selective control valve. Total of three SCVs are required for operation.	778.80
	BE23921	Cutting angle adjustment, turnbuckle top link	327.80

	Attachment		List Price Suggested
Code	Identifier	Description	USD (\$)
	BE31182	ATTACHMENTS FOR FIELD CONVERSIONContinued Rotary stripper bundle	387.20
	AE54912	Conditioner Lower Roll Shield 1) Helps prevent wrapping of lower roll in heavy, viney type crops such as Cali or Star Grass. 2) Also requires the following items from Parts for installation: 2-19M7788 Hex Head Flange Bolt (M12 X 25) 2-E63527 Spinlock Nut (M12) 2-03M7197 Carriage Bolt (M12 X 25) 945 or 955 models. 1) Helps prevent wrapping of lower roll in heavy, viney type crops such as Cali or Star Grass. 2) Also requires the following items from Parts for installation: 2-19M7788 Hex Head Flange Bolt (M12 X 25) 2-E63527 Spinlock Nut (M12) 2-03M7197 Carriage Bolt (M12 X 25)	690.15
	BE23622	Drawbar Rubber Drawbar Shield "6" or "7" Series models.	60.50
	AE56235	Drivelines Front Yoke with Lockback Collar, 1-3/4 In. 1000 RPM Requires AC15878, Cross and Bearing Assembly from Parts. See Service Parts to confirm application. In case of conflicting information, Service Parts information supersedes that below. Requires AC15878, U-Joint Assembly from Parts. 945 or 955 models. Requires AC15878, U-Joint Assembly from Parts.	565.55
	AE54916	Front Yoke with Lockback Collar, 1-3/8 In. 1000 RPM Requires AC15878, Cross and Bearing Assembly from Parts. See Service Parts to confirm application. In case of conflicting information, Service Parts information supersedes that below. Requires AC15878, U-Joint Assembly from Parts. 945 or 955 models. Requires AC15878, U-Joint Assembly from Parts.	455.92
	TY15133	Fire Extinguisher Fire Extinguisher Mounting Bracket Required to mount TY25183 Fire Extinguisher. Also order (4) 37M7058 Self-Tapping Screws from Parts. Required for TY15132, TY15815, TY24793 or TY25183. Also order (4) 37M7058 Self-Tapping Screws from Parts.	64.16
	TY25183	Fire Extinguisher, Water Type (United States and Canada) Requires AFH207443 Mounting Bracket and 03M7184, (5) 14M7298, (4) 19M7407, and (4) 24M7024 to mount bracket. Requires TY15133, Mounting Bracket. Requires TY15133 Mounting Bracket and (4) 37M7058 Self-Tapping Screws from Parts.	167.86

Code	Attachment Identifier	Description	List Price Suggested USD (\$)
		ATTACHMENTS FOR FIELD CONVERSIONContinued	
	RE17282	Harnesses 7-terminal electrical outlet socket For 4000, 2010, 2510, 3010, 4010, 5010, 1020, 1520, 2020, 2520, 3020, 4020, 4320, 4520, 5020, 7020, 7520, 830, 1530, 2030, 2630, 4030, 4230, 4430, 4630, 6030, 8430, 8630, 2040, 2240, 2440, 2640, 2840, 2940, 4240, 4440, 4640, 4840, 8440, 8640, 2150, 2350, 2550, 2950, 3150, 2155, 2355, 2355N, 2555, 2955, 3055, 3155, 3255. For tractor with no rear electrical outlet for implements.	97.90
	BE32368	Miscellaneous Additional gauge shoes (quantity 2) Dealer installed. One set can be installed in outboard position. One set of shoes is factory installed (inboard mounted on all models). Can also be used as replacement sets.	678.70
	BE23877	Hose support for Quik-Coupler Helps to prevent damage to hoses when using Quik-Coupler.	122.10
	BE32525	Service Side Sheet Right Hand Replacement Side Sheet for 946 and 956 Mowers.	466.40
	BE32526	Service Side Sheet Kit Replacement Side Sheet for 946, 995 Mower Conditioners.	479.60
	BE32535	Service Side Sheet Kit Replacement Side Sheet for 946, 995 Mower Conditioners.	479.60
	BE32527	Service Side Sheet Kit Replacement Side Sheet for 946, 995 Mower Conditioners.	154.00
	BE32534	Service Side Sheet Kit - LH Replacement Side Sheet for 946 and 956 Mowers.	466.40
	BE31163	Turn limiters, narrow	228.80
	BE31164	Turn limiters, wide	332.20

956 Center-Pivot Rotary Mower-Conditioner Continued THIS PAGE INTENTIONALLY LEFT BLANK

956 Center-Pivot Rotary Mower-Conditioner PR

Equipment for Base Machine

Impeller conditioner - Urethane, V10 steel or Tri-Lobe steel roll optional Center-pivot design 4.5 m (14 ft 6 in.) cutting width Low-profile, modular cutterbar made of high-strength nodular iron castings 9 shear-protected cutting disks with replaceable heat treated inserts Two reversible cutting knives per disk Replaceable skid plate under each cutting disk Mechanical drive 1000 RPM ASAE Category 5 telescoping tractor hookup with lock back collar for tractors with 1.59 cm (1-3/8 in.) diameter power take-off (PTO) shaft Overrunning driveline 3-V power band belt drive Two wheels with 31 X 13.5 - 15, 8 PR hi-flotation tires Right-hand and left-hand adjustable gauge shoes Quick-adjust platform float Swivel hitch (compatible with Category 2 or 3N, three-point hitch with or without quik-coupler)

Adjustable cutterbar angle
Hydraulic cylinders (both lift and pivot)
Adjustable swathboard
Transport lock (tongue)
Platform cylinder locks
Slow-moving vehicle (SMV) sign
Transport warning lights
Impeller Conditioner:
Two-speed conditioner drive
4-V power band belt drive
72 V-shaped tines
Lever adjustable conditioning hood
For protection from thrown objects, it is required
that this Mower-Conditioner be used with a tractor
equipped with a complete operator enclosure.

Code	Attachment Identifier	Description	List Price Suggested USD (\$)
		Select One Code From Each Required Category	
		BASE MACHINE	
		EX-WORKS Ottumwa, Iowa This note was created to enable step forward 8/20/18. LG50678. Please delete.	
1446E		956 Center-Pivot Rotary Mower-Conditioner PR	52,946.00
		DESTINATION	
0202		North America United States	In Base Price
0184		Canada	No Added Cost
		OPERATOR'S MANUAL, DECALS, AND LANGUAGE	
0409		English (United States and Canada ONLY)	In Base Price
0413		French (Canada ONLY) French operator manual and text free decal.	No Added Cost
		PACKAGES	
0850		Rotary Mower-Conditioner PR Packages 1000 RPM impeller conditioner package Code 1000 will automatically be added along with the associated incremental pricing. Requires manual selection from the hitch, tires and wheels, and cutterbar angle sections.	No Added Cost

956 Center-Pivot Rotary Mower-Conditioner PR Continued

Code	Attachment Code Identifier Description		List Price Suggested USD (\$)	
		CONDITIONER		
1000		Impeller conditioner	In Base Price	
		SWIVEL HITCH		
2500		Rockshaft swivel hitch for tractor with 3.49 cm (1-3/8 in.) diameter power take-off (PTO) shaft 1) For Category 2 or 3N, three-point hitch with or without quik-coupler. 2) Safety chain not required. 3) CANNOT be converted to drawbar swivel hitch. 4) To convert to 4.44 cm (1-3/4 in.) diameter PTO shaft order the following items from Parts: 1 - AE56235 Yoke 1 - AC15878 Cross and bearing assembly	In Base Price	
Drawbar swivel hitch for tractor with 3.49 cm (1-3/8 in.) diameter power take-off (PTO) shaft 1) Includes a 45 kN (10,000 lb) safety chain to be used as an auxiliary attaching system to the tractor. 2) CANNOT be converted to rockshaft swivel hitch. 3) To convert to 4.44 cm (1-3/4 in.) diameter PTO Shaft order the following items from Parts: 1 - AE56235 Yoke 1 - AC15878 Cross and bearing assembly		No Added Cost		
		ANGLE ADJUSTMENT		
5000		Turnbuckle top link with adjusting wrench	In Base Price	
5020		Hydraulic tilt control Requires separate selective control valve (SCV). Total of three SCVs are required for operation.	380.00	
		ATTACHMENTS FOR FIELD CONVERSION		
	BE32046	Angle Adjustment Cutting angle adjustment, hydraulic tilt control Requires separate selective control valve. Three SCVs are required when machine is equipped with Hydraulic Tilt Control. 945 or 955 models. Requires separate selective control valve. Three SCVs are required when machine is equipped with Hydraulic Tilt Control.	774.40	
	BE32040	Cutting angle adjustment, hydraulic tilt control Requires separate selective control valve. Total of three SCVs are required for operation. For 500 Series models. Requires separate selective control valve. Total of three SCVs are required for operation.	766.70	
	BE23921	Cutting angle adjustment, turnbuckle top link	327.80	
	BE31182	Rotary stripper bundle	387.20	

956 Center-Pivot Rotary Mower-Conditioner PR Continued

Code	Attachment Identifier	Description	List Price Suggested USD (\$)
		ATTACHMENTS FOR FIELD CONVERSIONContinued	
	AE54912	Conditioner Lower Roll Shield 1) Helps prevent wrapping of lower roll in heavy, viney type crops such as Cali or Star Grass. 2) Also requires the following items from Parts for installation: 2-19M7788 Hex Head Flange Bolt (M12 X 25) 2-E63527 Spinlock Nut (M12) 2-03M7197 Carriage Bolt (M12 X 25) 945 or 955 models. 1) Helps prevent wrapping of lower roll in heavy, viney type crops such as Cali or Star Grass. 2) Also requires the following items from Parts for installation: 2-19M7788 Hex Head Flange Bolt (M12 X 25) 2-E63527 Spinlock Nut (M12) 2-03M7197 Carriage Bolt (M12 X 25)	690.15
	TY15133	Fire Extinguisher Fire Extinguisher Mounting Bracket Required to mount TY25183 Fire Extinguisher. Also order (4) 37M7058 Self-Tapping Screws from Parts. Required for TY15132, TY15815, TY24793 or TY25183. Also order (4) 37M7058 Self-Tapping Screws from Parts.	64.16
	TY25183	Fire Extinguisher, Water Type (United States and Canada) Requires AFH207443 Mounting Bracket and 03M7184, (5) 14M7298, (4) 19M7407, and (4) 24M7024 to mount bracket. Requires TY15133, Mounting Bracket. Requires TY15133 Mounting Bracket and (4) 37M7058 Self-Tapping Screws from Parts.	167.86
	RE17282	Harnesses 7-terminal electrical outlet socket For 4000, 2010, 2510, 3010, 4010, 5010, 1020, 1520, 2020, 2520, 3020, 4020, 4320, 4520, 5020, 7020, 7520, 830, 1530, 2030, 2630, 4030, 4230, 4430, 4630, 6030, 8430, 8630, 2040, 2240, 2440, 2640, 2840, 2940, 4240, 4440, 4640, 4840, 8440, 8640, 2150, 2350, 2550, 2950, 3150, 2155, 2355, 2355N, 2555, 2955, 3055, 3155, 3255. For tractor with no rear electrical outlet for implements.	97.90
	BE32368	Miscellaneous Additional gauge shoes (quantity 2) Dealer installed. One set can be installed in outboard position. One set of shoes is factory installed (inboard mounted on all models). Can also be used as replacement sets.	678.70
	BE23877	Hose support for Quik-Coupler Helps to prevent damage to hoses when using Quik-Coupler.	122.10
	BE32525	Service Side Sheet Right Hand Replacement Side Sheet for 946 and 956 Mowers.	466.40
	BE32526	Service Side Sheet Kit Replacement Side Sheet for 946, 995 Mower Conditioners.	479.60
	BE32535	Service Side Sheet Kit Replacement Side Sheet for 946, 995 Mower Conditioners.	479.60
	BE32527	Service Side Sheet Kit Replacement Side Sheet for 946, 995 Mower Conditioners.	154.00

956 Center-Pivot Rotary Mower-Conditioner PR Continued

Code	Attachment Identifier	Description	List Price Suggested USD (\$)
	BE32534	ATTACHMENTS FOR FIELD CONVERSIONContinued Service Side Sheet Kit - LH Replacement Side Sheet for 946 and 956 Mowers.	466.40
	BE31164	Turn limiters, wide	332.20

R160 Disc Mower (4 Discs)

Equipment for Base Machine

3-Point Hitch (Cat. 1 & 2) 540 PTO Drive 5-ft 3-in (1.60-m) Cut Width 4-Disc Cutterbar with Externally Removable Drive Disk Bearings Low Profile Cutterbar Open-Style Cutterbar End Outer Swath Wheel Hydraulic Lift For Additional Operator Protection From Thrown Objects, it is Recommended that the R160 Rotary Disc Mower be used with tractors having an operator enclosure.

Code	Attachment Identifier	nt Description	
		Select One Code From Each Required Category]
		BASE MACHINE	
		EX-WORKS Point of entry	
		Dealers must order and have shipped in multiples of two.	
2220E		R160 Disc Mower (4 Discs)	9,624.00
		DESTINATION	
0184		North America Canada	No Added Cost
0202		United States	In Base Price
		OPERATOR'S MANUAL AND DECALS	
0409		English Operator Manual	In Base Price
0443		Spanish Operator Manual	No Added Cost
0413		French Operator Manual	No Added Cost
0437		Export - Spanish Operator Manual With text free Decals.	No Added Cost

ATTACHMENTS FOR FIELD CONVERSION

Cutterbar

AE55688 High Skid Shoe Kit

Requires (2) for new installation only.

170.68

Lint Duine

JOHN DEERE HAY EQUIPMENT
R160 Disc Mower (4 Discs) Continued
THIS PAGE INTENTIONALLY LEFT BLANK

R200 Disc Mower (5 Discs)

Equipment for Base Machine

3-Point Hitch (Cat. 1 & 2) 540 PTO Drive 6-ft 7-in (2.00-m) Cut Width 5-Disc Cutterbar with Externally Removable Drive Disk Bearings Low Profile Cutterbar Open-Style Cutterbar End Outer Swath Wheel Hydraulic Lift

For Additional Operator Protection From Thrown Objects, it is Recommended that the R200 Rotary Disc Mower be used with tractors having an operator enclosure.

Code	Attachment Identifier	t Description	
		Select One Code From Each Required Category]
		BASE MACHINE	
		EX-WORKS Point of entry	
		Dealers must order and have shipped in multiples of two.	
2230E		R200 Disc Mower (5 Discs)	11,088.00
		DESTINATION	
0184		North America Canada	No Added Cost
0202		United States	In Base Price
		OPERATOR'S MANUAL AND DECALS	
0409		English Operator Manual	In Base Price
0443		Spanish Operator Manual	No Added Cost
0413		French Operator Manual	No Added Cost
0437		Export - Spanish Operator Manual With text free Decals.	No Added Cost

ATTACHMENTS FOR FIELD CONVERSION

Cutterbar

AE55688 High Skid Shoe Kit

Requires (2) for new installation only.

170.68

Lint Duine

JOHN DEERE HAY EQUIPMENT
R200 Disc Mower (5 Discs) Continued
THIS PAGE INTENTIONALLY LEFT BLANK

R240 Disc Mower (6 Discs)

Equipment for Base Machine

3-Point Hitch (Cat. 2)
540 PTO Drive
7-ft 11-in (2.40-m) Cut Width
6-Disc Cutterbar with Externally
Removable Drive Disk Bearings
Low Profile Cutterbar
Open-Style Cutterbar End
Outer Swath Wheel
Hydraulic Lift

For Additional Operator Protection From Thrown Objects, it is Recommended that the R240 Rotary Disc Mower be used with tractors having an operator enclosure.

Code	Attachment Identifier		
		Select One Code From Each Required Category	
		BASE MACHINE	
		EX-WORKS Point of entry	
		Dealers must order and have shipped in multiples of two.	
2180E		R240 Disc Mower (6 Discs)	14,137.00
		DESTINATION	
0184		North America Canada	No Added Cost
0202		United States	In Base Price
		OPERATOR'S MANUAL AND DECALS	
0409		English Operator Manual	In Base Price
0443		Spanish Operator Manual	No Added Cost
0413		French Operator Manual	No Added Cost
0437		Export - Spanish Operator Manual With text free Decals.	No Added Cost
		ATTACHMENTS FOR FIELD CONVERSION	
	AE55688	Cutterbar High Skid Shoe Kit Requires (2) for new installation only.	170.68
	E92926	Hitch and Drawbar Extended Left Hand Hitch Pin	130.25
	AE79200	Rear-swing Hydraulic Cylinder	1,124.68

R240 Disc Mower (6 Discs) Continued

R280 Disc Mower (7 Discs)

Equipment for Base Machine

3-Point Hitch (Cat. 2)
540 PTO Drive
9-ft 2-in (2.80-m) Cut Width
7-Disc Cutterbar with Externally
Removable Drive Disk Bearings
Low Profile Cutterbar
Open-Style Cutterbar End
Outer Swath Wheel
Hydraulic Lift

For Additional Operator Protection From Thrown Objects, it is Recommended that the R280 Rotary Disc Mower be used with tractors having an operator enclosure.

Code	Attachment Identifier		
		Select One Code From Each Required Category	
		BASE MACHINE	
		EX-WORKS Point of entry	
		Dealers must order and have shipped in multiples of two.	
2190E		R280 Disc Mower (7 Discs)	15,290.00
		DESTINATION	
0184		North America Canada	No Added Cost
0202		United States	In Base Price
		OPERATOR'S MANUAL AND DECALS	
0409		English Operator Manual	In Base Price
0443		Spanish Operator Manual	No Added Cost
0413		French Operator Manual	No Added Cost
0437		Export - Spanish Operator Manual With text free Decals.	No Added Cost
		ATTACHMENTS FOR FIELD CONVERSION	
	AE55688	Cutterbar High Skid Shoe Kit Requires (2) for new installation only.	170.68
	E92926	Hitch and Drawbar Extended Left Hand Hitch Pin	130.25
	AE79200	Rear-swing Hydraulic Cylinder	1,124.68

R280 Disc Mower (7 Discs)
Continued

R310 Disc Mower (8 Discs)

Equipment for Base Machine

3-Point Hitch (Cat. 2)
540 PTO Drive
10-ft 2-in (3.11-m) Cut Width
8-Disc Cutterbar with Externally
Removable Drive Disk Bearings
Low Profile Cutterbar
Open-Style Cutterbar End
Outer Swath Wheel
Hydraulic Lift

For Additional Operator Protection From Thrown Objects, it is Recommended that the R310 Rotary Disc Mower be used with tractors having an operator enclosure.

Code	Attachment Identifier	nt Description	
		Select One Code From Each Required Category	
		BASE MACHINE	
		EX-WORKS Point of entry	
		Dealers must order and have shipped in multiples of two.	
2210E		R310 Disc Mower (8 Discs)	17,097.00
		DESTINATION	
0184		North America Canada	No Added Cost
0202		United States	In Base Price
		OPERATOR'S MANUAL AND DECALS	
0409		English Operator Manual	In Base Price
0443		Spanish Operator Manual	No Added Cost
0413		French Operator Manual	No Added Cost
0437		Export - Spanish Operator Manual With text free Decals.	No Added Cost
		ATTACHMENTS FOR FIELD CONVERSION	
	AE55688	Cutterbar High Skid Shoe Kit Requires (2) for new installation only.	170.68
	E92926	Hitch and Drawbar Extended Left Hand Hitch Pin	130.25
	AE79200	Rear-swing Hydraulic Cylinder	1,124.68

R310 Disc Mower (8 Discs)
Continued

W155 Turbo-Diesel Self-Propelled Windrower Traction Unit

Equipment for Base Machine

```
John Deere PSS 4.5L FT4 engine
 Turbo-Charged 4 cylinder rated 155 hp, bulge of
175 hp
Final Tier 4 emissions
Hydrostatic Ground Drive 3 Speed
Planetary Final Drives
Variable Drive Motor
Transport: 0 to 23 mph (0 to 37 km/h)
Field (Cab Forward): 0 to 16 mph (0 to 26 km/h)
Drive Tires: 18.4 x 26 Button
Rear Tires: 16.5L - 16.1 Forked Casters,
Adjustable Width Rear Axle
Two Exterior Rear View Mirrors and One Interior Rear View Mirror
Hydraulic Centerlink
Hydraulic Platform Lift
Spring Platform Float
Fine Float Adjustable from the Cab
Adjustable Cutting Angle
CAB FEATURES:
 Reversible Operator Station
 Large Approach Landing to Cab with Movable Service
Platforms with Large Integrated Toolbox
 Tilt Steering Wheel
 Heater/Air Conditioner
 Automatic Parking Brake
 Adjustable Air Suspension Seat and Seat Belt
 Training Seat with Seat Belt
CAN-BUS Electrical System
 GreenStar Ready
Armrest Display: Warning Monitor with 2 Line
Display and Controls
Digital Display of:
 Engine RPM
 Ground Speed
Traction Unit Hours
 Engine Hours
 Belt Speed
 Knife Speed
Reel Speed
Analog Display of:
Fuel Level
 Engine Temperature
```

Radio Ready with Two Speakers, Wiring and Antenna

Master Control Lever:

Front and Rear Exterior Lighting:

Ground Speed Forward/Reverse

Single-Blade Windshield Wiper

Seven Forward Cab Mounted Headlamps

Platform Raise/Lower, Tilt

Reel Raise Lower, Fore Aft Auto Trac Resume Switch

Two Side Floodlamps Cab Mounted, Two Additional Floodlamps on Rear of Machine Warning Beacons Hydraulic Service Access Hydraulic Valves and Filters Electric Control Service Cabinet Access to Fuses and Relays Rotary Wand Air Screen 12-Volt Electrical System with 130 Amp Alternator Two 700 CCA Batteries 97 Gallon (367 L) Fuel Tank Anti-Freeze Hydraulic Oil Turn Signals Flashing Warning Lights Hydraulic System and Couplers to Attach 400D Draper Platforms
Less Couplers for 100A Auger Platforms AXLE WEIGHTS: Weight in lbs, with weight box (recommended configuration for towing all drapers 30 ft. or larger), Full fuel and DEF, Bar Drive Tires and Forked 16.5-16.1 Castor Tires, Castors spun IN: Front Axle: 10019 lbs Rear Axle: 4861 lbs Total: 14880 lbs Weight in lbs, with weight box (recommended configuration for towing all drapers 30 ft. or larger), Full fuel and DEF, Bar Drive Tires and Forked 16.5-16.1 Castor Tires, Castors spun OUT: Front Axle: 11030 lbs Rear Axle: 3850 lbs Total: 14880 lbs Weight in lbs, with 16' Auger attached- max axle weight following recomended transport procedures, Full fuel and DEF, Bar Drive Tires and Forked 16.5-16.1 Castor Tires, Castors spun IN: Front Axle: 13883 lbs Rear Axle: 4193 lbs Total: 18076 lbs Weight in lbs, with 16' Auger attached- max axle weight following recomended transport procedures, Full fuel and DEF, Bar Drive Tires and Forked 16.5-16.1 Castor Tires, Castors spun OUT: Front Axle: 14745 lbs Rear Axle: 3331 lbs Total: 18076 lbs

			List Price
	Attachment		Suggested
Code	Identifier	Description	USD (\$)

Select One Code From Each Required Category

BASE MACHINE

EX-WORKS Winnipeg, MB or Port of Entry

BALLASTING & FLOAT SPRING RECOMMENDATIONS:

For more information on float springs and ballasting recommendations, please see machine operator manual and Ag Sales manual.

Code	Attachment Identifier	Description	List Price Suggested USD (\$)
4040E		BASE MACHINEContinued W155 Turbo-Diesel Self-Propelled Windrower Traction Unit Compatible with MY13 and Newer 100A and 400D Platforms Only.	167,486.00
		DESTINATION	
0184		North America Canada	No Added Cos
0202		United States	In Base Price
		OPERATOR'S MANUAL AND DECALS	
0409		English (U.S./Canada ONLY) English operator manual and text free decals.	In Base Price
0413		French (Canada ONLY) French operator manual and text free decals.	No Added Cost
0443		English/Spanish (U.S. ONLY) English and Spanish operator manual and text free decals.	No Added Cost
		DRIVE WHEELS AND TIRES	
3000		600-65R28 Radial Bar Tires Recommended for best ride quality and for muddy conditions and draper use in small grains.	3,419.00
3010		18.4-26 Bar Tires Not recommended with 40 Ft. Draper Platform or 35 Ft. with double knife and split reel.	456.00
3020		23.1-26 Button Tires Recommended for minimum turf damage on hay crops.	2,141.00
3030		18.4-26 Button Tires Recommended for minimum turf damage on hay crops. Not recommended with 40 Ft. Draper Platform or 35 Ft. with double knife and split reel.	In Base Price
		TAIL WHEELS AND TIRES	
3100		16.5L - 16.1 Tires and Forked Casters Recommended for best ride quality and for muddy conditions.	In Base Price
3110		10 x 16 Tires and Forked Casters	-442.00
3120		7.5 - 16 SL Tires and Formed Casters Recommended for easier to change tire compared to forked caster and less interference with windrow.	-850.00
3130		10 x 16 Tires and Formed Casters Recommended for easier to change tire compared to forked caster and less interference with windrow.	-1,131.00
		RECEIVER	

Code	Attachment Identifier	Description	List Price Suggested USD (\$)
1844		RECEIVERContinued Less StarFire 6000 Receiver	In Base Price
1840		StarFire 6000 Receiver - SF1 Provides access to the no-charge SF1 differential correction signal. SF1 provides +/- 15 cm (+/- 6 in) horizontal pass-to-pass accuracy.	3,895.00
		Use of this service, and all rights and obligations of John Deere and the Customer (as identified in the applicable agreement), are governed by the terms and conditions outlined in the applicable Services and Software agreements available at www.JohnDeere.com/Agreements. If these terms and conditions are not agreeable do not proceed and do not use the service.	
1841		StarFire 6000 Receiver - SF3 Includes StarFire 6000 SF3 Ready Activation. SF3 provides +/- 3 cm (1.2 in) horizontal pass-to-pass accuracy with in-season repeatability (where applicable). An SF3 Subscription is required to use SF3 differential corrections. Purchase through www.StellarSupport.com. See Ag Sales Manual for additional information.	7,895.00
1842		StarFire 6000 Receiver - SF3 with 1 year SF3 Subscription Includes StarFire 6000 SF3 Ready Activation and 1 Year SF3 Subscription. SF3 provides +/- 3 cm (1.2 in) horizontal pass-to-pass accuracy with in-season repeatability (where applicable). See Ag Sales Manual for additional information.	8,945.00
		Use of this service, and all rights and obligations of John Deere and the Customer (as identified in the applicable agreement), are governed by the terms and conditions outlined in the applicable Services and Software agreements available at www.JohnDeere.com/Agreements. If these terms and conditions are not agreeable do not proceed and do not use the service.	
1843		StarFire 6000 Receiver - SF3 and RTK (Modem/Radio Not Included) Includes StarFire 6000 SF3 Ready Activation and StarFire 6000 RTK Ready Activation. RTK provides +/- 2.5 cm (1 in) horizontal pass-to-pass accuracy with long-term repeatability. RTK functionality requires access to differential corrections from an RTK base station and additional hardware or subscriptions may be required.	11,395.00
		DISPLAY	
		This is an optional secondary display (GreenStar 3 2630) for mounting on corner post. This secondary display is not supported on the corner post when the GS3 2630 is mounted on the CommandARM (Ultimate Cab package, code 1300).	
1820		Less GreenStar 3 2630- corner post mount	In Base Price
1825		GreenStar 3 2630 - corner post mount Includes: GS3 2630 Display Mounting Bracket.	6,319.00
		AUTOTRAC KIT	
1880		Less AutoTrac Kit	In Base Price
1881		AutoTrac Kit Includes: Hydraulic AutoTrac Kit AutoTrac Controller Kit Universal Receiver Mounting Kit.	5,831.00

Code	Attachment Identifier	Description	List Price Suggested USD (\$)
		AUTOTRAC ACTIVATIONS	
1845		Less AutoTrac Activations - GS3	In Base Price
1847		AutoTrac Activation - GS3	3,500.00
		PIVOT PRO ACTIVATION	
184A		Less Pivot Pro Activation - GS3	In Base Price
184B		Pivot Pro Activation - GS3 Pivot Pro Activation - GS3 also requires an AutoTrac Activiation - GS3 to enable.	1,495.00
9004		FRAME AND CHASSIS Booster Spring Kit External (Includes 2 Springs and Hardware) Booster spring kits are required for all 180A Auger Headers and many 25 Ft. and larger	369.00
		Draper Header configurations. Refer to the Float Spring Requirements in Sales Manual for requirements.	
9005		Booster Spring Kit- Internal (includes 1 spring) Booster spring kits are required for all 180A Auger Headers and many 25 Ft. and larger Draper Header configurations. Refer to the Float Spring Requirements in Sales Manual for requirements.	284.00
9006		Light Platform Floatation Kit Required for 415D. Extension bracket for spring to reduce float. Refer to the Float Spring Requirements in Sales Manual for requirements.	218.00
9013		Engine Fan Baffle Reduces windrow disturbance caused by engine cooling fan blast. Recommended for reducing dust or crop disturbance for extended intervals between cleaning the rear screen and air filters.	160.00
9001		Centerlink Vertical-Alignment Kit Additional cylinder to raise and lower the center link for faster and easier attaching of the platform. Highly recommended for commercial operators and customers who attach and detach the platform for transport frequently. Compatible with W150/W155 ONLY. Not compatible with W110.	306.00
9002		Pressure Sensor Kit Gives indication of capacity when operating in tough conditions to maximize machine productivity. Compatible with W150/W155 ONLY. Not compatible with W110. Allows monitoring of hydraulic platform drive pressures as follows: Knife or Reel circuit on Draper Platform, Knife/Conditioner circuit on Auger Platform.	427.00
9003		Reverser - W150 or W155 Only Recommended with hay conditioner on draper platforms. Compatible with W150 and W155 ONLY. Not compatible with W110. Includes valve and plumbing. Reverses Knife, and optional conditioner on 400D Draper Platforms, (does not reverse reel or draper belt) Reverses Knife, Auger, Reel, and Conditioner on 100A Auger Platforms.	1,370.00
		LIGHTING	
9018		HID Auxiliary Front Lighting - Includes Two Lights Mounts to rear view mirror brackets.	1,265.00
9012		Lighting/Marking Kit for Cab Forward Road Travel on W150/W155 Kit is required for cab forward road travel on W150/W155. The lighting does not meet the Russia GOST standards and is not available in Russia.	404.00

Code	Attachment Identifier	Description	List Price Suggested USD (\$)
		LIGHTINGContinued	
9007		CAB EQUIPMENT Windshield Shades (Includes Front and Rear Shades) Recommended to reduce glare from sun off front windshield during early morning and late afternoon operation.	344.00
		ATTACHMENTS FOR FIELD CONVERSION	
	BE32370	Lighting Lighting and marking kit for cab forward road travel on W150 Kit is required for cab forward road travel. In base equipment on W110 - cab forward only. Not compatible with export markets outside of the US/Canada/Mexico. The lighting also does not meet the Russia GOST standards.	446.60
	BE32362	Miscellaneous Booster spring kit external (includes 2 springs and hardware) Booster spring kits are required for all 180A Auger Headers and many 9.14 m (30 Ft.) and larger Draper Header configurations. Refer to the Float Spring Requirements in Sales Manual for requirements.	401.50
	BE32359	Centerlink vertical-alignment kit Additional cylinder to raise and lower the center link for faster and easier attaching of the platform. Highly recommended for commercial operators and customers who attach and detach the platform for transport frequently. Compatible with W150 ONLY. Not compatible with W110.	337.70
	BE32371	Engine fan baffle Reduces windrow disturbance caused by engine cooling fan blast. Recommended for reducing dust or crop disturbance for extended intervals between cleaning the rear screen and air filters.	178.20
	BE32376	High-intensity discharge (HID) auxiliary front lighting - Includes two lights <i>Mounts to rear view mirror brackets</i> .	1,380.50
	SWJHD1120	Jensen AM/FM/WB Heavy Duty Stereo W110 and W150 Windrowers are pre-wired with 2 speakers, antenna, and wiring for easy installation of the radio as desired. The wiring is DIN "E" style for power and speaker connections with standard AM/FM antenna connection. Jensen heavy duty radio options recommended. Requires adapter harness SW31100103. See Parts Expert for more information.	167.99
	SWJHD3620	Jensen AM/FM/WB/CD/USB Satellite & iPod Ready Stereo W110 and W150 Windrowers are pre-wired with 2 speakers, antenna, and wiring for easy installation of the radio as desired. The wiring is DIN "E" style for power and speaker connections with standard AM/FM antenna connection. Jensen heavy duty radio options recommended. Requires adapter harness SW31100103. See Parts Expert for more information.	319.99
	BE32364	Light platform floatation kit Required for 415D. Extension bracket for spring to reduce float. Refer to the Float Spring Requirements in Sales Manual for requirements.	243.10
	BE32360	Pressure sensor kit Gives indication of capacity when operating in tough conditions to maximize machine productivity. Compatible with W150 ONLY. Not compatible with W110. Allows monitoring of hydraulic platform drive pressures as follows: Knife or Reel circuit on Draper Platform, Knife/Conditioner circuit on Auger Platform.	467.50

Code	Attachment Identifier	Description	List Price Suggested USD (\$)
	BE32361	ATTACHMENTS FOR FIELD CONVERSIONContinued Reverser - W150 only Recommended with hay conditioner on draper platforms. Compatible with W150 or W155 ONLY. Not compatible with W110. Reverses Knife, and optional conditioner on 400D Draper Platforms, (does not reverse reel or draper belt) Reverses Knife, Auger, Reel, and Conditioner on 100A Auger Platforms.	1,499.30
	SWJHD1620	Stereo with AM/FM, Weatherband, SIRIUS Satellite and iPod Ready Stereo included with option Code 8244 when configuring Tractor. W110 and W150 Windrowers are pre-wired with 2 speakers, antenna, and wiring for easy installation of the radio as desired. The wiring is DIN "E" style for power and speaker connections with standard AM/FM antenna connection. Jensen heavy duty radio options recommended. Requires adapter harness SW31100103. See Parts Expert for more information. Stereo included with option Code 9520 when configuring Tractor.	249.99
	BE32428	Windrow merger attachment for W150 Recommended for 25ft. and under draper platforms and all auger platforms. Requires hay conditioner on draper platforms on to transfer crop to belt on double windrow attachment. Enables double windrowing on all platform sizes up to 30ft. Enables triple windrowing with up to 16ft. platforms. Dealer Installed. Recommended for 160A auger platforms and 425D Ft. and narrower under draper platforms. Requires hay conditioner on draper platforms on to transfer crop to belt on double windrow attachment. Dealer Installed. Recommended for 140A and 160A auger platforms and 425D Ft. and narrower under draper platforms. Requires hay conditioner with center feed section code 9026 on draper platforms on to transfer crop to belt on double windrow attachment.	14,707.00

W170 Self-Propelled Windrower Traction Unit - Base Cab

Equipment for Base Machine

John Deere PSS 4.5L FT4 engine
Turbo-Charged 4 cylinder rated 173 hp
Final Tier 4 emissions
Infinitely variable electric-shift motors
Planetary Final Drives
Variable Drive Motor
Transport: 0 to 27 mph (0 to 43 km/h)
Field (Cab Forward): 0 to 16 mph (0 to 26 km/h)
Drive Tires: 600/65R28 Bar
Rear Tires: 16.5L - 16.1 Forked Casters
Adjustable Width Rear Axle
Two Exterior Rear View Mirrors and
One Interior Rear View Mirror
Hydraulic Centerlink
Hydraulic Platform Lift
Spring Platform Float
Fine Float Adjustable from the Cab
Adjustable Cutting Angle

CAB FEATURES: Reversible Operator Station Large Approach Landing to Cab with Movable Service Platforms with Large Integrated Toolbox Tilt Steering Wheel Heater/Air Conditioner Automatic Parking Brake Adjustable Air Suspension Seat and Seat Belt Training Seat with Seat Belt CAN-BUS Electrical System GreenStar Ready Armrest Display: Warning Monitor with 2 Line Display and Controls Digital Display of: Engine RPM Ground Speed Traction Unit Hours Engine Hours Belt Speed Knife Speed Reel Speed Analog Display of: Fuel Level

Platform Raise/Lower, Tilt
Reel Raise Lower, Fore Aft
Auto Trac Resume Switch
Radio Ready with Two Speakers, Wiring and Antenna
Single-Blade Windshield Wiper
Front and Rear
Exterior Lighting:
Seven Forward Cab Mounted Headlamps

Ground Speed Forward/Reverse

Engine Temperature Master Control Lever:

4050E

Two Side Floodlamps Cab Mounted, Two Additional Floodlamps on Rear of Machine Warning Beacons Hydraulic Service Access Hydraulic Valves and Filters Electric Control Service Cabinet Access to Fuses and Relays Rotary Wand Air Screen 12-Volt Electrical System with 200 Amp Alternator Two 700 CCA Batteries 140 Gallon (529 L) Fuel Tank Anti-Freeze Hydraulic Oil Turn Signals Flashing Warning Lights Hydraulic System and Couplers to Attach 400D Draper Platforms Less Couplers for 100A Auger Platforms AXLE WEIGHTS: Weight in lbs, with weight box (recommended configuration for towing all drapers 30 ft. or larger), Full fuel and DEF, Bar Drive Tires and Forked 16.5-16.1 Castor Tires, Castors spun IN: Front Axle: 10974 lbs Rear Axle: 6077 lbs Total: 17051 lbs Weight in lbs, with weight box (recommended configuration for towing all drapers 30 ft. or larger), Full fuel and DEF, Bar Drive Tires and Forked 16.5-16.1 Castor Tires, Castors spun OUT: Front Axle: 9154 lbs Rear Axle: 5467 lbs Total: 14621 lbs Weight in lbs, with 16' Auger attached- max axle weight following recomended transport procedures, Full fuel and DEF, Bar Drive Tires and Forked 16.5-16.1 Castor Tires, Castors spun IN: Front Axle: 15170 lbs Rear Axle: 5580 lbs Total: 20750 lbs Weight in lbs, with 16' Auger attached- max axle weight following recomended transport procedures, Full fuel and DEF, Bar Drive Tires and Forked 16.5-16.1 Castor Tires, Castors spun OUT: Front Axle: 14099 lbs Rear Axle: 4509 lbs Total: 18608 lbs

205.384.00

			List Price
	Attachment		Suggested
Code	Identifier	Description	USD (\$)

Select One Code From Each Required Category

BASE MACHINE

W170 Self-Propelled Windrower Traction Unit - Base Cab

It is not recommended to travel over speeds of 20 mph when transporting header platforms.

DESTINATION

W170 Self-Propelled Windrower Traction Unit - Base Cab Continued

Code	Attachment Identifier	Description DESTINATIONContinued	List Price Suggested USD (\$)
0184		North America Canada	No Added Cost
0202		United States	In Base Price
		OPERATOR'S MANUAL AND DECALS	
0409		English (U.S./Canada ONLY) English operator manual and text free decals.	In Base Price
0413		French	No Added Cost
		AUTOTRAC ACTIVATIONS	
1845		Less AutoTrac Activations G3	In Base Price
1847		AutoTrac SF2 Activation G3	3,500.00
		AUTOTRAC KIT	
1880		Less AutoTrac Kit	In Base Price
1881		AutoTrac Kit (Dealer Installed)	5,831.00
		DISPLAY	
		This is an optional secondary display (GreenStar 3 2630) for mounting on corner post.	
1820		Less GreenStar 3 2630- corner post mount	In Base Price
1825		GreenStar 3 2630 - corner post mount Includes: GS3 2630 Display Mounting Bracket.	6,319.00
		RECEIVER	
1844		Less StarFire 6000 Receiver	In Base Price
1840		StarFire 6000 Receiver - SF1 Provides access to the no-charge SF1 differential correction signal. SF1 provides +/- 15 cm (+/- 6 in) horizontal pass-to-pass accuracy.	3,895.00
		Use of this service, and all rights and obligations of John Deere and the Customer (as identified in the applicable agreement), are governed by the terms and conditions outlined in the applicable Services and Software agreements available at www.JohnDeere.com/Agreements. If these terms and conditions are not agreeable do not proceed and do not use the service.	
1841		StarFire 6000 Receiver - SF3 Includes StarFire 6000 SF3 Ready Activation. SF3 provides +/- 3 cm (1.2 in) horizontal pass-to-pass accuracy with in-season repeatability (where applicable). An SF3 Subscription is required to use SF3 differential corrections. Purchase through www.StellarSupport.com. See Ag Sales Manual for additional information.	7,895.00
1842		StarFire 6000 Receiver - SF3 with 1 year SF3 Subscription Includes StarFire 6000 SF3 Ready Activation and 1 Year SF3 Subscription. SF3 provides +/- 3	8,945.00

W170 Self-Propelled Windrower Traction Unit - Base Cab Continued

0.4.	Attachment		List Price Suggested
Code	Identifier	Description	USD (\$)
		RECEIVERContinued cm (1.2 in) horizontal pass-to-pass accuracy with in-season repeatability (where applicable). See Ag Sales Manual for additional information.	
		Use of this service, and all rights and obligations of John Deere and the Customer (as identified in the applicable agreement), are governed by the terms and conditions outlined in the applicable Services and Software agreements available at www.JohnDeere.com/Agreements. If these terms and conditions are not agreeable do not proceed and do not use the service.	
1843		StarFire 6000 Receiver - SF3 and RTK (Modem/Radio Not Included) Includes StarFire 6000 SF3 Ready Activation and StarFire 6000 RTK Ready Activation. RTK provides +/- 2.5 cm (1 in) horizontal pass-to-pass accuracy with long-term repeatability. RTK functionality requires access to differential corrections from an RTK base station and additional hardware or subscriptions may be required.	11,395.00
		PIVOT PRO ACTIVATION	
184A		Less Pivot Pro Activation - GS3	In Base Price
184B		Pivot Pro Activation - GS3 Pivot Pro Activation - GS3 also requires an AutoTrac Activiation - GS3 to enable.	1,495.00
		DRIVE WHEELS AND TIRES	
3005		Radial Bar (600-65R28) Tire packages are NOT interchangeable between W170 and prior windrower models (i.e. W110, W150, W155).	In Base Price
3025		Turf 580-70R26 (Radial) Tire packages are NOT interchangeable between W170 and prior windrower models (i.e. W110, W150, W155).	-2,041.00
		TAIL WHEELS AND TIRES	
3115		Fork Casters with Suspension - Standard tire size 16.5L-16.1 Tire packages are NOT interchangeable between W170 and prior windrower models (i.e. W110, W150, W155).	In Base Price
		LIGHTING	
9120		Lighting Upgrade - 8 LED Lights (Std on Deluxe Cab)	2,947.00
		FRAME AND CHASSIS	
9100		Center link Self Alignment Kit	413.00
9110		Heavy Header Booster Springs	744.00
9130		Heavy Header Float Booster Spring Doubler	876.00
9140		Initial Rear Ballast Package	2,124.00
9150		Additional Rear Ballast Package (360)	2,018.00
9240		Double Windrow Attachment for W170	12,616.00

W170 Self-Propelled Windrower Traction Unit - Base Cab Continued

Code	Attachment Identifier	Description	List Price Suggested USD (\$)
9250		FRAME AND CHASSISContinued Swath Compressor (Used to anchor windrows in stubble)	7,752.00
		ATTACHMENTS FOR FIELD CONVERSION	
	BE32740	Frame 1100A Series Auger - Double Windrow Attachment for W170	16,491.20
	BE32732	Frame And Chassis Centerlink Self-Alignment Kit for W170 Hands-Free connection of hydraulic centerlink from cab.	454.30
	BE32738	W170 Additional Rear Ballast Package - 360lbs This is a secondary weight. Not recommended to add more than two weights per machine.	2,223.10
	BE32735	W170 Heavy Header Booster Springs	831.60
	BE32736	W170 Heavy Header Float Booster Spring Doubler	970.20
	BE32737	W170 Initial Rear Ballast Package - 360 lbs	2,356.20
	BE32734	Wiring Harness and Hitch Pin for Weight Box for W170	291.50
	BE32733	Lighting Lighting Upgrade - 8 LED Lights For W170 only. Is Included with Deluxe Cab base windrower.	3,241.70
	BE32739	Miscellaneous Swath Compressor for W170	8,542.60

W170 Self-Propelled Windrower Traction Unit - Deluxe Cab

Equipment for Base Machine

John Deere PSS 4.5L FT4 engine
Turbo-Charged 4 cylinder rated 173 hp
Final Tier 4 emissions
Infinitely variable electric-shift motors
Planetary Final Drives
Variable Drive Motor
Transport: 0 to 27 mph (0 to 43 km/h)
Field (Cab Forward): 0 to 16 mph (0 to 26 km/h)
Drive Tires: 600/65R28 Bar
Rear Tires: 16.5L - 16.1 Forked Casters
Adjustable Width Rear Axle
Two Exterior Rear View Mirrors and
One Interior Rear View Mirror
Hydraulic Centerlink
Hydraulic Platform Lift
Spring Platform Float
Fine Float Adjustable from the Cab
Adjustable Cutting Angle

CAB FEATURES: Reversible Operator Station Large Approach Landing to Cab with Movable Service Platforms with Large Integrated Toolbox Tilt Steering Wheel Heater/Air Conditioner Leather Operators station w/ heat and ventilation Automatic Parking Brake Adjustable Air Suspension Seat and Seat Belt Training Seat with Seat Belt CAN-BUS Electrical System GreenStar Ready Armrest Display: Warning Monitor with 2 Line Display and Controls Digital Display of: Engine RPM Ground Speed Traction Unit Hours Engine Hours Belt Speed Knife Speed Reel Speed

GreenStar Ready
Armrest Display: Warning Monitor with 2 Line
Display and Controls
Digital Display of:
Engine RPM
Ground Speed
Traction Unit Hours
Engine Hours
Belt Speed
Knife Speed
Knife Speed
Real Speed
Analog Display of:
Fuel Level
Engine Temperature
Master Control Lever:
Ground Speed Forward/Reverse
Platform Raise/Lower, Tilt
Reel Raise Lower, Fore Aft
Auto Trac Resume Switch
Radio Ready with Two Speakers, Wiring and Antenna
Single-Blade Windshield Wiper
Front and Rear
Exterior Lighting:
Seven Forward Cab Mounted Headlamps

Two Side Floodlamps Cab Mounted, Two Additional Floodlamps on Rear of Machine Warning Beacons Hydraulic Service Access Hydraulic Valves and Filters Electric Control Service Cabinet Access to Fuses and Relays Rotary Wand Air Screen 12-Volt Electrical System with 200 Amp Alternator Two 700 CCA Batteries 140 Gallon (529 L) Fuel Tank Anti-Freeze Hydraulic Oil Turn Signals Flashing Warning Lights Hydraulic System and Couplers to Attach 400D Draper Platforms Less Couplers for 100A Auger Platforms AXLE WEIGHTS: Weight in lbs, with weight box (recommended configuration for towing all drapers 30 ft. or larger), Full fuel and DEF, Bar Drive Tires and Forked 16.5-16.1 Castor Tires, Castors spun IN: Front Axle: 10974 lbs Rear Axle: 6077 lbs Total: 17051 lbs Weight in lbs, with weight box (recommended configuration for towing all drapers 30 ft. or larger), Full fuel and DEF, Bar Drive Tires and Forked 16.5-16.1 Castor Tires, Castors spun OUT: Front Axle: 9154 lbs Rear Axle: 5467 lbs Total: 14621 lbs Weight in lbs, with 16' Auger attached- max axle weight following recomended transport procedures, Full fuel and DEF, Bar Drive Tires and Forked 16.5-16.1 Castor Tires, Castors spun IN: Front Axle: 15170 lbs Rear Axle: 5580 lbs Total: 20750 lbs Weight in lbs, with 16' Auger attached- max axle weight following recomended transport procedures, Full fuel and DEF, Bar Drive Tires and Forked 16.5-16.1 Castor Tires, Castors spun OUT: Front Axle: 14099 lbs Rear Axle: 4509 lbs Total: 18608 lbs

			List Price
	Attachment		Suggested
Code	Identifier	Description	USD (\$)

Select One Code From Each Required Category

BASE MACHINE

4055E

W170 Self-Propelled Windrower Traction Unit - Deluxe Cab

It is not recommended to travel over speeds of 20 mph when transporting header platforms.

213,503.00

W170 Self-Propelled Windrower Traction Unit - Deluxe Cab Continued

Code	Attachment Identifier	Description DESTINATION	List Price Suggested USD (\$)
0184		North America Canada	No Added Cost
0202		United States	In Base Price
		OPERATOR'S MANUAL AND DECALS	
0409		English (U.S./Canada ONLY) English operator manual and text free decals.	In Base Price
0413		French	No Added Cost
		AUTOTRAC ACTIVATIONS	
1845		Less AutoTrac Activations G3	In Base Price
1847		AutoTrac SF2 Activation G3	3,500.00
		AUTOTRAC KIT	
1880		Less AutoTrac Kit	In Base Price
1881		AutoTrac Kit (Dealer Installed)	5,831.00
		DISPLAY	
		This is an optional secondary display (GreenStar 3 2630) for mounting on corner post.	
1820		Less GreenStar 3 2630- corner post mount	In Base Price
1825		GreenStar 3 2630 - corner post mount Includes: GS3 2630 Display Mounting Bracket.	6,319.00
		RECEIVER	
1844		Less StarFire 6000 Receiver	In Base Price
1840		StarFire 6000 Receiver - SF1 Provides access to the no-charge SF1 differential correction signal. SF1 provides +/- 15 cm (+/- 6 in) horizontal pass-to-pass accuracy.	3,895.00
		Use of this service, and all rights and obligations of John Deere and the Customer (as identified in the applicable agreement), are governed by the terms and conditions outlined in the applicable Services and Software agreements available at www.JohnDeere.com/Agreements. If these terms and conditions are not agreeable do not proceed and do not use the service.	
1841		StarFire 6000 Receiver - SF3 Includes StarFire 6000 SF3 Ready Activation. SF3 provides +/- 3 cm (1.2 in) horizontal pass-to-pass accuracy with in-season repeatability (where applicable). An SF3 Subscription is required to use SF3 differential corrections. Purchase through www.StellarSupport.com. See Ag Sales Manual for additional information.	7,895.00
1842		StarFire 6000 Receiver - SF3 with 1 year SF3 Subscription	8,945.00

W170 Self-Propelled Windrower Traction Unit - Deluxe Cab Continued

Code	Attachment Identifier	Description	List Price Suggested USD (\$)
		RECEIVERContinued Includes StarFire 6000 SF3 Ready Activation and 1 Year SF3 Subscription. SF3 provides +/- 3 cm (1.2 in) horizontal pass-to-pass accuracy with in-season repeatability (where applicable). See Ag Sales Manual for additional information. Use of this service, and all rights and obligations of John Deere and the Customer (as	
		identified in the applicable agreement), are governed by the terms and conditions outlined in the applicable Services and Software agreements available at www.JohnDeere.com/Agreements. If these terms and conditions are not agreeable do not proceed and do not use the service.	
1843		StarFire 6000 Receiver - SF3 and RTK (Modem/Radio Not Included) Includes StarFire 6000 SF3 Ready Activation and StarFire 6000 RTK Ready Activation. RTK provides +/- 2.5 cm (1 in) horizontal pass-to-pass accuracy with long-term repeatability. RTK functionality requires access to differential corrections from an RTK base station and additional hardware or subscriptions may be required.	11,395.00
		PIVOT PRO ACTIVATION	
184A		Less Pivot Pro Activation - GS3	In Base Price
184B		Pivot Pro Activation - GS3 Pivot Pro Activation - GS3 also requires an AutoTrac Activiation - GS3 to enable.	1,495.00
		DRIVE WHEELS AND TIRES	
3005		Radial Bar (600-65R28) Tire packages are NOT interchangeable between W170 and prior windrower models (i.e. W110, W150, W155).	In Base Price
3025		Turf 580-70R26 (Radial) Tire packages are NOT interchangeable between W170 and prior windrower models (i.e. W110, W150, W155).	-2,041.00
		TAIL WHEELS AND TIRES	
3115		Fork Casters with Suspension - Standard tire size 16.5L- 16.1 Tire packages are NOT interchangeable between W170 and prior windrower models (i.e. W110, W150, W155).	In Base Price
		FRAME AND CHASSIS	
9100		Center link Self Alignment Kit	413.00
9110		Heavy Header Booster Springs	744.00
9130		Heavy Header Float Booster Spring Doubler	876.00
9140		Initial Rear Ballast Package	2,124.00
9150		Additional Rear Ballast Package (360)	2,018.00
9240		Double Windrow Attachment for W170	12,616.00
9250		Swath Compressor (Used to anchor windrows in stubble)	7,752.00

W170 Self-Propelled Windrower Traction Unit - Deluxe Cab Continued

Code	Attachment Identifier	Description	List Price Suggested USD (\$)
		ATTACHMENTS FOR FIELD CONVERSION	
	BE32740	Frame 1100A Series Auger - Double Windrow Attachment for W170	16,491.20
	BE32732	Frame And Chassis Centerlink Self-Alignment Kit for W170 Hands-Free connection of hydraulic centerlink from cab.	454.30
	BE32738	W170 Additional Rear Ballast Package - 360lbs This is a secondary weight. Not recommended to add more than two weights per machine.	2,223.10
	BE32735	W170 Heavy Header Booster Springs	831.60
	BE32736	W170 Heavy Header Float Booster Spring Doubler	970.20
	BE32737	W170 Initial Rear Ballast Package - 360 lbs	2,356.20
	BE32734	Wiring Harness and Hitch Pin for Weight Box for W170	291.50
		Miscellaneous	
	BE32739	Swath Compressor for W170	8,542.60

W235 Self-Propelled Windrower Traction Unit

Equipment for Base Machine

```
Equipment for Base Traction Unit:
                                                               Merger position (if equipped)
                                                              Right-Hand Cornerpost Display:
ENGINE:
                                                               General Machine Information:
 6-Cylinder Turbo-Charged John Deere PowerTech PVS
                                                               Stop, alarm, info indicators
Engine
                                                              2Engine power meter
 Engine coolant temp
                                                               Park indicator
                                                               Turn signals
 Final Tier IV emissions compliant
                                                               Exhaust filter cleaning indicator
 Electronic fuel injection and shut off
                                                               Fuel gauge
                                                               High beam indicator
DEF gauge
 Air-to-air aftercooled
 Dry type air cleaner
 Rotary screen air intake with vacuum pickup
                                                               Engine RPM
                                                               Ground speed
 Air scoop cooling technology
                                                               Rotary Platform Specific Information: Platform speed
TRANSMISSION:
 Hydrostatic Ground Drive
                                                               Float pressure
 Planetary double reduction final drive
                                                               Selected preset
Gear Ratio: 36.8:1
Dual Speed Drive Motor
Field: 0-25.7 km/h (0-16 mph)
Transport: 0-33.8 km/h (0-21 mph)
                                                               Corner post display ready:
Wired for GS3 2630 and ethernet
                                                               Constant Header Speed platform control
 Automatic Parking Brake
                                                             LIGHTING:
                                                               Front: 6 halogen cab mounted Rear: 2 halogen frame mounted
WHEELS AND TIRES:
 Drive Tires: 580/85R38 155A8 (R1) radial bar tires
                                                               Flashing warning lights
 Rear Tires: 14L x 16.1 8PR Rib Tires Adjustable rear axle width
                                                               Rotating beacon lights (2)
                                                               Turn signals
 IntelliAxle - independent rear suspension and
                                                               Auxiliary side worklight ready
steering assist
                                                              ELECTRICAL:
ECONOMY CAB FEATURES:
                                                               12-V electrical system
 Air suspension operator seat with seat belt
                                                               240 amp alternator
 Fore-aft attenuation
                                                               12-V heavy-duty battery
 Training seat with seat belt
12% LT tinted rear window
                                                               Remote electrical posts for powering fuel nurse
                                                              tank
 Single-blade windshield wiper
                                                               Fuse bank
 Single tilt telescoping steering wheel
                                                               CAN bus communication system
 Heater/air conditioner with automatic temperature
                                                              FRAME AND CHASSIS:
control
 Premium upholstery and storage
                                                               Tapered main frame
 Interior rear view mirror
Exterior rear view mirror
                                                               Rockshaft platform lift
                                                               Hydraulically adjustable platform float
Hydraulically adjusted cutting angle
Heavy-duty hydraulic motor for platform
Independent left/right platform float adjustment
 2 manual, foldable
 Large cup holders
 Auxiliary power outlet strip
 Radio ready
                                                               Windrow merger attachment ready
 Business band radio ready
                                                               Full composite gull-wing doors
                                                               Large toolbox/storage compartment
CONTROLS AND INSTRUMENTATION:
                                                               Hydraulic service cabinet for hydraulic valves
 CommandARM armrest:
                                                               Rigid 4th step for cab access
 GS3 CommandCenter color display,
 18 cm (7 in) non-touch
 Vehicle and platform controls and diagnostics
                                                              568L (150 gal) fuel tank
                                                               26.5 L (7 gal) DEF tank
94.5 L (25 gal) hydraulic oil reservoir
2.7 kg (6.0 lb) R134a refrigerant
49.2 L (13.7 gal) anti-freeze
information
 CommandCenter display scroll wheel and button
 Platform enable/disable switch
 Platform float pressure adjust knob
                                                               Slow Moving Vehicle emblem
 Platform speed adjust knob
                                                               LESS PLATFORM
 Transmission gear select
                                                               Compatible with 994 (4m and 4.5m), 995 and 500R
 Engine speed select
                                                              rotary platforms and 525D, 530D, and 536D draper
 Temperature controls
                                                             platforms
 Worklight switches (if equipped)
                                                              AXLE WEIGHTS:
 Rotating beacon switch
                                                             Without Platform, full fuel
 Hazard light switch
                                                             Front Axle: 4698 kg (10357 lb)
 GreenStar Ready
                                                              Rear Axle: 2605 kg (5743 lb)
 Integrated AutoTrac
                                                             Total: 7303 kg (16100 lb)
 JDLink Enabled
 MTG and antenna installed
 Multi-function hydrostat handle:
 Ground speed forward/reverse
 Platform presets
 AutoTrac resume
 Platform raise/lower, tilt
```

Merger enable/disable (if equipped)

W235 Self-Propelled Windrower Traction Unit

Continued

Code	Attachment Identifier	Description	List Price Suggested USD (\$)
		Select One Code From Each Required Category	
		BASE MACHINE	
		EX-WORKS Ottumwa, Iowa	
		BALLASTING RECOMMENDATIONS: For more information on ballasting recommendations, please visit the Ag Sales Manual.	
4021E		W235 Self-Propelled Windrower Traction Unit Compatible with 525D, 530D, 536D, 994 (4m and 4.5m), 995, and 500R Platforms Only.	164,054.00
		DESTINATION	
		North America	
0184		Canada	No Added Cost
0202		United States	In Base Price
		OPERATOR'S MANUAL AND DECALS	
0409		English (U.S. / Canada / Australia / New Zealand ONLY) English operator manual and decals.	In Base Price
0413		French (Canada ONLY) French operator manual and decals.	No Added Cost
0443		English/Spanish (U.S. ONLY) English and Spanish operator manual and bilingual decals.	No Added Cost
		DRIVE WHEELS AND TIRES	
3000		520/85R38 155A8 (R1) Radial Bar Tires Recommended for best ride quality and for muddy conditions.	In Base Price
3020		480/80R38 149A8 (R1) Radial Bar Tires Required for W235 and W260 with 994 (4m) platform to keep wheel track within platform width and not run over uncut crop. Should NOT be used with 994 (4.5M), 995, or 500R platform due to exceeding maximum load rating of the tire.	-1,640.00
3030		650/75R32 172B (R1W) Radial Bar Tires Recommended for best ride quality and for muddy conditions.	4,382.00
3035		24.5R32 159A8/B (R3) Radial Button Tire Recommended for minimum turf damage on hay crops.	1,926.00
		TAIL WHEELS AND TIRES	
3170		14L x 16.1 8PR Rib Tires Required for use with RCI merger option.	In Base Price

W235 Self-Propelled Windrower Traction Unit Continued

Code	Attachment Identifier	Description	List Price Suggested USD (\$)
		TAIL WHEELS AND TIRESContinued	.,
3180		16.5L x 16.1 8PR Rib Tires NOT compatible with RCI merger due to clearance issues with merger frame.	384.00
		RECEIVER	
1844		Less StarFire 6000 Receiver	In Base Price
1840		StarFire 6000 Receiver - SF1 Provides access to the no-charge SF1 differential correction signal. SF1 provides +/- 15 cm (+/- 6 in) horizontal pass-to-pass accuracy.	3,895.00
		Use of this service, and all rights and obligations of John Deere and the Customer (as identified in the applicable agreement), are governed by the terms and conditions outlined in the applicable Services and Software agreements available at www.JohnDeere.com/Agreements. If these terms and conditions are not agreeable do not proceed and do not use the service.	
1841		StarFire 6000 Receiver - SF3 Includes StarFire 6000 SF3 Ready Activation. SF3 provides +/- 3 cm (1.2 in) horizontal pass-to-pass accuracy with in-season repeatability (where applicable). An SF3 Subscription is required to use SF3 differential corrections. Purchase through www.StellarSupport.com. See Ag Sales Manual for additional information.	7,895.00
1842		StarFire 6000 Receiver - SF3 with 1 year SF3 Subscription Includes StarFire 6000 SF3 Ready Activation and 1 Year SF3 Subscription. SF3 provides +/- 3 cm (1.2 in) horizontal pass-to-pass accuracy with in-season repeatability (where applicable). See Ag Sales Manual for additional information.	8,945.00
		Use of this service, and all rights and obligations of John Deere and the Customer (as identified in the applicable agreement), are governed by the terms and conditions outlined in the applicable Services and Software agreements available at www.JohnDeere.com/Agreements. If these terms and conditions are not agreeable do not proceed and do not use the service.	
1843		StarFire 6000 Receiver - SF3 and RTK (Modem/Radio Not Included) Includes StarFire 6000 SF3 Ready Activation and StarFire 6000 RTK Ready Activation. RTK provides +/- 2.5 cm (1 in) horizontal pass-to-pass accuracy with long-term repeatability. RTK functionality requires access to differential corrections from an RTK base station and additional hardware or subscriptions may be required.	11,395.00
		DISPLAY	
		This is an optional secondary display (GreenStar 3 2630) for mounting on corner post. This secondary display is not supported on the corner post when the GS3 2630 is mounted on the CommandARM (Ultimate Cab package, code 1300).	
1820		Less GreenStar 3 2630 - corner post mount	In Base Price
1825		GreenStar 3 2630 - corner post mount Includes: GreenStar 3 2630 26-cm (10-In.) Display (touchscreen) Ethernet harness Display harness Mounting bracket - BPF10277 - GreenStar Display Cornerpost Bracket - S-Series Combines.	6,319.00

W235 Self-Propelled Windrower Traction Unit

Continued

Code	Attachment Identifier	Description	List Price Suggested USD (\$)
		AUTOTRAC ACTIVATIONS	
1845		Less AutoTrac Activations - GS3	In Base Price
1847		AutoTrac Activation - GS3	3,500.00
		PIVOT PRO ACTIVATION	
184A		Less Pivot Pro Activation - GS3	In Base Price
184B		Pivot Pro Activation - GS3 Pivot Pro Activation - GS3 also requires an AutoTrac Activation - GS3 to enable.	1,495.00
		CONNECTIVITY	
188S		JDLink Connect 5 Year subscription Includes integrated cab wiring harness, antenna, Modular Telematics Gateway (MTG) 4G LTE and Ethernet harnesses, a 50 hour JDLink Access + RDA temporary subscription and 5 year JDLink Connect subscription.	In Base Price
		Features subject to country availability. See Value Selling Navigator for details.	
		Use of this service, and all rights and obligations of John Deere and the Customer (as identified in the applicable agreement), are governed by the terms and conditions outlined in the applicable Services and Software agreements available at www.JohnDeere.com/Agreements. If these terms and conditions are not agreeable do not proceed and do not use the service.	
		OPERATOR'S STATION	
1000		Economy Operator Station Includes: Radio ready with 2 pre-wired speakers and antenna; GS3 CommandCenter 18-cm (7-In.) display (non touchscreen); Standard seat with air suspension; 6 halogen front lights; 2 exterior rear view mirrors, manual adjust; Single tilt/telescoping steering column; Single-blade windshield wiper; Premium upholstery and storage; Business band ready	In Base Price
1100		Standard Operator Station Includes: Standard AM/FM/WB; GS3 CommandCenter 18-cm (7-In.) display (touchscreen); Premium seat with lateral attenuation and low frequency suspension; 8 halogen front lights; 2 exterior rear view mirrors, manual adjust; Dual tilt/telescoping steering column; Footrests; Dual-blade windshield wiper; Premium upholstery and storage; Business band ready	4,844.00
1200		Premium Operator Station Includes: Premium AM/FM/WB/Bluetooth radio with subwoofer and armrest controls; XM Radio Ready (will need to order XM Antenna - KXE10497) GS3 CommandCenter 18-cm (7-In.) display (touchscreen); Premium seat with lateral attenuation and low frequency suspension; 4 halogen front lights and 4 LED front lights;	10,160.00

W235 Self-Propelled Windrower Traction Unit

Continued

Code	Attachment Identifier	Description	List Price Suggested USD (\$)
		OPERATOR'S STATIONContinued 2 exterior rear view mirrors, power adjust; Dual tilt/telescoping steering column; Footrests; Dual-blade windshield wiper; Premium upholstery and storage; Front and rear sunshade; Active refrigerator; Business band ready	
1300		Ultimate Operator Station Includes: Premium AM/FM/WB/Bluetooth radio with subwoofer and armrest controls; XM Ready - must order XM Antenna (KXE10497), GS3 2630 on CommandARM 26-cm (10-In.) display (touchscreen); Premium seat with lateral attenuation and low frequency suspension; 4 halogen front lights and 4 HID front lights; 2 exterior rear view mirrors, power adjust; Dual tilt/telescoping steering column; Footrests; Dual-blade windshield wiper; Large storage bin; Fascia styling; Front and rear sunshade; Active refrigerator; Business band ready	16,595.00
9785		LIGHTING Auxiliary Side Lighting Kit Includes four halogen lights and mounting hardware: two lights each on left and right catwalk hand rail.	353.00
8002		FRAME AND CHASSIS Tool Box Removable toolbox, mounts to left hand catwalk.	163.00
9295		FRAME AND CHASSIS Flexible 4th Step Includes step, flexible mounts, and hardware to add 4th step to W200 Series windrowers. Flexible 4th step substituted in base for rigid 4th step if selected.	186.00

CUSTOMER GOLD KEY PROGRAMS

The Gold Key Customer Experience Tour is a personal guided tour that provides you with the unique opportunity to watch a machine similar to the one you are purchasing during its final stages of manufacturing. This tour can be scheduled by visiting goldkey.deere.com, a part of the Dealer Advertising Resources site.

ALLIED SUPPLIER INFORMATION

DRAPER PLATFORMS:

2016 W235 or W260 traction units come from the factory fully compatible with the 500D Draper Platform and no additional kits are required to purchase.

Note: To put a 500D on a 2014 or 2015 W200 rotary traction unit additional compatibility kits

W235 Self-Propelled Windrower Traction Unit

Continued

			List Price
	Attachment		Suggested
Code	Identifier	Description	USD (\$)

ALLIED SUPPLIER INFORMATION ... Continued...

are required. See the 500D ag sales manual or price pages for complete details on compatibility kits required for 2014 or 2015 W200 windrowers and ordering information.

FOR WINDROW MERGER ATTACHMENT CONTACT:

RCI Engineering LLC 970 Metalcraft Drive Mayville, WI 53050

Telephone: (toll free) (888) 472-4552

Telephone: (920) 387-9804 Fax: (920) 387-9806

Email: Info@RCIengineering.com Website: www.RCIengineering.com

WEIGHT BOX FOR TRANSPORT OF W200 SERIES WINDROWERS WITHOUT A

PLATFORM ATTACHED CONTACT:

RCI Engineering LLC 970 Metalcraft Drive Mayville, WI 53050

Telephone: (toll free) (888) 472-4552

Fax: (920) 387-9806

Email: Info@RCIengineering.com Website: www.RCIengineering.com

Refer to the Agricultural Sales Manual For Additional Information.

POWERGARD PROTECTION PLAN AVAILABLE:

Refer to Pathways/Sales/Marketing Tools/PowerGard Protection for options and pricing.

ATTACHMENTS FOR FIELD CONVERSION

Engine

SWDEF110VKIT 110V Pump Kit

110V Pump Kit

1,21 m (4 Ft.) suction hose with closed system dry-break coupler; 6,09 m (20 Ft.) discharge

hose with stainless steel automatic shutoff nozzle; pump delivers 26,49-37,85 LPM (7-10 GPM); 5-year pump warranty; kit includes a closed system valve and dip tube for a 208,19 L (55-gal) drum.

Allows pump to connect to portable dispensing units, totes and

drums; 1.22 m (4 Ft.) suction hose with closed system dry-break coupler; 6.1 m (20 Ft.) discharge hose with stainless steel automatic shutoff nozzle; pump has built in motor over-heating protection with an internal

pump has butu in motor over-neating protection with an internal 170 degree F thermal overload switch; automatic reset; pump delivers 7-10GPM; 5-year pump warranty; kit includes a closed system valve and dip tube for a 208.2 L (55-gal) drum.

Limited to US/CA.

SWDEF12VKIT 12V Pump Kit 852.86

Allows pump to connect to portable dispensing units, totes and drums; 1.22 m (4 Ft.) suction hose with closed system dry-break coupler; 6.1 m (20 Ft.) discharge hose with stainless steel automatic shutoff nozzle; pump has built in motor over-heating protection with an internal 170 degree F thermal overload switch; automatic reset; pump delivers 7-10GPM; 5-year pump warranty; kit includes a closed

system valve and dip tube for a 208.2 L (55-gal) drum.

Limited to US/CA.

1,21 m (4 Ft.) suction hose with closed system dry-break coupler; 6,09 m (20 Ft.) discharge hose with stainless steel automatic shutoff nozzle; pump delivers 26,49-37,85 LPM (7-10 GPM); 5-year pump warranty; kit includes a closed system valve and dip tube for a 209,19 L

(55-gal) drum.

SWDEF025 2.5 gal. jug of John Deere Diesel Exhaust Fluid

Limited to US/CA.

29,84 x 24,13 x 19,30 cm (11.75 x 9.5 x 7.6 In.); 11,33 kg (25 lbs.) Full.

0.00

W235 Self-Propelled Windrower Traction Unit Continued

Code	Attachment Identifier	Description	List Price Suggested USD (\$)
	SWDEFPDU20T	ATTACHMENTS FOR FIELD CONVERSIONContinued 20 gal. Portable Dispensing Unit with lockable, hinged lid Fluid not included. Includes forklift/strap guide accessible feet; 12V self-priming diaphragm pump; 6,09 m (20 Ft.) dispensing hose with stainless steel, auto shutoff nozzle with swivel; pump delivers 26,49-37,85 LPM (7-10 GPM); DEF port will only accept the appropriate DEF nozzle and will not accept diesel nozzle mishaps; pump is easily removed for use with totes and drums; rust resistant powder coat finish (gray); view strip easily allows operator to monitor DEF levels; outside dimensions: 91,44 cm (36 In.)W x 45,72 cm (18 In.)D x 55,88 cm (22 In.)H. Limited to US/CA.	1,680.00
	SWDEF275	275 gal. Tote of John Deere Diesel Exhaust Fluid 100.07 cm (39.4 In.) x 119.88 cm (47.2 In.) x 116.20 cm (45.75 In.); 2750lbs. Full; Micromatic EPV and Butterfly valve. Includes drop tube/valve; 100,07 cm (39.4 In.)x 119,88 cm (47.2 In.)x 116,20 cm (45.75 In.) 1247,37 kg (2750 lbs.) Full; Micromatic EPV and Butterfly valve. Limited to US/CA.	0.00
	SWDEF330	330 gal. Tote of John Deere Diesel Exhaust Fluid Limited to US/CA. 100,07 cm (39.4 In.) x 119,88 cm (47.2 In.) x 135 cm (53.15 In.); 1424,73 kg (3141 lbs.) Full; Micromatic EPV and Butterfly valve. Includes drop tube/valve; 100,07 cm (39.4 In.)x 119,88 cm (47.2 In.) x 135 cm (53.15 In.) 1424,73 kg (3141 lbs.) Full; Micromatic EPV and Butterfly valve.	0.00
	SWDEF055	55 gal. drum of John Deere Diesel Exhaust Fluid Does not include drop tube/valve; 59,69 cm (23.5 In.) x 88.9 cm (35 In.); 2081,97 kg (550 lbs.) Full. Limited to US/CA.	0.00
	SWDEFPDU60T	60 gal. Portable Dispensing Unit with lockable, hinged lid Includes forklift/strap guide accessible feet; 12V self-priming diaphragm pump; 6,09 m (20 Ft.) dispensing hose with stainless steel, auto shutoff nozzle with swivel; pump delivers 26,49-37,85 LPM (7-10 GPM); DEF port will only accept the appropriate DEF nozzle and will not accept diesel nozzle mishaps; pump is easily removed for use with totes and drums; rust resistant powder coat finish (gray); view strip easily allows operator to monitor DEF levels; outside dimensions: 114,3 cm (45 In.)W x 60,96 cm (24 In.)D x 76.2 cm (30 In.)H. Limited to US/CA. Fluid not included.	1,864.00
	BE32485	Miscellaneous Auxiliary side lighting kit Includes four halogen lights and mounting hardware: two lights each on left and right catwalk hand rail.	388.30
	AH170596	Fire Extinguisher Mounting Bracket Required to mount AH184159 Fire Extinguisher. Also order 14M7518 (qty 3), 19m7804 (qty 3), and M131711 (qty 3) to complete mounting.	111.26
	AT184159	Fire Extinguisher, ABC Dry Chemical (U.S. and Canada)	111.10
	BE32493	Flexible 4th step Includes step, flexible mounts, and hardware to add 4th step to W200 Series windrowers. Flexible 4th step substituted in base for rigid 4th step if selected.	204.60

W235 Self-Propelled Windrower Traction Unit Continued

Code	Attachment Identifier	Description	List Price Suggested USD (\$)
	BE32600	ATTACHMENTS FOR FIELD CONVERSIONContinued Independent Float - Field Installed This kit is intended for MY14 W235 (Rotary Configuration) machines to add independent float for improved functionality and operation with regards to adjusting float independently.	1,699.50
	BE32554	Rear Tire 16.5L X 16.1 8PR Rib	1,786.40
	BE32484	Tool box Removable toolbox, mounts to left hand catwalk.	198.00

W260 Self-Propelled Windrower Traction Unit

Equipment for Base Machine

```
Equipment for Base Traction Unit:
                                                                Right-Hand Cornerpost Display:
ENGINE:
                                                                 General Machine Information:
                                                                 Stop, alarm, info indicators
 6-Cylinder Twin Turbo-Charged John Deere PowerTech
PSS Engine
                                                                 Engine power meter
194 kW (260 Hp) @ 2400 RPM (rated)
213 kW (285 Hp) @ 2200 RPM (peak)
                                                                 Engine coolant temp
                                                                 Park indicator
                                                                 Turn signals
 Final Tier IV emissions compliant
                                                                 Exhaust filter cleaning indicator
 Electronic fuel injection and shut off
                                                                 Fuel gauge
High beam indicator
 Air-to-air aftercooled
 Dry type air cleaner
                                                                 DEF gauge
 Rotary screen air intake with vacuum pickup
                                                                 Engine RPM
 Air scoop cooling technology
                                                                 Ground speed
                                                                 Rotary Platform Specific Information:
TRANSMISSION:
                                                                 Platform speed
 Hydrostatic Ground Drive
                                                                 Float pressure
 Planetary double reduction final drive Gear Ratio: 36.8:1
                                                                 Selected preset
                                                                 Corner post display ready:
Gear Ratio. Solved Motor Field: 0-25.7 km/h (0-16 mph) Transport: 0-33.8 km/h (0-21 mph)
                                                                 Wired for GS3 2630 and ethernet
                                                                 Constant Header Speed platform control
 Automatic Parking Brake
                                                                LIGHTING:
                                                                 Front: 6 halogen cab mounted Rear: 2 halogen frame mounted
WHEELS AND TIRES:
Drive Tires: 580/85R38 155A8 (R1) radial bar tires
Rear Tires: 14L x 16.1 8PR Rib Tires
                                                                 Flashing warning lights
Rotating beacon lights (2)
 Adjustable rear axle width IntelliAxle - independent rear suspension and
                                                                 Turn signals
Auxiliary side worklight ready
steering assist
                                                                ELECTRICAL:
ECONOMY CAB FEATURES:
                                                                 12-V electrical system
Air suspension operator seat with seat belt
                                                                 240 amp alternator
 Fore-aft attenuation
                                                                 12-V heavy-duty battery
 Training seat with seat belt
                                                                 Remote electrical posts for
 12% LT tinted rear window
                                                                 powering fuel nurse tank
 Single-blade windshield wiper
                                                                 Fuse bank
 Single tilt telescoping steering wheel
                                                                 CAN bus communication system
 Heater/air conditioner with automatic temperature
                                                                FRAME AND CHASSIS:
control
 Premium upholstery and storage
                                                                 Tapered main frame
                                                                 Rockshaft platform lift
Hydraulically adjustable platform float
Hydraulically adjusted cutting angle
Heavy-duty hydraulic motor for platform
Independent left/right platform float adjustment
 Interior rear view mirror Exterior rear view mirror 2 manual, foldable
 Large cup holders
 Auxiliary power outlet strip
 Radio ready
                                                                 Windrow merger attachment ready
 Business band radio ready
                                                                 Full composite gull-wing doors
                                                                 Large toolbox/storage compartment
CONTROLS AND INSTRUMENTATION:
                                                                 Hydraulic service cabinet for
 CommandARM armrest:
                                                                 hydraulic valves
 GS3 CommandCenter color display, 18 cm (7 in)
                                                                 Rigid 4th step for cab access
non-touch
 Vehicle and platform controls and diagnostics
                                                                VEHICLE:
information
                                                                 620 L (150 gal) fuel tank
 CommandCenter display scroll wheel and button
                                                                 26.5 L (7 gal) DEF tank
                                                                 94.5 L (25 gal) hydraulic oil reservoir
2.7 kg (6.0 lb) R134a refrigerant
49.2 L (13.7 gal) anti-freeze
 Platform enable/disable switch
 Platform float pressure adjust knob
 Platform speed adjust knob
                                                                 Slow Moving Vehicle emblem
 Transmission gear select
                                                                LESS PLATFORM
 Engine speed select
                                                                Compatible with 994 (4m and 4.5m), 995 and 500R
 Temperature controls
                                                                rotary platforms and 525D, 530D, and 536D draper
 Worklight switches (if equipped)
                                                                platforms
 Rotating beacon switch
 Hazard light switch
                                                                AXLE WEIGHTS:
 GreenStar Ready
                                                                Without Platform, full fuel
                                                                Front Axle: 4732 kg (10432 lb)
Rear Axle: 2616 kg (5768 lb)
 Integrated AutoTrac
 JDLink Enabled
 MTG and antenna installed
                                                                Total: 7348 kg (16200 lb)
Multi-function hydrostat handle:
 Ground speed forward/reverse
 Platform presets
 AutoTrac resume
 Platform raise/lower, tilt
 Merger enable/disable (if equipped)
```

Merger position (if equipped)

W260 Self-Propelled Windrower Traction Unit Continued

Code	Attachment Identifier	Description	List Price Suggested USD (\$)
		Select One Code From Each Required Category	
		BASE MACHINE	
		EX-WORKS Ottumwa, Iowa	
		BALLASTING RECOMMENDATIONS: For more information on ballasting recommendations, please visit the Ag Sales Manual.	
4031E		W260 Self-Propelled Windrower Traction Unit Compatible with 525D, 530D, 536D, 994 (4m and 4.5m), 995, and 500R Platforms Only.	176,747.00
		DESTINATION	
		North America	
0184		Canada	No Added Cost
0202		United States	In Base Price
		OPERATOR'S MANUAL AND DECALS	
0409		English (U.S. / Canada / Australia / New Zealand ONLY) English operator manual and decals.	In Base Price
0413		French (Canada ONLY) French operator manual and decals.	No Added Cost
0443		English/Spanish (U.S. ONLY) English and Spanish operator manual and bilingual decals.	No Added Cost
		DRIVE WHEELS AND TIRES	
3000		520/85R38 155A8 (R1) Radial Bar Tires Recommended for best ride quality and for muddy conditions.	In Base Price
3020		480/80R38 149A8 (R1) Radial Bar Tires Required for W235 and W260 with 994 (4m) platform to keep wheel track within platform width and not run over uncut crop. Should NOT be used with 994 (4.5M), 995, or 500R platform due to exceeding maximum load rating of the tire.	-1,640.00
3030		650/75R32 172B (R1W) Radial Bar Tires Recommended for best ride quality and for muddy conditions.	4,382.00
3035		24.5R32 159A8/B (R3) Radial Button Tire Recommended for minimum turf damage on hay crops.	1,926.00
		TAIL WHEELS AND TIRES	
3170		14L x 16.1 8PR Rib Tires Required for use with RCI merger option.	In Base Price

W260 Self-Propelled Windrower Traction Unit Continued

Code	Attachment Identifier	Description	List Price Suggested USD (\$)
		TAIL WHEELS AND TIRESContinued	
3180		16.5L x 16.1 8PR Rib Tires NOT compatible with RCI merger due to clearance issues with merger frame.	384.00
		RECEIVER	
1844		Less StarFire 6000 Receiver	In Base Price
1840		StarFire 6000 Receiver - SF1 Provides access to the no-charge SF1 differential correction signal. SF1 provides +/- 15 cm (+/- 6 in) horizontal pass-to-pass accuracy.	3,895.00
		Use of this service, and all rights and obligations of John Deere and the Customer (as identified in the applicable agreement), are governed by the terms and conditions outlined in the applicable Services and Software agreements available at www.JohnDeere.com/Agreements. If these terms and conditions are not agreeable do not proceed and do not use the service.	
1841		StarFire 6000 Receiver - SF3 Includes StarFire 6000 SF3 Ready Activation. SF3 provides +/- 3 cm (1.2 in) horizontal pass-to-pass accuracy with in-season repeatability (where applicable). An SF3 Subscription is required to use SF3 differential corrections. Purchase through www.StellarSupport.com. See Ag Sales Manual for additional information.	7,895.00
1842		StarFire 6000 Receiver - SF3 with 1 year SF3 Subscription Includes StarFire 6000 SF3 Ready Activation and 1 Year SF3 Subscription. SF3 provides +/- 3 cm (1.2 in) horizontal pass-to-pass accuracy with in-season repeatability (where applicable). See Ag Sales Manual for additional information.	8,945.00
		Use of this service, and all rights and obligations of John Deere and the Customer (as identified in the applicable agreement), are governed by the terms and conditions outlined in the applicable Services and Software agreements available at www.JohnDeere.com/Agreements. If these terms and conditions are not agreeable do not proceed and do not use the service.	
1843		StarFire 6000 Receiver - SF3 and RTK (Modem/Radio Not Included) Includes StarFire 6000 SF3 Ready Activation and StarFire 6000 RTK Ready Activation. RTK provides +/- 2.5 cm (1 in) horizontal pass-to-pass accuracy with long-term repeatability. RTK functionality requires access to differential corrections from an RTK base station and additional hardware or subscriptions may be required.	11,395.00
		DISPLAY	
		This is an optional secondary display (GreenStar 3 2630) for mounting on corner post. This secondary display is not supported on the corner post when the GS3 2630 is mounted on the CommandARM (Ultimate Cab package, code 1300).	
1820		Less GreenStar 3 2630 - corner post mount	In Base Price
1825		GreenStar 3 2630 - corner post mount Includes: GreenStar 3 2630 26-cm (10-In.) Display (touchscreen) Ethernet harness Display harness Mounting bracket - BPF10277 - GreenStar Display Cornerpost Bracket - S-Series Combines.	6,319.00

W260 Self-Propelled Windrower Traction Unit

Continued

Code	Attachment Identifier	Description	List Price Suggested USD (\$)
		AUTOTRAC ACTIVATIONS	
1845		Less AutoTrac Activations - GS3	In Base Price
1847		AutoTrac Activation - GS3	3,500.00
		PIVOT PRO ACTIVATION	
184A		Less Pivot Pro Activation - GS3	In Base Price
184B		Pivot Pro Activation - GS3 Pivot Pro Activation - GS3 also requires an AutoTrac Activation - GS3 to enable.	1,495.00
		CONNECTIVITY	
188S		JDLink Connect 5 Year subscription Includes integrated cab wiring harness, antenna, Modular Telematics Gateway (MTG) 4G LTE and Ethernet harnesses, a 50 hour JDLink Access + RDA temporary subscription and 5 year JDLink Connect subscription.	In Base Price
		Features subject to country availability. See Value Selling Navigator for details.	
		Use of this service, and all rights and obligations of John Deere and the Customer (as identified in the applicable agreement), are governed by the terms and conditions outlined in the applicable Services and Software agreements available at www.JohnDeere.com/Agreements. If these terms and conditions are not agreeable do not proceed and do not use the service.	
		OPERATOR'S STATION	
1000		Economy Operator Station Includes: Radio ready with 2 pre-wired speakers and antenna; GS3 CommandCenter 18-cm (7-In.) display (non touchscreen); Standard seat with air suspension; 6 halogen front lights; 2 exterior rear view mirrors, manual adjust; Single tilt/telescoping steering column; Single-blade windshield wiper; Premium upholstery and storage; Business band ready	In Base Price
1100		Standard Operator Station Includes: Standard AM/FM/WB; GS3 CommandCenter 18-cm (7-In.) display (touchscreen); Premium seat with lateral attenuation and low frequency suspension; 8 halogen front lights; 2 exterior rear view mirrors, manual adjust; Dual tilt/telescoping steering column; Footrests; Dual-blade windshield wiper; Premium upholstery and storage; Business band ready	4,844.00
1200		Premium Operator Station Includes: Premium AM/FM/WB/Bluetooth radio with subwoofer and armrest controls; XM Radio Ready (will need to order XM Antenna - KXE10497) GS3 CommandCenter 18-cm (7-In.) display (touchscreen); Premium seat with lateral attenuation and low frequency suspension; 4 halogen front lights and 4 LED front lights;	10,160.00

W260 Self-Propelled Windrower Traction Unit

Continued

Code	Attachment Identifier	Description	List Price Suggested USD (\$)
		OPERATOR'S STATIONContinued 2 exterior rear view mirrors, power adjust; Dual tilt/telescoping steering column; Footrests; Dual-blade windshield wiper; Premium upholstery and storage; Front and rear sunshade; Active refrigerator; Business band ready	
1300		Ultimate Operator Station Includes: Premium AM/FM/WB/Bluetooth radio with subwoofer and armrest controls; XM Ready - must order XM Antenna (KXE10497), GS3 2630 on CommandARM 26-cm (10-In.) display (touchscreen); Premium seat with lateral attenuation and low frequency suspension; 4 halogen front lights and 4 HID front lights; 2 exterior rear view mirrors, power adjust; Dual tilt/telescoping steering column; Footrests; Dual-blade windshield wiper; Large storage bin; Frascia styling; Front and rear sunshade; Active refrigerator; Business band ready	16,595.00
9785		LIGHTING Auxiliary Side Lighting Kit Includes four halogen lights and mounting hardware: two lights each on left and right catwalk hand rail.	353.00
8002		FRAME AND CHASSIS Tool Box Removable toolbox, mounts to left hand catwalk.	163.00
9295		FRAME AND CHASSIS Flexible 4th Step Includes step, flexible mounts, and hardware to add 4th step to W200 Series windrowers. Flexible 4th step substituted in base for rigid 4th step if selected.	186.00

CUSTOMER GOLD KEY PROGRAMS

The Gold Key Customer Experience Tour is a personal guided tour that provides you with the unique opportunity to watch a machine similar to the one you are purchasing during its final stages of manufacturing. This tour can be scheduled by visiting goldkey.deere.com, a part of the Dealer Advertising Resources site.

ALLIED SUPPLIER INFORMATION

DRAPER PLATFORMS:

2016 W235 or W260 traction units come from the factory fully compatible with the 500D Draper Platform and no additional kits are required to purchase.

Note: To put a 500D on a 2014 or 2015 W200 rotary traction unit additional compatibility kits

W260 Self-Propelled Windrower Traction Unit

Continued

			List Price
	Attachment		Suggested
Code	Identifier	Description	USD (\$)

ALLIED SUPPLIER INFORMATION ...Continued...

are required. See the 500D ag sales manual or price pages for complete details on compatibility kits required for 2014 or 2015 W200 windrowers and ordering information.

FOR WINDROW MERGER ATTACHMENT CONTACT:

RCI Engineering LLC 970 Metalcraft Drive Mayville, WI 53050

Telephone: (toll free) (888) 472-4552

Telephone: (920) 387-9804 Fax: (920) 387-9806

Email: Info@RCIengineering.com Website: www.RCIengineering.com

WEIGHT BOX FOR TRANSPORT OF W200 SERIES WINDROWERS WITHOUT A

PLATFORM ATTACHED CONTACT:

RCI Engineering LLC 970 Metalcraft Drive Mayville, WI 53050

Telephone: (toll free) (888) 472-4552

Fax: (920) 387-9806

Email: Info@RCIengineering.com Website: www.RCIengineering.com

Refer to the Agricultural Sales Manual For Additional Information.

POWERGARD PROTECTION PLAN AVAILABLE:

Refer to Pathways/Sales/Marketing Tools/PowerGard Protection for options and pricing.

ATTACHMENTS FOR FIELD CONVERSION

Engine

SWDEF110VKIT

110V Pump Kit 858.57 1,21 m (4 Ft.) suction hose with closed system dry-break coupler; 6,09 m (20 Ft.) discharge

hose with stainless steel automatic shutoff nozzle; pump delivers 26,49-37,85 LPM (7-10 GPM); 5-year pump warranty; kit includes a closed system valve and dip tube for a 208,19 L (55-gal) drum.

Allows pump to connect to portable dispensing units, totes and drums; 1.22 m (4 Ft.) suction hose with closed system dry-break coupler; 6.1 m (20 Ft.) discharge hose with stainless steel automatic shutoff nozzle;

pump has built in motor over-heating protection with an internal 170 degree F thermal overload switch; automatic reset; pump delivers 7-10GPM; 5-year pump warranty; kit includes a closed system valve and dip tube for a 208.2 L (55-gal) drum.

Limited to US/CA.

SWDEF12VKIT 12V Pump Kit 852.86

> Allows pump to connect to portable dispensing units, totes and drums; 1.22 m (4 Ft.) suction hose with closed system dry-break coupler; 6.1 m (20 Ft.) discharge hose with stainless steel automatic shutoff nozzle; pump has built in motor over-heating protection with an internal 170 degree F thermal overload switch; automatic reset; pump delivers 7-10GPM; 5-year pump warranty; kit includes a closed

system valve and dip tube for a 208.2 L (55-gal) drum.

Limited to US/CA.

1,21 m (4 Ft.) suction hose with closed system dry-break coupler; 6,09 m (20 Ft.) discharge hose with stainless steel automatic shutoff nozzle; pump delivers 26,49-37,85 LPM (7-10 GPM); 5-year pump warranty; kit includes a closed system valve and dip tube for a 209,19 L

(55-gal) drum.

SWDEF025 2.5 gal. jug of John Deere Diesel Exhaust Fluid

Limited to US/CA

29,84 x 24,13 x 19,30 cm (11.75 x 9.5 x 7.6 In.); 11,33 kg (25 lbs.) Full.

0.00

W260 Self-Propelled Windrower Traction Unit Continued

Code	Attachment Identifier	Description	List Price Suggested USD (\$)
	SWDEFPDU20T	ATTACHMENTS FOR FIELD CONVERSIONContinued 20 gal. Portable Dispensing Unit with lockable, hinged lid Fluid not included. Includes forklift/strap guide accessible feet; 12V self-priming diaphragm pump; 6,09 m (20 Ft.) dispensing hose with stainless steel, auto shutoff nozzle with swivel; pump delivers 26,49-37,85 LPM (7-10 GPM); DEF port will only accept the appropriate DEF nozzle and will not accept diesel nozzle mishaps; pump is easily removed for use with totes and drums; rust resistant powder coat finish (gray); view strip easily allows operator to monitor DEF levels; outside dimensions: 91,44 cm (36 In.)W x 45,72 cm (18 In.)D x 55,88 cm (22 In.)H. Limited to US/CA.	1,680.00
	SWDEF275	275 gal. Tote of John Deere Diesel Exhaust Fluid 100.07 cm (39.4 In.) x 119.88 cm (47.2 In.) x 116.20 cm (45.75 In.); 2750lbs. Full; Micromatic EPV and Butterfly valve. Includes drop tube/valve; 100,07 cm (39.4 In.)x 119,88 cm (47.2 In.)x 116,20 cm (45.75 In.) 1247,37 kg (2750 lbs.) Full; Micromatic EPV and Butterfly valve. Limited to US/CA.	0.00
	SWDEF330	330 gal. Tote of John Deere Diesel Exhaust Fluid Limited to US/CA. 100,07 cm (39.4 In.) x 119,88 cm (47.2 In.) x 135 cm (53.15 In.); 1424,73 kg (3141 lbs.) Full; Micromatic EPV and Butterfly valve. Includes drop tube/valve; 100,07 cm (39.4 In.)x 119,88 cm (47.2 In.) x 135 cm (53.15 In.) 1424,73 kg (3141 lbs.) Full; Micromatic EPV and Butterfly valve.	0.00
	SWDEF055	55 gal. drum of John Deere Diesel Exhaust Fluid Does not include drop tube/valve; 59,69 cm (23.5 In.) x 88.9 cm (35 In.); 2081,97 kg (550 lbs.) Full. Limited to US/CA.	0.00
	SWDEFPDU60T	60 gal. Portable Dispensing Unit with lockable, hinged lid Includes forklift/strap guide accessible feet; 12V self-priming diaphragm pump; 6,09 m (20 Ft.) dispensing hose with stainless steel, auto shutoff nozzle with swivel; pump delivers 26,49-37,85 LPM (7-10 GPM); DEF port will only accept the appropriate DEF nozzle and will not accept diesel nozzle mishaps; pump is easily removed for use with totes and drums; rust resistant powder coat finish (gray); view strip easily allows operator to monitor DEF levels; outside dimensions: 114,3 cm (45 In.)W x 60,96 cm (24 In.)D x 76.2 cm (30 In.)H. Limited to US/CA. Fluid not included.	1,864.00
	BE32485	Miscellaneous Auxiliary side lighting kit Includes four halogen lights and mounting hardware: two lights each on left and right catwalk hand rail.	388.30
	AH170596	Fire Extinguisher Mounting Bracket Required to mount AH184159 Fire Extinguisher. Also order 14M7518 (qty 3), 19m7804 (qty 3), and M131711 (qty 3) to complete mounting.	111.26
	AT184159	Fire Extinguisher, ABC Dry Chemical (U.S. and Canada)	111.10
	BE32493	Flexible 4th step Includes step, flexible mounts, and hardware to add 4th step to W200 Series windrowers. Flexible 4th step substituted in base for rigid 4th step if selected.	204.60

W260 Self-Propelled Windrower Traction Unit Continued

Code	Attachment Identifier	Description	List Price Suggested USD (\$)
	BE32554	ATTACHMENTS FOR FIELD CONVERSIONContinued Rear Tire 16.5L X 16.1 8PR Rib	1,786.40
	BE32484	Tool box Removable toolbox, mounts to left hand catwalk.	198.00

160A Auger Platform - 16 Ft. (4.9 m)

Equipment for Base Machine

Cutting Width: 14 Ft. 9 In. (4496 mm) 140A, 16 Ft. 3 In. (4953 mm) 160A, 17 Ft. 9 In. (5410 mm) 180A Hydraulically Driven with Independent Variable Speeds of Reel, Auger, and Knife/Conditioner Timed Dual-Knife Drive with Kevlar Reinforced Cogged Belts Forged Two Tine Guards with Adjustable Hold Downs, and Bolt On Sickle Sections Storage for Extra Knives in Knockdown Bar Reel: Six-Bat Reel with Enclosed Oval Tube Bats Heavy-Duty Bolt-On Reel Spiders Heavy-Duty, High Density, Wraparound Reel Teeth Heavy-Duty Tooth Pipes with Greaseable Ball Bearings Steel Reel Cam Steel Reel Teeth Adjustable Reel Speed Header Index Automatic Reel Speed Control with W110 or W150 $\,$ Right Hand and Left Hand Inboard Mounted Gauge Shoes Steel Conditioner Rolls 102 In. Long, Intermeshing Straight Steel Flutes

with N Bar Profile Adjustable Roll Spacing and Roll Pressure Single 20" Auger Crop Delivery Poly Auger Pan with Strippers Drop Out Area for Soil and Rocks Between Auger and Conditioner Single Lever Adjustable Swath Board Flat Face Hydraulic Quick Coupler Connection for Compatibility with W110 or W150 Hydraulic Quick Couplers for One Power Unit (W110 or W150) Transport Warning Lights Mechanical Reversing Tool

Requires Option 9048 for Forming Shields which Includes Forming Shields with Vanes and Adjustable Side Panels and Fluff Board Forming Shield Attaching Hardware

53,096.00

Code	Attachment Identifier	Description	List Price Suggested USD (\$)
		Select One Code From Each Required Category	1

BASE MACHINE

EX-WORKS Winnipeg, MB or Port of Entry

Compatible with W110, W150, W155, or W170 windrowers. 180A 18' auger platforms are not compatible with W110 due to power level. 1100A auger platforms, and 1400D series draper

platforms are only compatible with the W170.

160A Auger Platform - 16 Ft. (4.9 m) 4240E

Option code 9048 forming shield kit is required with this base code. Be sure to select this code

within the optional equipment section.

If mounting on a W110, must also order Check Valve to prevent reel movement on startup (part

	number AFH209759).	pun
	DESTINATION	
0202	United States	In Base Price
0184	Canada	No Added Cost
	OPERATOR'S MANUAL AND DECALS	
	English Operators Manuals are included with all other languages selected.	
0409	English (U.S. / Canada ONLY) English operator manual and text free decals.	In Base Price
0443	English/Spanish (U.S. ONLY) English and Spanish operator manual and text free decals.	No Added Cost

160A Auger Platform - 16 Ft. (4.9 m)

Continued


Code	Attachment Identifier	Description	List Price Suggested USD (\$)
0413		OPERATOR'S MANUAL AND DECALSContinued French (Canada ONLY) French operator manual and text free decals.	No Added Cost
		FRAME	
9090		Windrow Merger Attachment for W150 and W155 Dealer Installed. Recommended for 140A and 160A auger platforms and 425D Ft. and narrower draper platforms.	12,577.00
		MISCELLANEOUS	
9000		Gauge Rollers (Qty. 2) Dealer installed. One set can be installed in outboard position only. If desired, order additional gauge roller set BE32358 to replace inboard mounted gauge shoes.	1,806.00
9010		Additional Gauge Shoes (Qty. 2) Dealer installed. One set can be installed in outboard position. One set of shoes comes in base and is factory installed (inboard mounted on all models). This can also be used as replacement sets.	616.00
9040		Tall Crop Divider Dealer installed. Includes left and right side crop dividers, hardware, and extensions to raise knock down bar for harvesting tall crops.	770.00
9048		Forming Shields Kit Dealer Installed. Includes forming shields and attaching hardware to equip one W110, W150, W155, or W170 windrower. One set required for each 100A or 1100A platform except for on grass seed headers. Option Code 9048 MUST be ordered for each Auger Platform.	1,357.00
9020		Non Clog Guards 16 Ft. Dealer Installed. It is in addition to or for replacement of pointed guards in base equipment on the 160A or 1160A. For the 160A / 1160A grass seed, non clog guards are already in base equipment.	2,632.00
9077		Replacement Reel Bat Kit 16 Ft 160A Dealer Installed. Can also be installed as an additional bat for improved feeding.	1,806.00
		BALLASTING RECOMMENDATIONS	
		Ballasting weights should be ordered through weight program. For more information on ballasting recommendations, please visit the Ag Sales Manual.	
		ATTACHMENTS FOR FIELD CONVERSION	
	BE32368	Miscellaneous Additional gauge shoes (quantity 2) Dealer installed, outboard position. Can also be used as replacement part for factory installed inboard mounted gauge shoes.	678.70

Dealer installed. One set of shoes is factory installed (inboard mounted on all models). Dealer installed. One set can be installed in outboard position. One set of shoes is factory installed (inboard mounted on all models). Can also be used as replacement sets.

inboard mounted gauge shoes.

160A Auger Platform - 16 Ft. (4.9 m) Continued

Code	Attachment Identifier	Description	List Price Suggested USD (\$)
	BE32358	ATTACHMENTS FOR FIELD CONVERSIONContinued Gauge rollers (quantity 2) Dealer installed, outboard position. If desired, order additional gauge roller set BE32358 to replace inboard mounted gauge shoes. Dealer Installed, can replace gauge shoes. Dealer installed. One set can be installed in outboard position only.	1,965.70
	BE32378	Non clog guards 4.8768 m (16 ft.) Dealer Installed. It is in addition to or for replacement of pointed guards in base equipment.	2,856.70
	BE32420	Replacement reel bat kit 4.8768 m (16 ft) - 160A Dealer Installed. Can also be installed as an additional bat for improved feeding.	1,956.90
	BE32361	Reverser - W150 only Recommended with hay conditioner on draper platforms. Compatible with W150 or W155 ONLY. Not compatible with W110. Reverses Knife, and optional conditioner on 400D Draper Platforms, (does not reverse reel or draper belt) Reverses Knife, Auger, Reel, and Conditioner on 100A Auger Platforms.	1,499.30
	BE32399	Tall crop divider Dealer installed. Includes left and right side crop dividers, hardware, and extensions to raise knock down bar for harvesting tall crops.	837.10
	BE32428	Windrow merger attachment for W150 Recommended for 25ft. and under draper platforms and all auger platforms. Requires hay conditioner on draper platforms on to transfer crop to belt on double windrow attachment. Enables double windrowing on all platform sizes up to 30ft. Enables triple windrowing with up to 16ft. platforms. Dealer Installed. Recommended for 160A auger platforms and 425D Ft. and narrower under draper platforms. Requires hay conditioner on draper platforms on to transfer crop to belt on double windrow attachment.	14,707.00



160A Auger Grass Seed Platform - 16 Ft. (4.9 m)

Equipment for Base Machine

Cutting Width: 16 Ft. 3 In. (4953 mm) Hydraulically Driven with Independent Variable Speeds of Reel, Auger, and Knife Timed Dual-Knife Drive with Kevlar Reinforced Cogged Belts Forged Two Tine Not Clog Guards with Adjustable Hold Downs, and Bolt On Sickle Sections Sickle Sections: Fine, Over Serrated with Fourteen Serrations per Inch Storage for Extra Knives in Knockdown Bar Reel: Seven-Bat Reel with Enclosed Oval Tube Bats Heavy-Duty Bolt-On Reel Spiders Heavy-Duty, High Density, Wraparound Reel Teeth Heavy-Duty Tooth Pipes with Greaseable Ball Bearings Steel Reel Cam Steel Reel Teeth

Adjustable Reel Speed

0409

0443

0413

Header Index Automatic Reel Speed Control with W110 or W150
Right Hand and Left Hand Inboard Mounted Gauge Shoes
Less Conditioner Rolls
Adjustable Windrow Opening with Forming Rods
Single 20" Undershot Auger Crop Delivery
Poly Auger Pan with Strippers
Flat Face Hydraulic Quick Coupler Connection
for Compatibility with W110 or W150
Transport Warning Lights
Requires Option 9000 for outboard Gauge Rollers

or Option 9010 for outboard Gauge Shoes

			List Price
	Attachment		Suggested
Code	Identifier	Description	USD (\$)

Select One Code From Each Required Category **BASE MACHINE** EX-WORKS Winnipeg, MB or Port of Entry Compatible with W110, W150, W155, or W170 windrowers. 180A 18' auger platforms are not compatible with W110 due to power level. 1100A auger platforms, and 1400D series draper platforms are only compatible with the W170. 160A Auger Grass Seed Platform - 16 Ft. (4.9 m) 4245E 49,462.00 Outboard gauge shoes or gauge rollers are required. Be sure to check code 9000 (rollers) or 9010 (shoes) from the optional equipment section. If mounting on a W110, must also order Check Valve to prevent reel movement on startup (part number AFH209759). DESTINATION 0202 **United States** In Base Price 0184 Canada No Added Cost OPERATOR'S MANUAL AND DECALS English Operators Manuals are included with all other languages selected.

In Base Price

No Added Cost

No Added Cost

English (U.S. / Canada ONLY)

English/Spanish (U.S. ONLY)

French (Canada ONLY)

English operator manual and text free decals.

French operator manual and text free decals.

English and Spanish operator manual and text free decals.

160A Auger Grass Seed Platform - 16 Ft. (4.9 m) Continued

Code	Attachment Identifier	Description	List Price Suggested USD (\$)
		MISCELLANEOUS	
9000		Gauge Rollers (Qty. 2)	1,806.00
9010		Additional Gauge Shoes (Qty. 2)	616.00
9040		Tall Crop Divider Dealer installed. Includes left and right side crop dividers, hardware, and extensions to raise knock down bar for harvesting tall crops.	770.00
		BALLASTING RECOMMENDATIONS	
		Ballasting weights should be ordered through weight program. For more information on ballasting recommendations, please visit the Ag Sales Manual.	
		ATTACHMENTS FOR FIELD CONVERSION	
	BE32368	Miscellaneous Additional gauge shoes (quantity 2) Dealer installed, outboard position. Can also be used as replacement part for factory installed inboard mounted gauge shoes. Dealer installed. One set of shoes is factory installed (inboard mounted on all models). Dealer installed. One set can be installed in outboard position. One set of shoes is factory installed (inboard mounted on all models). Can also be used as replacement sets.	678.70
	BE32358	Gauge rollers (quantity 2) Dealer installed, outboard position. If desired, order additional gauge roller set BE32358 to replace inboard mounted gauge shoes. Dealer Installed, can replace gauge shoes. Dealer installed. One set can be installed in outboard position only.	1,965.70
	BE32361	Reverser - W150 only Recommended with hay conditioner on draper platforms. Compatible with W150 or W155 ONLY. Not compatible with W110. Reverses Knife, and optional conditioner on 400D Draper Platforms, (does not reverse reel or draper belt) Reverses Knife, Auger, Reel, and Conditioner on 100A Auger Platforms.	1,499.30
	BE32399	Tall crop divider Dealer installed. Includes left and right side crop dividers, hardware, and extensions to raise knock down bar for harvesting tall crops.	837.10
	BE32428	Windrow merger attachment for W150 Recommended for 25ft. and under draper platforms and all auger platforms. Requires hay conditioner on draper platforms on to transfer crop to belt on double windrow attachment. Enables double windrowing on all platform sizes up to 30ft. Enables triple windrowing with up to 16ft. platforms. Dealer Installed. Recommended for 160A auger platforms and 425D Ft. and narrower under draper platforms. Requires hay conditioner on draper platforms on to transfer crop to belt on double windrow attachment.	14,707.00

180A Auger Platform - 18 Ft. (5.5 m)

Equipment for Base Machine

Cutting Width: 14 Ft. 9 In. (4496 mm) 140A, 16 Ft. 3 In. (4953 mm) 160A, 17 Ft. 9 In. (5410 mm) 180A Hydraulically Driven with Independent Variable Speeds of Reel, Auger, and Knife/Conditioner Timed Dual-Knife Drive with Kevlar Reinforced Cogged Belts Forged Two Tine Guards with Adjustable Hold Downs, and Bolt On Sickle Sections Storage for Extra Knives in Knockdown Bar Reel: Six-Bat Reel with Enclosed Oval Tube Bats Heavy-Duty Bolt-On Reel Spiders Heavy-Duty, High Density, Wraparound Reel Teeth Heavy-Duty Tooth Pipes with Greaseable Ball Bearings Steel Reel Cam Steel Reel Teeth Adjustable Reel Speed Header Index Automatic Reel Speed Control with W110 or W150 Right Hand and Left Hand Inboard Mounted Gauge Shoes Steel Conditioner Rolls 102 In. Long, Intermeshing Straight Steel Flutes

with N Bar Profile Adjustable Roll Spacing and Roll Pressure Single 20" Auger Crop Delivery Poly Auger Pan with Strippers Drop Out Area for Soil and Rocks Between Auger and Conditioner Single Lever Adjustable Swath Board Flat Face Hydraulic Quick Coupler Connection for Compatibility with W110 or W150 Hydraulic Quick Couplers for One Power Unit (W110 or W150) Transport Warning Lights Mechanical Reversing Tool

Requires Option 9048 for Forming Shields which Includes Forming Shields with Vanes and Adjustable Side Panels and Fluff Board Forming Shield Attaching Hardware

			List Price
	Attachment		Suggested
Code	Identifier	Description	ÜSD (\$)

Select One Code From Each Required Category

BASE MACHINE

EX-WORKS Winnipeg, MB or Port of Entry

Compatible with W110, W150, W155, or W170 windrowers. 180A 18' auger platforms are not compatible with W110 due to power level. 1100A auger platforms, and 1400D series draper

platforms are only compatible with the W170.

180A Auger Platform - 18 Ft. (5.5 m) 4260E

Option code 9048 forming shield kit is required with this base code. Be sure to select this code

within the optional equipment section.

Recommended for use with W150 or W155 windrower. Not compatible with W110 due to

power requirement.

DESTINATION

0202	United States	In Base Price
0184	Canada	No Added Cost

OPERATOR'S MANUAL AND DECALS

English Operators Manuals are included with all other languages selected.

0409 English (U.S. / Canada ONLY)

English operator manual and text free decals.

0443 English/Spanish (U.S. ONLY)

English and Spanish operator manual and text free decals.

No Added Cost

In Base Price


54,133.00

180A Auger Platform - 18 Ft. (5.5 m) Continued

Code	Attachment Identifier	Description	List Price Suggested USD (\$)
0413		OPERATOR'S MANUAL AND DECALSContinued French (Canada ONLY) French operator manual and text free decals.	No Added Cost
		MISCELLANEOUS	
9000		Gauge Rollers (Qty. 2) Dealer installed. One set can be installed in outboard position only. If desired, order additional gauge roller set BE32358 to replace inboard mounted gauge shoes.	1,806.00
9010		Additional Gauge Shoes (Qty. 2) Dealer installed. One set can be installed in outboard position. One set of shoes comes in base and is factory installed (inboard mounted on all models). This can also be used as replacement sets.	616.00
9040		Tall Crop Divider Dealer installed. Includes left and right side crop dividers, hardware, and extensions to raise knock down bar for harvesting tall crops.	770.00
9048		Forming Shields Kit Dealer Installed. Includes forming shields and attaching hardware to equip one W110, W150, W155, or W170 windrower. One set required for each 100A or 1100A platform except for on grass seed headers. Option Code 9048 MUST be ordered for each Auger Platform.	1,357.00
9025		Non Clog Guards 18 Ft. Dealer Installed. It is in addition to or for replacement of pointed guards in base equipment.	2,863.00
9080		Replacement Reel Bat Kit 18 Ft 180A Dealer Installed. Can also be installed as an additional bat for improved feeding.	1,816.00
		BALLASTING RECOMMENDATIONS Ballasting weights should be ordered through weight program. For more information on ballasting recommendations, please visit the Ag Sales Manual.	
		ATTACHMENTS FOR FIELD CONVERSION	
	BE32368	Miscellaneous Additional gauge shoes (quantity 2) Dealer installed, outboard position. Can also be used as replacement part for factory installed inboard mounted gauge shoes. Dealer installed. One set of shoes is factory installed (inboard mounted on all models). Dealer installed. One set can be installed in outboard position. One set of shoes is factory installed (inboard mounted on all models). Can also be used as replacement sets.	678.70
	BE32358	Gauge rollers (quantity 2) Dealer installed, outboard position. If desired, order additional gauge roller set BE32358 to replace inboard mounted gauge shoes. Dealer Installed, can replace gauge shoes. Dealer installed. One set can be installed in outboard position only.	1,965.70
	BE32383	Non clog guards 5.4864 m (18 ft.) Dealer Installed. It is in addition to or for replacement of pointed guards in base equipment.	3,100.90

180A Auger Platform - 18 Ft. (5.5 m) Continued

Code	Attachment Identifier	Description	List Price Suggested USD (\$)
	BE32421	ATTACHMENTS FOR FIELD CONVERSIONContinued Replacement reel bat kit 5.4864 m (18 ft) - 180A Dealer Installed. Can also be installed as an additional bat for improved feeding.	1,976.70
	BE32361	Reverser - W150 only Recommended with hay conditioner on draper platforms. Compatible with W150 or W155 ONLY. Not compatible with W110. Reverses Knife, and optional conditioner on 400D Draper Platforms, (does not reverse reel or draper belt) Reverses Knife, Auger, Reel, and Conditioner on 100A Auger Platforms.	1,499.30
	BE32399	Tall crop divider Dealer installed. Includes left and right side crop dividers, hardware, and extensions to raise knock down bar for harvesting tall crops.	837.10
	BE32428	Windrow merger attachment for W150 Recommended for 25ft. and under draper platforms and all auger platforms. Requires hay conditioner on draper platforms on to transfer crop to belt on double windrow attachment. Enables double windrowing on all platform sizes up to 30ft. Enables triple windrowing with up to 16ft. platforms. Dealer Installed. Recommended for 160A auger platforms and 425D Ft. and narrower under draper platforms. Requires hay conditioner on draper platforms on to transfer crop to belt on double windrow attachment.	14,707.00



1160A Auger Platform - 16 Ft. (4.9m)

Equipment for Base Machine

Cutting Width: 14 Ft. 9 In. (4496 mm) 1140A, 16 Ft. 3 In. (4953 mm) 1160A, 17 Ft. 9 In. (5410 mm) 1180A
Hydraulically Driven with Independent Variable Speeds of Reel, Auger, and Knife/Conditioner Timed Dual-Knife Drive with
Kevlar Reinforced Cogged Belts
Forged Two Tine Guards with Adjustable
Hold Downs, and Bolt On Sickle Sections
Storage for Extra Knives in Knockdown Bar Reel:
Six-Bat Reel with Enclosed Oval Tube Bats
Heavy-Duty Bolt-On Reel Spiders
Heavy-Duty, High Density, Wraparound Reel Teeth
Heavy-Duty Tooth Pipes with Greaseable Ball
Bearings
Steel Reel Cam
Steel Reel Teeth
Adjustable Reel Speed
Header Index Automatic Reel Speed Control
Right Hand and Left Hand Inboard Mounted Gauge Shoes

Steel Conditioner Rolls
102 In. Long, Intermeshing Straight Steel Flutes
with N Bar Profile
Adjustable Roll Spacing and Roll Pressure
Single 20" Auger Crop Delivery
Poly Auger Pan with Strippers
Drop Out Area for Soil and Rocks
Between Auger and Conditioner
Single Lever Adjustable Swath Board
Flat Face Hydraulic Quick Coupler Connection
Hydraulic Quick Couplers for One Power Unit
Transport Warning Lights
Mechanical Reversing Tool

Requires Option 9048 for Forming Shields which Includes

1,806.00

Code	Attachment Identifier	Description	List Price Suggested USD (\$)
		Select One Code From Each Required Category	
		BASE MACHINE	
		EX-WORKS Winnipeg, MB or Port of Entry	
		Compatible with W110, W150, W155, or W170 windrowers. 180A 18' auger platforms are not compatible with W110 due to power level. 1100A auger platforms, and 1400D series draper platforms are only compatible with the W170.	
4180E		1160A Auger Platform - 16 Ft. (4.9m) Not compatible with W150 or W155 traction unit. Option code 9048 forming shield kit is required with this base code. Be sure to select this code within the optional equipment section.	58,432.00
		DESTINATION	
0202		United States	In Base Price
0184		Canada	No Added Cost
		OPERATOR'S MANUAL AND DECALS	
		English Operators Manuals are included with all other languages selected.	
0409		English (U.S. / Canada ONLY) English operator manual and text free decals.	In Base Price
0413		French (Canada ONLY) French operator manual and text free decals.	No Added Cost

MISCELLANEOUS

Gauge Rollers (Qty. 2)

9000

1160A Auger Platform - 16 Ft. (4.9m) Continued

Code	Attachment Identifier	Description	List Price Suggested USD (\$)
		MISCELLANEOUSContinued Dealer installed. One set can be installed in outboard position only. If desired, order additional gauge roller set BE32358 to replace inboard mounted gauge shoes.	
9010		Additional Gauge Shoes (Qty. 2) Dealer installed. One set can be installed in outboard position. One set of shoes comes in base and is factory installed (inboard mounted on all models). This can also be used as replacement sets.	616.00
9040		Tall Crop Divider Dealer installed. Includes left and right side crop dividers, hardware, and extensions to raise knock down bar for harvesting tall crops.	770.00
9048		Forming Shields Kit Dealer Installed. Includes forming shields and attaching hardware to equip one W110, W150, W155, or W170 windrower. One set required for each 100A or 1100A platform except for on grass seed headers. Option Code 9048 MUST be ordered for each Auger Platform.	1,357.00
9020		Non Clog Guards 16 Ft. Dealer Installed. It is in addition to or for replacement of pointed guards in base equipment on the 160A or 1160A. For the 160A / 1160A grass seed, non clog guards are already in base equipment.	2,632.00
9077		Replacement Reel Bat Kit 16 Ft 160A Dealer Installed. Can also be installed as an additional bat for improved feeding.	1,806.00
		BALLASTING RECOMMENDATIONS Ballasting weights should be ordered through weight program. For more information on ballasting recommendations, please visit the Ag Sales Manual.	
		ATTACHMENTS FOR FIELD CONVERSION	
	BE32368	Miscellaneous Additional gauge shoes (quantity 2) Dealer installed, outboard position. Can also be used as replacement part for factory installed inboard mounted gauge shoes. Dealer installed. One set of shoes is factory installed (inboard mounted on all models). Dealer installed. One set can be installed in outboard position. One set of shoes is factory installed (inboard mounted on all models). Can also be used as replacement sets.	678.70
	BE32358	Gauge rollers (quantity 2) Dealer installed, outboard position. If desired, order additional gauge roller set BE32358 to replace inboard mounted gauge shoes. Dealer Installed, can replace gauge shoes. Dealer installed. One set can be installed in outboard position only.	1,965.70
	BE32420	Replacement reel bat kit 4.8768 m (16 ft) - 160A Dealer Installed. Can also be installed as an additional bat for improved feeding.	1,956.90
	BE32361	Reverser - W150 only Recommended with hay conditioner on draper platforms. Compatible with W150 or W155 ONLY. Not compatible with W110. Reverses Knife, and optional conditioner on 400D Draper Platforms, (does not reverse reel or draper belt) Reverses Knife, Auger, Reel, and Conditioner on 100A Auger Platforms.	1,499.30

1160A Auger Platform - 16 Ft. (4.9m) Continued

Code	Attachment Identifier	Description	List Price Suggested USD (\$)
	BE32399	ATTACHMENTS FOR FIELD CONVERSIONContinued Tall crop divider Dealer installed. Includes left and right side crop dividers, hardware, and extensions to raise knock down bar for harvesting tall crops.	837.10
	BE32367	Weight box (less weight) for transport less platform (outside of U.S. and Canada only) Weight Box required to allow transport without platform attached. Weight Box includes hitch for towing slow speed transport behind W150 Windrowers. Requires ordering wiring harness and hitch pin kit (option code 9095 or bundle BE32429) for weight box to accommodate towing draper platform. Requires adding concrete for ballast during set up.	1,378.25
	BE32428	Windrow merger attachment for W150 Recommended for 25ft. and under draper platforms and all auger platforms. Requires hay conditioner on draper platforms on to transfer crop to belt on double windrow attachment. Enables double windrowing on all platform sizes up to 30ft. Enables triple windrowing with up to 16ft. platforms. Dealer Installed. Recommended for 160A auger platforms and 425D Ft. and narrower under draper platforms. Requires hay conditioner on draper platforms on to transfer crop to belt on double windrow attachment.	14,707.00

JOHN DEERE HAY EQUIPMENT	
1160A Auger Platform - 16 Ft. (4.9m) Continued	
THIS PAGE INTENTIONALLY LEFT BLANK	
THIS PAGE INTENTIONALLY LEFT BLANK	

1160A Auger Grass Seed Platform - 16 Ft. (4.9 m)

Equipment for Base Machine

Cutting Width: 14 Ft. 9 In. (4496 mm) 1140A, 16 Ft. 3 In. (4953 mm) 1160A, 17 Ft. 9 In. (5410 mm) 1180A
Hydraulically Driven with Independent Variable Speeds of Reel, Auger, and Knife/Conditioner Timed Dual-Knife Drive with
Kevlar Reinforced Cogged Belts
Forged Two Tine Guards with Adjustable
Hold Downs, and Bolt On Sickle Sections
Storage for Extra Knives in Knockdown Bar Reel:
Six-Bat Reel with Enclosed Oval Tube Bats
Heavy-Duty Bolt-On Reel Spiders
Heavy-Duty, High Density, Wraparound Reel Teeth
Heavy-Duty Tooth Pipes with Greaseable Ball
Bearings
Steel Reel Cam
Steel Reel Teeth
Adjustable Reel Speed
Header Index Automatic Reel Speed Control
Right Hand and Left Hand Inboard Mounted Gauge Shoes

Steel Conditioner Rolls
102 In. Long, Intermeshing Straight Steel Flutes
with N Bar Profile
Adjustable Roll Spacing and Roll Pressure
Single 20" Auger Crop Delivery
Poly Auger Pan with Strippers
Drop Out Area for Soil and Rocks
Between Auger and Conditioner
Single Lever Adjustable Swath Board
Flat Face Hydraulic Quick Coupler Connection
Hydraulic Quick Couplers for One Power Unit
Transport Warning Lights
Mechanical Reversing Tool

Requires Option 9048 for Forming Shields which Includes

	tachment entifier	Description	List Price Suggested USD (\$)
		Select One Code From Each Required Category	
		BASE MACHINE	
		EX-WORKS Winnipeg, MB or Port of Entry	
		Compatible with W110, W150, W155, or W170 windrowers. 180A 18' auger platforms are not compatible with W110 due to power level. 1100A auger platforms, and 1400D series draper platforms are only compatible with the W170.	
85E		1160A Auger Grass Seed Platform - 16 Ft. (4.9 m) Not compatible with W150 or W155 traction unit.	54,090.00
		DESTINATION	
02		United States	In Base Price
84		Canada	No Added Cost
		OPERATOR'S MANUAL AND DECALS	
		English Operators Manuals are included with all other languages selected.	
09		English (U.S. / Canada ONLY) English operator manual and text free decals.	In Base Price
13		French (Canada ONLY) French operator manual and text free decals.	No Added Cost

Gauge Rollers (Qty. 2)

9000

Dealer installed. One set can be installed in outboard position only. If desired, order additional gauge roller set BE32358 to replace inboard mounted gauge shoes.

1,806.00

1160A Auger Grass Seed Platform - 16 Ft. (4.9 m) Continued

Code	Attachment Identifier	Description	List Price Suggested USD (\$)
		MISCELLANEOUSContinued	
9010		Additional Gauge Shoes (Qty. 2) Dealer installed. One set can be installed in outboard position. One set of shoes comes in base and is factory installed (inboard mounted on all models). This can also be used as replacement sets.	616.00
9040		Tall Crop Divider Dealer installed. Includes left and right side crop dividers, hardware, and extensions to raise knock down bar for harvesting tall crops.	770.00
9020		Non Clog Guards 16 Ft. Dealer Installed. It is in addition to or for replacement of pointed guards in base equipment on the 160A or 1160A. For the 160A / 1160A grass seed, non clog guards are already in base equipment.	2,632.00
		BALLASTING RECOMMENDATIONS	
		Ballasting weights should be ordered through weight program. For more information on ballasting recommendations, please visit the Ag Sales Manual.	
		ATTACHMENTS FOR FIELD CONVERSION	
	BE32368	Miscellaneous Additional gauge shoes (quantity 2) Dealer installed, outboard position. Can also be used as replacement part for factory installed inboard mounted gauge shoes. Dealer installed. One set of shoes is factory installed (inboard mounted on all models). Dealer installed. One set can be installed in outboard position. One set of shoes is factory installed (inboard mounted on all models). Can also be used as replacement sets.	678.70
	BE32358	Gauge rollers (quantity 2) Dealer installed, outboard position. If desired, order additional gauge roller set BE32358 to replace inboard mounted gauge shoes. Dealer Installed, can replace gauge shoes. Dealer installed. One set can be installed in outboard position only.	1,965.70
	BE32399	Tall crop divider Dealer installed. Includes left and right side crop dividers, hardware, and extensions to raise knock down bar for harvesting tall crops.	837.10

1180A Auger Platform - 18 Ft. (5.5 m)

Equipment for Base Machine

Cutting Width: 14 Ft. 9 In. (4496 mm) 1140A, 16 Ft. 3 In. (4953 mm) 1160A, 17 Ft. 9 In. (5410 mm) 1180A Hydraulically Driven with Independent Variable Speeds of Reel, Auger, and Knife/Conditioner Timed Dual-Knife Drive with Kevlar Reinforced Cogged Belts Forged Two Tine Guards with Adjustable Hold Downs, and Bolt On Sickle Sections Storage for Extra Knives in Knockdown Bar Reel:
Six-Bat Reel with Enclosed Oval Tube Bats Heavy-Duty Bolt-On Reel Spiders Heavy-Duty High Density, Wraparound Reel Teeth Heavy-Duty Tooth Pipes with Greaseable Ball Bearings Steel Reel Cam Steel Reel Teeth Adjustable Reel Speed Header Index Automatic Reel Speed Control Right Hand and Left Hand Inboard Mounted Gauge Shoes

Steel Conditioner Rolls
102 In. Long, Intermeshing Straight Steel Flutes
with N Bar Profile
Adjustable Roll Spacing and Roll Pressure
Single 20" Auger Crop Delivery
Poly Auger Pan with Strippers
Drop Out Area for Soil and Rocks
Between Auger and Conditioner
Single Lever Adjustable Swath Board
Flat Face Hydraulic Quick Coupler Connection
Hydraulic Quick Couplers for One Power Unit
Transport Warning Lights
Mechanical Reversing Tool

Requires Option 9048 for Forming Shields which Includes

1,806.00

Code	Attachment Identifier	Description	List Price Suggested USD (\$)
		Select One Code From Each Required Category	
		BASE MACHINE	
		EX-WORKS Winnipeg, MB or Port of Entry	
		Compatible with W110, W150, W155, or W170 windrowers. 180A 18' auger platforms are not compatible with W110 due to power level. 1100A auger platforms, and 1400D series draper platforms are only compatible with the W170.	
4190E		1180A Auger Platform - 18 Ft. (5.5 m) Option code 9048 forming shield kit is required with this base code. Be sure to select this code within the optional equipment section. Not compatible with W150 or W155 traction unit.	59,371.00
		DESTINATION	
0202		United States	In Base Price
0184		Canada	No Added Cost
		OPERATOR'S MANUAL AND DECALS	
		English Operators Manuals are included with all other languages selected.	_
0409		English (U.S. / Canada ONLY) English operator manual and text free decals.	In Base Price
0413		French (Canada ONLY) French operator manual and text free decals.	No Added Cost

MISCELLANEOUS

Gauge Rollers (Qty. 2)

9000

1180A Auger Platform - 18 Ft. (5.5 m) Continued

Code	Attachment Identifier	Description	List Price Suggested USD (\$)
		MISCELLANEOUSContinued Dealer installed. One set can be installed in outboard position only. If desired, order additional gauge roller set BE32358 to replace inboard mounted gauge shoes.	
9010		Additional Gauge Shoes (Qty. 2) Dealer installed. One set can be installed in outboard position. One set of shoes comes in base and is factory installed (inboard mounted on all models). This can also be used as replacement sets.	616.00
9040		Tall Crop Divider Dealer installed. Includes left and right side crop dividers, hardware, and extensions to raise knock down bar for harvesting tall crops.	770.00
9048		Forming Shields Kit Dealer Installed. Includes forming shields and attaching hardware to equip one W110, W150, W155, or W170 windrower. One set required for each 100A or 1100A platform except for on grass seed headers. Option Code 9048 MUST be ordered for each Auger Platform.	1,357.00
9025		Non Clog Guards 18 Ft. Dealer Installed. It is in addition to or for replacement of pointed guards in base equipment.	2,863.00
9080		Replacement Reel Bat Kit 18 Ft 180A Dealer Installed. Can also be installed as an additional bat for improved feeding.	1,816.00
		BALLASTING RECOMMENDATIONS Ballasting weights should be ordered through weight program. For more information on ballasting recommendations, please visit the Ag Sales Manual. ATTACHMENTS FOR FIELD CONVERSION	
	BE32368	Miscellaneous Additional gauge shoes (quantity 2) Dealer installed, outboard position. Can also be used as replacement part for factory installed inboard mounted gauge shoes. Dealer installed. One set of shoes is factory installed (inboard mounted on all models). Dealer installed. One set can be installed in outboard position. One set of shoes is factory installed (inboard mounted on all models). Can also be used as replacement sets.	678.70
	BE32358	Gauge rollers (quantity 2) Dealer installed, outboard position. If desired, order additional gauge roller set BE32358 to replace inboard mounted gauge shoes. Dealer Installed, can replace gauge shoes. Dealer installed. One set can be installed in outboard position only.	1,965.70
	BE32383	Non clog guards 5.4864 m (18 ft.) Dealer Installed. It is in addition to or for replacement of pointed guards in base equipment.	3,100.90
	BE32421	Replacement reel bat kit 5.4864 m (18 ft) - 180A Dealer Installed. Can also be installed as an additional bat for improved feeding.	1,976.70
	BE32399	Tall crop divider Dealer installed. Includes left and right side crop dividers, hardware, and extensions to raise knock down bar for harvesting tall crops.	837.10

994 Rotary Platform - 13 Ft. (4 m)

Equipment for Base Machine

Impeller Conditioner - Urethane, V10 Steel, or Tri-Lobe Steel Roll Optional
13 Ft. (4 m) Cutting Width (8 Disks)
Low-Profile, Modular Cutterbar
Made of High-Strength, Nodular Iron Castings
Shear-Protected Cutting Disks with Replaceable,
Heat Treated Inserts
Two Free Swinging, Reversible Cutting Knives per Disk

Disk
Shear Protected Modules with Replaceable Drivers
Reversible Direction Modules
Replaceable Skid Plate
Under Each Cutting Disk
Hydraulically Driven
Two Adjustable Gauge Shoes

Adjustable Forming Shields Transport Warning Lights

Impeller Conditioner:
Two-Speed Conditioner Drive
4-V Power Band Belt Drive
72 V-Shaped Tines
Lever Adjustable Conditioning Hood


Code	Attachment Identifier	Description	List Price Suggested USD (\$)
		Select One Code From Each Required Category	
		BASE MACHINE	
		EX-WORKS Ottumwa, Iowa.	
		Compatible with W235 (Rotary Traction Unit), W260 (Rotary Traction Unit), R450, or 4995 Windrower ONLY. If attaching R450 to old platform (SN - 359999) order wiring harness AFH205053. If adapting 4995 to new platform (SN 360000-) order wiring harness AFH205054 through service parts.	
1672E		994 Rotary Platform - 13 Ft. (4 m)	32,884.00
		DESTINATION	
0202		United States	In Base Price
0184		Canada	No Added Cost
		OPERATOR'S MANUAL AND DECALS	
0409		English (U.S. / Canada / Australia / New Zealand ONLY) English operator manual and decals.	In Base Price
0443		English/Spanish (U.S. ONLY) English and spanish operator manual and bilingual decals.	No Added Cost
0413		French (Canada ONLY) French operator manual and decals.	No Added Cost
		CONDITIONER	
1010		Urethane Roll Conditioner Revised roll geometry with adjustable swathboard. 106 In. (2680 mm) long with recessed intermittent cleats - 10 In. (254 mm) diameter. Quick-Adjust Roll Spacing. Adjustable Roll Pressure. Cushioned Roll Stops. 4-V Power Band Belt Drive. Gear and Shaft Driven Conditioner Rolls.	No Added Cost

994 Rotary Platform - 13 Ft. (4 m) Continued

Code	Attachment Identifier	Description	List Price Suggested USD (\$)
Code	identifie	•	03D (φ)
1025		CONDITIONERContinued V10 Steel Roll Conditioner Revised roll geometry with adjustable swathboard. 106 In. (2680 mm) long with ten intermeshing flutes in V-pattern - 10 In. (254 mm) diameter. 4-V powerband belt to gearcase. Shaft drive to conditioner. Quick-Adjust Roll Spacing. Adjustable Roll Pressure. Cushioned Roll Stops.	1,051.00
1030		Tri-Lobe Steel Roll Conditioner Revised roll geometry with adjustable swathboard. 106 In. (2680 mm) long with three continuous contact intermeshing flutes - 10 In. (254 mm) diameter. 4-V powerband belt to gearcase. Shaft drive to conditioner. Quick-Adjust Roll Spacing. Adjustable Roll Pressure. Cushioned Roll Stops.	11,722.00
1000		Impeller Conditioner	In Base Price
9005		FRAME Adjustable Swathboard Bundle (for Impeller Conditioner)	208.00
		Includes swathboard bundle with complete components to mount on impeller platform. Also contains most of the components for the roll platform. BE24278 also needed to install the kit on a roll style conditioner platform. BE24278 plus BE24277 = BE24279.	
9010		Adjustable Swathboard Bundle for Roll Conditioner	530.00
		BALLASTING RECOMMENDATIONS	
		Ballasting weights should be ordered through weight program. For more information on ballasting recommendations, please visit the Ag Sales Manual.	
		ATTACHMENTS FOR FIELD CONVERSION	
	E94819	Miscellaneous 1000 rpm Impeller Conditioner Parts Must order with E94820. 990 Rotary Platforms. Must order with E94820.	513.43
	E94820	1000 rpm Impeller Conditioner Parts Must order with E94819. 990 Rotary Platforms. Must order with E94819.	388.98
	E125066	1000 rpm Roll Conditioner Parts Must order with E98362. 990 Rotary Platforms. Must order with E98362.	403.13
	E98362	1000 rpm Roll Conditioner Parts 990 Rotary Platforms. Must order with E125066. Must order with E125066.	166.04

994 Rotary Platform - 13 Ft. (4 m) Continued

Code	Attachment Identifier	Description	List Price Suggested USD (\$)
	BE24279	ATTACHMENTS FOR FIELD CONVERSIONContinued Adjustable Swathboard Bundle for Roll Conditioner For platforms SN340796 and BELOW. NOT applicable to: - NEW platform orders ANY platform with V10 Steel Roll Conditioner. Adjustable swathboard is included with these conditioners.	583.00
	BE24277	Adjustable swathboard bundle (for impeller conditioner) Includes swathboard bundle with complete components to mount on impeller platform. Also contains most of the components for the roll platform. BE24278 also needed to install the kit on a roll style conditioner platform. BE24278 plus BE24277 = BE24279.	228.80
	AE73791	Crop Deflector for Roll Conditioner For platforms SN340796 and BELOW. NOT applicable to: - NEW platform orders ANY platform with V10 Steel Roll Conditioner. Also order (4) 19M7285 bolts and (4) E63527 nuts. Also order (4) 19M7285 bolts and (4) E63527 nuts.	577.15



994 Rotary Platform - 14.5 Ft. (4.5 m)

Equipment for Base Machine

Impeller Conditioner - Urethane, V10 Steel, or Tri-Lobe Steel Roll Optional
14.5 Ft. (4.5 m) Cutting Width (9 Disks)
Low-Profile, Modular Cutterbar
Made of High-Strength, Nodular Iron Castings
Shear-Protected Cutting Disks with Replaceable,
Heat Treated Inserts

Heat Treated Inserts
Two Free Swinging, Reversible Cutting Knives per

Disk

Shear Protected Modules with Replaceable Drivers Reversible Direction Modules

Replaceable Skid Plate Under Each Cutting Disk

Hydraulically Driven

Two Adjustable Gauge Shoes

Adjustable Forming Shields Transport Warning Lights

Impeller Conditioner: Two-Speed Conditioner Drive 4-V Power Band Belt Drive 72 V-Shaped Tines

Lever Adjustable Conditioning Hood

List Price

Code	Attachment Identifier	Description	List Price Suggested USD (\$)
		Select One Code From Each Required Category	
		BASE MACHINE	
		EX-WORKS Ottumwa, Iowa.	_
		Compatible with W235 (Rotary Traction Unit), W260 (Rotary Traction Unit), R450, or 4995 Windrower ONLY. If attaching R450 to old platform (SN - 359999) order wiring harness AFH205053. If adapting 4995 to new platform (SN 360000-) order wiring harness AFH205054 through service parts.	
1675E		994 Rotary Platform - 14.5 Ft. (4.5 m)	35,444.00
		DESTINATION	
0202		United States	In Base Price
0184		Canada	No Added Cost
		OPERATOR'S MANUAL AND DECALS	
0409		English (U.S. / Canada / Australia / New Zealand ONLY) English operator manual and decals.	In Base Price
0443		English/Spanish (U.S. ONLY) English and spanish operator manual and bilingual decals.	No Added Cost
0413		French (Canada ONLY) French operator manual and decals.	No Added Cost
		CONDITIONER	
1010		Urethane Roll Conditioner Revised roll geometry with adjustable swathboard. 106 In. (2680 mm) long with recessed intermittent cleats - 10 In. (254 mm) diameter. Quick-Adjust Roll Spacing. Adjustable Roll Pressure. Cushioned Roll Stops. 4-V Power Band Belt Drive. Gear and Shaft Driven Conditioner Rolls.	No Added Cost
1025		V10 Steel Roll Conditioner	1,051.00

994 Rotary Platform - 14.5 Ft. (4.5 m) Continued

Code	Attachment Identifier	Description	List Price Suggested USD (\$)
		CONDITIONERContinued Revised roll geometry with adjustable swathboard. 106 In. (2680 mm) long with ten intermeshing flutes in V-pattern - 10 In. (254 mm) diameter. 4-V powerband belt to gearcase. Shaft drive to conditioner. Quick-Adjust Roll Spacing. Adjustable Roll Pressure. Cushioned Roll Stops.	
1030		Tri-Lobe Steel Roll Conditioner Revised roll geometry with adjustable swathboard. 106 In. (2680 mm) long with three continuous contact intermeshing flutes - 10 In. (254 mm) diameter. 4-V powerband belt to gearcase. Shaft drive to conditioner. Quick-Adjust Roll Spacing. Adjustable Roll Pressure. Cushioned Roll Stops.	11,722.00
1000		Impeller Conditioner	In Base Price
9005		FRAME Adjustable Swathboard Bundle (for Impeller Conditioner) Includes swathboard bundle with complete components to mount on impeller platform. Also contains most of the components for the roll platform. BE24278 also needed to install the kit on a roll style conditioner platform. BE24278 plus BE24277 = BE24279.	208.00
9010		Adjustable Swathboard Bundle for Roll Conditioner	530.00
		BALLASTING RECOMMENDATIONS	
		Ballasting weights should be ordered through weight program. For more information on ballasting recommendations, please visit the Ag Sales Manual.	
		ATTACHMENTS FOR FIELD CONVERSION	
	E94819	Miscellaneous 1000 rpm Impeller Conditioner Parts Must order with E94820. 990 Rotary Platforms. Must order with E94820.	513.43
	E94820	1000 rpm Impeller Conditioner Parts Must order with E94819. 990 Rotary Platforms. Must order with E94819.	388.98
	E125066	1000 rpm Roll Conditioner Parts Must order with E98362. 990 Rotary Platforms. Must order with E98362.	403.13
	E98362	1000 rpm Roll Conditioner Parts 990 Rotary Platforms. Must order with E125066. Must order with E125066.	166.04

994 Rotary Platform - 14.5 Ft. (4.5 m) Continued

Code	Attachment Identifier	Description	List Price Suggested USD (\$)
	BE24279	ATTACHMENTS FOR FIELD CONVERSIONContinued Adjustable Swathboard Bundle for Roll Conditioner For platforms SN340796 and BELOW. NOT applicable to: - NEW platform orders ANY platform with V10 Steel Roll Conditioner. Adjustable swathboard is included with these conditioners.	583.00
	BE24277	Adjustable swathboard bundle (for impeller conditioner) Includes swathboard bundle with complete components to mount on impeller platform. Also contains most of the components for the roll platform. BE24278 also needed to install the kit on a roll style conditioner platform. BE24278 plus BE24277 = BE24279.	228.80
	AE73791	Crop Deflector for Roll Conditioner For platforms SN340796 and BELOW. NOT applicable to: - NEW platform orders ANY platform with V10 Steel Roll Conditioner. Also order (4) 19M7285 bolts and (4) E63527 nuts. Also order (4) 19M7285 bolts and (4) E63527 nuts.	577.15

994 Rotary Platform - 14.5 Ft. (4.5 m) Continued THIS PAGE INTENTIONALLY LEFT BLANK

995 Rotary Platform - 16 Ft. (5 m) - Impeller Conditioner

Equipment for Base Machine

Impeller Conditioner
16 Ft. (5 m) Cutting Width (10 Disks)
Low-Profile, Modular Cutterbar Made of
High-Strength, Nodular Iron Castings
Shear-Protected Cutting Disks with Replaceable,
Heat Treated Inserts
Two Free Swinging, Reversible Cutting Knives per
Disk
Shear Protected Modules with Replaceable Drivers
Reversible Direction Modules
Replaceable Skid Plate Under Each Cutting Disk

Hydraulically Driven Two Adjustable Gauge Shoes Adjustable Forming Shields Transport Warning Lights

Code	Attachment Identifier	Description	List Price Suggested USD (\$)
		Select One Code From Each Required Category	
		BASE MACHINE	
		EX-WORKS Ottumwa, Iowa.	
		Compatible with W235 (Rotary Traction Unit), W260 (Rotary Traction Unit), R450, or 4995 Windrower ONLY. If attaching R450 to old platform (SN - 359999) order wiring harness AFH205053. If adapting 4995 to new platform (SN 360000-) order wiring harness AFH205054 through service parts.	
1690E		995 Rotary Platform - 16 Ft. (5 m) - Impeller Conditioner	41,821.00
		DESTINATION	
0202		United States	In Base Price
0184		Canada	No Added Cost
		OPERATOR'S MANUAL AND DECALS	
0409		English (U.S. / Canada / Australia / New Zealand ONLY) English operator manual and decals.	In Base Price
0443		English/Spanish (U.S. ONLY) English and spanish operator manual and bilingual decals.	No Added Cost
0413		French (Canada ONLY) French operator manual and decals.	No Added Cost
		CONDITIONER	
1000		Impeller Conditioner	In Base Price
		FRAME	
9005		Adjustable Swathboard Bundle (for Impeller Conditioner) Includes swathboard bundle with complete components to mount on impeller platform. Also contains most of the components for the roll platform. BE24278 also needed to install the kit on a roll style conditioner platform. BE24278 plus BE24277 = BE24279.	208.00

BALLASTING RECOMMENDATIONS

995 Rotary Platform - 16 Ft. (5 m) - Impeller Conditioner Continued

Code	Attachment Identifier	Description	List Price Suggested USD (\$)
		BALLASTING RECOMMENDATIONSContinued Ballasting weights should be ordered through weight program. For more information on ballasting recommendations, please visit the Ag Sales Manual.	
		ATTACHMENTS FOR FIELD CONVERSION	
	BE24277	Miscellaneous Adjustable swathboard bundle (for impeller conditioner) Includes swathboard bundle with complete components to mount on impeller platform. Also contains most of the components for the roll platform. BE24278 also needed to install the kit on a roll style conditioner platform. BE24278 plus BE24277 = BE24279.	228.80
	BE32536	Replacement Service Side Sheet Replacement Service Side Sheet for 995 Rotary Platform.	471.90
	BE32539	Replacement Service Side Sheet Replacement Service Side Sheet for 995 Rotary Platform.	471.90

500R Rotary Platform - 16 Ft. (5 m)

Equipment for Base Machine

V10 Steel Conditioner - Urethane, or Tri-Lobe Steel Roll Optional
Overshot cross auger
16 Ft. (5 m) Cutting Width (10 Disks)
Low-Profile, Modular Cutterbar Made of
High-Strength, Nodular Iron Castings
Shear-Protected Cutting Disks with Replaceable,
Heat Treated Inserts
Two Free Swinging, Reversible Cutting Knives per
Disk
Shear Protected Modules with Replaceable Drivers

Reversible Direction Modules

Replaceable Skid Plate Under Each Cutting Disk Hydraulically Driven Two Adjustable Outboard Gauge Shoes Adjustable Forming Shields Adjustable Swatch Board Transport Warning Lights

Code	Attachment Identifier	Description	List Price Suggested USD (\$)
		Select One Code From Each Required Category	
		BASE MACHINE	
		EX-WORKS Ottumwa, Iowa.	
		Compatible with W235 (Rotary Traction Unit), W260 (Rotary Traction Unit), R450, or 4995 Windrower ONLY. If attaching R450 to old platform (SN - 359999) order wiring harness AFH205053. If adapting 4995 to new platform (SN 360000-) order wiring harness AFH205054 through service parts.	
1665E		500R Rotary Platform - 16 Ft. (5 m)	43,458.00
		DESTINATION	
0202		United States	In Base Price
0184		Canada	No Added Cost
		OPERATOR'S MANUAL AND DECALS	
0409		English (U.S. / Canada / Australia / New Zealand ONLY) English operator manual and decals.	In Base Price
0443		English/Spanish (U.S. ONLY) English and spanish operator manual and bilingual decals.	No Added Cost
0413		French (Canada ONLY) French operator manual and decals.	No Added Cost
		CONDITIONER	
1010		Urethane Roll Conditioner Revised roll geometry with adjustable swathboard. 106 In. (2680 mm) long with recessed intermittent cleats - 10 In. (254 mm) diameter. Quick-Adjust Roll Spacing. Adjustable Roll Pressure. Cushioned Roll Stops. 4-V Power Band Belt Drive. Gear and Shaft Driven Conditioner Rolls.	In Base Price
1025		V10 Steel Roll Conditioner Revised roll geometry with adjustable swathboard. 106 In. (2680 mm) long with ten intermeshing flutes in V-pattern - 10 In. (254 mm) diameter.	1,051.00

500R Rotary Platform - 16 Ft. (5 m)

Continued

Code	Attachment Identifier	Description	List Price Suggested USD (\$)
		CONDITIONERContinued 4-V powerband belt to gearcase. Shaft drive to conditioner. Quick-Adjust Roll Spacing. Adjustable Roll Pressure. Cushioned Roll Stops.	
1030		Tri-Lobe Steel Roll Conditioner Revised roll geometry with adjustable swathboard. 106 In. (2680 mm) long with three continuous contact intermeshing flutes - 10 In. (254 mm) diameter. 4-V powerband belt to gearcase. Shaft drive to conditioner. Quick-Adjust Roll Spacing. Adjustable Roll Pressure. Cushioned Roll Stops.	11,722.00

BALLASTING RECOMMENDATIONS

Ballasting weights should be ordered through weight program. For more information on ballasting recommendations, please visit the Ag Sales Manual.

415D - 4.57 m (15 Ft.) Draper Cutting Platform - Dual Knife Drive 9 Bat Plastic Finger Reel

Equipment for Base Machine

CUTTERBAR:

Double or Single Cut Knife System with screw adjustable knife hold-downs

Full Width Poly Skid Shoes **GUARDS:**

Pointed Profile/Double Heat Treated Long Point

Forged Steel Guards

HEIGHT CONTROL AND FEEDING:

Rigid Cutterbar with Spring Float

41.6 In. Wide (Front to Rear Dimension)

Draper Belts with Speed Sensor and Variable Speed Adjustable Center Opening Width

2 Adjustable Outboard Gauge Shoes 2 Adjustable Inboard Gauge Shoes

Swath Forming Rods (base on 415D with 9 bat reel

only- all others available as option code)

Large 65 In. Effective diameter Cam reel with 4

Position Adjustable Cam Release

Header Index Automatic Reel and/or Draper Belt Speed Control

Hydraulic Reel Position (Fore/Aft and Height)

DRIVES:

Enclosed oil bath knife drive gearcase(s) with

Kevlar Knife Drive Belt(s)

Timed Knife Drives on Dual Knife Machines

Variable Speed Hydraulic Reel Drive Motor Variable Speed Hydraulic Draper Belt Drive Motors

with Ribbed Drive Rollers

Variable Speed Hydraulic Knife Drive Motor

Single-Point Right Hand Hydraulic connection and Error Proof Left Hand Hydraulic Line Connections

MISCELLANEOUS:

Road Transport Warning Lights

Vertical Crop Divider Rods Operator's Manual Holder under Left End Shield

The Above Specifications are Indicative of the Base Feature Machine only and may Differ if Alternative Options/Attachments are Ordered.

Pricing and Specifications are Recommended only and are Subject to Change without Notice.

Code	Attachment Identifier	Description	List Price Suggested USD (\$)
		Select One Code From Each Required Category	
		BASE MACHINE	
		Compatible with W110, W150, or W155 Windrowers ONLY. Not compatible with 4890, 4895, 4990, 4995, A400, R450, D450, W235, or W260 models.	
4270E		415D - 4.57 m (15 Ft.) Draper Cutting Platform - Dual Knife Drive 9 Bat Plastic Finger Reel Compatible with W110, W150, or W155 Windrowers only.	61,561.00
		DESTINATION	
0202		North America United States	In Base Price
0184		Canada	No Added Cost
		OPERATOR'S MANUAL AND DECALS	
0409		English (U.S. / Canada / Australia / New Zealand ONLY)	In Base Price
0443		English/Spanish (U.S. ONLY)	No Added Cost
0413		French (Canada ONLY)	No Added Cost

415D - 4.57 m (15 Ft.) Draper Cutting Platform - Dual Knife Drive 9 Bat Plastic Finger Reel

Code	Attachment Identifier	Description	List Price Suggested USD (\$)
		PACKAGE CONFIGURATIONS	
0801		Dual Knife Drive 9 Bat Plastic Finger Reel Package - 4.57 m (15 Ft.) Non clog / Forged Steel Guards; Fine Sections 14 Teeth per Inch; Single Span 9 Bat Reel; Plastic Finger; No Deck Shift, Center Delivery Only; 2 Inboard Gauge Shoes; 2 Outboard Gauge Shoes; Cutterbar Full Width Poly Skid Shoes; Swath Forming Rods for Center Delivery in Base for 415D with 9 Bat Reel Only	In Base Price
		CUTTERBAR	
9030		Non Clog Guard Kit - 415D Recommended for on ground cutting and tough cutting conditions. Kit is for replacement of entire set of non clog guards in base equipment.	2,499.00
		DRIVES	
9029		Double Draper Drive Kit (For Heavy Forage Side Delivery Applications) For heavy forage side delivery applications using deck shift. When used with the Top Crop Conveying Auger (TCCA), an additional hydraulic kit (BE32419) is required. Not compatible with draper extension kit. Not compatible with 425D platform.	2,665.00
9070		Hydraulic Drive Kit - Double Draper & Top Crop Converging Auger Hydraulic kit is required to install both Top Crop Conveying Auger & Double Draper Drive on a W110, W150, or W155 Windrower. Not required when installing Top Crop Conveying Auger only or Double Draper Drive only.	1,167.00
9042		Vertical Knife Mounts - LH Designed for SABRE or ZIEGLER vertical knife. Includes template, hardware and some plumbing.	1,464.00
9043		Vertical Knife Mounts - RH Designed for SABRE or ZIEGLER vertical knife. RH includes flow control, template, hardware and some plumbing.	1,464.00
		FEEDING	
9028		Draper Extension Kit Recommended for lighter crops to make a more dense windrow. Allows easier harvesting of crop. Kit narrows swath opening by 20" (500mm). Not compatible with double draper drive.	472.00
9026		Hay Conditioner with Center Feed Section The Hay Conditioner mounts to 30 Ft. and smaller Double Knife Draper Platforms ONLY. The hay conditioner is compatible with W150 or W155 Windrower ONLY. It is recommended to also order reverser kit with the hay conditioner.	20,354.00
9045		Steel End Finger Kit for Reel Suggested for tough, down, tangled, or lodged crop conditions. Includes 3 fingers for one end of the reel. One set is needed for each end of the reel.	384.00
9071		Top Crop Conveying Auger - 15 Ft. When used with the Double Draper Drive, an additional Hydraulic Kit (BE32388) is required. The Top Crop Conveying Auger is not recommended for most crops and conditions. When ordering without double draper drive, case drain kit BE32510 is required.	4,140.00

415D - 4.57 m (15 Ft.) Draper Cutting Platform - Dual Knife Drive 9 Bat Plastic Finger Reel

Code	Attachment Identifier	Description	List Price Suggested USD (\$)
		FEEDINGContinued Top Crop Conveying Auger recommended for Windrower use in the following crops/conditions: - Tall bulky over-ripe Canola - Any tall heavy forage crop such as sudan or cane crop types, where material flow through the opening is constricted.	
		FRAME	
9090		Windrow Merger Attachment for W150/W155 Dealer Installed. Recommended for 140A and 160A auger platforms and 425D Ft. and narrower under draper platforms. Requires hay conditioner with center feed section code 9026 on draper platforms on to transfer crop to belt on double windrow attachment.	12,566.00
9095		Wiring Harness and Hitch Pin Kit Includes wiring harness for weight box to attach lighting for platform when operating on public roadways.	204.00
9008		Weight Box (With Weight) For Transport Less Platform (U.S., Canada, and Mexico Only) Weight Box required to allow transport without platform attached. Weight Box includes hitch for towing slow speed transport behind W150 / W155 / W170 Windrowers. Requires ordering wiring harness and hitch pin kit (option code 9095 or bundle BE32429) for weight box to accommodate towing draper platform.	2,003.00
		BALLASTING RECOMMENDATIONS For information on ballasting recommendations, please visit the Ag Sales Manual.	
		ATTACHMENTS FOR FIELD CONVERSION	
	BE32746	Auger Upper Cross Auger - 415D / 1415D	4,495.70
	BE32744	Hydraulics 400D Series Double Draper Drive Kit for W150/W155	2,899.60
	BE32403	Miscellaneous Auxiliary vertical knife plumbing kit Includes quick attach couplers for quickly attaching and removing the vertical knives. Allows attachment of vertical knife to multiple platforms.	997.70
	BE32405	Cutterbar full width poly skid shoes and hardware kit - 415D Recommended for on ground cutting. Complete replacement kit for shoes included in base equipment.	682.49
	BE32388	Double draper drive kit (for heavy forage side delivery applications) For heavy forage side delivery applications using deck shift. When used with the Top Crop Conveying Auger (TCCA), an additional hydraulic kit (BE32419) is required. Not compatible with draper extension kit. Not compatible with 425D platform.	1,988.21

415D - 4.57 m (15 Ft.) Draper Cutting Platform - Dual Knife Drive 9 Bat Plastic Finger Reel

			List Price
Code	Attachment Identifier	Description	Suggested USD (\$)
	BE32387	ATTACHMENTS FOR FIELD CONVERSIONContinued Draper extension kit Recommended for lighter crops to make a more dense windrow. Allows easier harvesting of crop. Kit narrows swath opening by 500mm (20 In.). Not compatible with double draper drive.	353.33
	BE32386	Hay conditioner with center feed section The Hay Conditioner mounts to 9.14 m (30 Ft.) and smaller Double Knife Draper Platforms ONLY. The hay conditioner is compatible with W150 Windrower ONLY. It is recommended to also order reverser kit with the hay conditioner.	22,070.40
	BE32510	Hose kit, 400D Draper Platform Case Drain Kit This case drain kit is required when installing an Upper Cross auger on a platform that is not equipped with the double draper drive kit.	115.44
	BE32419	Hydraulic drive kit - Double draper and top crop converging auger Hydraulic kit is required to install both Top Crop Conveying Auger (TCCA) & Double Draper Drive (DDD) on a W110 or W150 Windrower. Not required when installing TCCA only or DDD only.	869.69
	BE32400	Inboard gauge shoes with poly (set of 2) Recommended for on ground cutting. Allows closer cutting and helps keep cutterbar out of the ground. Set of 2 shoes with poly per bundle. Can order two sets for 435D and 440D, order single set for 415D, 425D, 430D.	811.80
	BE32389	Non clog guard kit - 415D Recommended for on ground cutting and tough cutting conditions. Kit is for replacement of entire set of non clog guards.	2,723.60
	BE32361	Reverser - W150 only Recommended with hay conditioner on draper platforms. Compatible with W150 or W155 ONLY. Not compatible with W110. Reverses Knife, and optional conditioner on 400D Draper Platforms, (does not reverse reel or draper belt) Reverses Knife, Auger, Reel, and Conditioner on 100A Auger Platforms.	1,499.30
	BE32404	Steel end finger kit for reel Suggested for tough, down, tangled, or lodged crop conditions. Includes 3 fingers for one end of the reel. One set is needed for each end of the reel.	426.80
	BE32381	Swath forming rods (center delivery) Recommended to make a narrower windrow. Typical for grass seed harvest.	1,270.50
	BE32413	Top crop conveying auger - 4.572 m (15 ft.) When used with the Double Draper Drive, additional Hydraulic Kit (BE32388) is required. The Top Crop Conveying Auger is not recommended for most crops and conditions. When ordering without double draper drive, case drain kit BE32510 is required. Top Crop Conveying Auger recommended for Windrower use in the following crops/conditions: - Tall bulky over-ripe Canola - Any tall heavy forage crop such as sudan or cane crop types, where material flow through the opening is constricted.	3,084.89
	BE32401	Vertical knife mounts - Left-hand Designed for SABRE or ZIEGLER vertical knife. Includes template, hardware and some plumbing.	1,588.40
	BE32402	Vertical knife mounts - Right-hand Designed for SABRE or ZIEGLER vertical knife. RH includes flow control, template, hardware and some plumbing.	1,588.40

415D - 4.57 m (15 Ft.) Draper Cutting Platform - Dual Knife Drive 9 Bat Plastic Finger Reel

Code	Attachment Identifier	Description	List Price Suggested USD (\$)
	BE32367	ATTACHMENTS FOR FIELD CONVERSIONContinued Weight box (less weight) for transport less platform (outside of U.S. and Canada only) Weight Box required to allow transport without platform attached. Weight Box includes hitch for towing slow speed transport behind W150 Windrowers. Requires ordering wiring harness and hitch pin kit (option code 9095 or bundle BE32429) for weight box to accommodate towing draper platform. Requires adding concrete for ballast during set up.	1,378.25
	BE32366	Weight box (with weight) for transport less platform (U.S. and Canada only) Weight Box required to allow transport without platform attached. Weight Box includes hitch for towing slow speed transport behind W150 Windrowers. Requires ordering wiring harness and hitch pin kit (option code 9095 or bundle BE32429) for weight box to accommodate towing draper platform.	1,496.81
	BE32428	Windrow merger attachment for W150 Recommended for 25ft. and under draper platforms and all auger platforms. Requires hay conditioner on draper platforms on to transfer crop to belt on double windrow attachment. Enables double windrowing on all platform sizes up to 30ft. Enables triple windrowing with up to 16ft. platforms. Dealer Installed. Recommended for 160A auger platforms and 425D Ft. and narrower under draper platforms. Requires hay conditioner on draper platforms on to transfer crop to belt on double windrow attachment.	14,707.00
	BE32429	Wiring harness and hitch pin kit Includes wiring harness for weight box to attach lighting for platform when operating on public roadways.	152.88

JOHN DEERE HAY EQUIPMENT				
415D - 4.57 m (15 Ft.) Draper Cutting Platform - Dual Knife Drive 9 Bat Plastic Finger Reel				
Continued				
THIS PAGE INTENTIONALLY LEFT BLANK				

415D - 4.57 m (15 Ft.) Draper Cutting Platform - Dual Knife Drive 6 Bat Plastic Finger Reel

Equipment for Base Machine

CUTTERBAR:

Double or Single Cut Knife System with screw adjustable knife hold-downs
Full Width Poly Skid Shoes

GUARDS:

Pointed Profile/Double Heat Treated Long Point Forged Steel Guards

HEIGHT CONTROL AND FEEDING:

Rigid Cutterbar with Spring Float 41.6 In. Wide (Front to Rear Dimension) Draper Belts with Speed Sensor and Variable Speed Adjustable Center Opening Width 2 Adjustable Outboard Gauge Shoes 2 Adjustable Inboard Gauge Shoes

DEET.

Large 65 In. Effective diameter Cam reel with 4 Position Adjustable Cam Release Header Index Automatic Reel and/or Draper Belt Speed Control

Hydraulic Reel Position (Fore/Aft and Height)

DRIVES:

Enclosed oil bath knife drive gearcase(s) with
Kevlar Knife Drive Belt(s)

Timed Knife Drives on Dual Knife Machines
Variable Speed Hydraulic Reel Drive Motor
Variable Speed Hydraulic Draper Belt Drive Motors
with Ribbed Drive Rollers
Variable Speed Hydraulic Knife Drive Motor
Single-Point Right Hand Hydraulic connection and
Error Proof Left Hand Hydraulic Line Connections

MISCELLANEOUS:

Road Transport Warning Lights Vertical Crop Divider Rods Operator's Manual Holder under Left End Shield

The Above Specifications are Indicative of the Base Feature Machine only and may Differ if Alternative Options/Attachments are Ordered.

Pricing and Specifications are Recommended only and are Subject to Change without Notice.

		PACKAGE CONFIGURATIONS	
0413		French (Canada ONLY)	No Added Cost
0443		English/Spanish (U.S. ONLY)	No Added Cost
0409		English (U.S. / Canada / Australia / New Zealand ONLY)	In Base Price
		OPERATOR'S MANUAL AND DECALS	
0184		Canada	No Added Cost
0202		North America United States	In Base Price
		DESTINATION	
4275E		415D - 4.57 m (15 Ft.) Draper Cutting Platform - Dual Knife Drive 6 Bat Plastic Finger Reel Compatible with W110, W150, or W155 Windrowers only.	58,182.00
		Compatible with W110, W150, or W155 Windrowers ONLY. Not compatible with 4890, 4895, 4990, 4995, A400, R450, D450, W235, or W260 models.	
		BASE MACHINE	
		Select One Code From Each Required Category	
Code	Attachment Identifier	Description	Suggested USD (\$)
			List Price

415D - 4.57 m (15 Ft.) Draper Cutting Platform - Dual Knife Drive 6 Bat Plastic Finger Reel

Code	Attachment Identifier	Description	List Price Suggested USD (\$)
0802		PACKAGE CONFIGURATIONSContinued Dual Knife Drive 6 Bat Plastic Finger Reel Package - 4.57 m (15 Ft.) Pointed Profile / Double Heat Treated Forged Steel; Fine Sections 14 Teeth per Inch; Single Span 6 Bat Reel; Plastic Finger; No Deck Shift, Center Delivery Only; 2 Inboard Gauge Shoes; 2 Outboard Gauge Shoes; Cutterbar Full Width Poly Skid Shoes	In Base Price
9030		CUTTERBAR Non Clog Guard Kit - 415D Recommended for on ground cutting and tough cutting conditions. Kit is for replacement of entire set of non clog guards in base equipment.	2,499.00
9029		DRIVES Double Draper Drive Kit (For Heavy Forage Side Delivery Applications) For heavy forage side delivery applications using deck shift. When used with the Top Crop Conveying Auger (TCCA), an additional hydraulic kit (BE32419) is required. Not compatible with draper extension kit. Not compatible with 425D platform.	2,665.00
9070		Hydraulic Drive Kit - Double Draper & Top Crop Converging Auger Hydraulic kit is required to install both Top Crop Conveying Auger & Double Draper Drive on a W110, W150, or W155 Windrower. Not required when installing Top Crop Conveying Auger only or Double Draper Drive only.	1,167.00
9042		Vertical Knife Mounts - LH Designed for SABRE or ZIEGLER vertical knife. Includes template, hardware and some plumbing.	1,464.00
9043		Vertical Knife Mounts - RH Designed for SABRE or ZIEGLER vertical knife. RH includes flow control, template, hardware and some plumbing.	1,464.00
		FEEDING	
9028		Draper Extension Kit Recommended for lighter crops to make a more dense windrow. Allows easier harvesting of crop. Kit narrows swath opening by 20" (500mm). Not compatible with double draper drive.	472.00
9026		Hay Conditioner with Center Feed Section The Hay Conditioner mounts to 30 Ft. and smaller Double Knife Draper Platforms ONLY. The hay conditioner is compatible with W150 or W155 Windrower ONLY. It is recommended to also order reverser kit with the hay conditioner.	20,354.00
9045		Steel End Finger Kit for Reel Suggested for tough, down, tangled, or lodged crop conditions. Includes 3 fingers for one end of the reel. One set is needed for each end of the reel.	384.00
9023		Swath Forming Rods (Center Delivery) Recommended to make a narrower windrow. Typical for grass seed harvest. Standard equipment on 415D with 9 bat reel only.	1,167.00
9071		Top Crop Conveying Auger - 15 Ft.	4,140.00

415D - 4.57 m (15 Ft.) Draper Cutting Platform - Dual Knife Drive 6 Bat Plastic Finger Reel

Code	Attachment Identifier	Description	List Price Suggested USD (\$)
		FEEDINGContinued When used with the Double Draper Drive, an additional Hydraulic Kit (BE32388) is required. The Top Crop Conveying Auger is not recommended for most crops and conditions. When ordering without double draper drive, case drain kit BE32510 is required. Top Crop Conveying Auger recommended for Windrower use in the following crops/conditions: - Tall bulky over-ripe Canola - Any tall heavy forage crop such as sudan or cane crop types, where material flow through the opening is constricted.	
9056		6 Bat to 9 Bat Reel Conversion Kit - 415D Adds bats to improve feeding in heavy down crop conditions and specialty crops such as grass seed.	2,257.00
		FRAME	
9090		Windrow Merger Attachment for W150/W155 Dealer Installed. Recommended for 140A and 160A auger platforms and 425D Ft. and narrower under draper platforms. Requires hay conditioner with center feed section code 9026 on draper platforms on to transfer crop to belt on double windrow attachment.	12,566.00
9095		Wiring Harness and Hitch Pin Kit Includes wiring harness for weight box to attach lighting for platform when operating on public roadways.	204.00
9008		Weight Box (With Weight) For Transport Less Platform (U.S., Canada, and Mexico Only) Weight Box required to allow transport without platform attached. Weight Box includes hitch for towing slow speed transport behind W150 / W155 / W170 Windrowers. Requires ordering wiring harness and hitch pin kit (option code 9095 or bundle BE32429) for weight box to accommodate towing draper platform.	2,003.00
		BALLASTING RECOMMENDATIONS	
		For information on ballasting recommendations, please visit the Ag Sales Manual.	
		ATTACHMENTS FOR FIELD CONVERSION	
	BE32746	Auger Upper Cross Auger - 415D / 1415D	4,495.70
	BE32744	Hydraulics 400D Series Double Draper Drive Kit for W150/W155	2,899.60
	BE32563	Miscellaneous 6-bat to 9-bat reel conversion kit - 415D Add bats to improve feeding in heavy down crop conditions and specialty crops such as grass seed.	2,454.10
	BE32403	Auxiliary vertical knife plumbing kit Includes quick attach couplers for quickly attaching and removing the vertical knives. Allows attachment of vertical knife to multiple platforms.	997.70

415D - 4.57 m (15 Ft.) Draper Cutting Platform - Dual Knife Drive 6 Bat Plastic Finger Reel

Code	Attachment Identifier	Description	List Price Suggested USD (\$)
	BE32405	ATTACHMENTS FOR FIELD CONVERSIONContinued Cutterbar full width poly skid shoes and hardware kit - 415D Recommended for on ground cutting. Complete replacement kit for shoes included in base equipment.	682.49
	BE32388	Double draper drive kit (for heavy forage side delivery applications) For heavy forage side delivery applications using deck shift. When used with the Top Crop Conveying Auger (TCCA), an additional hydraulic kit (BE32419) is required. Not compatible with draper extension kit. Not compatible with 425D platform.	1,988.21
	BE32387	Draper extension kit Recommended for lighter crops to make a more dense windrow. Allows easier harvesting of crop. Kit narrows swath opening by 500mm (20 In.). Not compatible with double draper drive.	353.33
	BE32386	Hay conditioner with center feed section The Hay Conditioner mounts to 9.14 m (30 Ft.) and smaller Double Knife Draper Platforms ONLY. The hay conditioner is compatible with W150 Windrower ONLY. It is recommended to also order reverser kit with the hay conditioner.	22,070.40
	BE32510	Hose kit, 400D Draper Platform Case Drain Kit This case drain kit is required when installing an Upper Cross auger on a platform that is not equipped with the double draper drive kit.	115.44
	BE32419	Hydraulic drive kit - Double draper and top crop converging auger Hydraulic kit is required to install both Top Crop Conveying Auger (TCCA) & Double Draper Drive (DDD) on a W110 or W150 Windrower. Not required when installing TCCA only or DDD only.	869.69
	BE32400	Inboard gauge shoes with poly (set of 2) Recommended for on ground cutting. Allows closer cutting and helps keep cutterbar out of the ground. Set of 2 shoes with poly per bundle. Can order two sets for 435D and 440D, order single set for 415D, 425D, 430D.	811.80
	BE32389	Non clog guard kit - 415D Recommended for on ground cutting and tough cutting conditions. Kit is for replacement of entire set of non clog guards.	2,723.60
	BE32361	Reverser - W150 only Recommended with hay conditioner on draper platforms. Compatible with W150 or W155 ONLY. Not compatible with W110. Reverses Knife, and optional conditioner on 400D Draper Platforms, (does not reverse reel or draper belt) Reverses Knife, Auger, Reel, and Conditioner on 100A Auger Platforms.	1,499.30
	BE32404	Steel end finger kit for reel Suggested for tough, down, tangled, or lodged crop conditions. Includes 3 fingers for one end of the reel. One set is needed for each end of the reel.	426.80
	BE32381	Swath forming rods (center delivery) Recommended to make a narrower windrow. Typical for grass seed harvest.	1,270.50
	BE32413	Top crop conveying auger - 4.572 m (15 ft.) When used with the Double Draper Drive, additional Hydraulic Kit (BE32388) is required. The Top Crop Conveying Auger is not recommended for most crops and conditions. When ordering without double draper drive, case drain kit BE32510 is required. Top Crop Conveying Auger recommended for Windrower use in the following crops/conditions: - Tall bulky over-ripe Canola - Any tall heavy forage crop such as sudan or cane crop types, where material flow through the opening is constricted.	3,084.89

415D - 4.57 m (15 Ft.) Draper Cutting Platform - Dual Knife Drive 6 Bat Plastic Finger Reel

	Attachment		List Price Suggested
Code	Identifier	Description	USD (\$)
	BE32401	ATTACHMENTS FOR FIELD CONVERSIONContinued Vertical knife mounts - Left-hand Designed for SABRE or ZIEGLER vertical knife. Includes template, hardware and some plumbing.	1,588.40
	BE32402	Vertical knife mounts - Right-hand Designed for SABRE or ZIEGLER vertical knife. RH includes flow control, template, hardware and some plumbing.	1,588.40
	BE32367	Weight box (less weight) for transport less platform (outside of U.S. and Canada only) Weight Box required to allow transport without platform attached. Weight Box includes hitch for towing slow speed transport behind W150 Windrowers. Requires ordering wiring harness and hitch pin kit (option code 9095 or bundle BE32429) for weight box to accommodate towing draper platform. Requires adding concrete for ballast during set up.	1,378.25
	BE32366	Weight box (with weight) for transport less platform (U.S. and Canada only) Weight Box required to allow transport without platform attached. Weight Box includes hitch for towing slow speed transport behind W150 Windrowers. Requires ordering wiring harness and hitch pin kit (option code 9095 or bundle BE32429) for weight box to accommodate towing draper platform.	1,496.81
	BE32428	Windrow merger attachment for W150 Recommended for 25ft. and under draper platforms and all auger platforms. Requires hay conditioner on draper platforms on to transfer crop to belt on double windrow attachment. Enables double windrowing on all platform sizes up to 30ft. Enables triple windrowing with up to 16ft. platforms. Dealer Installed. Recommended for 160A auger platforms and 425D Ft. and narrower under draper platforms. Requires hay conditioner on draper platforms on to transfer crop to belt on double windrow attachment.	14,707.00
	BE32429	Wiring harness and hitch pin kit Includes wiring harness for weight box to attach lighting for platform when operating on public roadways.	152.88

JOHN DEERE HAY EQUIPMENT				
415D - 4.57 m (15 Ft.) Draper Cutting Platform - Dual Knife Drive 6 Bat Plastic Finger Reel				
Continued				
THIS PAGE INTENTIONALLY LEFT BLANK				

420D - 6.09 m (20 Ft.) Draper Cutting Platform - Dual Knife Drive 6 Bat Plastic Finger Reel

Equipment for Base Machine

CUTTERBAR:

Double or Single Cut Knife System with Screw Adjustable Knife Hold-downs Full Width Poly Skid Shoes

GUARDS:

Pointed profile/double heat trated long point forged steel guards

HEIGHT CONTROL AND FEEDING:
Rigid Cutterbar with Spring Float
41.6 In. Wide (Front to Rear Dimension) Draper
Belts with Speed Sensor and Variable Speed
Adjustable Center Opening Width
2 adjustable outboard gauge shoes
0 to 4 adjustable inboard gauge shoes depending on
package configuration

REEL:

Large 65 In. effective diameter Cam reel with 4 Position Adjustable Cam Release Header Index Automatic Reel and/or Draper Belt Speed Control Hydraulic Reel Position (Fore/Aft and Height)

DRIVES:

Enclosed oil bath knife drive gearcase(s) with

Kevlar Knife Drive Belt(s)
Timed Knife Drives on Dual Knife Machines
Variable Speed Hydraulic Reel Drive Motor
Variable Speed Hydraulic Draper Belt Drive Motors
with Ribbed Drive Rollers
Variable Speed Hydraulic Knife Drive Motor
Single-Point Right Hand Hydraulic connection and
Error Proof Left Hand Hydraulic Line Connections

MISCELLANEOUS:

Road Transport Warning Lights Vertical Crop Divider Rods Operator's Manual Holder under Left End Shield

The Above Specifications are Indicative of the Base Feature Machine only and may Differ if Alternative Options/Attachments are Ordered.

Pricing and Specifications are Recommended only and are Subject to Change without Notice.

Code	Attachment Identifier	Description	List Price Suggested USD (\$)
Code	identinei	Description	03D (\$)
		Select One Code From Each Required Category	
		BASE MACHINE	
		Compatible with W110, W150, or W155 Windrowers ONLY. Not compatible with 4890, 4895, 4990, 4995, A400, R450, D450, W235, or W260 models.	
4280E		420D - 6.09 m (20 Ft.) Draper Cutting Platform - Dual Knife Drive 6 Bat Plastic Finger Reel Compatible with W110, W150, or W155 Windrowers only.	65,408.00
		DESTINATION	
0202		North America United States	In Base Price
0184		Canada	No Added Cost
		OPERATOR'S MANUAL AND DECALS	
0409		English (U.S. / Canada / Australia / New Zealand ONLY)	In Base Price
0443		English/Spanish (U.S. ONLY)	No Added Cost
0413		French (Canada ONLY)	No Added Cost
		PACKAGE CONFIGURATIONS	

420D - 6.09 m (20 Ft.) Draper Cutting Platform - Dual Knife Drive 6 Bat Plastic Finger Reel

Code	Attachment Identifier	Description	List Price Suggested USD (\$)
0806		PACKAGE CONFIGURATIONSContinued Dual Knife Drive 6 Bat Plastic Finger Reel Package - 6.09 m (20 Ft.) Pointed Profile / Double Heat Treated Forged Steel Guards; Fine Sections 14 Teeth per Inch; Single Span 6 Bat Reel; Plastic Finger; No Deck Shift, Center Delivery Only; 2 Inboard Gauge Shoes; 2 Outboard Gauge Shoes; Cutterbar Full Width Poly Skid Shoes	In Base Price
9031		CUTTERBAR Non Clog Guard Kit - 420D Recommended for on ground cutting and tough cutting conditions. Kit is for replacement of entire set of non clog guards in base equipment.	3,568.00
9029		DRIVES Double Draper Drive Kit (For Heavy Forage Side Delivery Applications) For heavy forage side delivery applications using deck shift. When used with the Top Crop Conveying Auger (TCCA), an additional hydraulic kit (BE32419) is required. Not compatible with draper extension kit. Not compatible with 425D platform.	2,665.00
9042		Vertical Knife Mounts - LH Designed for SABRE or ZIEGLER vertical knife. Includes template, hardware and some plumbing.	1,464.00
9043		Vertical Knife Mounts - RH Designed for SABRE or ZIEGLER vertical knife. RH includes flow control, template, hardware and some plumbing.	1,464.00
		FEEDING	
9028		Draper Extension Kit Recommended for lighter crops to make a more dense windrow. Allows easier harvesting of crop. Kit narrows swath opening by 20" (500mm). Not compatible with double draper drive.	472.00
9026		Hay Conditioner with Center Feed Section The Hay Conditioner mounts to 30 Ft. and smaller Double Knife Draper Platforms ONLY. The hay conditioner is compatible with W150 or W155 Windrower ONLY. It is recommended to also order reverser kit with the hay conditioner.	20,354.00
9045		Steel End Finger Kit for Reel Suggested for tough, down, tangled, or lodged crop conditions. Includes 3 fingers for one end of the reel. One set is needed for each end of the reel.	384.00
9023		Swath Forming Rods (Center Delivery) Recommended to make a narrower windrow. Typical for grass seed harvest. Standard equipment on 415D with 9 bat reel only.	1,167.00
9057		6 Bat to 9 Bat Reel Conversion Kit - 420D Adds bats to improve feeding in heavy down crop conditions and specialty crops such as grass seed.	2,620.00
9078		20 Ft. Full Length Upper Cross Auger	4,455.00

420D - 6.09 m (20 Ft.) Draper Cutting Platform - Dual Knife Drive 6 Bat Plastic Finger Reel

Code	Attachment Identifier	Description	List Price Suggested USD (\$)
		FRAME	
9090		Windrow Merger Attachment for W150/W155 Dealer Installed. Recommended for 140A and 160A auger platforms and 425D Ft. and narrower under draper platforms. Requires hay conditioner with center feed section code 9026 on draper platforms on to transfer crop to belt on double windrow attachment.	12,566.00
9095		Wiring Harness and Hitch Pin Kit Includes wiring harness for weight box to attach lighting for platform when operating on public roadways.	204.00
9008		Weight Box (With Weight) For Transport Less Platform (U.S., Canada, and Mexico Only) Weight Box required to allow transport without platform attached. Weight Box includes hitch for towing slow speed transport behind W150 / W155 / W170 Windrowers. Requires ordering wiring harness and hitch pin kit (option code 9095 or bundle BE32429) for weight box to accommodate towing draper platform.	2,003.00
		BALLASTING RECOMMENDATIONS	
		For information on ballasting recommendations, please visit the Ag Sales Manual.	
		ATTACHMENTS FOR FIELD CONVERSION	
	BE32747	Auger Upper Cross Auger - 420D / 1420D	4,836.70
	BE32744	Hydraulics 400D Series Double Draper Drive Kit for W150/W155	2,899.60
	BE32564	Miscellaneous 6-bat to 9-bat reel conversion kit - 420D Add bats to improve feeding in heavy down crop conditions and specialty crops such as grass seed.	2,846.80
	BE32403	Auxiliary vertical knife plumbing kit Includes quick attach couplers for quickly attaching and removing the vertical knives. Allows attachment of vertical knife to multiple platforms.	997.70
	BE32406	Cutterbar full width poly skid shoes and hardware kit - 420D Recommended for on ground cutting. Complete replacement kit for shoes included in base equipment.	883.73
	BE32388	Double draper drive kit (for heavy forage side delivery applications) For heavy forage side delivery applications using deck shift. When used with the Top Crop Conveying Auger (TCCA), an additional hydraulic kit (BE32419) is required. Not compatible with draper extension kit. Not compatible with 425D platform.	1,988.21
	BE32387	Draper extension kit Recommended for lighter crops to make a more dense windrow. Allows easier harvesting of crop. Kit narrows swath opening by 500mm (20 In.). Not compatible with double draper drive.	353.33

420D - 6.09 m (20 Ft.) Draper Cutting Platform - Dual Knife Drive 6 Bat Plastic Finger Reel

Code	Attachment Identifier	Description	List Price Suggested USD (\$)
	BE32386	ATTACHMENTS FOR FIELD CONVERSIONContinued Hay conditioner with center feed section The Hay Conditioner mounts to 9.14 m (30 Ft.) and smaller Double Knife Draper Platforms ONLY. The hay conditioner is compatible with W150 Windrower ONLY. It is recommended to also order reverser kit with the hay conditioner.	22,070.40
	BE32400	Inboard gauge shoes with poly (set of 2) Recommended for on ground cutting. Allows closer cutting and helps keep cutterbar out of the ground. Set of 2 shoes with poly per bundle. Can order two sets for 435D and 440D, order single set for 415D, 425D, 430D.	811.80
	BE32390	Non-clog guard kit - 420D Recommended for on ground cutting and tough cutting conditions. Kit is for replacement of entire set of non clog guards.	3,881.90
	BE32361	Reverser - W150 only Recommended with hay conditioner on draper platforms. Compatible with W150 or W155 ONLY. Not compatible with W110. Reverses Knife, and optional conditioner on 400D Draper Platforms, (does not reverse reel or draper belt) Reverses Knife, Auger, Reel, and Conditioner on 100A Auger Platforms.	1,499.30
	BE32404	Steel end finger kit for reel Suggested for tough, down, tangled, or lodged crop conditions. Includes 3 fingers for one end of the reel. One set is needed for each end of the reel.	426.80
	BE32381	Swath forming rods (center delivery) Recommended to make a narrower windrow. Typical for grass seed harvest.	1,270.50
	BE32401	Vertical knife mounts - Left-hand Designed for SABRE or ZIEGLER vertical knife. Includes template, hardware and some plumbing.	1,588.40
	BE32402	Vertical knife mounts - Right-hand Designed for SABRE or ZIEGLER vertical knife. RH includes flow control, template, hardware and some plumbing.	1,588.40
	BE32367	Weight box (less weight) for transport less platform (outside of U.S. and Canada only) Weight Box required to allow transport without platform attached. Weight Box includes hitch for towing slow speed transport behind W150 Windrowers. Requires ordering wiring harness and hitch pin kit (option code 9095 or bundle BE32429) for weight box to accommodate towing draper platform. Requires adding concrete for ballast during set up.	1,378.25
	BE32366	Weight box (with weight) for transport less platform (U.S. and Canada only) Weight Box required to allow transport without platform attached. Weight Box includes hitch for towing slow speed transport behind W150 Windrowers. Requires ordering wiring harness and hitch pin kit (option code 9095 or bundle BE32429) for weight box to accommodate towing draper platform.	1,496.81
	BE32428	Windrow merger attachment for W150 Recommended for 25ft. and under draper platforms and all auger platforms. Requires hay conditioner on draper platforms on to transfer crop to belt on double windrow attachment. Enables double windrowing on all platform sizes up to 30ft. Enables triple windrowing with up to 16ft. platforms. Dealer Installed. Recommended for 160A auger platforms and 425D Ft. and narrower under draper platforms. Requires hay conditioner on draper platforms on to transfer crop to belt on double windrow attachment.	14,707.00

420D - 6.09 m (20 Ft.) Draper Cutting Platform - Dual Knife Drive 6 Bat Plastic Finger Reel

Code	Attachment Identifier	Description	List Price Suggested USD (\$)
	BE32429	ATTACHMENTS FOR FIELD CONVERSIONContinued Wiring harness and hitch pin kit Includes wiring harness for weight box to attach lighting for platform when operating on public roadways.	152.88

OCH DELICE THAT EQUI MENT
420D - 6.09 m (20 Ft.) Draper Cutting Platform - Dual Knife Drive 6 Bat Plastic Finger Reel
Continued
THIS PAGE INTENTIONALLY LEFT BLANK
THIS I AGE INTERVIOUALET EET I BEAUX

425D - 7.62 m (25 Ft.) Draper Cutting Platform - Single Knife Drive 6 Bat Plastic Finger Reel Manual Deck Shift

Equipment for Base Machine

CUTTERBAR:

Double or Single Cut Knife System with Screw Adjustable Knife Hold-downs Full Width Poly Skid Shoes

GUARDS: Pointed profile/double heat treated long point forged steel guards

HEIGHT CONTROL AND FEEDING:
Rigid Cutterbar with Spring Float
41.6 In. Wide (Front to Rear Dimension) Draper
Belts with Speed Sensor and Variable Speed
Adjustable Center Opening Width
2 adjustable outboard gauge shoes
0 to 4 adjustable inboard gauge shoes depending on
package configuration

REEL:

Large 65 In. effective diameter Cam reel with 4 Position Adjustable Cam Release Header Index Automatic Reel and/or Draper Belt Speed Control Hydraulic Reel Position (Fore/Aft and Height)

DRIVES:

Enclosed oil bath knife drive gearcase(s) with

Kevlar Knife Drive Belt(s)
Timed Knife Drives on Dual Knife Machines
Variable Speed Hydraulic Reel Drive Motor
Variable Speed Hydraulic Draper Belt Drive Motors
with Ribbed Drive Rollers
Variable Speed Hydraulic Knife Drive Motor
Single-Point Right Hand Hydraulic connection and
Error Proof Left Hand Hydraulic Line Connections

MISCELLANEOUS:

Road Transport Warning Lights Vertical Crop Divider Rods Operator's Manual Holder under Left End Shield

The Above Specifications are Indicative of the Base Feature Machine only and may Differ if Alternative Options/Attachments are Ordered.

Pricing and Specifications are Recommended only and are Subject to Change without Notice.

Code	Attachment Identifier	Description	List Price Suggested USD (\$)
Code	identine	Description	03D (\$)
		Select One Code From Each Required Category	
		BASE MACHINE	
		Compatible with W110, W150, or W155 Windrowers ONLY. Not compatible with 4890, 4895, 4990, 4995, A400, R450, D450, W235, or W260 models.	
4290E		425D - 7.62 m (25 Ft.) Draper Cutting Platform - Single Knife Drive 6 Bat Plastic Finger Reel Manual Deck Shift	61,014.00
		Compatible with W110, W150, or W155 Windrowers only.	
		DESTINATION	
0000		North America	
0202		United States	In Base Price
0184		Canada	No Added Cost
		OPERATOR'S MANUAL AND DECALS	
0409		English (U.S. / Canada / Australia / New Zealand ONLY)	In Base Price
0443		English/Spanish (U.S. ONLY)	No Added Cost
0413		French (Canada ONLY)	No Added Cost

425D - 7.62 m (25 Ft.) Draper Cutting Platform - Single Knife Drive 6 Bat Plastic Finger Reel Manual Deck Shift

Code	Attachment Identifier	Description	List Price Suggested USD (\$)
		PACKAGE CONFIGURATIONS	
0810		Single Dual Knife Drive 6 Bat Plastic Finger Reel Package - 25 Ft. Pointed Profile / Double Heat Treated Forged Steel; Coarse sections 9 teeth per inch; Single Span 6 Bat Reel; Plastic Finger; Manual Deck Shift, Triple Delivery; 2 Inboard Gauge Shoes; 2 Outboard Gauge Shoes; Cutterbar Full Width Poly Skid Shoes	In Base Price
		CUTTERBAR	
9032		Non Clog Guard Kit - 425D Recommended for on ground cutting and tough cutting conditions. Kit is for replacement of entire set of non clog guards in base equipment.	4,140.00
9081		Spare Knife, One-Piece with Knife Head Coarse Cut - 25 Ft. Compatible with Single Knife platform package 0810 only.	880.00
		DRIVES	
9070		Hydraulic Drive Kit - Double Draper & Top Crop Converging Auger Hydraulic kit is required to install both Top Crop Conveying Auger & Double Draper Drive on a W110, W150, or W155 Windrower. Not required when installing Top Crop Conveying Auger only or Double Draper Drive only.	1,167.00
9042		Vertical Knife Mounts - LH Designed for SABRE or ZIEGLER vertical knife. Includes template, hardware and some plumbing.	1,464.00
9043		Vertical Knife Mounts - RH Designed for SABRE or ZIEGLER vertical knife. RH includes flow control, template, hardware and some plumbing.	1,464.00
9024		Hydraulic Deck Shift Conversion Kit Adds deck shift capability to these models: 425D Single Knife, 430D Single Knife, 435D Single Knife, 435D Double Knife Single Reel and 440D. In base equipment on all other models.	3,777.00
		FEEDING	
9028		Draper Extension Kit Recommended for lighter crops to make a more dense windrow. Allows easier harvesting of crop. Kit narrows swath opening by 20" (500mm). Not compatible with double draper drive.	472.00
9045		Steel End Finger Kit for Reel Suggested for tough, down, tangled, or lodged crop conditions. Includes 3 fingers for one end of the reel. One set is needed for each end of the reel.	384.00
9023		Swath Forming Rods (Center Delivery) Recommended to make a narrower windrow. Typical for grass seed harvest. Standard equipment on 415D with 9 bat reel only.	1,167.00
9021		End Swath Deflector Rods (For LH End) Recommended when using deck shift to reduce windrow laying on the uncut crop.	412.00
9022		End Swath Deflector Rods (For RH End)	412.00

425D - 7.62 m (25 Ft.) Draper Cutting Platform - Single Knife Drive 6 Bat Plastic Finger Reel Manual Deck Shift

Code	Attachment Identifier	Description	List Price Suggested USD (\$)
		FEEDINGContinued Recommended when using deck shift to reduce windrow laying on the uncut crop.	
9038		6 Bat to 9 Bat Reel Conversion Kit - 425D Adds bats to improve feeding in heavy down crop conditions and specialty crops such as grass seed. 9 bat end shields included with 25' and 30' conversion kits.	3,018.00
9072		Top Crop Conveying Auger - 25 Ft When used with the Double Draper Drive, an additional Hydraulic Kit (BE32388) is required. The Top Crop Conveying Auger is not recommended for most crops and conditions. When ordering without double draper drive, case drain kit BE32510 is required. Top Crop Conveying Auger recommended for Windrower use in the following crops/conditions: - Tall bulky over-ripe Canola - Any tall heavy forage crop such as sudan or cane crop types where material flow through the opening is constricted.	4,746.00
9090		FRAME Windrow Merger Attachment for W150/W155 Dealer Installed. Recommended for 140A and 160A auger platforms and 425D Ft. and narrower under draper platforms. Requires hay conditioner with center feed section code 9026 on draper platforms on to transfer crop to belt on double windrow attachment.	12,566.00
9095		Wiring Harness and Hitch Pin Kit Includes wiring harness for weight box to attach lighting for platform when operating on public roadways.	204.00
9008		Weight Box (With Weight) For Transport Less Platform (U.S., Canada, and Mexico Only) Weight Box required to allow transport without platform attached. Weight Box includes hitch for towing slow speed transport behind W150 / W155 / W170 Windrowers. Requires ordering wiring harness and hitch pin kit (option code 9095 or bundle BE32429) for weight box to accommodate towing draper platform.	2,003.00
		BALLASTING RECOMMENDATIONS	
		For information on ballasting recommendations, please visit the Ag Sales Manual.	
		ATTACHMENTS FOR FIELD CONVERSION	
	BE32748	Auger Upper Cross Auger - 425D / 1425D	5,185.40
	BE32744	Hydraulics 400D Series Double Draper Drive Kit for W150/W155	2,899.60
	BE32397	Miscellaneous 6-bat to 9-bat reel conversion kit - 425D Adds bats to improve feeding in heavy down crop conditions and specialty crops such as grass seed.	3,283.50

425D - 7.62 m (25 Ft.) Draper Cutting Platform - Single Knife Drive 6 Bat Plastic Finger Reel Manual Deck Shift

			List Price
Code	Attachment Identifier	Description	Suggested USD (\$)
	BE32403	ATTACHMENTS FOR FIELD CONVERSIONContinued Auxiliary vertical knife plumbing kit Includes quick attach couplers for quickly attaching and removing the vertical knives. Allows attachment of vertical knife to multiple platforms.	997.70
	BE32407	Cutterbar full width poly skid shoes and hardware kit - 425D Recommended for on ground cutting. Complete replacement kit for shoes included in base equipment.	1,579.60
	BE32387	Draper extension kit Recommended for lighter crops to make a more dense windrow. Allows easier harvesting of crop. Kit narrows swath opening by 500mm (20 In.). Not compatible with double draper drive.	353.33
	BE32379	End swath deflector rods (for left-hand end) Recommended when using deck shift to reduce windrow laying on the uncut crop.	448.80
	BE32380	End swath deflector rods (for right-hand end) Recommended when using deck shift to reduce windrow laying on the uncut crop.	448.80
	BE32510	Hose kit, 400D Draper Platform Case Drain Kit This case drain kit is required when installing an Upper Cross auger on a platform that is not equipped with the double draper drive kit.	115.44
	BE32385	Hydraulic deck shift conversion kit Adds deck shift capability to these models: 425D Single Knife, 430D Single Knife, 435D Single Knife, 435D Double Knife, 435D Double Knife Single Reel and 440D. In base equipment on all other models.	2,816.57
	BE32419	Hydraulic drive kit - Double draper and top crop converging auger Hydraulic kit is required to install both Top Crop Conveying Auger (TCCA) & Double Draper Drive (DDD) on a W110 or W150 Windrower. Not required when installing TCCA only or DDD only.	869.69
	BE32400	Inboard gauge shoes with poly (set of 2) Recommended for on ground cutting. Allows closer cutting and helps keep cutterbar out of the ground. Set of 2 shoes with poly per bundle. Can order two sets for 435D and 440D, order single set for 415D, 425D, 430D.	811.80
	BE32391	Non-clog guard kit - 425D Recommended for on ground cutting and tough cutting conditions. Kit is for replacement of entire set of non clog guards.	4,505.60
	BE32361	Reverser - W150 only Recommended with hay conditioner on draper platforms. Compatible with W150 or W155 ONLY. Not compatible with W110. Reverses Knife, and optional conditioner on 400D Draper Platforms, (does not reverse reel or draper belt) Reverses Knife, Auger, Reel, and Conditioner on 100A Auger Platforms.	1,499.30
	BE32422	Spare knife, one-piece with knife head coarse cut - 7.62 m (25 ft) Compatible with Single Knife platform package 0810 only.	959.20
	BE32404	Steel end finger kit for reel Suggested for tough, down, tangled, or lodged crop conditions. Includes 3 fingers for one end of the reel. One set is needed for each end of the reel.	426.80
	BE32381	Swath forming rods (center delivery) Recommended to make a narrower windrow. Typical for grass seed harvest.	1,270.50

425D - 7.62 m (25 Ft.) Draper Cutting Platform - Single Knife Drive 6 Bat Plastic Finger Reel Manual Deck Shift

Code	Attachment Identifier	Description	List Price Suggested USD (\$)
	BE32414	ATTACHMENTS FOR FIELD CONVERSIONContinued Top crop conveying auger - 7.62 m (25 ft.) When used with the Double Draper Drive, additional Hydraulic Kit (BE32388) is required. The Top Crop Conveying Auger is not recommended for most crops and conditions. When ordering without double draper drive, case drain kit BE32510 is required. Top Crop Conveying Auger recommended for Windrower use in the following crops/conditions: - Tall bulky over-ripe Canola - Any tall heavy forage crop such as sudan or cane crop types where material flow through the opening is constricted.	3,555.24
	BE32401	Vertical knife mounts - Left-hand Designed for SABRE or ZIEGLER vertical knife. Includes template, hardware and some plumbing.	1,588.40
	BE32402	Vertical knife mounts - Right-hand Designed for SABRE or ZIEGLER vertical knife. RH includes flow control, template, hardware and some plumbing.	1,588.40
	BE32367	Weight box (less weight) for transport less platform (outside of U.S. and Canada only) Weight Box required to allow transport without platform attached. Weight Box includes hitch for towing slow speed transport behind W150 Windrowers. Requires ordering wiring harness and hitch pin kit (option code 9095 or bundle BE32429) for weight box to accommodate towing draper platform. Requires adding concrete for ballast during set up.	1,378.25
	BE32366	Weight box (with weight) for transport less platform (U.S. and Canada only) Weight Box required to allow transport without platform attached. Weight Box includes hitch for towing slow speed transport behind W150 Windrowers. Requires ordering wiring harness and hitch pin kit (option code 9095 or bundle BE32429) for weight box to accommodate towing draper platform.	1,496.81
	BE32428	Windrow merger attachment for W150 Recommended for 25ft. and under draper platforms and all auger platforms. Requires hay conditioner on draper platforms on to transfer crop to belt on double windrow attachment. Enables double windrowing on all platform sizes up to 30ft. Enables triple windrowing with up to 16ft. platforms. Dealer Installed. Recommended for 160A auger platforms and 425D Ft. and narrower under draper platforms. Requires hay conditioner on draper platforms on to transfer crop to belt on double windrow attachment.	14,707.00
	BE32429	Wiring harness and hitch pin kit Includes wiring harness for weight box to attach lighting for platform when operating on public roadways.	152.88

425D - 7.62 m (25 Ft.) Draper Cutting Platform - Single Knife Drive 6 Bat Plastic Finger **Reel Manual Deck Shift** Continued THIS PAGE INTENTIONALLY LEFT BLANK

425D - 7.62 m (25 Ft.) Draper Cutting Platform - Dual Knife Drive 6 Bat Plastic Finger Reel Hydraulic Deck Shift

Equipment for Base Machine

CUTTERBAR:

Double or Single Cut Knife System with Screw Adjustable Knife Hold-downs Full Width Poly Skid Shoes

GUARDS: Pointed profile/double heat treated long point forged steel guards

HEIGHT CONTROL AND FEEDING:
Rigid Cutterbar with Spring Float
41.6 In. Wide (Front to Rear Dimension) Draper
Belts with Speed Sensor and Variable Speed
Adjustable Center Opening Width
2 adjustable outboard gauge shoes
0 to 4 adjustable inboard gauge shoes depending on
package configuration

REEL:

Large 65 In. effective diameter Cam reel with 4 Position Adjustable Cam Release Header Index Automatic Reel and/or Draper Belt Speed Control Hydraulic Reel Position (Fore/Aft and Height)

DRIVES:

Enclosed oil bath knife drive gearcase(s) with

Kevlar Knife Drive Belt(s)
Timed Knife Drives on Dual Knife Machines
Variable Speed Hydraulic Reel Drive Motor
Variable Speed Hydraulic Draper Belt Drive Motors
with Ribbed Drive Rollers
Variable Speed Hydraulic Knife Drive Motor
Single-Point Right Hand Hydraulic connection and
Error Proof Left Hand Hydraulic Line Connections

MISCELLANEOUS:

Road Transport Warning Lights Vertical Crop Divider Rods Operator's Manual Holder under Left End Shield

The Above Specifications are Indicative of the Base Feature Machine only and may Differ if Alternative Options/Attachments are Ordered.

Pricing and Specifications are Recommended only and are Subject to Change without Notice.

Code	Attachment Identifier	Description	List Price Suggested USD (\$)
		Select One Code From Each Required Category	
		BASE MACHINE	
		Compatible with W110, W150, or W155 Windrowers ONLY. Not compatible with 4890, 4895, 4990, 4995, A400, R450, D450, W235, or W260 models.	
4295E		425D - 7.62 m (25 Ft.) Draper Cutting Platform - Dual Knife Drive 6 Bat Plastic Finger Reel Hydraulic Deck Shift Compatible with W110, W150, or W155 Windrowers only.	74,644.00
		DESTINATION	
0202		North America United States	In Base Price
0184		Canada	No Added Cost
		OPERATOR'S MANUAL AND DECALS	
0409		English (U.S. / Canada / Australia / New Zealand ONLY)	In Base Price
0443		English/Spanish (U.S. ONLY)	No Added Cost
0413		French (Canada ONLY)	No Added Cost

425D - 7.62 m (25 Ft.) Draper Cutting Platform - Dual Knife Drive 6 Bat Plastic Finger Reel Hydraulic Deck Shift Continued

Code	Attachment Identifier	Description	List Price Suggested USD (\$)
		PACKAGE CONFIGURATIONS	
0811		Dual Knife Drive 6 Bat Plastic Finger Reel Package - 25 Ft. Pointed Profile / Double Heat Treated Forged Steel Guards; Fine Sections 14 Teeth per Inch; Single Span 6 Bat Reel; Plastic Finger; Hydraulic Deck Shift, Triple Delivery; 2 Inboard Gauge Shoes; 2 Outboard Gauge Shoes; Cutterbar Full Width Poly Skid Shoes	In Base Price
		CUTTERBAR	
9032		Non Clog Guard Kit - 425D Recommended for on ground cutting and tough cutting conditions. Kit is for replacement of entire set of non clog guards in base equipment.	4,140.00
		DRIVES	
9070		Hydraulic Drive Kit - Double Draper & Top Crop Converging Auger Hydraulic kit is required to install both Top Crop Conveying Auger & Double Draper Drive on a W110, W150, or W155 Windrower. Not required when installing Top Crop Conveying Auger only or Double Draper Drive only.	1,167.00
9042		Vertical Knife Mounts - LH Designed for SABRE or ZIEGLER vertical knife. Includes template, hardware and some plumbing.	1,464.00
9043		Vertical Knife Mounts - RH Designed for SABRE or ZIEGLER vertical knife. RH includes flow control, template, hardware and some plumbing.	1,464.00
		FEEDING	
9028		Draper Extension Kit Recommended for lighter crops to make a more dense windrow. Allows easier harvesting of crop. Kit narrows swath opening by 20" (500mm). Not compatible with double draper drive.	472.00
9026		Hay Conditioner with Center Feed Section The Hay Conditioner mounts to 30 Ft. and smaller Double Knife Draper Platforms ONLY. The hay conditioner is compatible with W150 or W155 Windrower ONLY. It is recommended to also order reverser kit with the hay conditioner.	20,354.00
9045		Steel End Finger Kit for Reel Suggested for tough, down, tangled, or lodged crop conditions. Includes 3 fingers for one end of the reel. One set is needed for each end of the reel.	384.00
9023		Swath Forming Rods (Center Delivery) Recommended to make a narrower windrow. Typical for grass seed harvest. Standard equipment on 415D with 9 bat reel only.	1,167.00
9021		End Swath Deflector Rods (For LH End) Recommended when using deck shift to reduce windrow laying on the uncut crop.	412.00
9022		End Swath Deflector Rods (For RH End) Recommended when using deck shift to reduce windrow laying on the uncut crop.	412.00

425D - 7.62 m (25 Ft.) Draper Cutting Platform - Dual Knife Drive 6 Bat Plastic Finger Reel Hydraulic Deck Shift Continued

Code	Attachment Identifier	Description	List Price Suggested USD (\$)
9038		FEEDINGContinued 6 Bat to 9 Bat Reel Conversion Kit - 425D Adds bats to improve feeding in heavy down crop conditions and specialty crops such as grass seed. 9 bat end shields included with 25' and 30' conversion kits.	3,018.00
9072		Top Crop Conveying Auger - 25 Ft When used with the Double Draper Drive, an additional Hydraulic Kit (BE32388) is required. The Top Crop Conveying Auger is not recommended for most crops and conditions. When ordering without double draper drive, case drain kit BE32510 is required. Top Crop Conveying Auger recommended for Windrower use in the following crops/conditions: - Tall bulky over-ripe Canola - Any tall heavy forage crop such as sudan or cane crop types where material flow through the opening is constricted.	4,746.00
		FRAME	
9090		Windrow Merger Attachment for W150/W155 Dealer Installed. Recommended for 140A and 160A auger platforms and 425D Ft. and narrower under draper platforms. Requires hay conditioner with center feed section code 9026 on draper platforms on to transfer crop to belt on double windrow attachment.	12,566.00
9095		Wiring Harness and Hitch Pin Kit Includes wiring harness for weight box to attach lighting for platform when operating on public roadways.	204.00
9008		Weight Box (With Weight) For Transport Less Platform (U.S., Canada, and Mexico Only) Weight Box required to allow transport without platform attached. Weight Box includes hitch for towing slow speed transport behind W150 / W155 / W170 Windrowers. Requires ordering wiring harness and hitch pin kit (option code 9095 or bundle BE32429) for weight box to accommodate towing draper platform.	2,003.00
		BALLASTING RECOMMENDATIONS For information on ballasting recommendations, please visit the Ag Sales Manual.	
		ATTACHMENTS FOR FIELD CONVERSION	
	BE32748	Auger Upper Cross Auger - 425D / 1425D	5,185.40
	BE32744	Hydraulics 400D Series Double Draper Drive Kit for W150/W155	2,899.60
	BE32397	Miscellaneous 6-bat to 9-bat reel conversion kit - 425D Adds bats to improve feeding in heavy down crop conditions and specialty crops such as grass seed.	3,283.50
	BE32403	Auxiliary vertical knife plumbing kit Includes quick attach couplers for quickly attaching and removing the vertical knives. Allows attachment of vertical knife to multiple platforms.	997.70

425D - 7.62 m (25 Ft.) Draper Cutting Platform - Dual Knife Drive 6 Bat Plastic Finger Reel Hydraulic Deck Shift

$\overline{}$			
ı, ر	ntı	nı	ıed

Code	Attachment Identifier	Description	List Price Suggested USD (\$)
	BE32407	ATTACHMENTS FOR FIELD CONVERSIONContinued Cutterbar full width poly skid shoes and hardware kit - 425D Recommended for on ground cutting. Complete replacement kit for shoes included in base equipment.	1,579.60
	BE32387	Draper extension kit Recommended for lighter crops to make a more dense windrow. Allows easier harvesting of crop. Kit narrows swath opening by 500mm (20 In.). Not compatible with double draper drive.	353.33
	BE32379	End swath deflector rods (for left-hand end) Recommended when using deck shift to reduce windrow laying on the uncut crop.	448.80
	BE32380	End swath deflector rods (for right-hand end) Recommended when using deck shift to reduce windrow laying on the uncut crop.	448.80
	BE32386	Hay conditioner with center feed section The Hay Conditioner mounts to 9.14 m (30 Ft.) and smaller Double Knife Draper Platforms ONLY. The hay conditioner is compatible with W150 Windrower ONLY. It is recommended to also order reverser kit with the hay conditioner.	22,070.40
	BE32510	Hose kit, 400D Draper Platform Case Drain Kit This case drain kit is required when installing an Upper Cross auger on a platform that is not equipped with the double draper drive kit.	115.44
	BE32419	Hydraulic drive kit - Double draper and top crop converging auger Hydraulic kit is required to install both Top Crop Conveying Auger (TCCA) & Double Draper Drive (DDD) on a W110 or W150 Windrower. Not required when installing TCCA only or DDD only.	869.69
	BE32400	Inboard gauge shoes with poly (set of 2) Recommended for on ground cutting. Allows closer cutting and helps keep cutterbar out of the ground. Set of 2 shoes with poly per bundle. Can order two sets for 435D and 440D, order single set for 415D, 425D, 430D.	811.80
	BE32391	Non-clog guard kit - 425D Recommended for on ground cutting and tough cutting conditions. Kit is for replacement of entire set of non clog guards.	4,505.60
	BE32361	Reverser - W150 only Recommended with hay conditioner on draper platforms. Compatible with W150 or W155 ONLY. Not compatible with W110. Reverses Knife, and optional conditioner on 400D Draper Platforms, (does not reverse reel or draper belt) Reverses Knife, Auger, Reel, and Conditioner on 100A Auger Platforms.	1,499.30
	BE32422	Spare knife, one-piece with knife head coarse cut - 7.62 m (25 ft) Compatible with Single Knife platform package 0810 only.	959.20
	BE32404	Steel end finger kit for reel Suggested for tough, down, tangled, or lodged crop conditions. Includes 3 fingers for one end of the reel. One set is needed for each end of the reel.	426.80
	BE32381	Swath forming rods (center delivery) Recommended to make a narrower windrow. Typical for grass seed harvest.	1,270.50

425D - 7.62 m (25 Ft.) Draper Cutting Platform - Dual Knife Drive 6 Bat Plastic Finger Reel Hydraulic Deck Shift Continued

Code	Attachment Identifier	Description	List Price Suggested USD (\$)
	BE32414	ATTACHMENTS FOR FIELD CONVERSIONContinued Top crop conveying auger - 7.62 m (25 ft.) When used with the Double Draper Drive, additional Hydraulic Kit (BE32388) is required. The Top Crop Conveying Auger is not recommended for most crops and conditions. When ordering without double draper drive, case drain kit BE32510 is required. Top Crop Conveying Auger recommended for Windrower use in the following crops/conditions: - Tall bulky over-ripe Canola - Any tall heavy forage crop such as sudan or cane crop types where material flow through the opening is constricted.	3,555.24
	BE32401	Vertical knife mounts - Left-hand Designed for SABRE or ZIEGLER vertical knife. Includes template, hardware and some plumbing.	1,588.40
	BE32402	Vertical knife mounts - Right-hand Designed for SABRE or ZIEGLER vertical knife. RH includes flow control, template, hardware and some plumbing.	1,588.40
	BE32367	Weight box (less weight) for transport less platform (outside of U.S. and Canada only) Weight Box required to allow transport without platform attached. Weight Box includes hitch for towing slow speed transport behind W150 Windrowers. Requires ordering wiring harness and hitch pin kit (option code 9095 or bundle BE32429) for weight box to accommodate towing draper platform. Requires adding concrete for ballast during set up.	1,378.25
	BE32366	Weight box (with weight) for transport less platform (U.S. and Canada only) Weight Box required to allow transport without platform attached. Weight Box includes hitch for towing slow speed transport behind W150 Windrowers. Requires ordering wiring harness and hitch pin kit (option code 9095 or bundle BE32429) for weight box to accommodate towing draper platform.	1,496.81
	BE32428	Windrow merger attachment for W150 Recommended for 25ft. and under draper platforms and all auger platforms. Requires hay conditioner on draper platforms on to transfer crop to belt on double windrow attachment. Enables double windrowing on all platform sizes up to 30ft. Enables triple windrowing with up to 16ft. platforms. Dealer Installed. Recommended for 160A auger platforms and 425D Ft. and narrower under draper platforms. Requires hay conditioner on draper platforms on to transfer crop to belt on double windrow attachment.	14,707.00
	BE32429	Wiring harness and hitch pin kit Includes wiring harness for weight box to attach lighting for platform when operating on public roadways.	152.88

425D - 7.62 m (25 Ft.) Draper Cutting Platform - Dual Knife Drive 6 Bat Plastic Finger Reel Hydraulic Deck Shift
Continued THIS PAGE INTENTIONALLY LEFT BLANK

430D - 9.14 m (30 Ft.) Draper Cutting Platform - Single Knife Drive 5 Bat Plastic Finger Reel Manual Deck Shift

Equipment for Base Machine

CUTTERBAR:

Double or Single Cut Knife System with Screw Adjustable Knife Hold-downs

GUARDS: Pointed profile/double heat treated long point forged steel guards

HEIGHT CONTROL AND FEEDING:
Rigid Cutterbar with Spring Float
41.6 In. Wide (Front to Rear Dimension) Draper
Belts with Speed Sensor and Variable Speed
Adjustable Center Opening Width
2 adjustable outboard gauge shoes
0 to 4 adjustable inboard gauge shoes depending on
package configuration

REEL:

Large 65 In. effective diameter Cam reel with 4 Position Adjustable Cam Release Header Index Automatic Reel and/or Draper Belt Speed Control Hydraulic Reel Position (Fore/Aft and Height)

DRIVES:

Enclosed oil bath knife drive gearcase(s) with
Kevlar Knife Drive Belt(s)

Timed Knife Drives on Dual Knife Machines
Variable Speed Hydraulic Reel Drive Motor
Variable Speed Hydraulic Draper Belt Drive Motors
with Ribbed Drive Rollers
Variable Speed Hydraulic Knife Drive Motor
Single-Point Right Hand Hydraulic connection and
Error Proof Left Hand Hydraulic Line Connections

MISCELLANEOUS:

Road Transport Warning Lights Vertical Crop Divider Rods Operator's Manual Holder under Left End Shield

The Above Specifications are Indicative of the Base Feature Machine only and may Differ if Alternative Options/Attachments are Ordered.

Pricing and Specifications are Recommended only and are Subject to Change without Notice.

Code	Attachment Identifier	Description	List Price Suggested USD (\$)
		Select One Code From Each Required Category	
		BASE MACHINE	
		Compatible with W110, W150, or W155 Windrowers ONLY. Not compatible with 4890, 4895, 4990, 4995, A400, R450, D450, W235, or W260 models.	
4300E		430D - 9.14 m (30 Ft.) Draper Cutting Platform - Single Knife Drive 5 Bat Plastic Finger Reel Manual Deck Shift Compatible with W110, W150, or W155 Windrowers only.	67,015.00
		DESTINATION	
0202		North America United States	In Base Price
0184		Canada	No Added Cost
		OPERATOR'S MANUAL AND DECALS	
0409		English (U.S. / Canada / Australia / New Zealand ONLY)	In Base Price
0443		English/Spanish (U.S. ONLY)	No Added Cost
0413		French (Canada ONLY)	No Added Cost

430D - 9.14 m (30 Ft.) Draper Cutting Platform - Single Knife Drive 5 Bat Plastic Finger Reel Manual Deck Shift

Code	Attachment Identifier	Description	List Price Suggested USD (\$)
		PACKAGE CONFIGURATIONS	
0815		Single Dual Knife Drive 5 Bat Plastic Finger Reel Package - 30 Ft. Pointed Profile / Double Heat Treated Forged Steel Guards; Course Sections 9 Teeth per Inch; Single Span 5 Bat Reel; Plastic Finger; Manual Deck Shift, Triple Delivery; 2 Outboard Gauge Shoes	In Base Price
		CUTTERBAR	
9033		Non Clog Guard Kit - 430D Recommended for on ground cutting and tough cutting conditions. Kit is for replacement of entire set of non clog guards in base equipment.	4,866.00
9082		Spare Knife, One-Piece with Knife Head Coarse Cut - 30 Ft. Compatible with Single Knife platform package 0815 only.	1,232.00
		DRIVES	
9070		Hydraulic Drive Kit - Double Draper & Top Crop Converging Auger Hydraulic kit is required to install both Top Crop Conveying Auger & Double Draper Drive on a W110, W150, or W155 Windrower. Not required when installing Top Crop Conveying Auger only or Double Draper Drive only.	1,167.00
9042		Vertical Knife Mounts - LH Designed for SABRE or ZIEGLER vertical knife. Includes template, hardware and some plumbing.	1,464.00
9043		Vertical Knife Mounts - RH Designed for SABRE or ZIEGLER vertical knife. RH includes flow control, template, hardware and some plumbing.	1,464.00
9024		Hydraulic Deck Shift Conversion Kit Adds deck shift capability to these models: 425D Single Knife, 430D Single Knife, 435D Single Knife, 435D Double Knife Single Reel and 440D. In base equipment on all other models.	3,777.00
9175		Double Draper Drive Kit For heavy forage and delivery applications	2,665.00
		FEEDING	
9028		Draper Extension Kit Recommended for lighter crops to make a more dense windrow. Allows easier harvesting of crop. Kit narrows swath opening by 20" (500mm). Not compatible with double draper drive.	472.00
9045		Steel End Finger Kit for Reel Suggested for tough, down, tangled, or lodged crop conditions. Includes 3 fingers for one end of the reel. One set is needed for each end of the reel.	384.00
9023		Swath Forming Rods (Center Delivery) Recommended to make a narrower windrow. Typical for grass seed harvest. Standard equipment on 415D with 9 bat reel only.	1,167.00
9021		End Swath Deflector Rods (For LH End) Recommended when using deck shift to reduce windrow laying on the uncut crop.	412.00

430D - 9.14 m (30 Ft.) Draper Cutting Platform - Single Knife Drive 5 Bat Plastic Finger Reel Manual Deck Shift

Code	Attachment Identifier	Description	List Price Suggested USD (\$)
9022		FEEDINGContinued End Swath Deflector Rods (For RH End) Recommended when using deck shift to reduce windrow laying on the uncut crop.	412.00
9073		Top Crop Conveying Auger - 30 Ft When used with the Double Draper Drive, an additional Hydraulic Kit (BE32388) is required. The Top Crop Conveying Auger is not recommended for most crops and conditions. When ordering without double draper drive, case drain kit BE32510 is required. Top Crop Conveying Auger recommended for Windrower use in the following crops/conditions: - Tall bulky over-ripe Canola - Any tall heavy forage crop such as sudan or cane crop types where material flow through the opening is constricted.	7,016.00
		FRAME	
9095		Wiring Harness and Hitch Pin Kit Includes wiring harness for weight box to attach lighting for platform when operating on public roadways.	204.00
9053		Cutterbar Full Width Poly Skid Shoes and Hardware Kit - 430D Recommended for on ground cutting. Complete replacement kit for shoes included in base equipment with package 0816 only.	1,464.00
9085		Gauge Wheels Compatible with 430D / 1430D, 435D / 1435D, and 440D / 1440D models ONLY. With 25 Ft. and narrower draper platforms, gauge wheels are not compatible or needed. The platform is supported by the traction unit for off ground cutting and by the gauge shoes for on ground cutting.	3,909.00
9096		Gauge Wheels and Integrated Slow Speed Road Transport System Compatible with 430D / 1430D, 435D / 1435D, and 440D / 1440D models ONLY. Do not exceed 25 MPH (40 KPH).	8,832.00
		Gauge Wheels / Integrated Slow-speed Transport Package may be towed behind a Windrower when using a weight box. Transport must not exceed 25 mph (40 kph) when being towed. Towing vehicle (W150 / W155 / W170 Windrower or tractor only) must have 7 pin electrical outlet for warning lights and is limited to 25 mph.	
9008		Weight Box (With Weight) For Transport Less Platform (U.S., Canada, and Mexico Only) Weight Box required to allow transport without platform attached. Weight Box includes hitch for towing slow speed transport behind W150 / W155 / W170 Windrowers. Requires ordering wiring harness and hitch pin kit (option code 9095 or bundle BE32429) for weight box to accommodate towing draper platform.	2,003.00
		BALLASTING RECOMMENDATIONS	
		For information on ballasting recommendations, please visit the Ag Sales Manual.	
		ATTACHMENTS FOR FIELD CONVERSION	
	BE32744	Hydraulics 400D Series Double Draper Drive Kit for W150/W155	2,899.60

430D - 9.14 m (30 Ft.) Draper Cutting Platform - Single Knife Drive 5 Bat Plastic Finger Reel Manual Deck Shift

Code	Attachment Identifier	Description	List Price Suggested USD (\$)
		ATTACHMENTS FOR FIELD CONVERSIONContinued	
	BE32403	Miscellaneous Auxiliary vertical knife plumbing kit Includes quick attach couplers for quickly attaching and removing the vertical knives. Allows attachment of vertical knife to multiple platforms.	997.70
	BE32408	Cutterbar full width poly skid shoes and hardware kit - 430D Recommended for on ground cutting. Complete replacement kit for shoes included in base equipment with package 0816 only.	1,588.40
	BE32388	Double draper drive kit (for heavy forage side delivery applications) For heavy forage side delivery applications using deck shift. When used with the Top Crop Conveying Auger (TCCA), an additional hydraulic kit (BE32419) is required. Not compatible with draper extension kit. Not compatible with 425D platform.	1,988.21
	BE32387	Draper extension kit Recommended for lighter crops to make a more dense windrow. Allows easier harvesting of crop. Kit narrows swath opening by 500mm (20 In.). Not compatible with double draper drive.	353.33
	BE32379	End swath deflector rods (for left-hand end) Recommended when using deck shift to reduce windrow laying on the uncut crop.	448.80
	BE32380	End swath deflector rods (for right-hand end) Recommended when using deck shift to reduce windrow laying on the uncut crop.	448.80
	BE32426	Gauge wheels Compatible with 430D, 435D, and 440D models ONLY. With 7.62 m (25 Ft.) and narrower draper platforms, gauge wheels are not compatible or needed. The platform is supported by the traction unit for off ground cutting and by the gauge shoes for on ground cutting.	4,237.20
	BE32430	Gauge wheels and integrated slow speed road transport System Compatible with 430D, 435D, and 440D models ONLY. Do not exceed 40 km/h (25 mph). Gauge Wheels / Integrated Slow-speed Transport Package may be towed behind a Windrower when using a weight box. Transport must not exceed 40 km/h (25 mph) when being towed. Towing vehicle (W150 Windrower or tractor only) must have 7 pin electrical outlet for warning lights and is limited to 40 Km/h (25 mph).	9,683.30
	BE32510	Hose kit, 400D Draper Platform Case Drain Kit This case drain kit is required when installing an Upper Cross auger on a platform that is not equipped with the double draper drive kit.	115.44
	BE32385	Hydraulic deck shift conversion kit Adds deck shift capability to these models: 425D Single Knife, 430D Single Knife, 435D Double Knife, 435D Double Knife Single Reel and 440D. In base equipment on all other models.	2,816.57
	BE32419	Hydraulic drive kit - Double draper and top crop converging auger Hydraulic kit is required to install both Top Crop Conveying Auger (TCCA) & Double Draper Drive (DDD) on a W110 or W150 Windrower. Not required when installing TCCA only or DDD only.	869.69
	BE32400	Inboard gauge shoes with poly (set of 2) Recommended for on ground cutting. Allows closer cutting and helps keep cutterbar out of the ground. Set of 2 shoes with poly per bundle. Can order two sets for 435D and 440D, order single set for 415D, 425D, 430D.	811.80

430D - 9.14 m (30 Ft.) Draper Cutting Platform - Single Knife Drive 5 Bat Plastic Finger Reel Manual Deck Shift

Code	Attachment Identifier	Description	List Price Suggested USD (\$)
	BE32392	ATTACHMENTS FOR FIELD CONVERSIONContinued Non-clog guard kit - 430D Recommended for on ground cutting and tough cutting conditions. Kit is for replacement of entire set of non clog guards.	5,291.00
	BE32361	Reverser - W150 only Recommended with hay conditioner on draper platforms. Compatible with W150 or W155 ONLY. Not compatible with W110. Reverses Knife, and optional conditioner on 400D Draper Platforms, (does not reverse reel or draper belt) Reverses Knife, Auger, Reel, and Conditioner on 100A Auger Platforms.	1,499.30
	BE32422	Spare knife, one-piece with knife head coarse cut - 7.62 m (25 ft) Compatible with Single Knife platform package 0810 only.	959.20
	BE32423	Spare knife, one-piece with knife head coarse cut - 9.144 m (30 ft) Compatible with Single Knife platform package 0815 only.	1,335.40
	BE32404	Steel end finger kit for reel Suggested for tough, down, tangled, or lodged crop conditions. Includes 3 fingers for one end of the reel. One set is needed for each end of the reel.	426.80
	BE32381	Swath forming rods (center delivery) Recommended to make a narrower windrow. Typical for grass seed harvest.	1,270.50
	BE32415	Top crop conveying auger - 9.144 m (30 ft.) When used with the Double Draper Drive, additional Hydraulic Kit (BE32388) is required. The Top Crop Conveying Auger is not recommended for most crops and conditions. When ordering without double draper drive, case drain kit BE32510 is required. Top Crop Conveying Auger recommended for Windrower use in the following crops/conditions: - Tall bulky over-ripe Canola - Any tall heavy forage crop such as sudan or cane crop types where material flow through the opening is constricted.	5,243.16
	BE32401	Vertical knife mounts - Left-hand Designed for SABRE or ZIEGLER vertical knife. Includes template, hardware and some plumbing.	1,588.40
	BE32402	Vertical knife mounts - Right-hand Designed for SABRE or ZIEGLER vertical knife. RH includes flow control, template, hardware and some plumbing.	1,588.40
	BE32367	Weight box (less weight) for transport less platform (outside of U.S. and Canada only) Weight Box required to allow transport without platform attached. Weight Box includes hitch for towing slow speed transport behind W150 Windrowers. Requires ordering wiring harness and hitch pin kit (option code 9095 or bundle BE32429) for weight box to accommodate towing draper platform. Requires adding concrete for ballast during set up.	1,378.25
	BE32366	Weight box (with weight) for transport less platform (U.S. and Canada only) Weight Box required to allow transport without platform attached. Weight Box includes hitch for towing slow speed transport behind W150 Windrowers. Requires ordering wiring harness and hitch pin kit (option code 9095 or bundle BE32429) for weight box to accommodate towing draper platform.	1,496.81
	BE32429	Wiring harness and hitch pin kit Includes wiring harness for weight box to attach lighting for platform when operating on public roadways.	152.88

430D - 9.14 m (30 Ft.) Draper Cutting Platform - Single Knife Drive 5 Bat Plastic Finger **Reel Manual Deck Shift** Continued THIS PAGE INTENTIONALLY LEFT BLANK

430D - 9.14 m (30 Ft.) Draper Cutting Platform - Dual Knife Drive 6 Bat Plastic Finger Split Reel Hydraulic Deck Shift

Equipment for Base Machine

CUTTERBAR:

Double or Single Cut Knife System with Screw Adjustable Knife Hold-downs Full Width Poly Skid Shoes

GUARDS: Pointed profile/double heat treated long point forged steel guards

HEIGHT CONTROL AND FEEDING:
Rigid Cutterbar with Spring Float
41.6 In. Wide (Front to Rear Dimension) Draper
Belts with Speed Sensor and Variable Speed
Adjustable Center Opening Width
2 adjustable outboard gauge shoes
0 to 4 adjustable inboard gauge shoes depending on
package configuration

REEL:

Large 65 In. effective diameter Cam reel with 4 Position Adjustable Cam Release Header Index Automatic Reel and/or Draper Belt Speed Control Hydraulic Reel Position (Fore/Aft and Height)

DRIVES:

Enclosed oil bath knife drive gearcase(s) with

Kevlar Knife Drive Belt(s)
Timed Knife Drives on Dual Knife Machines
Variable Speed Hydraulic Reel Drive Motor
Variable Speed Hydraulic Draper Belt Drive Motors
with Ribbed Drive Rollers
Variable Speed Hydraulic Knife Drive Motor
Single-Point Right Hand Hydraulic connection and
Error Proof Left Hand Hydraulic Line Connections

MISCELLANEOUS:

Road Transport Warning Lights Vertical Crop Divider Rods Operator's Manual Holder under Left End Shield

The Above Specifications are Indicative of the Base Feature Machine only and may Differ if Alternative Options/Attachments are Ordered.

Pricing and Specifications are Recommended only and are Subject to Change without Notice.

	Attachment		List Price Suggested
Code	Identifier	Description	USD (\$)
		Select One Code From Each Required Category	
		BASE MACHINE	
		Compatible with W110, W150, or W155 Windrowers ONLY. Not compatible with 4890, 4895, 4990, 4995, A400, R450, D450, W235, or W260 models.	
4305E		430D - 9.14 m (30 Ft.) Draper Cutting Platform - Dual Knife Drive 6 Bat Plastic Finger Split	84,861.00
		Reel Hydraulic Deck Shift Compatible with W110, W150, or W155 Windrowers only.	
		DESTINATION	
0202		North America United States	In Base Price
0184		Canada	No Added Cost
		OPERATOR'S MANUAL AND DECALS	
0409		English (U.S. / Canada / Australia / New Zealand ONLY)	In Base Price
0443		English/Spanish (U.S. ONLY)	No Added Cost
0413		French (Canada ONLY)	No Added Cost

430D - 9.14 m (30 Ft.) Draper Cutting Platform - Dual Knife Drive 6 Bat Plastic Finger Split Reel Hydraulic Deck Shift Continued

Code	Attachment Identifier	Description	List Price Suggested USD (\$)
		PACKAGE CONFIGURATIONS	
0816		Dual Knife Drive 6 Bat Plastic Finger Split Reel Package - 30 Ft. Pointed Profile / Double Heat Treated Forged Steel Guards; Fine Sections 14 Teeth per Inch; Split Span 6 Bat Reel; Plastic Finger; Hydraulic Deck Shift, Triple Delivery; 4 Inboard Gauge Shoes; 2 Outboard Gauge Shoes; Cutterbar Full Width Poly Skid Shoes	In Base Price
		CUTTERBAR	
9033		Non Clog Guard Kit - 430D Recommended for on ground cutting and tough cutting conditions. Kit is for replacement of entire set of non clog guards in base equipment.	4,866.00
		DRIVES	
9070		Hydraulic Drive Kit - Double Draper & Top Crop Converging Auger Hydraulic kit is required to install both Top Crop Conveying Auger & Double Draper Drive on a W110, W150, or W155 Windrower. Not required when installing Top Crop Conveying Auger only or Double Draper Drive only.	1,167.00
9042		Vertical Knife Mounts - LH Designed for SABRE or ZIEGLER vertical knife. Includes template, hardware and some plumbing.	1,464.00
9043		Vertical Knife Mounts - RH Designed for SABRE or ZIEGLER vertical knife. RH includes flow control, template, hardware and some plumbing.	1,464.00
9175		Double Draper Drive Kit For heavy forage and delivery applications	2,665.00
		FEEDING	
9028		Draper Extension Kit Recommended for lighter crops to make a more dense windrow. Allows easier harvesting of crop. Kit narrows swath opening by 20" (500mm). Not compatible with double draper drive.	472.00
9026		Hay Conditioner with Center Feed Section The Hay Conditioner mounts to 30 Ft. and smaller Double Knife Draper Platforms ONLY. The hay conditioner is compatible with W150 or W155 Windrower ONLY. It is recommended to also order reverser kit with the hay conditioner.	20,354.00
9045		Steel End Finger Kit for Reel Suggested for tough, down, tangled, or lodged crop conditions. Includes 3 fingers for one end of the reel. One set is needed for each end of the reel.	384.00
9023		Swath Forming Rods (Center Delivery) Recommended to make a narrower windrow. Typical for grass seed harvest. Standard equipment on 415D with 9 bat reel only.	1,167.00
9021		End Swath Deflector Rods (For LH End) Recommended when using deck shift to reduce windrow laying on the uncut crop.	412.00

430D - 9.14 m (30 Ft.) Draper Cutting Platform - Dual Knife Drive 6 Bat Plastic Finger Split Reel Hydraulic Deck Shift Continued

Code	Attachment Identifier	Description	List Price Suggested USD (\$)
9022		FEEDING Continued End Swath Deflector Rods (For RH End) Recommended when using deck shift to reduce windrow laying on the uncut crop.	412.00
9073		Top Crop Conveying Auger - 30 Ft When used with the Double Draper Drive, an additional Hydraulic Kit (BE32388) is required. The Top Crop Conveying Auger is not recommended for most crops and conditions. When ordering without double draper drive, case drain kit BE32510 is required. Top Crop Conveying Auger recommended for Windrower use in the following crops/conditions: - Tall bulky over-ripe Canola - Any tall heavy forage crop such as sudan or cane crop types where material flow through the opening is constricted.	7,016.00
		FRAME	
9095		Wiring Harness and Hitch Pin Kit Includes wiring harness for weight box to attach lighting for platform when operating on public roadways.	204.00
9085		Gauge Wheels Compatible with 430D / 1430D, 435D / 1435D, and 440D / 1440D models ONLY. With 25 Ft. and narrower draper platforms, gauge wheels are not compatible or needed. The platform is supported by the traction unit for off ground cutting and by the gauge shoes for on ground cutting.	3,909.00
9096		Gauge Wheels and Integrated Slow Speed Road Transport System Compatible with 430D / 1430D, 435D / 1435D, and 440D / 1440D models ONLY. Do not exceed 25 MPH (40 KPH).	8,832.00
		Gauge Wheels / Integrated Slow-speed Transport Package may be towed behind a Windrower when using a weight box. Transport must not exceed 25 mph (40 kph) when being towed. Towing vehicle (W150 / W155 / W170 Windrower or tractor only) must have 7 pin electrical outlet for warning lights and is limited to 25 mph.	
9008		Weight Box (With Weight) For Transport Less Platform (U.S., Canada, and Mexico Only) Weight Box required to allow transport without platform attached. Weight Box includes hitch for towing slow speed transport behind W150 / W155 / W170 Windrowers. Requires ordering wiring harness and hitch pin kit (option code 9095 or bundle BE32429) for weight box to accommodate towing draper platform.	2,003.00
		BALLASTING RECOMMENDATIONS	
		For information on ballasting recommendations, please visit the Ag Sales Manual.	
		ATTACHMENTS FOR FIELD CONVERSION	
	BE32744	Hydraulics 400D Series Double Draper Drive Kit for W150/W155	2,899.60
	BE32403	Miscellaneous Auxiliary vertical knife plumbing kit Includes quick attach couplers for quickly attaching and removing the vertical knives. Allows attachment of vertical knife to multiple platforms.	997.70

430D - 9.14 m (30 Ft.) Draper Cutting Platform - Dual Knife Drive 6 Bat Plastic Finger Split Reel Hydraulic Deck Shift Continued

Code	Attachment Identifier	Description	List Price Suggested USD (\$)
	BE32408	ATTACHMENTS FOR FIELD CONVERSIONContinued Cutterbar full width poly skid shoes and hardware kit - 430D Recommended for on ground cutting. Complete replacement kit for shoes included in base equipment with package 0816 only.	1,588.40
	BE32388	Double draper drive kit (for heavy forage side delivery applications) For heavy forage side delivery applications using deck shift. When used with the Top Crop Conveying Auger (TCCA), an additional hydraulic kit (BE32419) is required. Not compatible with draper extension kit. Not compatible with 425D platform.	1,988.21
	BE32387	Draper extension kit Recommended for lighter crops to make a more dense windrow. Allows easier harvesting of crop. Kit narrows swath opening by 500mm (20 In.). Not compatible with double draper drive.	353.33
	BE32379	End swath deflector rods (for left-hand end) Recommended when using deck shift to reduce windrow laying on the uncut crop.	448.80
	BE32380	End swath deflector rods (for right-hand end) Recommended when using deck shift to reduce windrow laying on the uncut crop.	448.80
	BE32426	Gauge wheels Compatible with 430D, 435D, and 440D models ONLY. With 7.62 m (25 Ft.) and narrower draper platforms, gauge wheels are not compatible or needed. The platform is supported by the traction unit for off ground cutting and by the gauge shoes for on ground cutting.	4,237.20
	BE32430	Gauge wheels and integrated slow speed road transport System Compatible with 430D, 435D, and 440D models ONLY. Do not exceed 40 km/h (25 mph). Gauge Wheels / Integrated Slow-speed Transport Package may be towed behind a Windrower when using a weight box. Transport must not exceed 40 km/h (25 mph) when being towed. Towing vehicle (W150 Windrower or tractor only) must have 7 pin electrical outlet for warning lights and is limited to 40 Km/h (25 mph).	9,683.30
	BE32386	Hay conditioner with center feed section The Hay Conditioner mounts to 9.14 m (30 Ft.) and smaller Double Knife Draper Platforms ONLY. The hay conditioner is compatible with W150 Windrower ONLY. It is recommended to also order reverser kit with the hay conditioner.	22,070.40
	BE32510	Hose kit, 400D Draper Platform Case Drain Kit This case drain kit is required when installing an Upper Cross auger on a platform that is not equipped with the double draper drive kit.	115.44
	BE32419	Hydraulic drive kit - Double draper and top crop converging auger Hydraulic kit is required to install both Top Crop Conveying Auger (TCCA) & Double Draper Drive (DDD) on a W110 or W150 Windrower. Not required when installing TCCA only or DDD only.	869.69
	BE32400	Inboard gauge shoes with poly (set of 2) Recommended for on ground cutting. Allows closer cutting and helps keep cutterbar out of the ground. Set of 2 shoes with poly per bundle. Can order two sets for 435D and 440D, order single set for 415D, 425D, 430D.	811.80
	BE32392	Non-clog guard kit - 430D Recommended for on ground cutting and tough cutting conditions. Kit is for replacement of entire set of non clog guards.	5,291.00

430D - 9.14 m (30 Ft.) Draper Cutting Platform - Dual Knife Drive 6 Bat Plastic Finger Split Reel Hydraulic Deck Shift

$\overline{}$							
	\sim	n	١t١	n	ч	ıe	а

Code	Attachment Identifier	Description	List Price Suggested USD (\$)
	BE32361	ATTACHMENTS FOR FIELD CONVERSIONContinued Reverser - W150 only Recommended with hay conditioner on draper platforms. Compatible with W150 or W155 ONLY. Not compatible with W110. Reverses Knife, and optional conditioner on 400D Draper Platforms, (does not reverse reel or draper belt) Reverses Knife, Auger, Reel, and Conditioner on 100A Auger Platforms.	1,499.30
	BE32404	Steel end finger kit for reel Suggested for tough, down, tangled, or lodged crop conditions. Includes 3 fingers for one end of the reel. One set is needed for each end of the reel.	426.80
	BE32381	Swath forming rods (center delivery) Recommended to make a narrower windrow. Typical for grass seed harvest.	1,270.50
	BE32415	Top crop conveying auger - 9.144 m (30 ft.) When used with the Double Draper Drive, additional Hydraulic Kit (BE32388) is required. The Top Crop Conveying Auger is not recommended for most crops and conditions. When ordering without double draper drive, case drain kit BE32510 is required. Top Crop Conveying Auger recommended for Windrower use in the following crops/conditions: - Tall bulky over-ripe Canola - Any tall heavy forage crop such as sudan or cane crop types where material flow through the opening is constricted.	5,243.16
	BE32401	Vertical knife mounts - Left-hand Designed for SABRE or ZIEGLER vertical knife. Includes template, hardware and some plumbing.	1,588.40
	BE32402	Vertical knife mounts - Right-hand Designed for SABRE or ZIEGLER vertical knife. RH includes flow control, template, hardware and some plumbing.	1,588.40
	BE32367	Weight box (less weight) for transport less platform (outside of U.S. and Canada only) Weight Box required to allow transport without platform attached. Weight Box includes hitch for towing slow speed transport behind W150 Windrowers. Requires ordering wiring harness and hitch pin kit (option code 9095 or bundle BE32429) for weight box to accommodate towing draper platform. Requires adding concrete for ballast during set up.	1,378.25
	BE32366	Weight box (with weight) for transport less platform (U.S. and Canada only) Weight Box required to allow transport without platform attached. Weight Box includes hitch for towing slow speed transport behind W150 Windrowers. Requires ordering wiring harness and hitch pin kit (option code 9095 or bundle BE32429) for weight box to accommodate towing draper platform.	1,496.81
	BE32429	Wiring harness and hitch pin kit Includes wiring harness for weight box to attach lighting for platform when operating on public roadways.	152.88

001111712111111111111111111111111111111						
430D - 9.14 m (30 Ft.) Draper Cutting Platform - Dual Knife Drive 6 Bat Plastic Finger Split Reel Hydraulic Deck Shift Continued						
THIS PAGE INTENTIONALLY LEFT BLANK						

435D - 10.66 m (35 Ft.) Draper Cutting Platform - Single Knife Drive 5 Bat Plastic Finger Reel Manual Deck Shift

Equipment for Base Machine

CUTTERBAR:

Double or Single Cut Knife System with Screw Adjustable Knife Hold-downs

GUARDS: Pointed profile/double heat treated long point forged steel guards

HEIGHT CONTROL AND FEEDING:
Rigid Cutterbar with Spring Float
41.6 In. Wide (Front to Rear Dimension) Draper
Belts with Speed Sensor and Variable Speed
Adjustable Center Opening Width
2 adjustable outboard gauge shoes
0 to 4 adjustable inboard gauge shoes depending on
package configuration

REEL

Large 65 In. effective diameter Cam reel with 4 Position Adjustable Cam Release Header Index Automatic Reel and/or Draper Belt Speed Control Hydraulic Reel Position (Fore/Aft and Height)

DRIVES:

Enclosed oil bath knife drive gearcase(s) with
Kevlar Knife Drive Belt(s)

Timed Knife Drives on Dual Knife Machines
Variable Speed Hydraulic Reel Drive Motor
Variable Speed Hydraulic Draper Belt Drive Motors
with Ribbed Drive Rollers
Variable Speed Hydraulic Knife Drive Motor
Single-Point Right Hand Hydraulic connection and
Error Proof Left Hand Hydraulic Line Connections

MISCELLANEOUS:

Road Transport Warning Lights Vertical Crop Divider Rods Operator's Manual Holder under Left End Shield

The Above Specifications are Indicative of the Base Feature Machine only and may Differ if Alternative Options/Attachments are Ordered.

Pricing and Specifications are Recommended only and are Subject to Change without Notice.

Code	Attachment Identifier	Description	List Price Suggested USD (\$)
		Select One Code From Each Required Category	
		BASE MACHINE	
		Compatible with W110, W150, or W155 Windrowers ONLY. Not compatible with 4890, 4895, 4990, 4995, A400, R450, D450, W235, or W260 models.	
4310E		435D - 10.66 m (35 Ft.) Draper Cutting Platform - Single Knife Drive 5 Bat Plastic Finger Reel Manual Deck Shift Compatible with W110, W150, or W155 Windrowers only.	71,153.00
		DESTINATION	
0202		North America United States	In Base Price
0184		Canada	No Added Cost
		OPERATOR'S MANUAL AND DECALS	
0409		English (U.S. / Canada / Australia / New Zealand ONLY)	In Base Price
0443		English/Spanish (U.S. ONLY)	No Added Cost
0413		French (Canada ONLY)	No Added Cost

435D - 10.66 m (35 Ft.) Draper Cutting Platform - Single Knife Drive 5 Bat Plastic Finger Reel Manual Deck Shift

Code	Attachment Identifier	Description	List Price Suggested USD (\$)
		PACKAGE CONFIGURATIONS	
0820		Single Knife Drive 5 Bat Plastic Finger Reel Package - 35 Ft. Pointed Profile / Double Heat Treated Forged Steel Guards; Course Sections 9 Teeth per Inch; Single Span 5 Bat Reel; Plastic Finger; Manual Deck Shift, Triple Delivery; 2 Outboard Gauge Shoes	In Base Price
		CUTTERBAR	
9083		Spare Knife, One-Piece with Knife Head Coarse Cut - 35 Ft. Compatible with Single Knife platform package 0820 only.	1,365.00
		DRIVES	
9070		Hydraulic Drive Kit - Double Draper & Top Crop Converging Auger Hydraulic kit is required to install both Top Crop Conveying Auger & Double Draper Drive on a W110, W150, or W155 Windrower. Not required when installing Top Crop Conveying Auger only or Double Draper Drive only.	1,167.00
9042		Vertical Knife Mounts - LH Designed for SABRE or ZIEGLER vertical knife. Includes template, hardware and some plumbing.	1,464.00
9043		Vertical Knife Mounts - RH Designed for SABRE or ZIEGLER vertical knife. RH includes flow control, template, hardware and some plumbing.	1,464.00
9024		Hydraulic Deck Shift Conversion Kit Adds deck shift capability to these models: 425D Single Knife, 430D Single Knife, 435D Single Knife, 435D Double Knife Single Reel and 440D. In base equipment on all other models.	3,777.00
9175		Double Draper Drive Kit For heavy forage and delivery applications	2,665.00
		FEEDING	
9028		Draper Extension Kit Recommended for lighter crops to make a more dense windrow. Allows easier harvesting of crop. Kit narrows swath opening by 20" (500mm). Not compatible with double draper drive.	472.00
9045		Steel End Finger Kit for Reel Suggested for tough, down, tangled, or lodged crop conditions. Includes 3 fingers for one end of the reel. One set is needed for each end of the reel.	384.00
9023		Swath Forming Rods (Center Delivery) Recommended to make a narrower windrow. Typical for grass seed harvest. Standard equipment on 415D with 9 bat reel only.	1,167.00
9021		End Swath Deflector Rods (For LH End) Recommended when using deck shift to reduce windrow laying on the uncut crop.	412.00
9022		End Swath Deflector Rods (For RH End) Recommended when using deck shift to reduce windrow laying on the uncut crop.	412.00

435D - 10.66 m (35 Ft.) Draper Cutting Platform - Single Knife Drive 5 Bat Plastic Finger Reel Manual Deck Shift

Code	Attachment Identifier	Description	List Price Suggested USD (\$)
9074		FEEDINGContinued Top Crop Conveying Auger - 35 Ft. When used with the Double Draper Drive, an additional Hydraulic Kit (BE32388) is required. The Top Crop Conveying Auger is not recommended for most crops and conditions. When ordering without double draper drive, case drain kit BE32510 is required. Top Crop Conveying Auger recommended for Windrower use in the following crops/conditions: - Tall bulky over-ripe Canola - Any tall heavy forage crop such as sudan or cane crop types where material flow through the opening is constricted.	7,335.00
		FRAME	
9095		Wiring Harness and Hitch Pin Kit Includes wiring harness for weight box to attach lighting for platform when operating on public roadways.	204.00
9085		Gauge Wheels Compatible with 430D / 1430D, 435D / 1435D, and 440D / 1440D models ONLY. With 25 Ft. and narrower draper platforms, gauge wheels are not compatible or needed. The platform is supported by the traction unit for off ground cutting and by the gauge shoes for on ground cutting.	3,909.00
9096		Gauge Wheels and Integrated Slow Speed Road Transport System Compatible with 430D / 1430D, 435D / 1435D, and 440D / 1440D models ONLY. Do not exceed 25 MPH (40 KPH). Gauge Wheels / Integrated Slow-speed Transport Package may be towed behind a Windrower when using a weight box. Transport must not exceed 25 mph (40 kph) when being towed. Towing vehicle (W150 / W155 / W170 Windrower or tractor only) must have 7 pin electrical outlet for warning lights and is limited to 25 mph.	8,832.00
9054		Cutterbar Full Width Poly Skid Shoes and Hardware Kit - 435D Recommended for on ground cutting. Complete replacement kit for shoes originally included in base equipment with packages 0821 and 0822.	1,684.00
9008		Weight Box (With Weight) For Transport Less Platform (U.S., Canada, and Mexico Only) Weight Box required to allow transport without platform attached. Weight Box includes hitch for towing slow speed transport behind W150 / W155 / W170 Windrowers. Requires ordering wiring harness and hitch pin kit (option code 9095 or bundle BE32429) for weight box to accommodate towing draper platform.	2,003.00
		BALLASTING RECOMMENDATIONS	
		For information on ballasting recommendations, please visit the Ag Sales Manual.	
		ATTACHMENTS FOR FIELD CONVERSION	
	BE32750	Auger Upper Cross Auger - 435D / 1435D	7,986.00
	BE32744	Hydraulics 400D Series Double Draper Drive Kit for W150/W155	2,899.60

435D - 10.66 m (35 Ft.) Draper Cutting Platform - Single Knife Drive 5 Bat Plastic Finger Reel Manual Deck Shift

Code	Attachment Identifier	Description	List Price Suggested USD (\$)
		ATTACHMENTS FOR FIELD CONVERSIONContinued	
	BE32403	Miscellaneous Auxiliary vertical knife plumbing kit Includes quick attach couplers for quickly attaching and removing the vertical knives. Allows attachment of vertical knife to multiple platforms.	997.70
	BE32409	Cutterbar full width poly skid shoes and hardware kit - 435D Recommended for on ground cutting. Complete replacement kit for shoes. Included in base equipment with packages 0821 and 0822.	1,837.00
	BE32388	Double draper drive kit (for heavy forage side delivery applications) For heavy forage side delivery applications using deck shift. When used with the Top Crop Conveying Auger (TCCA), an additional hydraulic kit (BE32419) is required. Not compatible with draper extension kit. Not compatible with 425D platform.	1,988.21
	BE32387	Draper extension kit Recommended for lighter crops to make a more dense windrow. Allows easier harvesting of crop. Kit narrows swath opening by 500mm (20 In.). Not compatible with double draper drive.	353.33
	BE32379	End swath deflector rods (for left-hand end) Recommended when using deck shift to reduce windrow laying on the uncut crop.	448.80
	BE32380	End swath deflector rods (for right-hand end) Recommended when using deck shift to reduce windrow laying on the uncut crop.	448.80
	BE32426	Gauge wheels Compatible with 430D, 435D, and 440D models ONLY. With 7.62 m (25 Ft.) and narrower draper platforms, gauge wheels are not compatible or needed. The platform is supported by the traction unit for off ground cutting and by the gauge shoes for on ground cutting.	4,237.20
	BE32430	Gauge wheels and integrated slow speed road transport System Compatible with 430D, 435D, and 440D models ONLY. Do not exceed 40 km/h (25 mph).	9,683.30
		Gauge Wheels / Integrated Slow-speed Transport Package may be towed behind a Windrower when using a weight box. Transport must not exceed 40 km/h (25 mph) when being towed. Towing vehicle (W150 Windrower or tractor only) must have 7 pin electrical outlet for warning lights and is limited to 40 Km/h (25 mph).	
	BE32510	Hose kit, 400D Draper Platform Case Drain Kit This case drain kit is required when installing an Upper Cross auger on a platform that is not equipped with the double draper drive kit.	115.44
	BE32385	Hydraulic deck shift conversion kit Adds deck shift capability to these models: 425D Single Knife, 430D Single Knife, 435D Double Knife, 435D Double Knife Single Reel and 440D. In base equipment on all other models.	2,816.57
	BE32419	Hydraulic drive kit - Double draper and top crop converging auger Hydraulic kit is required to install both Top Crop Conveying Auger (TCCA) & Double Draper Drive (DDD) on a W110 or W150 Windrower. Not required when installing TCCA only or DDD only.	869.69
	BE32400	Inboard gauge shoes with poly (set of 2) Recommended for on ground cutting. Allows closer cutting and helps keep cutterbar out of the ground. Set of 2 shoes with poly per bundle. Can order two sets for 435D and 440D, order single set for 415D, 425D, 430D.	811.80

435D - 10.66 m (35 Ft.) Draper Cutting Platform - Single Knife Drive 5 Bat Plastic Finger Reel Manual Deck Shift

Code	Attachment Identifier	Description	List Price Suggested USD (\$)
	BE32361	ATTACHMENTS FOR FIELD CONVERSIONContinued Reverser - W150 only Recommended with hay conditioner on draper platforms. Compatible with W150 or W155 ONLY. Not compatible with W110. Reverses Knife, and optional conditioner on 400D Draper Platforms, (does not reverse reel or draper belt) Reverses Knife, Auger, Reel, and Conditioner on 100A Auger Platforms.	1,499.30
	BE32424	Spare knife, one-piece with knife head coarse cut - 10.668 m (35 ft) Compatible with Single Knife platform package 0820 only.	1,490.50
	BE32404	Steel end finger kit for reel Suggested for tough, down, tangled, or lodged crop conditions. Includes 3 fingers for one end of the reel. One set is needed for each end of the reel.	426.80
	BE32381	Swath forming rods (center delivery) Recommended to make a narrower windrow. Typical for grass seed harvest.	1,270.50
	BE32416	Top crop conveying auger - 10.668 m (35 ft.) When used with the Double Draper Drive, additional Hydraulic Kit (BE32388) is required. The Top Crop Conveying Auger is not recommended for most crops and conditions. When ordering without double draper drive, case drain kit BE32510 is required. Top Crop Conveying Auger recommended for Windrower use in the following crops/conditions: - Tall bulky over-ripe Canola - Any tall heavy forage crop such as sudan or cane crop types where material flow through the opening is constricted.	5,481.05
	BE32401	Vertical knife mounts - Left-hand Designed for SABRE or ZIEGLER vertical knife. Includes template, hardware and some plumbing.	1,588.40
	BE32402	Vertical knife mounts - Right-hand Designed for SABRE or ZIEGLER vertical knife. RH includes flow control, template, hardware and some plumbing.	1,588.40
	BE32367	Weight box (less weight) for transport less platform (outside of U.S. and Canada only) Weight Box required to allow transport without platform attached. Weight Box includes hitch for towing slow speed transport behind W150 Windrowers. Requires ordering wiring harness and hitch pin kit (option code 9095 or bundle BE32429) for weight box to accommodate towing draper platform. Requires adding concrete for ballast during set up.	1,378.25
	BE32366	Weight box (with weight) for transport less platform (U.S. and Canada only) Weight Box required to allow transport without platform attached. Weight Box includes hitch for towing slow speed transport behind W150 Windrowers. Requires ordering wiring harness and hitch pin kit (option code 9095 or bundle BE32429) for weight box to accommodate towing draper platform.	1,496.81
	BE32429	Wiring harness and hitch pin kit Includes wiring harness for weight box to attach lighting for platform when operating on public roadways.	152.88

OOT IN BEETIE TITAL EQUIT MENT
435D - 10.66 m (35 Ft.) Draper Cutting Platform - Single Knife Drive 5 Bat Plastic Finger Reel Manual Deck Shift Continued
THIS PAGE INTENTIONALLY LEFT BLANK

435D - 10.66 m (35 Ft.) Draper Cutting Platform - Dual Knife Drive 5 Bat Plastic Finger Reel Manual Deck Shift

Equipment for Base Machine

CUTTERBAR:

Double or Single Cut Knife System with Screw Adjustable Knife Hold-downs Full Width Poly Skid Shoes

DUARITE

Pointed profile/double heat treated long point forged steel guards

HEIGHT CONTROL AND FEEDING:
Rigid Cutterbar with Spring Float
41.6 In. Wide (Front to Rear Dimension) Draper
Belts with Speed Sensor and Variable Speed
Adjustable Center Opening Width
2 adjustable outboard gauge shoes
0 to 4 adjustable inboard gauge shoes depending on
package configuration

: TEES

Large 65 In. effective diameter Cam reel with 4 Position Adjustable Cam Release Header Index Automatic Reel and/or Draper Belt Speed Control Hydraulic Reel Position (Fore/Aft and Height)

DRIVES:

Enclosed oil bath knife drive gearcase(s) with

Kevlar Knife Drive Belt(s)
Timed Knife Drives on Dual Knife Machines
Variable Speed Hydraulic Reel Drive Motor
Variable Speed Hydraulic Draper Belt Drive Motors
with Ribbed Drive Rollers
Variable Speed Hydraulic Knife Drive Motor
Single-Point Right Hand Hydraulic connection and
Error Proof Left Hand Hydraulic Line Connections

MISCELLANEOUS:

Road Transport Warning Lights
Vertical Crop Divider Rods
Operator's Manual Holder under Left

Operator's Manual Holder under Left End Shield

The Above Specifications are Indicative of the Base Feature Machine only and may Differ if Alternative Options/Attachments are Ordered.

Pricing and Specifications are Recommended only and are Subject to Change without Notice.

Code	Attachment Identifier	Description	List Price Suggested USD (\$)
		Select One Code From Each Required Category	
		BASE MACHINE	
		Compatible with W110, W150, or W155 Windrowers ONLY. Not compatible with 4890, 4895, 4990, 4995, A400, R450, D450, W235, or W260 models.	
4314E		435D - 10.66 m (35 Ft.) Draper Cutting Platform - Dual Knife Drive 5 Bat Plastic Finger Reel Manual Deck Shift Compatible with W110, W150, or W155 Windrowers only.	81,650.00
		DESTINATION	
0202		North America United States	In Base Price
0184		Canada	No Added Cost
		OPERATOR'S MANUAL AND DECALS	
0409		English (U.S. / Canada / Australia / New Zealand ONLY)	In Base Price
0443		English/Spanish (U.S. ONLY)	No Added Cost
0413		French (Canada ONLY)	No Added Cost

435D - 10.66 m (35 Ft.) Draper Cutting Platform - Dual Knife Drive 5 Bat Plastic Finger Reel Manual Deck Shift

Code	Attachment Identifier	Description	List Price Suggested USD (\$)
		PACKAGE CONFIGURATIONS	
0821		Dual Knife Drive 5 Bat Plastic Finger Reel Package - 35 Ft. Pointed Profile / Double Heat Treated Forged Steel Guards; Fine Sections 14 Teeth per Inch; Single Span 5 Bat Reel; Plastic Finger; Manual Deck Shift, Triple Delivery; 4 Inboard Gauge Shoes; 2 Outboard Gauge Shoes; Cutterbar Full Width Poly Skid Shoes	In Base Price
		CUTTERBAR	
9034		Non Clog Guard Kit - 435D Recommended for on ground cutting and tough cutting conditions. Kit is for replacement of entire set of non clog guards.	5,737.00
		DRIVES	
9070		Hydraulic Drive Kit - Double Draper & Top Crop Converging Auger Hydraulic kit is required to install both Top Crop Conveying Auger & Double Draper Drive on a W110, W150, or W155 Windrower. Not required when installing Top Crop Conveying Auger only or Double Draper Drive only.	1,167.00
9042		Vertical Knife Mounts - LH Designed for SABRE or ZIEGLER vertical knife. Includes template, hardware and some plumbing.	1,464.00
9043		Vertical Knife Mounts - RH Designed for SABRE or ZIEGLER vertical knife. RH includes flow control, template, hardware and some plumbing.	1,464.00
9024		Hydraulic Deck Shift Conversion Kit Adds deck shift capability to these models: 425D Single Knife, 430D Single Knife, 435D Single Knife, 435D Double Knife Single Reel and 440D. In base equipment on all other models.	3,777.00
9175		Double Draper Drive Kit For heavy forage and delivery applications	2,665.00
		FEEDING	
9028		Draper Extension Kit Recommended for lighter crops to make a more dense windrow. Allows easier harvesting of crop. Kit narrows swath opening by 20" (500mm). Not compatible with double draper drive.	472.00
9045		Steel End Finger Kit for Reel Suggested for tough, down, tangled, or lodged crop conditions. Includes 3 fingers for one end of the reel. One set is needed for each end of the reel.	384.00
9023		Swath Forming Rods (Center Delivery) Recommended to make a narrower windrow. Typical for grass seed harvest. Standard equipment on 415D with 9 bat reel only.	1,167.00
9021		End Swath Deflector Rods (For LH End) Recommended when using deck shift to reduce windrow laying on the uncut crop.	412.00
9022		End Swath Deflector Rods (For RH End)	412.00

435D - 10.66 m (35 Ft.) Draper Cutting Platform - Dual Knife Drive 5 Bat Plastic Finger Reel Manual Deck Shift

Code	Attachment Identifier	Description	List Price Suggested USD (\$)
		FEEDINGContinued Recommended when using deck shift to reduce windrow laying on the uncut crop.	
9074		Top Crop Conveying Auger - 35 Ft. When used with the Double Draper Drive, an additional Hydraulic Kit (BE32388) is required. The Top Crop Conveying Auger is not recommended for most crops and conditions. When ordering without double draper drive, case drain kit BE32510 is required. Top Crop Conveying Auger recommended for Windrower use in the following crops/conditions: - Tall bulky over-ripe Canola - Any tall heavy forage crop such as sudan or cane crop types where material flow through the opening is constricted.	7,335.00
		FRAME	
9095		Wiring Harness and Hitch Pin Kit Includes wiring harness for weight box to attach lighting for platform when operating on public roadways.	204.00
9085		Gauge Wheels Compatible with 430D / 1430D, 435D / 1435D, and 440D / 1440D models ONLY. With 25 Ft. and narrower draper platforms, gauge wheels are not compatible or needed. The platform is supported by the traction unit for off ground cutting and by the gauge shoes for on ground cutting.	3,909.00
9096		Gauge Wheels and Integrated Slow Speed Road Transport System Compatible with 430D / 1430D, 435D / 1435D, and 440D / 1440D models ONLY. Do not exceed 25 MPH (40 KPH).	8,832.00
		Gauge Wheels / Integrated Slow-speed Transport Package may be towed behind a Windrower when using a weight box. Transport must not exceed 25 mph (40 kph) when being towed. Towing vehicle (W150 / W155 / W170 Windrower or tractor only) must have 7 pin electrical outlet for warning lights and is limited to 25 mph.	
9008		Weight Box (With Weight) For Transport Less Platform (U.S., Canada, and Mexico Only) Weight Box required to allow transport without platform attached. Weight Box includes hitch for towing slow speed transport behind W150 / W155 / W170 Windrowers. Requires ordering wiring harness and hitch pin kit (option code 9095 or bundle BE32429) for weight box to accommodate towing draper platform.	2,003.00
		BALLASTING RECOMMENDATIONS	
		For information on ballasting recommendations, please visit the Ag Sales Manual.	
		ATTACHMENTS FOR FIELD CONVERSION	
	BE32750	Auger Upper Cross Auger - 435D / 1435D	7,986.00
	BE32744	Hydraulics 400D Series Double Draper Drive Kit for W150/W155	2,899.60

435D - 10.66 m (35 Ft.) Draper Cutting Platform - Dual Knife Drive 5 Bat Plastic Finger Reel Manual Deck Shift

Code	Attachment Identifier	Description	List Price Suggested USD (\$)
		ATTACHMENTS FOR FIELD CONVERSIONContinued	
	BE32403	Miscellaneous Auxiliary vertical knife plumbing kit Includes quick attach couplers for quickly attaching and removing the vertical knives. Allows attachment of vertical knife to multiple platforms.	997.70
	BE32388	Double draper drive kit (for heavy forage side delivery applications) For heavy forage side delivery applications using deck shift. When used with the Top Crop Conveying Auger (TCCA), an additional hydraulic kit (BE32419) is required. Not compatible with draper extension kit. Not compatible with 425D platform.	1,988.21
	BE32387	Draper extension kit Recommended for lighter crops to make a more dense windrow. Allows easier harvesting of crop. Kit narrows swath opening by 500mm (20 In.). Not compatible with double draper drive.	353.33
	BE32379	End swath deflector rods (for left-hand end) Recommended when using deck shift to reduce windrow laying on the uncut crop.	448.80
	BE32380	End swath deflector rods (for right-hand end) Recommended when using deck shift to reduce windrow laying on the uncut crop.	448.80
	BE32426	Gauge wheels Compatible with 430D, 435D, and 440D models ONLY. With 7.62 m (25 Ft.) and narrower draper platforms, gauge wheels are not compatible or needed. The platform is supported by the traction unit for off ground cutting and by the gauge shoes for on ground cutting.	4,237.20
	BE32430	Gauge wheels and integrated slow speed road transport System Compatible with 430D, 435D, and 440D models ONLY. Do not exceed 40 km/h (25 mph).	9,683.30
		Gauge Wheels / Integrated Slow-speed Transport Package may be towed behind a Windrower when using a weight box. Transport must not exceed 40 km/h (25 mph) when being towed. Towing vehicle (W150 Windrower or tractor only) must have 7 pin electrical outlet for warning lights and is limited to 40 Km/h (25 mph).	
	BE32510	Hose kit, 400D Draper Platform Case Drain Kit This case drain kit is required when installing an Upper Cross auger on a platform that is not equipped with the double draper drive kit.	115.44
	BE32385	Hydraulic deck shift conversion kit Adds deck shift capability to these models: 425D Single Knife, 430D Single Knife, 435D Single Knife, 435D Double Knife, 435D Double Knife Single Reel and 440D. In base equipment on all other models.	2,816.57
	BE32419	Hydraulic drive kit - Double draper and top crop converging auger Hydraulic kit is required to install both Top Crop Conveying Auger (TCCA) & Double Draper Drive (DDD) on a W110 or W150 Windrower. Not required when installing TCCA only or DDD only.	869.69
	BE32400	Inboard gauge shoes with poly (set of 2) Recommended for on ground cutting. Allows closer cutting and helps keep cutterbar out of the ground. Set of 2 shoes with poly per bundle. Can order two sets for 435D and 440D, order single set for 415D, 425D, 430D.	811.80
	BE32393	Non-clog guard kit - 435D Recommended for on ground cutting and tough cutting conditions. Kit is for replacement of entire set of non clog guards.	6,222.70

435D - 10.66 m (35 Ft.) Draper Cutting Platform - Dual Knife Drive 5 Bat Plastic Finger Reel Manual Deck Shift

Code	Attachment Identifier	Description	List Price Suggested USD (\$)
	BE32361	ATTACHMENTS FOR FIELD CONVERSIONContinued Reverser - W150 only Recommended with hay conditioner on draper platforms. Compatible with W150 or W155 ONLY. Not compatible with W110. Reverses Knife, and optional conditioner on 400D Draper Platforms, (does not reverse reel or draper belt) Reverses Knife, Auger, Reel, and Conditioner on 100A Auger Platforms.	1,499.30
	BE32404	Steel end finger kit for reel Suggested for tough, down, tangled, or lodged crop conditions. Includes 3 fingers for one end of the reel. One set is needed for each end of the reel.	426.80
	BE32381	Swath forming rods (center delivery) Recommended to make a narrower windrow. Typical for grass seed harvest.	1,270.50
	BE32511	Tine tube reinforcement kit for 5-bat reel - 435D Reinforcement tine tubes for improved reel life in heavy crop cutting conditions. Only compatible with Model Year 2013 435D 5 bat reel platforms.	287.04
	BE32416	Top crop conveying auger - 10.668 m (35 ft.) When used with the Double Draper Drive, additional Hydraulic Kit (BE32388) is required. The Top Crop Conveying Auger is not recommended for most crops and conditions. When ordering without double draper drive, case drain kit BE32510 is required. Top Crop Conveying Auger recommended for Windrower use in the following crops/conditions: - Tall bulky over-ripe Canola - Any tall heavy forage crop such as sudan or cane crop types where material flow through the opening is constricted.	5,481.05
	BE32401	Vertical knife mounts - Left-hand Designed for SABRE or ZIEGLER vertical knife. Includes template, hardware and some plumbing.	1,588.40
	BE32402	Vertical knife mounts - Right-hand Designed for SABRE or ZIEGLER vertical knife. RH includes flow control, template, hardware and some plumbing.	1,588.40
	BE32367	Weight box (less weight) for transport less platform (outside of U.S. and Canada only) Weight Box required to allow transport without platform attached. Weight Box includes hitch for towing slow speed transport behind W150 Windrowers. Requires ordering wiring harness and hitch pin kit (option code 9095 or bundle BE32429) for weight box to accommodate towing draper platform. Requires adding concrete for ballast during set up.	1,378.25
	BE32366	Weight box (with weight) for transport less platform (U.S. and Canada only) Weight Box required to allow transport without platform attached. Weight Box includes hitch for towing slow speed transport behind W150 Windrowers. Requires ordering wiring harness and hitch pin kit (option code 9095 or bundle BE32429) for weight box to accommodate towing draper platform.	1,496.81
	BE32429	Wiring harness and hitch pin kit Includes wiring harness for weight box to attach lighting for platform when operating on public roadways.	152.88

435D - 10.66 m (35 Ft.) Draper Cutting Platform - Dual Knife Drive 5 Bat Plastic Finger Reel Manual Deck Shift Continued THIS PAGE INTENTIONALLY LEFT BLANK

435D - 10.66 m (35 Ft.) Draper Cutting Platform - Dual Knife Drive 6 Bat Plastic Finger Reel Hydraulic Deck Shift

Equipment for Base Machine

CUTTERBAR:

Double or Single Cut Knife System with Screw Adjustable Knife Hold-downs Full Width Poly Skid Shoes

TITARDS

Pointed profile/double heat treated long point forged steel guards

HEIGHT CONTROL AND FEEDING:
Rigid Cutterbar with Spring Float
41.6 In. Wide (Front to Rear Dimension) Draper
Belts with Speed Sensor and Variable Speed
Adjustable Center Opening Width
2 adjustable outboard gauge shoes
0 to 4 adjustable inboard gauge shoes depending on
package configuration

: TEES

Large 65 In. effective diameter Cam reel with 4 Position Adjustable Cam Release Header Index Automatic Reel and/or Draper Belt Speed Control Hydraulic Reel Position (Fore/Aft and Height)

DRIVES:

Enclosed oil bath knife drive gearcase(s) with

Kevlar Knife Drive Belt(s)
Timed Knife Drives on Dual Knife Machines
Variable Speed Hydraulic Reel Drive Motor
Variable Speed Hydraulic Draper Belt Drive Motors
with Ribbed Drive Rollers
Variable Speed Hydraulic Knife Drive Motor
Single-Point Right Hand Hydraulic connection and
Error Proof Left Hand Hydraulic Line Connections

MISCELLANEOUS:

Road Transport Warning Lights
Vertical Crop Divider Rods

Operator's Manual Holder under Left End Shield

The Above Specifications are Indicative of the Base Feature Machine only and may Differ if Alternative Options/Attachments are Ordered.

Pricing and Specifications are Recommended only and are Subject to Change without Notice.

Code	Attachment Identifier	Description	List Price Suggested USD (\$)
		Select One Code From Each Required Category	
		BASE MACHINE	
		Compatible with W110, W150, or W155 Windrowers ONLY. Not compatible with 4890, 4895, 4990, 4995, A400, R450, D450, W235, or W260 models.	
4318E		435D - 10.66 m (35 Ft.) Draper Cutting Platform - Dual Knife Drive 6 Bat Plastic Finger Reel Hydraulic Deck Shift Compatible with W110, W150, or W155 Windrowers only.	88,072.00
		DESTINATION	
0202		North America United States	In Base Price
0184		Canada	No Added Cost
		OPERATOR'S MANUAL AND DECALS	
0409		English (U.S. / Canada / Australia / New Zealand ONLY)	In Base Price
0443		English/Spanish (U.S. ONLY)	No Added Cost
0413		French (Canada ONLY)	No Added Cost

435D - 10.66 m (35 Ft.) Draper Cutting Platform - Dual Knife Drive 6 Bat Plastic Finger Reel Hydraulic Deck Shift Continued

Code	Attachment Identifier	Description	List Price Suggested USD (\$)
		PACKAGE CONFIGURATIONS	
0822		Dual Knife Drive 6 Bat Plastic Finger Split Reel Package - 35 Ft. Pointed Profile / Double Heat Treated Forged Steel Guards; Fine Sections 14 Teeth per Inch; Split Span 6 Bat Reel; Plastic Finger; Hydraulic Deck Shift, Triple Delivery; 4 Inboard Gauge Shoes; 2 Outboard Gauge Shoes; Cutterbar Full Width Poly Skid Shoes; Tine Tube Reinforcement Kit for Heavy Reel Loads	In Base Price
		CUTTERBAR	
9034		Non Clog Guard Kit - 435D Recommended for on ground cutting and tough cutting conditions. Kit is for replacement of entire set of non clog guards.	5,737.00
		DRIVES	
9070		Hydraulic Drive Kit - Double Draper & Top Crop Converging Auger Hydraulic kit is required to install both Top Crop Conveying Auger & Double Draper Drive on a W110, W150, or W155 Windrower. Not required when installing Top Crop Conveying Auger only or Double Draper Drive only.	1,167.00
9042		Vertical Knife Mounts - LH Designed for SABRE or ZIEGLER vertical knife. Includes template, hardware and some plumbing.	1,464.00
9043		Vertical Knife Mounts - RH Designed for SABRE or ZIEGLER vertical knife. RH includes flow control, template, hardware and some plumbing.	1,464.00
9175		Double Draper Drive Kit For heavy forage and delivery applications	2,665.00
		FEEDING	
9028		Draper Extension Kit Recommended for lighter crops to make a more dense windrow. Allows easier harvesting of crop. Kit narrows swath opening by 20" (500mm). Not compatible with double draper drive.	472.00
9045		Steel End Finger Kit for Reel Suggested for tough, down, tangled, or lodged crop conditions. Includes 3 fingers for one end of the reel. One set is needed for each end of the reel.	384.00
9023		Swath Forming Rods (Center Delivery) Recommended to make a narrower windrow. Typical for grass seed harvest. Standard equipment on 415D with 9 bat reel only.	1,167.00
9021		End Swath Deflector Rods (For LH End) Recommended when using deck shift to reduce windrow laying on the uncut crop.	412.00
9022		End Swath Deflector Rods (For RH End) Recommended when using deck shift to reduce windrow laying on the uncut crop.	412.00
9074		Top Crop Conveying Auger - 35 Ft.	7,335.00

435D - 10.66 m (35 Ft.) Draper Cutting Platform - Dual Knife Drive 6 Bat Plastic Finger Reel Hydraulic Deck Shift Continued

Code	Attachment Identifier	Description	List Price Suggested USD (\$)
		FEEDINGContinued When used with the Double Draper Drive, an additional Hydraulic Kit (BE32388) is required. The Top Crop Conveying Auger is not recommended for most crops and conditions. When ordering without double draper drive, case drain kit BE32510 is required. Top Crop Conveying Auger recommended for Windrower use in the following crops/conditions: - Tall bulky over-ripe Canola - Any tall heavy forage crop such as sudan or cane crop types where material flow through the opening is constricted.	
		FRAME	
9095		Wiring Harness and Hitch Pin Kit Includes wiring harness for weight box to attach lighting for platform when operating on public roadways.	204.00
9085		Gauge Wheels Compatible with 430D / 1430D, 435D / 1435D, and 440D / 1440D models ONLY. With 25 Ft. and narrower draper platforms, gauge wheels are not compatible or needed. The platform is supported by the traction unit for off ground cutting and by the gauge shoes for on ground cutting.	3,909.00
9096		Gauge Wheels and Integrated Slow Speed Road Transport System Compatible with 430D / 1430D, 435D / 1435D, and 440D / 1440D models ONLY. Do not exceed 25 MPH (40 KPH).	8,832.00
		Gauge Wheels / Integrated Slow-speed Transport Package may be towed behind a Windrower when using a weight box. Transport must not exceed 25 mph (40 kph) when being towed. Towing vehicle (W150 / W155 / W170 Windrower or tractor only) must have 7 pin electrical outlet for warning lights and is limited to 25 mph.	
9008		Weight Box (With Weight) For Transport Less Platform (U.S., Canada, and Mexico Only) Weight Box required to allow transport without platform attached. Weight Box includes hitch for towing slow speed transport behind W150/W155/W170 Windrowers. Requires ordering wiring harness and hitch pin kit (option code 9095 or bundle BE32429) for weight box to accommodate towing draper platform.	2,003.00
		BALLASTING RECOMMENDATIONS	
		For information on ballasting recommendations, please visit the Ag Sales Manual.	
		ATTACHMENTS FOR FIELD CONVERSION	
	BE32750	Auger Upper Cross Auger - 435D / 1435D	7,986.00
	BE32744	Hydraulics 400D Series Double Draper Drive Kit for W150/W155	2,899.60
	BE32403	Miscellaneous Auxiliary vertical knife plumbing kit Includes quick attach couplers for quickly attaching and removing the vertical knives. Allows attachment of vertical knife to multiple platforms.	997.70

435D - 10.66 m (35 Ft.) Draper Cutting Platform - Dual Knife Drive 6 Bat Plastic Finger Reel Hydraulic Deck Shift

Code	Attachment Identifier	Description	List Price Suggested USD (\$)
	BE32388	ATTACHMENTS FOR FIELD CONVERSIONContinued Double draper drive kit (for heavy forage side delivery applications) For heavy forage side delivery applications using deck shift. When used with the Top Crop Conveying Auger (TCCA), an additional hydraulic kit (BE32419) is required. Not compatible with draper extension kit. Not compatible with 425D platform.	1,988.21
	BE32387	Draper extension kit Recommended for lighter crops to make a more dense windrow. Allows easier harvesting of crop. Kit narrows swath opening by 500mm (20 In.). Not compatible with double draper drive.	353.33
	BE32379	End swath deflector rods (for left-hand end) Recommended when using deck shift to reduce windrow laying on the uncut crop.	448.80
	BE32380	End swath deflector rods (for right-hand end) Recommended when using deck shift to reduce windrow laying on the uncut crop.	448.80
	BE32426	Gauge wheels Compatible with 430D, 435D, and 440D models ONLY. With 7.62 m (25 Ft.) and narrower draper platforms, gauge wheels are not compatible or needed. The platform is supported by the traction unit for off ground cutting and by the gauge shoes for on ground cutting.	4,237.20
	BE32430	Gauge wheels and integrated slow speed road transport System Compatible with 430D, 435D, and 440D models ONLY. Do not exceed 40 km/h (25 mph). Gauge Wheels / Integrated Slow-speed Transport Package may be towed behind a Windrower when using a weight box. Transport must not exceed 40 km/h (25 mph) when being towed. Towing vehicle (W150 Windrower or tractor only) must have 7 pin electrical outlet for warning lights and is limited to 40 Km/h (25 mph).	9,683.30
	BE32510	Hose kit, 400D Draper Platform Case Drain Kit This case drain kit is required when installing an Upper Cross auger on a platform that is not equipped with the double draper drive kit.	115.44
	BE32419	Hydraulic drive kit - Double draper and top crop converging auger Hydraulic kit is required to install both Top Crop Conveying Auger (TCCA) & Double Draper Drive (DDD) on a W110 or W150 Windrower. Not required when installing TCCA only or DDD only.	869.69
	BE32400	Inboard gauge shoes with poly (set of 2) Recommended for on ground cutting. Allows closer cutting and helps keep cutterbar out of the ground. Set of 2 shoes with poly per bundle. Can order two sets for 435D and 440D, order single set for 415D, 425D, 430D.	811.80
	BE32393	Non-clog guard kit - 435D Recommended for on ground cutting and tough cutting conditions. Kit is for replacement of entire set of non clog guards.	6,222.70
	BE32361	Reverser - W150 only Recommended with hay conditioner on draper platforms. Compatible with W150 or W155 ONLY. Not compatible with W110. Reverses Knife, and optional conditioner on 400D Draper Platforms, (does not reverse reel or draper belt) Reverses Knife, Auger, Reel, and Conditioner on 100A Auger Platforms.	1,499.30
	BE32404	Steel end finger kit for reel Suggested for tough, down, tangled, or lodged crop conditions. Includes 3 fingers for one end of the reel. One set is needed for each end of the reel.	426.80
	BE32381	Swath forming rods (center delivery) Recommended to make a narrower windrow. Typical for grass seed harvest.	1,270.50

435D - 10.66 m (35 Ft.) Draper Cutting Platform - Dual Knife Drive 6 Bat Plastic Finger Reel Hydraulic Deck Shift Continued

Code	Attachment Identifier	Description	List Price Suggested USD (\$)
	BE32416	ATTACHMENTS FOR FIELD CONVERSIONContinued Top crop conveying auger - 10.668 m (35 ft.) When used with the Double Draper Drive, additional Hydraulic Kit (BE32388) is required. The Top Crop Conveying Auger is not recommended for most crops and conditions. When ordering without double draper drive, case drain kit BE32510 is required. Top Crop Conveying Auger recommended for Windrower use in the following crops/conditions: - Tall bulky over-ripe Canola - Any tall heavy forage crop such as sudan or cane crop types where material flow through the opening is constricted.	5,481.05
	BE32401	Vertical knife mounts - Left-hand Designed for SABRE or ZIEGLER vertical knife. Includes template, hardware and some plumbing.	1,588.40
	BE32402	Vertical knife mounts - Right-hand Designed for SABRE or ZIEGLER vertical knife. RH includes flow control, template, hardware and some plumbing.	1,588.40
	BE32367	Weight box (less weight) for transport less platform (outside of U.S. and Canada only) Weight Box required to allow transport without platform attached. Weight Box includes hitch for towing slow speed transport behind W150 Windrowers. Requires ordering wiring harness and hitch pin kit (option code 9095 or bundle BE32429) for weight box to accommodate towing draper platform. Requires adding concrete for ballast during set up.	1,378.25
	BE32366	Weight box (with weight) for transport less platform (U.S. and Canada only) Weight Box required to allow transport without platform attached. Weight Box includes hitch for towing slow speed transport behind W150 Windrowers. Requires ordering wiring harness and hitch pin kit (option code 9095 or bundle BE32429) for weight box to accommodate towing draper platform.	1,496.81
	BE32429	Wiring harness and hitch pin kit Includes wiring harness for weight box to attach lighting for platform when operating on public roadways.	152.88

435D - 10.66 m (35 Ft.) Draper Cutting Platform - Dual Knife Drive 6 Bat Plastic Finger Reel Hydraulic Deck Shift
Continued THIS PAGE INTENTIONALLY LEFT BLANK

440D - 40 Ft. Draper Cutting Platform - Dual Knife Drive 5 Bat Plastic Finger Reel Manual Deck Shift- US, Canada, Mexico

Equipment for Base Machine

CUTTERBAR:

Double or Single Cut Knife System with Screw Adjustable Knife Hold-downs Full Width Poly Skid Shoes

SUARIE

Pointed profile/double heat treated long point forged steel guards

HEIGHT CONTROL AND FEEDING:
Rigid Cutterbar with Spring Float
41.6 In. Wide (Front to Rear Dimension) Draper
Belts with Speed Sensor and Variable Speed
Adjustable Center Opening Width
2 adjustable outboard gauge shoes
0 to 4 adjustable inboard gauge shoes depending on
package configuration

: 1339

Large 65 In. effective diameter Cam reel with 4 Position Adjustable Cam Release Header Index Automatic Reel and/or Draper Belt Speed Control Hydraulic Reel Position (Fore/Aft and Height)

DRIVES:

Enclosed oil bath knife drive gearcase(s) with

Kevlar Knife Drive Belt(s)
Timed Knife Drives on Dual Knife Machines
Variable Speed Hydraulic Reel Drive Motor
Variable Speed Hydraulic Draper Belt Drive Motors
with Ribbed Drive Rollers
Variable Speed Hydraulic Knife Drive Motor
Single-Point Right Hand Hydraulic connection and
Error Proof Left Hand Hydraulic Line Connections

MISCELLANEOUS:

Road Transport Warning Lights Vertical Crop Divider Rods Operator's Manual Holder under Left End Shield

The Above Specifications are Indicative of the Base Feature Machine only and may Differ if Alternative Options/Attachments are Ordered.

Pricing and Specifications are Recommended only and are Subject to Change without Notice.

Code	Attachment Identifier	Description	List Price Suggested USD (\$)
		Select One Code From Each Required Category	
		BASE MACHINE	
		Compatible with W110, W150, or W155 Windrowers ONLY. Not compatible with 4890, 4895, 4990, 4995, A400, R450, D450, W235, or W260 models.	
4320E		440D - 40 Ft. Draper Cutting Platform - Dual Knife Drive 5 Bat Plastic Finger Reel Manual Deck Shift- US, Canada, Mexico Not recommended for W110 windrowers. Power level is better matched with W150 or W155.	88,533.00
		DESTINATION	
0202		North America United States	In Base Price
0184		Canada	No Added Cost
		OPERATOR'S MANUAL AND DECALS	
0409		English (U.S. / Canada / Australia / New Zealand ONLY)	In Base Price
0443		English/Spanish (U.S. ONLY)	No Added Cost
0413		French (Canada ONLY)	No Added Cost

440D - 40 Ft. Draper Cutting Platform - Dual Knife Drive 5 Bat Plastic Finger Reel Manual Deck Shift- US, Canada, Mexico Continued

Code	Attachment Identifier	Description	List Price Suggested USD (\$)
		PACKAGE CONFIGURATIONS	
0825		Dual Knife Drive 5 Bat Plastic Finger Split Reel Drive Package - 40 Ft. For US, Canada, and Mexico markets only. Pointed Profile / Double Heat Treated Forged Steel Guards; Coarse Sections 9 Teeth per Inch; Split Span 5 Bat Reel; Plastic Finger; Manual Deck Shift, Triple Delivery; 2 Outboard Gauge Shoes; Cutterbar Full Width Poly Skid Shoes; Tine Tube Reinforcement Kit for Heavy Reel Loads (North American only)	In Base Price
		CUTTERBAR	
9084		Spare Knife set with Knife Head Coarse Cut Compatible with Double Knife 40 Ft and 45 Ft. platforms only.	1,474.00
		DRIVES	
9070		Hydraulic Drive Kit - Double Draper & Top Crop Converging Auger Hydraulic kit is required to install both Top Crop Conveying Auger & Double Draper Drive on a W110, W150, or W155 Windrower. Not required when installing Top Crop Conveying Auger only or Double Draper Drive only.	1,167.00
9042		Vertical Knife Mounts - LH Designed for SABRE or ZIEGLER vertical knife. Includes template, hardware and some plumbing.	1,464.00
9043		Vertical Knife Mounts - RH Designed for SABRE or ZIEGLER vertical knife. RH includes flow control, template, hardware and some plumbing.	1,464.00
9024		Hydraulic Deck Shift Conversion Kit Adds deck shift capability to these models: 425D Single Knife, 430D Single Knife, 435D Single Knife, 435D Double Knife Single Reel and 440D. In base equipment on all other models.	3,777.00
9175		Double Draper Drive Kit For heavy forage and delivery applications	2,665.00
		FEEDING	
9028		Draper Extension Kit Recommended for lighter crops to make a more dense windrow. Allows easier harvesting of crop. Kit narrows swath opening by 20" (500mm). Not compatible with double draper drive.	472.00
9045		Steel End Finger Kit for Reel Suggested for tough, down, tangled, or lodged crop conditions. Includes 3 fingers for one end of the reel. One set is needed for each end of the reel.	384.00
9023		Swath Forming Rods (Center Delivery) Recommended to make a narrower windrow. Typical for grass seed harvest. Standard equipment on 415D with 9 bat reel only.	1,167.00
9021		End Swath Deflector Rods (For LH End) Recommended when using deck shift to reduce windrow laying on the uncut crop.	412.00
9022		End Swath Deflector Rods (For RH End)	412.00

440D - 40 Ft. Draper Cutting Platform - Dual Knife Drive 5 Bat Plastic Finger Reel Manual Deck Shift- US, Canada, Mexico Continued

Code	Attachment Identifier	Description	List Price Suggested USD (\$)
		FEEDINGContinued Recommended when using deck shift to reduce windrow laying on the uncut crop.	
9075		Top Crop Conveying Auger - 40 Ft When used with the Double Draper Drive, an additional Hydraulic Kit (BE32388) is required. The Top Crop Conveying Auger is not recommended for most crops and conditions. When ordering without double draper drive, case drain kit BE32510 is required. Top Crop Conveying Auger recommended for Windrower use in the following crops/conditions: - Tall bulky over-ripe Canola - Any tall heavy forage crop such as sudan or cane crop types where material flow through the opening is constricted.	7,699.00
		FRAME	
9095		Wiring Harness and Hitch Pin Kit Includes wiring harness for weight box to attach lighting for platform when operating on public roadways.	204.00
9085		Gauge Wheels Compatible with 430D / 1430D, 435D / 1435D, and 440D / 1440D models ONLY. With 25 Ft. and narrower draper platforms, gauge wheels are not compatible or needed. The platform is supported by the traction unit for off ground cutting and by the gauge shoes for on ground cutting.	3,909.00
9096		Gauge Wheels and Integrated Slow Speed Road Transport System Compatible with 430D / 1430D, 435D / 1435D, and 440D / 1440D models ONLY. Do not exceed 25 MPH (40 KPH).	8,832.00
		Gauge Wheels / Integrated Slow-speed Transport Package may be towed behind a Windrower when using a weight box. Transport must not exceed 25 mph (40 kph) when being towed. Towing vehicle (W150 / W155 / W170 Windrower or tractor only) must have 7 pin electrical outlet for warning lights and is limited to 25 mph.	
9008		Weight Box (With Weight) For Transport Less Platform (U.S., Canada, and Mexico Only) Weight Box required to allow transport without platform attached. Weight Box includes hitch for towing slow speed transport behind W150 / W155 / W170 Windrowers. Requires ordering wiring harness and hitch pin kit (option code 9095 or bundle BE32429) for weight box to accommodate towing draper platform.	2,003.00
		BALLASTING RECOMMENDATIONS	
		For information on ballasting recommendations, please visit the Ag Sales Manual.	
		ATTACHMENTS FOR FIELD CONVERSION	
	BE32751	Auger Upper Cross Auger - 440D / 1440D	8,369.90
	BE32744	Hydraulics 400D Series Double Draper Drive Kit for W150/W155	2,899.60

440D - 40 Ft. Draper Cutting Platform - Dual Knife Drive 5 Bat Plastic Finger Reel Manual Deck Shift- US, Canada, Mexico

$\overline{}$							
C	\sim	n	tı	n		\sim	М
.,	w		и		u	~	u

Code	Attachment Identifier	Description	List Price Suggested USD (\$)
		ATTACHMENTS FOR FIELD CONVERSION Continued	
	BE32403	Miscellaneous Auxiliary vertical knife plumbing kit Includes quick attach couplers for quickly attaching and removing the vertical knives. Allows attachment of vertical knife to multiple platforms.	997.70
	BE32411	Cutterbar Full Width Poly Skid Shoes and Hardware Kit - 440D Recommended for on ground cutting.	1,430.52
	BE32388	Double draper drive kit (for heavy forage side delivery applications) For heavy forage side delivery applications using deck shift. When used with the Top Crop Conveying Auger (TCCA), an additional hydraulic kit (BE32419) is required. Not compatible with draper extension kit. Not compatible with 425D platform.	1,988.21
	BE32387	Draper extension kit Recommended for lighter crops to make a more dense windrow. Allows easier harvesting of crop. Kit narrows swath opening by 500mm (20 In.). Not compatible with double draper drive.	353.33
	BE32379	End swath deflector rods (for left-hand end) Recommended when using deck shift to reduce windrow laying on the uncut crop.	448.80
	BE32380	End swath deflector rods (for right-hand end) Recommended when using deck shift to reduce windrow laying on the uncut crop.	448.80
	BE32426	Gauge wheels Compatible with 430D, 435D, and 440D models ONLY. With 7.62 m (25 Ft.) and narrower draper platforms, gauge wheels are not compatible or needed. The platform is supported by the traction unit for off ground cutting and by the gauge shoes for on ground cutting.	4,237.20
	BE32430	Gauge wheels and integrated slow speed road transport System Compatible with 430D, 435D, and 440D models ONLY. Do not exceed 40 km/h (25 mph).	9,683.30
		Gauge Wheels / Integrated Slow-speed Transport Package may be towed behind a Windrower when using a weight box. Transport must not exceed 40 km/h (25 mph) when being towed. Towing vehicle (W150 Windrower or tractor only) must have 7 pin electrical outlet for warning lights and is limited to 40 Km/h (25 mph).	
	BE32510	Hose kit, 400D Draper Platform Case Drain Kit This case drain kit is required when installing an Upper Cross auger on a platform that is not equipped with the double draper drive kit.	115.44
	BE32385	Hydraulic deck shift conversion kit Adds deck shift capability to these models: 425D Single Knife, 430D Single Knife, 435D Single Knife, 435D Double Knife, 435D Double Knife Single Reel and 440D. In base equipment on all other models.	2,816.57
	BE32419	Hydraulic drive kit - Double draper and top crop converging auger Hydraulic kit is required to install both Top Crop Conveying Auger (TCCA) & Double Draper Drive (DDD) on a W110 or W150 Windrower. Not required when installing TCCA only or DDD only.	869.69
	BE32400	Inboard gauge shoes with poly (set of 2) Recommended for on ground cutting. Allows closer cutting and helps keep cutterbar out of the ground. Set of 2 shoes with poly per bundle. Can order two sets for 435D and 440D, order single set for 415D, 425D, 430D.	811.80

440D - 40 Ft. Draper Cutting Platform - Dual Knife Drive 5 Bat Plastic Finger Reel Manual Deck Shift- US, Canada, Mexico Continued

Code	Attachment Identifier	Description	List Price Suggested USD (\$)
	BE32361	ATTACHMENTS FOR FIELD CONVERSIONContinued Reverser - W150 only Recommended with hay conditioner on draper platforms. Compatible with W150 or W155 ONLY. Not compatible with W110. Reverses Knife, and optional conditioner on 400D Draper Platforms, (does not reverse reel or draper belt) Reverses Knife, Auger, Reel, and Conditioner on 100A Auger Platforms.	1,499.30
	BE32425	Spare knife set with knife head coarse cut - 12.192 m (40 ft) Compatible with Double Knife 12.19 m (40 Ft.) platform only.	1,612.60
	BE32404	Steel end finger kit for reel Suggested for tough, down, tangled, or lodged crop conditions. Includes 3 fingers for one end of the reel. One set is needed for each end of the reel.	426.80
	BE32381	Swath forming rods (center delivery) Recommended to make a narrower windrow. Typical for grass seed harvest.	1,270.50
	BE32512	Tine tube reinforcement kit for 6-bat reel - 440D Reinforcement tine tubes for improved reel life in heavy crop cutting conditions. Only compatible with Model Year 2013 440D 6 bat reel platforms.	313.56
	BE32417	Top crop conveying auger - 12.192 m (40 ft.) When used with the Double Draper Drive, additional Hydraulic Kit (BE32388) is required. The Top Crop Conveying Auger is not recommended for most crops and conditions. When ordering without double draper drive, case drain kit BE32510 is required. Top Crop Conveying Auger recommended for Windrower use in the following crops/conditions: - Tall bulky over-ripe Canola - Any tall heavy forage crop such as sudan or cane crop types where material flow through the opening is constricted.	5,745.48
	BE32401	Vertical knife mounts - Left-hand Designed for SABRE or ZIEGLER vertical knife. Includes template, hardware and some plumbing.	1,588.40
	BE32402	Vertical knife mounts - Right-hand Designed for SABRE or ZIEGLER vertical knife. RH includes flow control, template, hardware and some plumbing.	1,588.40
	BE32367	Weight box (less weight) for transport less platform (outside of U.S. and Canada only) Weight Box required to allow transport without platform attached. Weight Box includes hitch for towing slow speed transport behind W150 Windrowers. Requires ordering wiring harness and hitch pin kit (option code 9095 or bundle BE32429) for weight box to accommodate towing draper platform. Requires adding concrete for ballast during set up.	1,378.25
	BE32366	Weight box (with weight) for transport less platform (U.S. and Canada only) Weight Box required to allow transport without platform attached. Weight Box includes hitch for towing slow speed transport behind W150 Windrowers. Requires ordering wiring harness and hitch pin kit (option code 9095 or bundle BE32429) for weight box to accommodate towing draper platform.	1,496.81
	BE32429	Wiring harness and hitch pin kit Includes wiring harness for weight box to attach lighting for platform when operating on public roadways.	152.88

JOHN DEEKE HAT EQUIPMENT
440D - 40 Ft. Draper Cutting Platform - Dual Knife Drive 5 Bat Plastic Finger Reel Manua Deck Shift- US, Canada, Mexico Continued
THIS PAGE INTENTIONALLY LEFT BLANK

525D - 25 Ft. Draper Cutting Platform

Equipment for Base Machine

CUTTERBAR:

The SCH Easy Cut Cutting System provides smooth, superior cutting. Spring steel guards with cutting edges on top and bottom, along with alternating and bolted heat-treated sections, eliminate the need for hold downs. The system keeps dirt and debris from accumulating under the knives for increased performance in severe cutting conditions.

HAY GUARDS:

Hay guard ensures a smooth transition from knife to draper and reduces material wrapping on the rollers.

POLYESTER DRAPERS

42" (106.7 cm) drapers are made of long-lasting, rubberized polyester with fibreglass reinforced slats and are V-guided to eliminate manual draper tracking

DRAPER DRIVE

The 3" (7.6 cm) diameter drive rollers provide traction in heavy crop conditions. Powered from the inside by a hydraulic motor, the drapers move the crop towards the centre for more uniform feeding

REEL DRIVE

The hydraulically driven reel is easily controlled using standard in-cab controls. In-cab controls allow for quick reel adjustment in changing crop conditions.

KNIFE DRIVE

The knife is driven by a 3 5/16" (8.4 cm) stroke epicyclic knife drive which operates at 1,440

strokes per minute. The knife drive is driven by a low-maintenance hydraulic drive motor. Double knife drive systems are standard equipment on 25', 30' and 36' models.

DOUBLE SWATH

Using two shifting decks, double swath gives you in-cab control for right, left and centre delivery of your windrow. Double swath is optional on 25', 30' and 36' models.

SWATH OPENING

Standard swath opening is 81" +/- 3". Double swath standard opening of 46" +/- 6". Standard swath opening may be decreased by 14" or 28" on some models.

ADJUSTABLE CASTORING GAUGE WHEEL

Vertically adjustable and cushioned with a spring for compression and rebound, castoring gauge wheels are available as standard equipment on 30' and 36' swather tables. N/A on 25'. The castoring design eliminates gouging when turning.

INTEGRAL STORAGE TRANSPORT

The self-contained transport, including hitch, jack and axle, is conveniently stored on the swather table.

		List Price
A	Attachment	Suggested
Code Id	dentifier Descri	n ŪSD (\$)

Select One Code From Each Required Category

BASE MACHINE

EX-WORKS Frontier, Saskatchewan or Port of Entry Compatible with Model Year 2016 or newer W235 and W260. Additional kits required for MY2014 or 2015 W235 Rotary's or W260. Not compatible with 2014 or 2015 W235 Draper traction unit.

525D - 25 Ft. Draper Cutting PlatformContinued

Code	Attachment Identifier	Description	List Price Suggested USD (\$)
4400E		BASE MACHINEContinued 525D - 25 Ft. Draper Cutting Platform Double Knife; Schumacher Cutting System with Steel bars (no rollers); Poly Skid; Parallel Path Hydraulics; Hydraulic Tilt; Hydraulic Fore and Aft; Storage Transport c/w Tires and Wheels; Remote Canvas Speed Control; Hay Guard; Adapter Package; Warning Light Package; Crop Divider Short Nose; Crop Divider tall; "Roto-Shear" ready; 6 Bat Reel; Remote Reel Speed Control;	61,105.00
		DESTINATION	
0202		North America United States	In Base Price
0184		Canada	No Added Cost
0409		OPERATOR'S MANUAL AND DECALS English Operators Manuals are included with all other languages selected. English (U.S. / Canada / Australia / New Zealand ONLY)	In Base Price
0400		English operator manual and decals.	
0443		English/Spanish (U.S. ONLY) English and Spanish operator manual and decals.	No Added Cost
0413		French (Canada ONLY) French operator manual and decals.	No Added Cost
		PACKAGE CONFIGURATIONS	
4530		Single Swath Package A Single swath gives operators the ability for center windrow delivery only.	In Base Price
4535		Double Swath Package B Double swath (hydraulic deck shift) uses two shifting decks to give operators in-cab control for right, left and center windrow delivery. 14 inch deck extension come standard with all double swath drapers.	5,474.00
		AUGER	
8453		Cross Auger - Single Swath Drapers Only 25 Foot draper head only. Only for drapers with code 4530 Single Swath Package. Helps convey bushy crop across the drapers.	3,193.00
8454		Cross Auger - Double Swath Drapers Only	3,281.00

525D - 25 Ft. Draper Cutting Platform

Continued

Code	Attachment Identifier	Description	List Price Suggested USD (\$)
		AUGERContinued 25 Foot draper head only. Only for drapers with code 4535 Double Swath Package. Helps convey bushy crop across the drapers when using it for center delivery. If you are using double swath and discharging to the left or right side of the platform, the cross auger can be moved up out of the way.	
		MISCELLANEOUS	
9455		14" Deck Extension Kit includes two 14 inch deck extensions. By adding one or both of the deck extensions, you can narrow the width of the swath opening allowing for a thicker windrow if desired. Note: Deck extensions come standard if you order the double swath option.	870.00
9456		End Strut Gauge Wheels Additional wheels on left and right hand ends of the draper table helping to avoid the draper digging into the ground when turning or going over uneven terrain.	3,336.00
9457		4 Wheel Transport System The 4 wheel transport system adds a set of dolly wheels at the hitch (in addition to the standard transport wheels in the middle of the table) making it a carted solution.	2,985.00

ALLIED SUPPLIER INFORMATION

The 500D comes from the factory fully compatible with 2016 and newer W235 or W260 traction units and no additional kits are required. However, see below for kits needed for 2014 or 2015 W235 or W260 Rotary traction units.

To put a 500D on a 2015 W235 or W260 Rotary traction unit, the following additional items are required:

- 1. Honey Bee Switchbox Kit*
- 2. John Deere BEX10477 Mobile Mounting Bar

To put a 500D on a 2014 W235 Rotary Traction Unit the following additional items are required:

- 1. Honey Bee Switchbox Kit*
- 2. John Deere BE32600 Independent Float Kit
- 3. John Deere BEX10477 Mobile Mounting Bar

To order the Honey Bee Switchbox Kit, HB part number 94946, for 2014 or 2015 W200's contact Honey Bee Manufacturing directly, at: Honey Bee Manufacturing LTD.

P.O. Box 120

Frontier, SK SON 0W0 Canada Telephone: (306) 296-2297 FAX: (306) 296-2165 www.honeybee.ca

THIS PAGE INTENTIONALLY LEFT BLANK

530D - 30 Ft. Draper Cutting Platform

Equipment for Base Machine

CUTTERBAR:

The SCH Easy Cut Cutting System provides smooth, superior cutting. Spring steel guards with cutting edges on top and bottom, along with alternating and bolted heat-treated sections, eliminate the need for hold downs. The system keeps dirt and debris from accumulating under the knives for increased performance in severe cutting conditions.

HAY GUARDS:

Hay guard ensures a smooth transition from knife to draper and reduces material wrapping on the rollers.

POLYESTER DRAPERS

42" (106.7 cm) drapers are made of long-lasting, rubberized polyester with fibreglass reinforced slats and are V-guided to eliminate manual draper tracking

DRAPER DRIVE

The 3" (7.6 cm) diameter drive rollers provide traction in heavy crop conditions. Powered from the inside by a hydraulic motor, the drapers move the crop towards the centre for more uniform feeding

REEL DRIVE

The hydraulically driven reel is easily controlled using standard in-cab controls. In-cab controls allow for quick reel adjustment in changing crop conditions.

KNIFE DRIVE

The knife is driven by a 3 5/16" (8.4 cm) stroke epicyclic knife drive which operates at 1,440

strokes per minute. The knife drive is driven by a low-maintenance hydraulic drive motor. Double knife drive systems are standard equipment on 25', 30' and 36' models.

DOUBLE SWATH

Using two shifting decks, double swath gives you in-cab control for right, left and centre delivery of your windrow. Double swath is optional on 25', 30' and 36' models.

SWATH OPENING

Standard swath opening is 81" +/- 3". Double swath standard opening of 46" +/- 6". Standard swath opening may be decreased by 14" or 28" on some models.

ADJUSTABLE CASTORING GAUGE WHEEL

Vertically adjustable and cushioned with a spring for compression and rebound, castoring gauge wheels are available as standard equipment on 30' and 36' swather tables. N/A on 25'. The castoring design eliminates gouging when turning.

INTEGRAL STORAGE TRANSPORT

The self-contained transport, including hitch, jack and axle, is conveniently stored on the swather table.

			List Price
	Attachment		Suggested
Code	Identifier	Description	USD (\$)

Select One Code From Each Required Category

BASE MACHINE

EX-WORKS Frontier, Saskatchewan or Port of Entry

Compatible with Model Year 2016 or newer W235 and W260. Additional kits required for MY2014 or 2015 W235 Rotary's or W260. Not compatible with 2014 or 2015 W235 Draper traction unit.

4410E 530D - 30 Ft. Draper Cutting Platform

Double Knife;

Schumacher Cutting System with Steel bars (no rollers);

Poly Skid;

Parallel Path Hydraulics;

Hydraulic Tilt;

Hydraulic Fore and Aft;

Storage Transport c/w Tires and Wheels;

Remote Canvas Speed Control;

Hay Guard;

Adapter Package; Warning Light Package;

Crop Divider Short Nose;

Crop Divider tall;

"Roto-Shear" ready;

6 Bat Reel:

Remote Reel Speed Control;

Gauge Wheels (Tires and Wheels with Transport) included on 530D and 536D only

19 November 2019 US & Canada 5-HAY & FORAGE- 1

66,721.00

530D - 30 Ft. Draper Cutting Platform Continued

Code	Attachment Identifier	Description BASE MACHINEContinued	List Price Suggested USD (\$)
		DESTINATION	
0202		North America United States	In Base Price
0184		Canada	No Added Cost
		OPERATOR'S MANUAL AND DECALS	
		English Operators Manuals are included with all other languages selected.	
0409		English (U.S. / Canada / Australia / New Zealand ONLY) English operator manual and decals.	In Base Price
0443		English/Spanish (U.S. ONLY) English and Spanish operator manual and decals.	No Added Cost
0413		French (Canada ONLY) French operator manual and decals.	No Added Cost
		PACKAGE CONFIGURATIONS	
4530		Single Swath Package A Single swath gives operators the ability for center windrow delivery only.	In Base Price
4535		Double Swath Package B Double swath (hydraulic deck shift) uses two shifting decks to give operators in-cab control for right, left and center windrow delivery. 14 inch deck extension come standard with all double swath drapers.	5,474.00
		AUGER	
8453		Cross Auger - Single Swath Drapers Only Helps convey bushy crop across the drapers. 30 Foot draper head only. Only for drapers with code 4530 Single Swath Package.	4,074.00
8454		Cross Auger - Double Swath Drapers Only 30 Foot draper head only. Only for drapers with code 4535 Double Swath Package Helps convey bushy crop across the drapers when using it for center delivery. If you are using double swath and discharging to the left or right side of the platform, the cross auger can be moved up out of the way.	4,074.00
		MISCELLANEOUS	
9455		14" Deck Extension Kit includes two 14 inch deck extensions. By adding one or both of the deck extensions, you can narrow the width of the swath opening allowing for a thicker windrow if desired. Note: Deck extensions come standard if you order the double swath option.	870.00
9456		End Strut Gauge Wheels Additional wheels on left and right hand ends of the draper table helping to avoid the draper digging into the ground when turning or going over uneven terrain.	3,336.00

530D - 30 Ft. Draper Cutting Platform

Continued

Code	Attachment Identifier	Description	List Price Suggested USD (\$)
		MISCELLANEOUSContinued	
9457		4 Wheel Transport System The 4 wheel transport system adds a set of dolly wheels at the hitch (in addition to the standard transport wheels in the middle of the table) making it a carted solution.	2,985.00

ALLIED SUPPLIER INFORMATION

The 500D comes from the factory fully compatible with 2016 and newer W235 or W260 traction units and no additional kits are required. However, see below for kits needed for 2014 or 2015 W235 or W260 Rotary traction units.

To put a 500D on a 2015 W235 or W260 Rotary traction unit, the following additional items are required:

- 1. Honey Bee Switchbox Kit*
- 2. John Deere BEX10477 Mobile Mounting Bar

To put a 500D on a 2014 W235 Rotary Traction Unit the following additional items are required:

- 1. Honey Bee Switchbox Kit*
- 2. John Deere BE32600 Independent Float Kit
- 3. John Deere BEX10477 Mobile Mounting Bar

To order the Honey Bee Switchbox Kit, HB part number 94946, for 2014 or 2015 W200's contact Honey Bee Manufacturing directly, at:

Honey Bee Manufacturing LTD.

P.O. Box 120

Frontier, SK SON 0W0 Canada Telephone: (306) 296-2297 FAX: (306) 296-2165 www.honeybee.ca

530D - 30 Ft. Draper Cutting Platform Continued THIS PAGE INTENTIONALLY LEFT BLANK

536D - 36 Ft. Draper Cutting Platform

Equipment for Base Machine

CUTTERBAR:

The SCH Easy Cut Cutting System provides smooth, superior cutting. Spring steel guards with cutting edges on top and bottom, along with alternating and bolted heat-treated sections, eliminate the need for hold downs. The system keeps dirt and debris from accumulating under the knives for increased performance in severe cutting conditions.

HAY GUARDS:

Hay guard ensures a smooth transition from knife to draper and reduces material wrapping on the rollers.

POLYESTER DRAPERS

42" (106.7 cm) drapers are made of long-lasting, rubberized polyester with fibreglass reinforced slats and are V-guided to eliminate manual draper tracking

DRAPER DRIVE

The 3" (7.6 cm) diameter drive rollers provide traction in heavy crop conditions. Powered from the inside by a hydraulic motor, the drapers move the crop towards the centre for more uniform feeding

REEL DRIVE

The hydraulically driven reel is easily controlled using standard in-cab controls. In-cab controls allow for quick reel adjustment in changing crop conditions.

KNIFE DRIVE

The knife is driven by a 3 5/16" (8.4 cm) stroke epicyclic knife drive which operates at 1,440

strokes per minute. The knife drive is driven by a low-maintenance hydraulic drive motor. Double knife drive systems are standard equipment on 25', 30' and 36' models.

DOUBLE SWATH

Using two shifting decks, double swath gives you in-cab control for right, left and centre delivery of your windrow. Double swath is optional on 25', 30' and 36' models.

SWATH OPENING

Standard swath opening is 81" +/- 3". Double swath standard opening of 46" +/- 6". Standard swath opening may be decreased by 14" or 28" on some models.

ADJUSTABLE CASTORING GAUGE WHEEL

Vertically adjustable and cushioned with a spring for compression and rebound, castoring gauge wheels are available as standard equipment on 30' and 36' swather tables. N/A on 25'. The castoring design eliminates gouging when turning.

INTEGRAL STORAGE TRANSPORT

The self-contained transport, including hitch, jack and axle, is conveniently stored on the swather table.

		List Price
Attachment dentifier	Description	Suggested USD (\$)

Select One Code From Each Required Category

BASE MACHINE

EX-WORKS Frontier, Saskatchewan or Port of Entry

Compatible with Model Year 2016 or newer W235 and W260. Additional kits required for MY2014 or 2015 W235 Rotary's or W260. Not compatible with 2014 or 2015 W235 Draper traction unit.

4420E 536D - 36 Ft. Draper Cutting Platform

Double Knife;

Schumacher Cutting System with Steel bars (no rollers);

Poly Skid;

Parallel Path Hydraulics;

Hydraulic Tilt;

Hydraulic Fore and Aft;

Storage Transport c/w Tires and Wheels;

Remote Canvas Speed Control;

Hay Guard;

Adapter Package; Warning Light Package;

Crop Divider Short Nose;

Crop Divider tall;

"Roto-Shear" ready;

6 Bat Reel:

Remote Reel Speed Control;

Gauge Wheels (Tires and Wheels with Transport) included on 530D and 536D only

19 November 2019 US & Canada 5-HAY & FORAGE- 1

75,518.00

536D - 36 Ft. Draper Cutting Platform Continued

Code	Attachment Identifier	Description BASE MACHINEContinued	List Price Suggested USD (\$)
		DESTINATION	
0202		North America United States	In Base Price
0184		Canada	No Added Cost
		OPERATOR'S MANUAL AND DECALS	
		English Operators Manuals are included with all other languages selected.	
0409		English (U.S. / Canada / Australia / New Zealand ONLY) English operator manual and decals.	In Base Price
0443		English/Spanish (U.S. ONLY) English and Spanish operator manual and decals.	No Added Cost
0413		French (Canada ONLY) French operator manual and decals.	No Added Cost
		PACKAGE CONFIGURATIONS	
4530		Single Swath Package A Single swath gives operators the ability for center windrow delivery only.	In Base Price
4535		Double Swath Package B Double swath (hydraulic deck shift) uses two shifting decks to give operators in-cab control for right, left and center windrow delivery. 14 inch deck extension come standard with all double swath drapers.	5,474.00
		AUGER	
8453		Cross Auger - Single Swath Drapers Only 36 Foot draper head only. Only for drapers with code 4530 Single Swath Package. Helps convey bushy crop across the drapers.	4,405.00
8454		Cross Auger - Double Swath Drapers Only Helps convey bushy crop across the drapers when using it for center delivery. If you are using double swath and discharging to the left or right side of the platform, the cross auger can be moved up out of the way. 36 Foot draper head only. Only for drapers with code 4535 Double Swath Package	4,514.00
		MISCELLANEOUS	
9455		14" Deck Extension Kit includes two 14 inch deck extensions. By adding one or both of the deck extensions, you can narrow the width of the swath opening allowing for a thicker windrow if desired. Note: Deck extensions come standard if you order the double swath option.	870.00
9456		End Strut Gauge Wheels Additional wheels on left and right hand ends of the draper table helping to avoid the draper digging into the ground when turning or going over uneven terrain.	3,336.00

536D - 36 Ft. Draper Cutting Platform

Continued

Code	Attachment Identifier	Description	List Price Suggested USD (\$)
		MISCELLANEOUSContinued	
9457		4 Wheel Transport System The 4 wheel transport system adds a set of dolly wheels at the hitch (in addition to the standard transport wheels in the middle of the table) making it a carted solution.	2,985.00

ALLIED SUPPLIER INFORMATION

The 500D comes from the factory fully compatible with 2016 and newer W235 or W260 traction units and no additional kits are required. However, see below for kits needed for 2014 or 2015 W235 or W260 Rotary traction units.

To put a 500D on a 2015 W235 or W260 Rotary traction unit, the following additional items are required:

- 1. Honey Bee Switchbox Kit*
- 2. John Deere BEX10477 Mobile Mounting Bar

To put a 500D on a 2014 W235 Rotary Traction Unit the following additional items are required:

- 1. Honey Bee Switchbox Kit*
- 2. John Deere BE32600 Independent Float Kit
- 3. John Deere BEX10477 Mobile Mounting Bar

To order the Honey Bee Switchbox Kit, HB part number 94946, for 2014 or 2015 W200's contact Honey Bee Manufacturing directly, at:

Honey Bee Manufacturing LTD.

P.O. Box 120

Frontier, SK SON 0W0 Canada Telephone: (306) 296-2297 FAX: (306) 296-2165 www.honeybee.ca

THIS PAGE INTENTIONALLY LEFT BLANK

1415D - 4.57 m (15 Ft.) Draper Cutting Platform - Dual Knife Drive 9 Bat Plastic Finger Reel

Equipment for Base Machine

CUTTERBAR:

Double or Single Cut Knife System with screw adjustable knife hold-downs
Full Width Poly Skid Shoes

GUARDS:

Pointed Profile/Double Heat Treated Long Point Forged Steel Guards

HEIGHT CONTROL AND FEEDING:
Rigid Cutterbar with Spring Float
41.6 In. Wide (Front to Rear Dimension)
Draper Belts with Speed Sensor and Variable Speed
Adjustable Center Opening Width 2 Adjustable
Outboard Gauge Shoes 2 Adjustable Inboard Gauge
Shoes Swath Forming Rods (base on 415D with 9 bat
reel only- all others available as option code)

REEL:

Large 65 In. Effective diameter Cam reel with 4 Position Adjustable Cam Release Header Index Automatic Reel and/or Draper Belt Speed Control Hydraulic Reel Position (Fore/Aft and Height)

DRIVES:

Enclosed oil bath knife drive gearcase(s) with

Kevlar Knife Drive Belt(s)
Timed Knife Drives on Dual Knife Machines
Variable Speed Hydraulic Reel Drive Motor
Variable Speed Hydraulic Draper Belt Drive Motors
with Ribbed Drive Rollers
Variable Speed Hydraulic Knife Drive Motor
Single-Point Right Hand Hydraulic connection and
Error Proof Left Hand Hydraulic Line Connections

MISCELLANEOUS:

Road Transport Warning Lights Vertical Crop Divider Rods Operator's Manual Holder under Left End Shield

The Above Specifications are Indicative of the Base Feature Machine only and may Differ if Alternative Options/Attachments are Ordered.

Pricing and Specifications are Recommended only and are Subject to Change without Notice.

Code	Attachment Identifier	Description	List Price Suggested USD (\$)
		Select One Code From Each Required Category	
		BASE MACHINE	
		Compatible with the W170 Windrower only.	
4430E		1415D - 4.57 m (15 Ft.) Draper Cutting Platform - Dual Knife Drive 9 Bat Plastic Finger Reel Compatible with the W170 windrower only.	70,509.00
		DESTINATION	
0202		North America United States	In Base Price
0184		Canada	No Added Cost
		OPERATOR'S MANUAL AND DECALS	_
•		English Operators Manuals are included with all other languages selected.	_
0409		English (U.S. / Canada / Australia / New Zealand ONLY) English operator manual and decals.	In Base Price
0413		French (Canada ONLY) French operator manual and decals.	No Added Cost

1415D - 4.57 m (15 Ft.) Draper Cutting Platform - Dual Knife Drive 9 Bat Plastic Finger Reel

Continued

Code	Attachment Identifier	Description	List Price Suggested USD (\$)
		CUTTERBAR	
9030		Non Clog Guard Kit - 415D Recommended for on ground cutting and tough cutting conditions. Kit is for replacement of entire set of non clog guards in base equipment.	2,499.00
		DRIVES	
9029		Double Draper Drive Kit (For Heavy Forage Side Delivery Applications) For heavy forage side delivery applications using deck shift. When used with the Top Crop Conveying Auger (TCCA), an additional hydraulic kit (BE32419) is required. Not compatible with draper extension kit. Not compatible with 425D platform.	2,665.00
9042		Vertical Knife Mounts - LH Designed for SABRE or ZIEGLER vertical knife. Includes template, hardware and some plumbing.	1,464.00
9043		Vertical Knife Mounts - RH Designed for SABRE or ZIEGLER vertical knife. RH includes flow control, template, hardware and some plumbing.	1,464.00
		FEEDING	
9028		Draper Extension Kit Recommended for lighter crops to make a more dense windrow. Allows easier harvesting of crop. Kit narrows swath opening by 20" (500mm). Not compatible with double draper drive.	472.00
9045		Steel End Finger Kit for Reel Suggested for tough, down, tangled, or lodged crop conditions. Includes 3 fingers for one end of the reel. One set is needed for each end of the reel.	384.00
9023		Swath Forming Rods (Center Delivery) Recommended to make a narrower windrow. Typical for grass seed harvest. Standard equipment on 415D with 9 bat reel only.	1,167.00
9071		Top Crop Conveying Auger - 15 Ft. When used with the Double Draper Drive, an additional Hydraulic Kit (BE32388) is required. The Top Crop Conveying Auger is not recommended for most crops and conditions. When ordering without double draper drive, case drain kit BE32510 is required. Top Crop Conveying Auger recommended for Windrower use in the following crops/conditions: - Tall bulky over-ripe Canola - Any tall heavy forage crop such as sudan or cane crop types, where material flow through the opening is constricted.	4,140.00
9145		End Swath Deflector Rods (For LH End) Recommended when using deck shift to reduce windrow laying on the uncut crop.	412.00
9155		End Swath Deflector Rods (For RH End) Recommended when using deck shift to reduce windrow laying on the uncut crop.	412.00
		FRAME	
9008		Weight Box (With Weight) For Transport Less Platform (U.S., Canada, and Mexico Only) Weight Box required to allow transport without platform attached. Weight Box includes hitch for towing slow speed transport behind W150 / W155 / W170 Windrowers. Requires ordering wiring harness and hitch pin kit (option code 9095 or bundle BE32429) for weight box to accommodate towing draper platform.	2,003.00

1415D - 4.57 m (15 Ft.) Draper Cutting Platform - Dual Knife Drive 9 Bat Plastic Finger Reel

Continued

Code	Attachment Identifier	Description	List Price Suggested USD (\$)
		FRAMEContinued	
9260		Wiring Harness and Hitch Pin for Weight Box Includes wiring harness for weight box to attach lighting for platform when operating on public roadways.	267.00
		BALLASTING RECOMMENDATIONS For information on ballasting recommendations, please visit the Ag Sales Manual.	
		ALLIED SUPPLIER INFORMATION	
		ATTACHMENTS FOR FIELD CONVERSION	
	BE32746	Auger Upper Cross Auger - 415D / 1415D	4,495.70

SOUNDEENE TIME EQUITIBLE
1415D - 4.57 m (15 Ft.) Draper Cutting Platform - Dual Knife Drive 9 Bat Plastic Finger Reel
Continued
THIS PAGE INTENTIONALLY LEFT BLANK

1415D - 4.57 m (15 Ft.) Draper Cutting Platform - Dual Knife Drive 6 Bat Plastic Finger Reel

Equipment for Base Machine

CUTTERBAR:

Double or Single Cut Knife System with screw adjustable knife hold-downs
Full Width Poly Skid Shoes

GUARDS:

Pointed Profile/Double Heat Treated Long Point Forged Steel Guards

HEIGHT CONTROL AND FEEDING:
Rigid Cutterbar with Spring Float
41.6 In. Wide (Front to Rear Dimension)
Draper Belts with Speed Sensor and Variable Speed
Adjustable Center Opening Width 2 Adjustable
Outboard Gauge Shoes 2 Adjustable Inboard Gauge
Shoes

REEL:

Large 65 In. Effective diameter Cam reel with 4 Position Adjustable Cam Release Header Index Automatic Reel and/or Draper Belt Speed Control

Hydraulic Reel Position (Fore/Aft and Height)

DRIVES:

Enclosed oil bath knife drive gearcase(s) with
Kevlar Knife Drive Belt(s)

Timed Knife Drives on Dual Knife Machines
Variable Speed Hydraulic Reel Drive Motor
Variable Speed Hydraulic Draper Belt Drive Motors
with Ribbed Drive Rollers
Variable Speed Hydraulic Knife Drive Motor
Single-Point Right Hand Hydraulic connection and
Error Proof Left Hand Hydraulic Line Connections

MISCELLANEOUS:

Road Transport Warning Lights Vertical Crop Divider Rods Operator's Manual Holder under Left End Shield

The Above Specifications are Indicative of the Base Feature Machine only and may Differ if Alternative Options/Attachments are Ordered.

Pricing and Specifications are Recommended only and are Subject to Change without Notice.

Code	Attachment Identifier	Description	List Price Suggested USD (\$)
		Select One Code From Each Required Category	
		BASE MACHINE	
		Compatible with the W170 Windrower only.	
4435E		1415D - 4.57 m (15 Ft.) Draper Cutting Platform - Dual Knife Drive 6 Bat Plastic Finger Reel Compatible with the W170 Windrower only.	64,694.00
		DESTINATION	
0202		North America United States	In Base Price
0184		Canada	No Added Cost
		OPERATOR'S MANUAL AND DECALS	_
		English Operators Manuals are included with all other languages selected.	
0409		English (U.S. / Canada / Australia / New Zealand ONLY) English operator manual and decals.	In Base Price
0413		French (Canada ONLY) French operator manual and decals.	No Added Cost

1415D - 4.57 m (15 Ft.) Draper Cutting Platform - Dual Knife Drive 6 Bat Plastic Finger Reel

Continued

Code	Attachment Identifier	Description	List Price Suggested USD (\$)
		CUTTERBAR	
9030		Non Clog Guard Kit - 415D Recommended for on ground cutting and tough cutting conditions. Kit is for replacement of entire set of non clog guards in base equipment.	2,499.00
		DRIVES	
9029		Double Draper Drive Kit (For Heavy Forage Side Delivery Applications) For heavy forage side delivery applications using deck shift. When used with the Top Crop Conveying Auger (TCCA), an additional hydraulic kit (BE32419) is required. Not compatible with draper extension kit. Not compatible with 425D platform.	2,665.00
9042		Vertical Knife Mounts - LH Designed for SABRE or ZIEGLER vertical knife. Includes template, hardware and some plumbing.	1,464.00
9043		Vertical Knife Mounts - RH Designed for SABRE or ZIEGLER vertical knife. RH includes flow control, template, hardware and some plumbing.	1,464.00
		FEEDING	
9028		Draper Extension Kit Recommended for lighter crops to make a more dense windrow. Allows easier harvesting of crop. Kit narrows swath opening by 20" (500mm). Not compatible with double draper drive.	472.00
9045		Steel End Finger Kit for Reel Suggested for tough, down, tangled, or lodged crop conditions. Includes 3 fingers for one end of the reel. One set is needed for each end of the reel.	384.00
9023		Swath Forming Rods (Center Delivery) Recommended to make a narrower windrow. Typical for grass seed harvest. Standard equipment on 415D with 9 bat reel only.	1,167.00
9071		Top Crop Conveying Auger - 15 Ft. When used with the Double Draper Drive, an additional Hydraulic Kit (BE32388) is required. The Top Crop Conveying Auger is not recommended for most crops and conditions. When ordering without double draper drive, case drain kit BE32510 is required. Top Crop Conveying Auger recommended for Windrower use in the following crops/conditions: - Tall bulky over-ripe Canola - Any tall heavy forage crop such as sudan or cane crop types, where material flow through the opening is constricted.	4,140.00
9145		End Swath Deflector Rods (For LH End) Recommended when using deck shift to reduce windrow laying on the uncut crop.	412.00
9155		End Swath Deflector Rods (For RH End) Recommended when using deck shift to reduce windrow laying on the uncut crop.	412.00
		FRAME	
9008		Weight Box (With Weight) For Transport Less Platform (U.S., Canada, and Mexico Only) Weight Box required to allow transport without platform attached. Weight Box includes hitch for towing slow speed transport behind W150 / W155 / W170 Windrowers. Requires ordering wiring harness and hitch pin kit (option code 9095 or bundle BE32429) for weight box to accommodate towing draper platform.	2,003.00

1415D - 4.57 m (15 Ft.) Draper Cutting Platform - Dual Knife Drive 6 Bat Plastic Finger Reel

Continued

Code	Attachment Identifier	Description	List Price Suggested USD (\$)
		FRAMEContinued	
9260		Wiring Harness and Hitch Pin for Weight Box Includes wiring harness for weight box to attach lighting for platform when operating on public roadways.	267.00
		BALLASTING RECOMMENDATIONS	
		For information on ballasting recommendations, please visit the Ag Sales Manual.	
		ALLIED SUPPLIER INFORMATION	
		ATTACHMENTS FOR FIELD CONVERSION	
	BE32746	Auger Upper Cross Auger - 415D / 1415D	4,495.70

1420D - 6.09 m (20 Ft.) Draper Cutting Platform - Dual Knife Drive 6 Bat Plastic Reel Equipment for Base Machine

CUTTERBAR:

Double or Single Cut Knife System with Screw Adjustable Knife Hold-downs Full Width Poly Skid Shoes GUARDS: Pointed profile/double heat trated long point forged steel guards

HEIGHT CONTROL AND FEEDING:
Rigid Cutterbar with Spring Float
41.6 In. Wide (Front to Rear Dimension) Draper
Belts with Speed Sensor and Variable Speed
Adjustable Center Opening Width 2 adjustable
outboard gauge shoes 0 to 4 adjustable inboard
gauge shoes depending on package configuration

- Tura

Large 65 In. effective diameter Cam reel with 4 Position Adjustable Cam Release Header Index Automatic Reel and/or Draper Belt Speed Control Hydraulic Reel Position (Fore/Aft and Height)

DRIVES:

Enclosed oil bath knife drive gearcase(s) with
Kevlar Knife Drive Belt(s)

Timed Knife Drives on Dual Knife Machines
Variable Speed Hydraulic Reel Drive Motor
Variable Speed Hydraulic Draper Belt Drive Motors
with Ribbed Drive Rollers
Variable Speed Hydraulic Knife Drive Motor
Single-Point Right Hand Hydraulic connection and
Error Proof Left Hand Hydraulic Line Connections

MISCELLANEOUS:

Road Transport Warning Lights Vertical Crop Divider Rods Operator's Manual Holder under Left End Shield

The Above Specifications are Indicative of the Base Feature Machine only and may Differ if Alternative Options/Attachments are Ordered.

Pricing and Specifications are Recommended only and are Subject to Change without Notice.

Code	Attachment Identifier	Description	List Price Suggested USD (\$)
		Select One Code From Each Required Category	
		BASE MACHINE	
		Compatible with the W170 Windrower only.	
4440E		1420D - 6.09 m (20 Ft.) Draper Cutting Platform - Dual Knife Drive 6 Bat Plastic Reel Compatible with the W170 Windrower only.	72,733.00
		DESTINATION	
		North America	
0202		United States	In Base Price
0184		Canada	No Added Cost
		OPERATOR'S MANUAL AND DECALS	
		English Operators Manuals are included with all other languages selected.	
0409		English (U.S. / Canada / Australia / New Zealand ONLY) English operator manual and decals.	In Base Price
0413		French (Canada ONLY) French operator manual and decals.	No Added Cost

1420D - 6.09 m (20 Ft.) Draper Cutting Platform - Dual Knife Drive 6 Bat Plastic Reel Continued

Code	Attachment Identifier	Description	List Price Suggested USD (\$)
9031		CUTTERBAR Non Clog Guard Kit - 420D Recommended for on ground cutting and tough cutting conditions. Kit is for replacement of entire set of non clog guards in base equipment.	3,568.00
9029		DRIVES Double Draper Drive Kit (For Heavy Forage Side Delivery Applications) For heavy forage side delivery applications using deck shift. When used with the Top Crop Conveying Auger (TCCA), an additional hydraulic kit (BE32419) is required. Not compatible with draper extension kit. Not compatible with 425D platform.	2,665.00
9042		Vertical Knife Mounts - LH Designed for SABRE or ZIEGLER vertical knife. Includes template, hardware and some plumbing.	1,464.00
9043		Vertical Knife Mounts - RH Designed for SABRE or ZIEGLER vertical knife. RH includes flow control, template, hardware and some plumbing.	1,464.00
9028		FEEDING Draper Extension Kit Recommended for lighter crops to make a more dense windrow. Allows easier harvesting of crop. Kit narrows swath opening by 20" (500mm). Not compatible with double draper drive.	472.00
9045		Steel End Finger Kit for Reel Suggested for tough, down, tangled, or lodged crop conditions. Includes 3 fingers for one end of the reel. One set is needed for each end of the reel.	384.00
9023		Swath Forming Rods (Center Delivery) Recommended to make a narrower windrow. Typical for grass seed harvest. Standard equipment on 415D with 9 bat reel only.	1,167.00
9078		20 Ft. Full Length Upper Cross Auger	4,455.00
9145		End Swath Deflector Rods (For LH End) Recommended when using deck shift to reduce windrow laying on the uncut crop.	412.00
9155		End Swath Deflector Rods (For RH End) Recommended when using deck shift to reduce windrow laying on the uncut crop.	412.00
9008		FRAME Weight Box (With Weight) For Transport Less Platform (U.S., Canada, and Mexico Only) Weight Box required to allow transport without platform attached. Weight Box includes hitch for towing slow speed transport behind W150/W155/W170 Windrowers. Requires ordering wiring harness and hitch pin kit (option code 9095 or bundle BE32429) for weight box to accommodate towing draper platform.	2,003.00
9260		Wiring Harness and Hitch Pin for Weight Box Includes wiring harness for weight box to attach lighting for platform when operating on public roadways.	267.00

1420D - 6.09 m (20 Ft.) Draper Cutting Platform - Dual Knife Drive 6 Bat Plastic Reel Continued

Code	Attachment Identifier	Description	List Price Suggested USD (\$)
		BALLASTING RECOMMENDATIONS	
		For information on ballasting recommendations, please visit the Ag Sales Manual.	
		ALLIED SUPPLIER INFORMATION	
		ATTACHMENTS FOR FIELD CONVERSION	
	BE32747	Auger Upper Cross Auger - 420D / 1420D	4,836.70

1420D - 6.09 m (20 Ft.) Draper Cutting Platform - Dual Knife Drive 6 Bat Plastic Reel Continued
THIS PAGE INTENTIONALLY LEFT BLANK

1425D - 7.62 m (25 Ft.) Draper Cutting Platform - Dual Knife Drive 6 Bat Plastic Finger Reel Hydraulic Deck Shift

Equipment for Base Machine

CUTTERBAR:

Double or Single Cut Knife System with Screw Adjustable Knife Hold-downs Full Width Poly Skid Shoes

GUARDS: Pointed profile/double heat treated long point forged steel guards

HEIGHT CONTROL AND FEEDING:
Rigid Cutterbar with Spring Float
41.6 In. Wide (Front to Rear Dimension) Draper
Belts with Speed Sensor and Variable Speed
Adjustable Center Opening Width 2 adjustable
outboard gauge shoes 0 to 4 adjustable inboard
gauge shoes depending on package configuration

REEL

Large 65 In. effective diameter Cam reel with 4 Position Adjustable Cam Release Header Index Automatic Reel and/or Draper Belt Speed Control Hydraulic Reel Position (Fore/Aft and Height)

DRIVES:

Enclosed oil bath knife drive gearcase(s) with
Kevlar Knife Drive Belt(s)

Timed Knife Drives on Dual Knife Machines
Variable Speed Hydraulic Reel Drive Motor
Variable Speed Hydraulic Draper Belt Drive Motors
with Ribbed Drive Rollers
Variable Speed Hydraulic Knife Drive Motor
Single-Point Right Hand Hydraulic connection and
Error Proof Left Hand Hydraulic Line Connections

MISCELLANEOUS:

Road Transport Warning Lights Vertical Crop Divider Rods Operator's Manual Holder under Left End Shield

The Above Specifications are Indicative of the Base Feature Machine only and may Differ if Alternative Options/Attachments are Ordered.

Pricing and Specifications are Recommended only and are Subject to Change without Notice.

Code	Attachment Identifier	Description	List Price Suggested USD (\$)
		Select One Code From Each Required Category	
		BASE MACHINE	
4450E		Compatible with the W170 Windrower only. 1425D - 7.62 m (25 Ft.) Draper Cutting Platform - Dual Knife Drive 6 Bat Plastic Finger Reel Hydraulic Deck Shift Compatible with the W170 Windrower only.	83,002.00
		DESTINATION	
0202		North America United States	In Base Price
0184		Canada	No Added Cost
		OPERATOR'S MANUAL AND DECALS	
		English Operators Manuals are included with all other languages selected.	·
0409		English (U.S. / Canada / Australia / New Zealand ONLY) English operator manual and decals.	In Base Price
0413		French (Canada ONLY) French operator manual and decals.	No Added Cost

1425D - 7.62 m (25 Ft.) Draper Cutting Platform - Dual Knife Drive 6 Bat Plastic Finger Reel Hydraulic Deck Shift Continued

Code	Attachment Identifier	Description	List Price Suggested USD (\$)
		CUTTERBAR	
9032		Non Clog Guard Kit - 425D Recommended for on ground cutting and tough cutting conditions. Kit is for replacement of entire set of non clog guards in base equipment.	4,140.00
		DRIVES	
9029		Double Draper Drive Kit (For Heavy Forage Side Delivery Applications) For heavy forage side delivery applications using deck shift. When used with the Top Crop Conveying Auger (TCCA), an additional hydraulic kit (BE32419) is required. Not compatible with draper extension kit. Not compatible with 425D platform.	2,665.00
9042		Vertical Knife Mounts - LH Designed for SABRE or ZIEGLER vertical knife. Includes template, hardware and some plumbing.	1,464.00
9043		Vertical Knife Mounts - RH Designed for SABRE or ZIEGLER vertical knife. RH includes flow control, template, hardware and some plumbing.	1,464.00
		FEEDING	
9028		Draper Extension Kit Recommended for lighter crops to make a more dense windrow. Allows easier harvesting of crop. Kit narrows swath opening by 20" (500mm). Not compatible with double draper drive.	472.00
9045		Steel End Finger Kit for Reel Suggested for tough, down, tangled, or lodged crop conditions. Includes 3 fingers for one end of the reel. One set is needed for each end of the reel.	384.00
9023		Swath Forming Rods (Center Delivery) Recommended to make a narrower windrow. Typical for grass seed harvest. Standard equipment on 415D with 9 bat reel only.	1,167.00
9072		Top Crop Conveying Auger - 25 Ft When used with the Double Draper Drive, an additional Hydraulic Kit (BE32388) is required. The Top Crop Conveying Auger is not recommended for most crops and conditions. When ordering without double draper drive, case drain kit BE32510 is required. Top Crop Conveying Auger recommended for Windrower use in the following crops/conditions: - Tall bulky over-ripe Canola - Any tall heavy forage crop such as sudan or cane crop types where material flow through the opening is constricted.	4,746.00
9145		End Swath Deflector Rods (For LH End) Recommended when using deck shift to reduce windrow laying on the uncut crop.	412.00
9155		End Swath Deflector Rods (For RH End) Recommended when using deck shift to reduce windrow laying on the uncut crop.	412.00
		FRAME	
9008		Weight Box (With Weight) For Transport Less Platform (U.S., Canada, and Mexico Only) Weight Box required to allow transport without platform attached. Weight Box includes hitch for towing slow speed transport behind W150/W155/W170 Windrowers. Requires ordering wiring harness and hitch pin kit (option code 9095 or bundle BE32429) for weight box to accommodate towing draper platform.	2,003.00

1425D - 7.62 m (25 Ft.) Draper Cutting Platform - Dual Knife Drive 6 Bat Plastic Finger Reel Hydraulic Deck Shift Continued

Code	Attachment Identifier	Description	List Price Suggested USD (\$)
		FRAMEContinued	
9260		Wiring Harness and Hitch Pin for Weight Box Includes wiring harness for weight box to attach lighting for platform when operating on public roadways.	267.00
		BALLASTING RECOMMENDATIONS	
		For information on ballasting recommendations, please visit the Ag Sales Manual.	
		ALLIED SUPPLIER INFORMATION	
		ATTACHMENTS FOR FIELD CONVERSION	
	BE32748	Auger Upper Cross Auger - 425D / 1425D	5,185.40

1425D - 7.62 m (25 Ft.) Draper Cutting Platform - Dual Knife Drive 6 Bat Plastic Finger Reel Hydraulic Deck Shift
Continued THIS PAGE INTENTIONALLY LEFT BLANK

1430D - 9.14 m (30 Ft.) Draper Cutting Platform - Dual Knife Drive 5 Bat Plastic Reel Hydraulic Deck Shift

Equipment for Base Machine

CUTTERBAR:

Double or Single Cut Knife System with Screw Adjustable Knife Hold-downs Full Width Poly Skid Shoes

GUARDS: Pointed profile/double heat treated long point forged steel guards

HEIGHT CONTROL AND FEEDING:
Rigid Cutterbar with Spring Float
41.6 In. Wide (Front to Rear Dimension) Draper
Belts with Speed Sensor and Variable Speed
Adjustable Center Opening Width 2 adjustable
outboard gauge shoes 0 to 4 adjustable inboard
gauge shoes depending on package configuration

REEL:

Large 65 In. effective diameter Cam reel with 4 Position Adjustable Cam Release Header Index Automatic Reel and/or Draper Belt Speed Control Hydraulic Reel Position (Fore/Aft and Height)

DRIVES:

Enclosed oil bath knife drive gearcase(s) with
Kevlar Knife Drive Belt(s)

Timed Knife Drives on Dual Knife Machines
Variable Speed Hydraulic Reel Drive Motor
Variable Speed Hydraulic Draper Belt Drive Motors
with Ribbed Drive Rollers
Variable Speed Hydraulic Knife Drive Motor
Single-Point Right Hand Hydraulic connection and
Error Proof Left Hand Hydraulic Line Connections

MISCELLANEOUS:

Road Transport Warning Lights Vertical Crop Divider Rods Operator's Manual Holder under Left End Shield

The Above Specifications are Indicative of the Base Feature Machine only and may Differ if Alternative Options/Attachments are Ordered.

Pricing and Specifications are Recommended only and are Subject to Change without Notice.

Code	Attachment Identifier	Description	List Price Suggested USD (\$)
		Select One Code From Each Required Category	
		BASE MACHINE	
		Compatible with the W170 Windrower only.	
4460E		1430D - 9.14 m (30 Ft.) Draper Cutting Platform - Dual Knife Drive 5 Bat Plastic Reel Hydraulic Deck Shift Compatible with W170 Windrower only.	89,161.00
		DESTINATION	
0202		North America United States	In Base Price
0184		Canada	No Added Cost
		OPERATOR'S MANUAL AND DECALS	
		English Operators Manuals are included with all other languages selected.	-
0409		English (U.S. / Canada / Australia / New Zealand ONLY) English operator manual and decals.	In Base Price
0413		French (Canada ONLY) French operator manual and decals.	No Added Cost

1430D - 9.14 m (30 Ft.) Draper Cutting Platform - Dual Knife Drive 5 Bat Plastic Reel Hydraulic Deck Shift Continued

	Attachment		List Price Suggested
Code	Identifier	Description	USD (\$)
9033		CUTTERBAR Non Clog Guard Kit - 430D Recommended for on ground cutting and tough cutting conditions. Kit is for replacement of entire set of non clog guards in base equipment.	4,866.00
		DRIVES	
9042		Vertical Knife Mounts - LH Designed for SABRE or ZIEGLER vertical knife. Includes template, hardware and some plumbing.	1,464.00
9043		Vertical Knife Mounts - RH Designed for SABRE or ZIEGLER vertical knife. RH includes flow control, template, hardware and some plumbing.	1,464.00
9175		Double Draper Drive Kit For heavy forage and delivery applications	3,825.00
		FEEDING	
9045		Steel End Finger Kit for Reel Suggested for tough, down, tangled, or lodged crop conditions. Includes 3 fingers for one end of the reel. One set is needed for each end of the reel.	384.00
9023		Swath Forming Rods (Center Delivery) Recommended to make a narrower windrow. Typical for grass seed harvest. Standard equipment on 415D with 9 bat reel only.	1,167.00
9073		Top Crop Conveying Auger - 30 Ft When used with the Double Draper Drive, an additional Hydraulic Kit (BE32388) is required. The Top Crop Conveying Auger is not recommended for most crops and conditions. When ordering without double draper drive, case drain kit BE32510 is required. Top Crop Conveying Auger recommended for Windrower use in the following crops/conditions: - Tall bulky over-ripe Canola - Any tall heavy forage crop such as sudan or cane crop types where material flow through the opening is constricted.	7,016.00
9145		End Swath Deflector Rods (For LH End) Recommended when using deck shift to reduce windrow laying on the uncut crop.	412.00
9155		End Swath Deflector Rods (For RH End) Recommended when using deck shift to reduce windrow laying on the uncut crop.	412.00
9165		Draper Extension Kit Recommended for lighter crops to make a more dense windrow. Allows easier harvesting of crop. Kit narrows swath opening by 20" (500mm). Not compatible with double draper drive.	472.00
		FRAME	
9085		Gauge Wheels Compatible with 430D / 1430D, 435D / 1435D, and 440D / 1440D models ONLY. With 25 Ft. and narrower draper platforms, gauge wheels are not compatible or needed. The platform is supported by the traction unit for off ground cutting and by the gauge shoes for on ground cutting.	3,909.00
9008		Weight Box (With Weight) For Transport Less Platform (U.S., Canada, and Mexico Only)	2,003.00

1430D - 9.14 m (30 Ft.) Draper Cutting Platform - Dual Knife Drive 5 Bat Plastic Reel Hydraulic Deck Shift Continued

Code	Attachment Identifier	Description	List Price Suggested USD (\$)
		FRAMEContinued Weight Box required to allow transport without platform attached. Weight Box includes hitch for towing slow speed transport behind W150 / W155 / W170 Windrowers. Requires ordering wiring harness and hitch pin kit (option code 9095 or bundle BE32429) for weight box to accommodate towing draper platform.	
9260		Wiring Harness and Hitch Pin for Weight Box Includes wiring harness for weight box to attach lighting for platform when operating on public roadways.	267.00
9270		Stabilizer Wheels / Slow Speed Transport Package Only for 1430D, 1435D, 1440D, 1445D models.	9,331.00
		BALLASTING RECOMMENDATIONS For information on ballasting recommendations, please visit the Ag Sales Manual.	
		ALLIED SUPPLIER INFORMATION	
		ATTACHMENTS FOR FIELD CONVERSION	
	BE32773	Frame Draper Extension Kit for 1430D, 1435D, 1435D, 1440D, 1445D Narrow Swath Opening up to 20" (500mm).	1,373.90
	BE32741	Stabilize Wheels / Slow Speed Transport Package - 30ft, 35ft, 40ft	10,209.10
	BE32742	Stabilizer Wheels - 1430D, 1435D, 1440D, 1445D Drapers ONLY	4,237.20
	BE32743	Hydraulics Double Draper Drive Kit for Extra Large 50" Draper Depth Headers for W170	4,185.50

1430D - 9.14 m (30 Ft.) Draper Cutting Platform - Dual Knife Drive 5 Bat Plastic Reel **Hydraulic Deck Shift** Continued THIS PAGE INTENTIONALLY LEFT BLANK

1435D - 10.66 m (35 Ft.) Draper Cutting Platform - Dual Knife Drive 5 Bat Plastic Finger Reel Manual Deck Shift

Equipment for Base Machine

CUTTERBAR:

Double or Single Cut Knife System with Screw Adjustable Knife Hold-downs Full Width Poly Skid Shoes

GUARDS: Pointed profile/double heat treated long point forged steel guards

HEIGHT CONTROL AND FEEDING:
Rigid Cutterbar with Spring Float
41.6 In. Wide (Front to Rear Dimension) Draper
Belts with Speed Sensor and Variable Speed
Adjustable Center Opening Width 2 adjustable
outboard gauge shoes 0 to 4 adjustable inboard
gauge shoes depending on package configuration

REEL

Large 65 In. effective diameter Cam reel with 4 Position Adjustable Cam Release Header Index Automatic Reel and/or Draper Belt Speed Control Hydraulic Reel Position (Fore/Aft and Height)

DRIVES:

Enclosed oil bath knife drive gearcase(s) with
Kevlar Knife Drive Belt(s)

Timed Knife Drives on Dual Knife Machines
Variable Speed Hydraulic Reel Drive Motor
Variable Speed Hydraulic Draper Belt Drive Motors
with Ribbed Drive Rollers
Variable Speed Hydraulic Knife Drive Motor
Single-Point Right Hand Hydraulic connection and
Error Proof Left Hand Hydraulic Line Connections

MISCELLANEOUS:

Road Transport Warning Lights Vertical Crop Divider Rods Operator's Manual Holder under Left End Shield

The Above Specifications are Indicative of the Base Feature Machine only and may Differ if Alternative Options/Attachments are Ordered.

Pricing and Specifications are Recommended only and are Subject to Change without Notice.

Code	Attachment Identifier	Description	List Price Suggested USD (\$)
		Select One Code From Each Required Category	
		BASE MACHINE	
		Compatible with the W170 Windrower only.	
4470E		1435D - 10.66 m (35 Ft.) Draper Cutting Platform - Dual Knife Drive 5 Bat Plastic Finger Reel Manual Deck Shift Compatible with the W170 Windrower only.	93,907.00
		DESTINATION	
0202		North America United States	In Base Price
0184		Canada	No Added Cost
		OPERATOR'S MANUAL AND DECALS	
		English Operators Manuals are included with all other languages selected.	
0409		English (U.S. / Canada / Australia / New Zealand ONLY) English operator manual and decals.	In Base Price
0413		French (Canada ONLY) French operator manual and decals.	No Added Cost

1435D - 10.66 m (35 Ft.) Draper Cutting Platform - Dual Knife Drive 5 Bat Plastic Finger Reel Manual Deck Shift

Continued

	Attachment		List Price Suggested
Code	Identifier	Description	USD (\$)
9034		CUTTERBAR Non Clog Guard Kit - 435D Recommended for on ground cutting and tough cutting conditions. Kit is for replacement of entire set of non clog guards.	5,737.00
		DDIVES	
9042		DRIVES Vertical Knife Mounts - LH Designed for SABRE or ZIEGLER vertical knife. Includes template, hardware and some plumbing.	1,464.00
9043		Vertical Knife Mounts - RH Designed for SABRE or ZIEGLER vertical knife. RH includes flow control, template, hardware and some plumbing.	1,464.00
9175		Double Draper Drive Kit For heavy forage and delivery applications	3,825.00
		FEEDING	
9045		Steel End Finger Kit for Reel Suggested for tough, down, tangled, or lodged crop conditions. Includes 3 fingers for one end of the reel. One set is needed for each end of the reel.	384.00
9023		Swath Forming Rods (Center Delivery) Recommended to make a narrower windrow. Typical for grass seed harvest. Standard equipment on 415D with 9 bat reel only.	1,167.00
9074		Top Crop Conveying Auger - 35 Ft. When used with the Double Draper Drive, an additional Hydraulic Kit (BE32388) is required. The Top Crop Conveying Auger is not recommended for most crops and conditions. When ordering without double draper drive, case drain kit BE32510 is required. Top Crop Conveying Auger recommended for Windrower use in the following crops/conditions: - Tall bulky over-ripe Canola - Any tall heavy forage crop such as sudan or cane crop types where material flow through the opening is constricted.	7,335.00
9145		End Swath Deflector Rods (For LH End) Recommended when using deck shift to reduce windrow laying on the uncut crop.	412.00
9155		End Swath Deflector Rods (For RH End) Recommended when using deck shift to reduce windrow laying on the uncut crop.	412.00
9165		Draper Extension Kit Recommended for lighter crops to make a more dense windrow. Allows easier harvesting of crop. Kit narrows swath opening by 20" (500mm). Not compatible with double draper drive.	472.00
		FRAME	
9085		Gauge Wheels Compatible with 430D / 1430D, 435D / 1435D, and 440D / 1440D models ONLY. With 25 Ft. and narrower draper platforms, gauge wheels are not compatible or needed. The platform is supported by the traction unit for off ground cutting and by the gauge shoes for on ground cutting.	3,909.00
9008		Weight Box (With Weight) For Transport Less Platform (U.S., Canada, and Mexico Only)	2,003.00

1435D - 10.66 m (35 Ft.) Draper Cutting Platform - Dual Knife Drive 5 Bat Plastic Finger Reel Manual Deck Shift

Continued

Code	Attachment Identifier	Description	List Price Suggested USD (\$)
		FRAMEContinued Weight Box required to allow transport without platform attached. Weight Box includes hitch for towing slow speed transport behind W150 / W155 / W170 Windrowers. Requires ordering wiring harness and hitch pin kit (option code 9095 or bundle BE32429) for weight box to accommodate towing draper platform.	
9260		Wiring Harness and Hitch Pin for Weight Box Includes wiring harness for weight box to attach lighting for platform when operating on public roadways.	267.00
9270		Stabilizer Wheels / Slow Speed Transport Package Only for 1430D, 1435D, 1440D, 1445D models.	9,331.00
		BALLASTING RECOMMENDATIONS	
		For information on ballasting recommendations, please visit the Ag Sales Manual.	
		ALLIED SUPPLIER INFORMATION	
		ATTACHMENTS FOR FIELD CONVERSION	
	BE32750	Auger Upper Cross Auger - 435D / 1435D	7,986.00
	BE32773	Frame Draper Extension Kit for 1430D, 1435D, 1435D, 1440D, 1445D Narrow Swath Opening up to 20" (500mm).	1,373.90
	BE32741	Stabilize Wheels / Slow Speed Transport Package - 30ft, 35ft, 40ft	10,209.10
	BE32742	Stabilizer Wheels - 1430D, 1435D, 1440D, 1445D Drapers ONLY	4,237.20
		Hydraulics	
	BE32743	Double Draper Drive Kit for Extra Large 50" Draper Depth Headers for W170	4,185.50

1435D - 10.66 m (35 Ft.) Draper Cutting Platform - Dual Knife Drive 5 Bat Plastic Finger **Reel Manual Deck Shift** Continued THIS PAGE INTENTIONALLY LEFT BLANK

1435D - 10.66 m (35 Ft.) Draper Cutting Platform - Dual Knife Drive 6 Bat Plastic Finger Reel Hydraulic Deck Shift

Equipment for Base Machine

CUTTERBAR:

Double or Single Cut Knife System with Screw Adjustable Knife Hold-downs Full Width Poly Skid Shoes

GUARDS: Pointed profile/double heat treated long point forged steel guards

HEIGHT CONTROL AND FEEDING:
Rigid Cutterbar with Spring Float
41.6 In. Wide (Front to Rear Dimension) Draper
Belts with Speed Sensor and Variable Speed
Adjustable Center Opening Width 2 adjustable
outboard gauge shoes 0 to 4 adjustable inboard
gauge shoes depending on package configuration

REEL

Large 65 In. effective diameter Cam reel with 4 Position Adjustable Cam Release Header Index Automatic Reel and/or Draper Belt Speed Control Hydraulic Reel Position (Fore/Aft and Height)

DRIVES:

Enclosed oil bath knife drive gearcase(s) with
Kevlar Knife Drive Belt(s)

Timed Knife Drives on Dual Knife Machines
Variable Speed Hydraulic Reel Drive Motor
Variable Speed Hydraulic Draper Belt Drive Motors
with Ribbed Drive Rollers
Variable Speed Hydraulic Knife Drive Motor
Single-Point Right Hand Hydraulic connection and
Error Proof Left Hand Hydraulic Line Connections

MISCELLANEOUS:

Road Transport Warning Lights Vertical Crop Divider Rods Operator's Manual Holder under Left End Shield

The Above Specifications are Indicative of the Base Feature Machine only and may Differ if Alternative Options/Attachments are Ordered.

Pricing and Specifications are Recommended only and are Subject to Change without Notice.

Code	Attachment Identifier	Description	List Price Suggested USD (\$)
		Select One Code From Each Required Category	
		BASE MACHINE	
		Compatible with the W170 Windrower only.	
4475E		1435D - 10.66 m (35 Ft.) Draper Cutting Platform - Dual Knife Drive 6 Bat Plastic Finger Reel Hydraulic Deck Shift Compatible with the W170 Windrower only.	100,840.00
		DESTINATION	
0202		North America United States	In Base Price
0184		Canada	No Added Cost
		OPERATOR'S MANUAL AND DECALS	
		English Operators Manuals are included with all other languages selected.	_
0409		English (U.S. / Canada / Australia / New Zealand ONLY) English operator manual and decals.	In Base Price
0413		French (Canada ONLY) French operator manual and decals.	No Added Cost

1435D - 10.66 m (35 Ft.) Draper Cutting Platform - Dual Knife Drive 6 Bat Plastic Finger Reel Hydraulic Deck Shift Continued

Code	Attachment Identifier	Description	List Price Suggested USD (\$)
9034		CUTTERBAR Non Clog Guard Kit - 435D Recommended for on ground cutting and tough cutting conditions. Kit is for replacement of entire set of non clog guards.	5,737.00
9042		DRIVES Vertical Knife Mounts - LH	1,464.00
		Designed for SABRE or ZIEGLER vertical knife. Includes template, hardware and some plumbing.	
9043		Vertical Knife Mounts - RH Designed for SABRE or ZIEGLER vertical knife. RH includes flow control, template, hardware and some plumbing.	1,464.00
9175		Double Draper Drive Kit For heavy forage and delivery applications	3,825.00
		FEEDING	
9045		Steel End Finger Kit for Reel Suggested for tough, down, tangled, or lodged crop conditions. Includes 3 fingers for one end of the reel. One set is needed for each end of the reel.	384.00
9023		Swath Forming Rods (Center Delivery) Recommended to make a narrower windrow. Typical for grass seed harvest. Standard equipment on 415D with 9 bat reel only.	1,167.00
9074		Top Crop Conveying Auger - 35 Ft. When used with the Double Draper Drive, an additional Hydraulic Kit (BE32388) is required. The Top Crop Conveying Auger is not recommended for most crops and conditions. When ordering without double draper drive, case drain kit BE32510 is required. Top Crop Conveying Auger recommended for Windrower use in the following crops/conditions: - Tall bulky over-ripe Canola - Any tall heavy forage crop such as sudan or cane crop types where material flow through the opening is constricted.	7,335.00
9145		End Swath Deflector Rods (For LH End) Recommended when using deck shift to reduce windrow laying on the uncut crop.	412.00
9155		End Swath Deflector Rods (For RH End) Recommended when using deck shift to reduce windrow laying on the uncut crop.	412.00
9165		Draper Extension Kit Recommended for lighter crops to make a more dense windrow. Allows easier harvesting of crop. Kit narrows swath opening by 20" (500mm). Not compatible with double draper drive.	472.00
9085		FRAME Gauge Wheels Compatible with 430D / 1430D, 435D / 1435D, and 440D / 1440D models ONLY. With 25 Ft. and narrower draper platforms, gauge wheels are not compatible or needed. The platform is supported by the traction unit for off ground cutting and by the gauge shoes for on ground cutting.	3,909.00
9008		Weight Box (With Weight) For Transport Less Platform (U.S., Canada, and Mexico Only)	2,003.00

1435D - 10.66 m (35 Ft.) Draper Cutting Platform - Dual Knife Drive 6 Bat Plastic Finger Reel Hydraulic Deck Shift Continued

Code	Attachment Identifier	Description	List Price Suggested USD (\$)
		FRAMEContinued Weight Box required to allow transport without platform attached. Weight Box includes hitch for towing slow speed transport behind W150 / W155 / W170 Windrowers. Requires ordering wiring harness and hitch pin kit (option code 9095 or bundle BE32429) for weight box to accommodate towing draper platform.	
9260		Wiring Harness and Hitch Pin for Weight Box Includes wiring harness for weight box to attach lighting for platform when operating on public roadways.	267.00
9270		Stabilizer Wheels / Slow Speed Transport Package Only for 1430D, 1435D, 1440D, 1445D models.	9,331.00
		BALLASTING RECOMMENDATIONS	
		For information on ballasting recommendations, please visit the Ag Sales Manual.	
		ALLIED SUPPLIER INFORMATION	
		ATTACHMENTS FOR FIELD CONVERSION	
	BE32750	Auger Upper Cross Auger - 435D / 1435D	7,986.00
	BE32773	Frame Draper Extension Kit for 1430D, 1435D, 1435D, 1440D, 1445D Narrow Swath Opening up to 20" (500mm).	1,373.90
	BE32741	Stabilize Wheels / Slow Speed Transport Package - 30ft, 35ft, 40ft	10,209.10
	BE32742	Stabilizer Wheels - 1430D, 1435D, 1440D, 1445D Drapers ONLY	4,237.20
		Hydraulics	
	BE32743	Double Draper Drive Kit for Extra Large 50" Draper Depth Headers for W170	4,185.50

1435D - 10.66 m (35 Ft.) Draper Cutting Platform - Dual Knife Drive 6 Bat Plastic Finger Reel Hydraulic Deck Shift
Continued THIS PAGE INTENTIONALLY LEFT BLANK

1440D - 12.19 m (40 Ft.) Draper Cutting Platform - Dual Knife Drive 5 Bat Plastic Finger Reel Manual Deck Shift

Equipment for Base Machine

CUTTERBAR:

Double or Single Cut Knife System with Screw Adjustable Knife Hold-downs Full Width Poly Skid Shoes

GUARDS: Pointed profile/double heat treated long point forged steel guards

HEIGHT CONTROL AND FEEDING:
Rigid Cutterbar with Spring Float
41.6 In. Wide (Front to Rear Dimension) Draper
Belts with Speed Sensor and Variable Speed
Adjustable Center Opening Width 2 adjustable
outboard gauge shoes 0 to 4 adjustable inboard
gauge shoes depending on package configuration

REEL

Large 65 In. effective diameter Cam reel with 4 Position Adjustable Cam Release Header Index Automatic Reel and/or Draper Belt Speed Control Hydraulic Reel Position (Fore/Aft and Height)

DRIVES:

Enclosed oil bath knife drive gearcase(s) with
Kevlar Knife Drive Belt(s)

Timed Knife Drives on Dual Knife Machines
Variable Speed Hydraulic Reel Drive Motor
Variable Speed Hydraulic Draper Belt Drive Motors
with Ribbed Drive Rollers
Variable Speed Hydraulic Knife Drive Motor
Single-Point Right Hand Hydraulic connection and
Error Proof Left Hand Hydraulic Line Connections

MISCELLANEOUS:

Road Transport Warning Lights Vertical Crop Divider Rods Operator's Manual Holder under Left End Shield

The Above Specifications are Indicative of the Base Feature Machine only and may Differ if Alternative Options/Attachments are Ordered.

Pricing and Specifications are Recommended only and are Subject to Change without Notice.

Code	Attachment Identifier	Description	List Price Suggested USD (\$)
		Select One Code From Each Required Category	
		BASE MACHINE	
4480E		Compatible with the W170 Windrower only. 1440D - 12.19 m (40 Ft.) Draper Cutting Platform - Dual Knife Drive 5 Bat Plastic Finger Reel Manual Deck Shift Compatible with the W170 Windrower only.	101,370.00
		DESTINATION	
0202		North America United States	In Base Price
0184		Canada	No Added Cost
		OPERATOR'S MANUAL AND DECALS	
		English Operators Manuals are included with all other languages selected.	
0409		English (U.S. / Canada / Australia / New Zealand ONLY) English operator manual and decals.	In Base Price
0413		French (Canada ONLY) French operator manual and decals.	No Added Cost

1440D - 12.19 m (40 Ft.) Draper Cutting Platform - Dual Knife Drive 5 Bat Plastic Finger Reel Manual Deck Shift

Continued

Code	Attachment Identifier	Description	List Price Suggested USD (\$)
		CUTTERBAR	
9220		Spare Knife - 40ft for Double Knife, Coarse Serration	1,474.00
9042		DRIVES Vertical Knife Mounts - LH Designed for SABRE or ZIEGLER vertical knife. Includes template, hardware and some plumbing.	1,464.00
9043		Vertical Knife Mounts - RH Designed for SABRE or ZIEGLER vertical knife. RH includes flow control, template, hardware and some plumbing.	1,464.00
9175		Double Draper Drive Kit For heavy forage and delivery applications	3,825.00
		FEEDING	
9045		Steel End Finger Kit for Reel Suggested for tough, down, tangled, or lodged crop conditions. Includes 3 fingers for one end of the reel. One set is needed for each end of the reel.	384.00
9023		Swath Forming Rods (Center Delivery) Recommended to make a narrower windrow. Typical for grass seed harvest. Standard equipment on 415D with 9 bat reel only.	1,167.00
9075		Top Crop Conveying Auger - 40 Ft When used with the Double Draper Drive, an additional Hydraulic Kit (BE32388) is required. The Top Crop Conveying Auger is not recommended for most crops and conditions. When ordering without double draper drive, case drain kit BE32510 is required. Top Crop Conveying Auger recommended for Windrower use in the following crops/conditions: - Tall bulky over-ripe Canola - Any tall heavy forage crop such as sudan or cane crop types where material flow through the opening is constricted.	7,699.00
9145		End Swath Deflector Rods (For LH End) Recommended when using deck shift to reduce windrow laying on the uncut crop.	412.00
9155		End Swath Deflector Rods (For RH End) Recommended when using deck shift to reduce windrow laying on the uncut crop.	412.00
9165		Draper Extension Kit Recommended for lighter crops to make a more dense windrow. Allows easier harvesting of crop. Kit narrows swath opening by 20" (500mm). Not compatible with double draper drive.	472.00
		FRAME	
9085		Gauge Wheels Compatible with 430D / 1430D, 435D / 1435D, and 440D / 1440D models ONLY. With 25 Ft. and narrower draper platforms, gauge wheels are not compatible or needed. The platform is supported by the traction unit for off ground cutting and by the gauge shoes for on ground cutting.	3,909.00
9008		Weight Box (With Weight) For Transport Less Platform (U.S., Canada, and Mexico Only) Weight Box required to allow transport without platform attached. Weight Box includes hitch for towing slow speed transport behind W150/W155/W170 Windrowers. Requires ordering wiring harness and hitch pin kit (option code 9095 or bundle BE32429) for weight box to	2,003.00

1440D - 12.19 m (40 Ft.) Draper Cutting Platform - Dual Knife Drive 5 Bat Plastic Finger Reel Manual Deck Shift

Continued

Code	Attachment Identifier	Description	List Price Suggested USD (\$)
		FRAMEContinued accommodate towing draper platform.	
9260		Wiring Harness and Hitch Pin for Weight Box Includes wiring harness for weight box to attach lighting for platform when operating on public roadways.	267.00
9270		Stabilizer Wheels / Slow Speed Transport Package Only for 1430D, 1435D, 1440D, 1445D models.	9,331.00
		BALLASTING RECOMMENDATIONS For information on ballasting recommendations, please visit the Ag Sales Manual.	
		For information on valuasting recommendations, piease visit the Ag Sales Manual.	
		ALLIED SUPPLIER INFORMATION	
		ATTACHMENTS FOR FIELD CONVERSION	
	BE32751	Auger Upper Cross Auger - 440D / 1440D	8,369.90
	BE32773	Frame Draper Extension Kit for 1430D, 1435D, 1435D, 1440D, 1445D Narrow Swath Opening up to 20" (500mm).	1,373.90
	BE32741	Stabilize Wheels / Slow Speed Transport Package - 30ft, 35ft, 40ft	10,209.10
	BE32742	Stabilizer Wheels - 1430D, 1435D, 1440D, 1445D Drapers ONLY	4,237.20
	BE32743	Hydraulics Double Draper Drive Kit for Extra Large 50" Draper Depth Headers for W170	4,185.50

1440D - 12.19 m (40 Ft.) Draper Cutting Platform - Dual Knife Drive 5 Bat Plastic Finger Reel Manual Deck Shift Continued THIS PAGE INTENTIONALLY LEFT BLANK

1445D - 13.72 m (45 Ft.) Draper Cutting Platform - Dual Knife 5 Bat Plastic Finger Reel Manual Deck Shift

Equipment for Base Machine

CUTTERBAR:

Double or Single Cut Knife System with Screw Adjustable Knife Hold-downs Full Width Poly Skid Shoes

GUARDS: Pointed profile/double heat treated long point forged steel guards

HEIGHT CONTROL AND FEEDING:
Rigid Cutterbar with Spring Float
41.6 In. Wide (Front to Rear Dimension) Draper
Belts with Speed Sensor and Variable Speed
Adjustable Center Opening Width 2 adjustable
outboard gauge shoes 0 to 4 adjustable inboard
gauge shoes depending on package configuration

REEL

Large 65 In. effective diameter Cam reel with 4 Position Adjustable Cam Release Header Index Automatic Reel and/or Draper Belt Speed Control Hydraulic Reel Position (Fore/Aft and Height)

DRIVES:

Enclosed oil bath knife drive gearcase(s) with
Kevlar Knife Drive Belt(s)

Timed Knife Drives on Dual Knife Machines
Variable Speed Hydraulic Reel Drive Motor
Variable Speed Hydraulic Draper Belt Drive Motors
with Ribbed Drive Rollers
Variable Speed Hydraulic Knife Drive Motor
Single-Point Right Hand Hydraulic connection and
Error Proof Left Hand Hydraulic Line Connections

MISCELLANEOUS:

Road Transport Warning Lights Vertical Crop Divider Rods Operator's Manual Holder under Left End Shield

The Above Specifications are Indicative of the Base Feature Machine only and may Differ if Alternative Options/Attachments are Ordered.

Pricing and Specifications are Recommended only and are Subject to Change without Notice.

Code	Attachment Identifier	Description	List Price Suggested USD (\$)
		Select One Code From Each Required Category	
		BASE MACHINE	
		Compatible with the W170 Windrower only.	
4490E		1445D - 13.72 m (45 Ft.) Draper Cutting Platform - Dual Knife 5 Bat Plastic Finger Reel Manual Deck Shift Compatible with the W170 Windrower only.	104,469.00
		DESTINATION	
0202		North America United States	In Base Price
0184		Canada	No Added Cost
		OPERATOR'S MANUAL AND DECALS	
		English Operators Manuals are included with all other languages selected.	-
0409		English (U.S. / Canada / Australia / New Zealand ONLY) English operator manual and decals.	In Base Price
0413		French (Canada ONLY) French operator manual and decals.	No Added Cost

1445D - 13.72 m (45 Ft.) Draper Cutting Platform - Dual Knife 5 Bat Plastic Finger Reel Manual Deck Shift

Continued

Code	Attachment Identifier	Description	List Price Suggested USD (\$)
		CUTTERBAR	
9210		Spare Knife - 45ft Double Knife Draper, Coarse Serration	1,617.00
		DRIVES	
9042		Vertical Knife Mounts - LH Designed for SABRE or ZIEGLER vertical knife. Includes template, hardware and some plumbing.	1,464.00
9043		Vertical Knife Mounts - RH Designed for SABRE or ZIEGLER vertical knife. RH includes flow control, template, hardware and some plumbing.	1,464.00
9175		Double Draper Drive Kit For heavy forage and delivery applications	3,825.00
		FEEDING	
9045		Steel End Finger Kit for Reel Suggested for tough, down, tangled, or lodged crop conditions. Includes 3 fingers for one end of the reel. One set is needed for each end of the reel.	384.00
9023		Swath Forming Rods (Center Delivery) Recommended to make a narrower windrow. Typical for grass seed harvest. Standard equipment on 415D with 9 bat reel only.	1,167.00
9145		End Swath Deflector Rods (For LH End) Recommended when using deck shift to reduce windrow laying on the uncut crop.	412.00
9155		End Swath Deflector Rods (For RH End) Recommended when using deck shift to reduce windrow laying on the uncut crop.	412.00
9165		Draper Extension Kit Recommended for lighter crops to make a more dense windrow. Allows easier harvesting of crop. Kit narrows swath opening by 20" (500mm). Not compatible with double draper drive.	472.00
		FRAME	
9085		Gauge Wheels Compatible with 430D / 1430D, 435D / 1435D, and 440D / 1440D models ONLY. With 25 Ft. and narrower draper platforms, gauge wheels are not compatible or needed. The platform is supported by the traction unit for off ground cutting and by the gauge shoes for on ground cutting.	3,909.00
9008		Weight Box (With Weight) For Transport Less Platform (U.S., Canada, and Mexico Only) Weight Box required to allow transport without platform attached. Weight Box includes hitch for towing slow speed transport behind W150 / W155 / W170 Windrowers. Requires ordering wiring harness and hitch pin kit (option code 9095 or bundle BE32429) for weight box to accommodate towing draper platform.	2,003.00
9260		Wiring Harness and Hitch Pin for Weight Box Includes wiring harness for weight box to attach lighting for platform when operating on public roadways.	267.00
9270		Stabilizer Wheels / Slow Speed Transport Package Only for 1430D, 1435D, 1440D, 1445D models.	9,331.00

1445D - 13.72 m (45 Ft.) Draper Cutting Platform - Dual Knife 5 Bat Plastic Finger Reel Manual Deck Shift

Continued

Code	Attachment Identifier	Description	List Price Suggested USD (\$)
		BALLASTING RECOMMENDATIONS	
		For information on ballasting recommendations, please visit the Ag Sales Manual.	
		ALLIED SUPPLIER INFORMATION	
		ATTACHMENTS FOR FIELD CONVERSION	
	BE32752	Auger Upper Cross Auger - 1445D	8,369.90
		Frame	
	BE32773	Draper Extension Kit for 1430D, 1435D, 1435D, 1440D, 1445D Narrow Swath Opening up to 20" (500mm).	1,373.90
	BE32742	Stabilizer Wheels - 1430D, 1435D, 1440D, 1445D Drapers ONLY	4,237.20
	BE32743	Hydraulics Double Draper Drive Kit for Extra Large 50" Draper Depth Headers for W170	4,185.50

1445D - 13.72 m (45 Ft.) Draper Cutting Platform - Dual Knife 5 Bat Plastic Finger Reel **Manual Deck Shift** Continued THIS PAGE INTENTIONALLY LEFT BLANK

Windrow Pick Up 639

Equipment for Base Machine

up

Mounting
Pick up with fixed mounting frame for attachment to
8000 or 9000 series SPFH
Multi-coupler for all hydraulic and electric
connections

Automatic header recognition by the SPFH Height-adjustable jack stands

Drive line Standard header drive connection for PTO-shaft Single speed main transmission for the auger and the pick up reel

Drive shaft with radial pin slip clutch Pick up reel overrun clutch

Pick up reel
Pick up with 4 tooth bars
40 teeth / bar
Roller bearing pick up reel
Two skid shoes
Pick up working width 2550 mm (tine to tine)
Tooth working diameter 450 mm
Tooth spacing 65 mm
Stripper diameter 255 mm

Auger Fully-flighted auger with removable/adjustable paddles Flight diameter 560 mm Auger tube diameter 300 mm Length of the auger 2640 mm Compression unit Roller compression unit with rake tines Release of tension with an accumulator Height sensor for the compression unit Automatic auger lifting during reversing Gauge wheels
Two manual folding pneumatic gauge wheels 360° pivoting gauge wheels Easy adjustment of the height without using tools Tire 18.5 x 8.5-8PR Diameter 478 mm Width 210 mm $\,$ Max. load 515 kg Road transport Gauge wheels manual foldable for road transport 360° pivoting gauge wheels automatically locked during transport Counterweights should be in compliance with government road regulations Transport width 3000 mm Miscellaneous Full width trash net completely covering the pick

Code	Attachment Identifier	Description	List Price Suggested USD (\$)
		Select One Code From Each Required Category	
		BASE MACHINE	
0176KM		Windrow Pick Up 639 For adaptation on SPFH 8000 or 9000 series	30,307.00
		DESTINATION	
0184		North America Canada	No Added Cost
0202		United States	In Base Price
		OPERATOR'S MANUAL	
0455		English NA	In Base Price
		SHIPPING PREPARATION	
7705		Shipping Preparation For Container Shipment	In Base Price
		MOUNTING FRAMES	
1040		SPFH 8000 (MY2019 on) series with standard crop flow channel Fits also to SPFH 8100 - 8500 series MY2018 and earlier	No Added Cost

Windrow Pick Up 639 Continued

Code	Attachment Identifier	Description	List Price Suggested USD (\$)
1050		MOUNTING FRAMESContinued SPFH 9000 series with wide crop flow channel Fits also to SPFH 8600 - 8800 series MY2018 and earlier	No Added Cost
		PICK UP	
1100		Standard Picking unit 4.9 mm tines standard angled tooth bar standard bearings standard cam tracks standard spiders 28 mm hexagon shaft Not available for 1050 (SPFH with wide crop flow channel)	No Added Cost
1110		Premium - heavy duty components and Dura Line wear parts 6 mm tines tine support heavy duty u-shaped tooth bar heavy duty bearings heavy duty cam tracks heavy duty spiders 32 mm hexagon shaft heavy duty chains heavy duty auger (=3 mm auger tube, 6mm flights, triangular flight supports) Dura Line auger flight reinforcement strips Dura Line deck plates Dura Line auger strippers	4,704.00
		Dura Line deflector plates Mandatory for 1050 (SPFH with wide crop flow channel) Optional for 1040 (SPFH with standard crop flow channel)	
1250		PICK UP REEL STRIPPERS Standard pick up reel strippers	In Base Price
1260		Pick up reel strippers with plastic sliding blocks Reduces the risk of crop building up behind the strippers in long rye, wheat, triticale as well as very sticky crops	308.00
		HEADER DRIVE CONNECTION	
2421		Standard PTO for SPFH 8000 & 9000 series	No Added Cost
2426		Automatic PTO Coupler for mechanical Header Drive (header side) for 8000 & 9000 series SPFH SPFH also needs to have the option 'automatic PTO coupler for mechanical Header Drive'	673.00
		HEADER DRIVE	
4030		Standard pick up reel transmission	No Added Cost
4035		Dual Header Drive (= hydraulic pick up reel drive) Pick up with auxiliary drive (2nd hydraulic drive for the pick up reel) Only works if the SPFH is equipped with the optional 'Dual Header Drive'	3,476.00

Windrow Pick Up 639 Continued

Code	Attachment Identifier	Description	List Price Suggested USD (\$)
		GAUGE WHEELS	
3200		Manual foldable gauge wheels	No Added Cost
3210		Hydraulic foldable gauge wheels	690.00
		COMPRESSION UNIT	
4210		Roller compression unit with rake tines	No Added Cost
4225		Roller compression unit with alfalfa sheet	939.00
		OPERATOR'S MANUAL AND DECAL KIT	
9013		French as additional language (translation of NA version)	No Added Cost
9037		Spanish as additional language (translation of NA version)	No Added Cost
		LUBRICATION SYSTEM	
8175		Automatic Lubrication system for chains	663.00
		GAUGE WHEELS	
8150		Center gauge wheel	901.00

Windrow Pick Up 639 Continued THIS PAGE INTENTIONALLY LEFT BLANK

Windrow Pick Up 649

Equipment for Base Machine

Mounting Pick up with fixed mounting frame for attachment to 8000 or 9000 series SPFH Multi-coupler for all hydraulic and electric connections Automatic header recognition by the SPFH Height-adjustable jack stands Drive line Standard header drive connection for PTO-shaft Single speed main transmission for the auger and the pick up reel Drive shaft with radial pin slip clutch Pick up reel overrun clutch Pick up reel Pick up 8 tooth bars 28 teeth / bar Roller bearing pick up reel Two skid shoes Pick up working width 3630 mm (tine to tine) Tooth working diameter 450 mm Tooth spacing 65 mm Stripper diameter 255 mm Auger Fully-flighted auger with removable/adjustable paddles Flight diameter 560 mm
Auger tube diameter 300 mm
Length of the auger 3715 mm
Premium - heavy duty components and Dura Line wear parts • 6 mm tines • tine support

• heavy duty u-shaped tooth bar • heavy duty bearings

• heavy duty cam tracks • heavy duty spiders • 32 mm hexagon shaft • heavy duty chains • heavy duty auger (=3 mm auger tube, 6 mm flights, triangular flight supports) • Dura Line auger flight reinforcement strips • Dura Line auger strippers • Dura Line deck plates • Dura Line deflector plates Gauge wheels Two manual folding pneumatic gauge wheels 360° pivoting gauge wheels
Easy adjustment of the height without using tools Tire 18.5 x 8.5-8PR Diameter 478 mm Width 210 mm Max. load 515 kg Road transport Gauge wheels manual foldable for road transport 360° pivoting gauge wheels automatically locked during transport Counterweights should be in compliance with government road regulations Transport width 4090 mm Miscellaneous Full width trash net completely covering the pick up

Code	Attachment Identifier	Description	List Price Suggested USD (\$)
		Select One Code From Each Required Category	
		BASE MACHINE	
0186KM		Windrow Pick Up 649 For adaptation on SPFH 8000 or 9000 series	41,757.00
		DESTINATION	
0184		North America Canada	No Added Cost
0202		United States	In Base Price
		OPERATOR'S MANUAL	
0455		English NA	In Base Price
		SHIPPING PREPARATION	
7705		Shipping Preparation For Container Shipment	In Base Price

Windrow Pick Up 649 Continued

Code	Attachment Identifier	Description MOUNTING FRANCS	List Price Suggested USD (\$)
1040		MOUNTING FRAMES SPFH 8000 (MY2019 on) series with standard crop flow channel	No Added Cost
1050		Fits also to SPFH 8100 - 8500 series MY2018 and earlier SPFH 9000 series with wide crop flow channel Fits also to SPFH 8600 - 8800 series MY2018 and earlier	No Added Cost
		PICK UP REEL STRIPPERS	
1250		Standard pick up reel strippers	In Base Price
1260		Pick up reel strippers with plastic sliding blocks Reduces the risk of crop building up behind the strippers in long rye, wheat, triticale as well as very sticky crops	308.00
		HEADER DRIVE CONNECTION	
2421		Standard PTO for SPFH 8000 & 9000 series	No Added Cost
2426		Automatic PTO Coupler for mechanical Header Drive (header side) for 8000 & 9000 series SPFH SPFH also needs to have the option 'automatic PTO coupler for mechanical Header Drive'	673.00
		HEADER DRIVE	
4030		Standard pick up reel transmission	No Added Cost
4035		Dual Header Drive (= hydraulic pick up reel drive) Pick up with auxiliary drive (2nd hydraulic drive for the pick up reel) Only works if the SPFH is equipped with the optional 'Dual Header Drive'	3,476.00
		GAUGE WHEELS	
3200		Manual foldable gauge wheels	No Added Cost
3210		Hydraulic foldable gauge wheels	690.00
		COMPRESSION UNIT	
4210		Roller compression unit with rake tines	No Added Cost
4225		Roller compression unit with alfalfa sheet	939.00
		OPERATOR'S MANUAL AND DECAL KIT	
9013		French as additional language (translation of NA version)	No Added Cost
9037		Spanish as additional language (translation of NA version)	No Added Cost
		LUBRICATION SYSTEM	
8175		Automatic Lubrication system for chains	663.00
		GAUGE WHEELS	
8150		Center gauge wheel	901.00

Windrow Pick Up 649 Continued

List Price Suggested USD (\$) Attachment Code Identifier Description

GAUGE WHEELS ...Continued...

Windrow Pick Up 649 Continued THIS PAGE INTENTIONALLY LEFT BLANK

Windrow Pick Up 659

Equipment for Base Machine

Mounting Pick up with fixed mounting frame for attachment to 8000 or 9000 series SPFH Multi-coupler for all hydraulic and electric connections Automatic header recognition by the SPFH Height-adjustable jack stands Drive line Standard header drive connection for PTO-shaft Single speed main transmission for the auger and the pick up reel Drive shaft with radial pin slip clutch Pick up reel overrun clutch Pick up reel Pick up 8 tooth bars 32 teeth / bar Roller bearing pick up reel Two skid shoes Pick up working width 4140 mm (tine to tine) Tooth working diameter 450 mm Tooth spacing 65 mm Stripper diameter 255 mm Auger Fully-flighted auger with removable/adjustable paddles Flight diameter 560 mm Auger tube diameter 300 mm Length of the auger 4225 mm Premium - heavy duty components and Dura Line wear parts • 6 mm tines • tine support • heavy duty u-shaped tooth bar

• heavy duty bearings • heavy duty cam tracks • heavy duty spiders • 32 mm hexagon shaft • heavy duty chains • heavy duty auger (=3 mm auger tube, 6 mm flights, triangular flight supports) • Dura Line auger flight reinforcement strips • Dura Line auger strippers • Dura Line deck plates • Dura Line deflector plates Gauge wheels Two manual folding pneumatic gauge wheels 360° pivoting gauge wheels Easy adjustment of the height without using tools Tire 18.5 x 8.5-8PR Diameter 478 mm Width 210 mm $\,$ Max. load 515 kg Road transport Gauge wheels manual foldable for road transport 360° pivoting gauge wheels automatically locked during transport Counterweights should be in compliance with government road regulations Transport width 4590 mm Miscellaneous Full width trash net completely covering the pick up

Code	Attachment Identifier	Description	List Price Suggested USD (\$)
		Select One Code From Each Required Category	l
		BASE MACHINE	
0196KM		Windrow Pick Up 659 For adaptation on SPFH 8000 or 9000 series	45,565.00
		DESTINATION	
0184		North America Canada	No Added Cost
0202		United States	In Base Price
		OPERATOR'S MANUAL	
0455		English NA	In Base Price
		SHIPPING PREPARATION	
7705		Shipping Preparation For Container Shipment	In Base Price

Windrow Pick Up 659 Continued

Code	Attachment Identifier	Description MOUNTING FRANCS	List Price Suggested USD (\$)
1040		MOUNTING FRAMES SPFH 8000 (MY2019 on) series with standard crop flow channel	No Added Cost
1050		Fits also to SPFH 8100 - 8500 series MY2018 and earlier SPFH 9000 series with wide crop flow channel Fits also to SPFH 8600 - 8800 series MY2018 and earlier	No Added Cost
		PICK UP REEL STRIPPERS	
1250		Standard pick up reel strippers	In Base Price
1260		Pick up reel strippers with plastic sliding blocks Reduces the risk of crop building up behind the strippers in long rye, wheat, triticale as well as very sticky crops	308.00
		HEADER DRIVE CONNECTION	
2421		Standard PTO for SPFH 8000 & 9000 series	No Added Cost
2426		Automatic PTO Coupler for mechanical Header Drive (header side) for 8000 & 9000 series SPFH SPFH also needs to have the option 'automatic PTO coupler for mechanical Header Drive'	673.00
		HEADER DRIVE	
4030		Standard pick up reel transmission	No Added Cost
4035		Dual Header Drive (= hydraulic pick up reel drive) Pick up with auxiliary drive (2nd hydraulic drive for the pick up reel) Only works if the SPFH is equipped with the optional 'Dual Header Drive'	3,476.00
		GAUGE WHEELS	
3200		Manual foldable gauge wheels	No Added Cost
3210		Hydraulic foldable gauge wheels	690.00
		COMPRESSION UNIT	
4210		Roller compression unit with rake tines	No Added Cost
4225		Roller compression unit with alfalfa sheet	939.00
		OPERATOR'S MANUAL AND DECAL KIT	
9013		French as additional language (translation of NA version)	No Added Cost
9037		Spanish as additional language (translation of NA version)	No Added Cost
		LUBRICATION SYSTEM	
8175		Automatic Lubrication system for chains	663.00
		GAUGE WHEELS	
8150		Center gauge wheel	901.00

Windrow Pick Up 659 Continued

List Price Suggested USD (\$) Attachment Code Identifier Description

GAUGE WHEELS ...Continued...

Windrow Pick Up 659 Continued THIS PAGE INTENTIONALLY LEFT BLANK

Base machine 696 Rotary Crop Header

Equipment for Base Machine

Rotary crop header with integral mounting frame for attachment to a SPFH Fixed frame (8000 series from MY2019 on) Height-adjustable jack stands Multi-coupler for all hydraulic and electric connections (8000 series) Drive line Single speed main transmission (8000 series) Power is transmitted by closed oil bath gearboxes and safety clutches Liquid cooled friction clutches

Standard header drive connection for PTO-shaft Protection of the main frame Bolt on wear plates underneath the main frame

Mounting

Cutting system

Row-independent cutting system with high-speed cutting rotors
Cuts across the entire working width using enclosed

saw-type rotor blades with replaceable segments Blades coated with tungsten carbide Crop transport

Even bundling and intake of the crop lengthwise to

the chopping unit Optimal quality of cut through compact and clean bundling Optimized intake of down crop thanks to the flat design of the header and aggressive gathering drums Bolt-on easy changeable cleaners on all drums Road transport Outer gathering drums hydraulically foldable for road transport Counterweights should be in compliance with government road regulations Technical specifications Length 1600 mm Overall width $4500\ \mathrm{mm}$ Working width 4500~mmTransport width 3000 mm Height 1400 mm

Code	Attachment Identifier	Description	List Price Suggested USD (\$)
		Select One Code From Each Required Category	
		BASE MACHINE	
0146KM		Base machine 696 Rotary Crop Header Fits also to SPFH 8100 - 8500 series MY2018 and earlier For attachment MY2017 and earlier a special SPFH parts bundle (PDC) is required	93,015.00
		DESTINATION	
0184		Canada	No Added Cost
0202		United States	In Base Price
		OPERATOR'S MANUAL	
0455		English NA	In Base Price
		MOUNTING FRAMES	
1040		SPFH 8000 (MY2019 on) series with standard crop flow channel Fits also to SPFH 8100 - 8500 series MY2018 and earlier For attachment MY2017 and earlier a special SPFH parts bundle (PDC) is required Only for 696, 698 and 690	No Added Cost
		HEADER DRIVE CONNECTION	
2421		Standard PTO for 8000 & 9000 series SPFH	No Added Cost
2426		Automatic PTO Coupler for mechanical Header Drive (header side) for 8000 & 9000 series SPFH SPFH also needs to have the option 'automatic PTO coupler for mechanical Header Drive'	673.00

Base machine 696 Rotary Crop Header Continued

Code	Attachment Identifier	Description	List Price Suggested USD (\$)
		HEADER DRIVE CONNECTIONContinued	
		OPERATOR'S MANUAL AND DECAL KIT	
9013		French as additional language (translation of NA version)	No Added Cost
9037		Spanish as additional language (translation of NA version)	No Added Cost
		AUTOMATIC STEERING SYSTEM	
8410		RowSense - automatic steering system SPFH needs to be at least 'RowSense ready'	2,451.00
		POINTERS	
9355		Fixed crop lifters Includes 12 pc	495.00

Base machine 698 Rotary Crop Header

Equipment for Base Machine

Height 1840 mm

Mounting Rotary crop header with integral mounting frame for attachment to a SPFH Fixed frame (8000 & 9000 series)

Height-adjustable jack stands Multi-coupler for all hydraulic and electric connections (8000 & 9000 series) Drive line Single speed main transmission (8000 & 9000

series) Power is transmitted by closed oil bath gearboxes

and safety clutches Liquid cooled friction clutches

Standard header drive connection for PTO-shaft Protection of the main frame Bolt on wear plates underneath the main frame

Cutting system

Row-independent cutting system with high-speed cutting rotors

Cuts across the entire working width using enclosed saw-type rotor blades with replaceable segments Blades coated with tungsten carbide

Crop transport

Even bundling and intake of the crop lengthwise to the chopping unit Optimal quality of cut through compact and clean bundling Optimized intake of down crop thanks to the flat design of the header and aggressive gathering drums Bolt-on easy changeable cleaners on all drums Road transport Outer gathering drums hydraulically foldable for road transport Counterweights should be in compliance with government road regulations Technical specifications Length 1730 mm Overall width 6000 mm Working width 6000 mm Transport width 3000 mm

Code	Attachment Identifier	Description	List Price Suggested USD (\$)
		Select One Code From Each Required Category	
		BASE MACHINE	
0156KM		Base machine 698 Rotary Crop Header	122,413.00
		DESTINATION	
0184		Canada	No Added Cost
0202		United States	In Base Price
		OPERATOR'S MANUAL	
0455		English NA	In Base Price
		MOUNTING FRAMES	
1040		SPFH 8000 (MY2019 on) series with standard crop flow channel Fits also to SPFH 8100 - 8500 series MY2018 and earlier For attachment MY2017 and earlier a special SPFH parts bundle (PDC) is required Only for 696, 698 and 690	No Added Cost
1050		SPFH 9000 series with wide crop flow channel Fits also to SPFH 8600 - 8800 series MY2018 and earlier For attachment MY2017 and earlier a special SPFH parts bundle (PDC) is required Only for 698 and 690	No Added Cost
		HEADER DRIVE CONNECTION	
2421		Standard PTO for 8000 & 9000 series SPFH	No Added Cost
2426		Automatic PTO Coupler for mechanical Header Drive (header side) for 8000 & 9000 series	673.00

Base machine 698 Rotary Crop Header Continued

Code	Attachment Identifier	Description	List Price Suggested USD (\$)
		HEADER DRIVE CONNECTIONContinued SPFH	
		SPFH also needs to have the option 'automatic PTO coupler for mechanical Header Drive'	
		OPERATOR'S MANUAL AND DECAL KIT	
9013		French as additional language (translation of NA version)	No Added Cost
9037		Spanish as additional language (translation of NA version)	No Added Cost
		ADVANCED HEADER CONTROL	
8210		Advanced Header Control (AHC) - automatic header height control for 8000 & 9000 series SPFH	4,442.00
		SPFH also needs to have the option Advanced Header Control (AHC)	
		AUTOMATIC STEERING SYSTEM	
8410		RowSense - automatic steering system SPFH needs to be at least 'RowSense ready'	2,451.00
		DOINTERS	
9355		POINTERS Eived group lifters	660.00
9300		Fixed crop lifters Includes 16 pc	000.00

Base machine 690 Rotary Crop Header

Equipment for Base Machine

Mounting Rotary crop header with integral mounting frame for attachment to a SPFH Fixed frame (8000 & 9000 series) Height-adjustable jack stands Multi-coupler for all hydraulic and electric connections (8000 & 9000 series) Drive line Single speed main transmission (8000 & 9000 series) Power is transmitted by closed oil bath gearboxes and safety clutches Liquid cooled friction clutches Standard header drive connection for PTO-shaft Protection of the main frame Bolt on wear plates underneath the main frame Cutting system Row-independent cutting system with high-speed cutting rotors

Even bundling and intake of the crop lengthwise to

Crop transport

Cuts across the entire working width using enclosed saw-type rotor blades with replaceable segments Blades coated with tungsten carbide

the chopping unit Optimal quality of cut through compact and clean bundling Optimized intake of down crop thanks to the flat design of the header and aggressive gathering drums Bolt-on easy changeable cleaners on all drums Road transport Outer gathering drums hydraulically foldable for road transport Counterweights should be in compliance with government road regulations Technical specifications Length 1730 mm Overall width 7500 mm Working width $7500\ \mathrm{mm}$ Transport width 3000 mm Height 1840 mm

Code	Attachment Identifier	Description	List Price Suggested USD (\$)
0000		Select One Code From Each Required Category	332 (V)
		BASE MACHINE	
0166KM		Base machine 690 Rotary Crop Header	150,703.00
		DESTINATION	
0184		Canada	No Added Cost
0202		United States	In Base Price
		OPERATOR'S MANUAL	
0455		English NA	In Base Price
		MOUNTING FRAMES	
1040		SPFH 8000 (MY2019 on) series with standard crop flow channel Fits only to SPFH 8300 - 8600 series MY2019 on Fits also to SPFH 8300 - 8500 series MY2018 and earlier For attachment MY2017 and earlier a special SPFH parts bundle (PDC) is required Only for 696, 698 and 690	No Added Cost
1050		SPFH 9000 series with wide crop flow channel Fits also to SPFH 8600 - 8800 series MY2018 and earlier For attachment MY2017 and earlier a special SPFH parts bundle (PDC) is required Only for 698 and 690	No Added Cost
		HEADER DRIVE CONNECTION	
2421		Standard PTO for 8000 & 9000 series SPFH	No Added Cost
2426		Automatic PTO Coupler for mechanical Header Drive (header side) for 8000 & 9000 series	673.00

Base machine 690 Rotary Crop Header Continued

Code	Attachment Identifier	Description	List Price Suggested USD (\$)
		HEADER DRIVE CONNECTIONContinued SPFH SPFH also needs to have the option 'automatic PTO coupler for mechanical Header Drive'	
		OPERATOR'S MANUAL AND DECAL KIT	
9013		French as additional language (translation of NA version)	No Added Cost
9037		Spanish as additional language (translation of NA version)	No Added Cost
		ADVANCED HEADER CONTROL	
8210		Advanced Header Control (AHC) - automatic header height control for 8000 & 9000 series SPFH SPFH also needs to have the option Advanced Header Control (AHC)	4,442.00
		AUTOMATIC STEERING SYSTEM	
8410		RowSense - automatic steering system SPFH needs to be at least 'RowSense ready'	2,451.00
		POINTERS	
9355		Fixed crop lifters	825.00
		Includes 20 pc	

Base machine 692 Rotary Crop Header

Equipment for Base Machine

Mounting

Rotary crop header with integral fixed mounting frame for attachment to 8700, 8800 and 9000 series SPFH SPFH with a wide crop flow channel Height-adjustable jack stands Multi-coupler for all hydraulic and electric connections Drive line Single speed main transmission Power is transmitted by closed oil bath gearboxes and safety clutches Liquid cooled friction clutches Standard header drive connection for PTO-shaft Protection of the main frame Bolt on wear plates underneath the main frame Cutting system Row-independent cutting system with high-speed cutting rotors Cuts across the entire working width using enclosed saw-type rotor blades with replaceable segments Blades coated with tungsten carbide

Even bundling and intake of the crop lengthwise to the chopping unit
Optimal quality of cut through compact and clean bundling
Optimized intake of down crop thanks to the flat design of the header and aggressive gathering drums Bolt-on easy changeable cleaners on all drums Road transport
Outer gathering drums hydraulically foldable for road transport
Counterweights should be in compliance with government road regulations
Technical specifications
Length 1730 mm
Overall width 9000 mm
Working width 9140 mm
Transport width 3300 mm
Height 1840 mm

Crop transport

Code	Attachment Identifier	Description	List Price Suggested USD (\$)
		Select One Code From Each Required Category	
		BASE MACHINE	
0296KM		Base machine 692 Rotary Crop Header	178,464.00
		DESTINATION	
0184		Canada	No Added Cost
0202		United States	In Base Price
		OPERATOR'S MANUAL	
0455		English NA	In Base Price
		MOUNTING FRAMES	
1050		SPFH 9000 series with wide crop flow channel Fits also to SPFH 8600 - 8800 series MY2018 and earlier	No Added Cost
		HEADER DRIVE CONNECTION	
2421		Standard PTO for 8000 & 9000 series SPFH	No Added Cost
2426		Automatic PTO Coupler for mechanical Header Drive (header side) for 8000 & 9000 series SPFH SPFH also needs to have the option 'automatic PTO coupler for mechanical Header Drive'	673.00

OPERATOR'S MANUAL AND DECAL KIT

Base machine 692 Rotary Crop Header Continued

Code	Attachment Identifier	Description	List Price Suggested USD (\$)
9013		OPERATOR'S MANUAL AND DECAL KITContinued French as additional language (translation of NA version)	No Added Cost
9037		Spanish as additional language (translation of NA version)	No Added Cost
8210		ADVANCED HEADER CONTROL Advanced Header Control (AHC) - automatic header height control for 8000 & 9000 series SPFH SPFH also needs to have the option Advanced Header Control (AHC)	4,442.00
8410		AUTOMATIC STEERING SYSTEM RowSense - automatic steering system SPFH needs to be at least 'RowSense ready'	2,451.00
9355		POINTERS Fixed crop lifters Includes 24 pc	990.00

Base machine 676 Rotary Crop Header

Equipment for Base Machine

Mounting
Rotary crop header with integral fixed mounting
frame for attachment to a SPFH
Fits for standard channel width SPFH (up to 75X0,
8500 and 8600 (from MY2019 on))
Height-adjustable jack stands
Multi-coupler for all hydraulic and electric
connections (8000 series)
Drive line
Single speed main transmission (8000 series)

Single speed main transmission (8000 series) Two speed gearbox (7000 series)

Power is transmitted by closed oil bath gearboxes and safety clutches

Two standard main friction clutches

Standard header drive connection for PTO-shaft PTO-shaft 23 splints for SPFH (7000 series)

Cutting system
Row-independent cutting system with high-speed cutting rotors

Cuts across the entire working width using enclosed saw-type rotor blades with replaceable segments

Blades coated with tungsten carbide Crop transport

2410

Even bundling and intake of the crop lengthwise to the chopping unit $% \left(1\right) =\left(1\right) +\left(1\right$

Optimal quality of cut through compact and clean bundling

Two actively driven down crop augers (power end fenders) left- and right-hand side

Road transport
Outer gathering drums hydraulically foldable for

road transport

No Added Cost

Counterweights should be in compliance with government road regulations
Technical specifications

Length 2400 mm Overall width 4600 mm Working width 4500 mm Transport width 2470 mm Height 1320 mm

Code	Attachment Identifier	Description	List Price Suggested USD (\$)
		Select One Code From Each Required Category	
		BASE MACHINE	
1358KM		Base machine 676 Rotary Crop Header	94,249.00
		DESTINATION	
0184		Canada	No Added Cost
0202		United States	In Base Price
		OPERATOR'S MANUAL	
0455		English NA	In Base Price
		MOUNTING FRAMES	
1040		SPFH 8000 (MY2019 on) series standard crop flow channel Fits also to SPFH 8100 - 8500 series MY2018 and earlier	No Added Cost
1015		SPFH 7000 series standard crop flow channel	No Added Cost
		HEADER DRIVE CONNECTION	
2421		Standard PTO for SPFH 8000 & 9000 series	No Added Cost
2426		Automatic PTO Coupler for mechanical Header Drive (header side) for 8000 & 9000 series SPFH SPFH also needs to have the option 'automatic PTO coupler for mechanical Header Drive'	673.00

PTO for SPFH 7000 Series

Base machine 676 Rotary Crop Header Continued

Code	Attachment Identifier	Description	List Price Suggested USD (\$)
		CLUTCH	
3080		Friction clutch	No Added Cost
3081		Liquid-cooled friction clutch	891.00
		OPERATOR'S MANUAL AND DECAL KIT	
9013		French as additional language (translation of NA version)	No Added Cost
9037		Spanish as additional language (translation of NA version)	No Added Cost
		AUTOMATIC STEERING SYSTEM	
8410		RowSense - automatic steering system SPFH needs to be at least 'RowSense ready' For 8000 series SPFH	2,451.00
		POINTERS	
9355		Fixed crop lifters Includes 6 pc	247.00
9812		Height adjustable crop lifters	269.00
9350		Whole crop silage equipment (2 pc.)	214.00

Base machine 778 Rotary Crop Header

Equipment for Base Machine

Mounting

Rotary crop header with integral mounting frame

for attachment to a SPFH Height-adjustable jack stands

Multi-coupler for all hydraulic and electric

connections (8000 & 9000 series)

Drive line

Single speed main transmission (8000 & 9000

series)

Two speed gearbox (7000 series)

Power is transmitted by closed oil bath gearboxes and safety clutches

Two liquid-cooled main friction clutches

Standard header drive connection for PTO-shaft PTO-shaft 23 splints for SPFH (7000 series)

Cutting system

Row-independent cutting system with high-speed cutting rotors

Cuts across the entire working width using enclosed saw-type rotor blades with replaceable segments

Blades coated with tungsten carbide Crop transport

Even bundling and intake of the crop lengthwise to

the chopping unit

Optimal quality of cut through compact and clean

bundling

Optimised intake of down crop thanks to low outside points and aggressive gathering drums Bolt-on easy changeable cleaners on all drums

Road transport

Outer gathering drums hydraulically foldable for

road transport

Counterweights should be in compliance with

government road regulations Technical specifications

Length 2600 mm Overall width 6000 mm

Working width 6000 mm

Transport width 3000 mm

Height 1810 mm

Code	Attachment Identifier	Description	List Price Suggested USD (\$)
		Select One Code From Each Required Category	
		BASE MACHINE	
044CKM		Base machine 778 Rotary Crop Header	125,123.00
		DESTINATION	
0184		Canada	No Added Cost
0202		United States	In Base Price
		OPERATOR'S MANUAL	
0455		English NA	In Base Price
		MOUNTING FRAMES	
1040		SPFH 8000 (MY2019 on) series standard crop flow channel Fits also to SPFH 8100 - 8500 series MY2018 and earlier	No Added Cost
1050		SPFH 9000 series wide crop flow channel Fits also to SPFH 8600 - 8800 series MY2018 and earlier	No Added Cost
1015		SPFH 7000 series standard crop flow channel Fits only to SPFH 73X0 - 75X0 series	No Added Cost
1030		SPFH 7000 series wide crop flow channel	No Added Cost
		HEADER DRIVE CONNECTION	
2421		Standard PTO for SPFH 8000 & 9000 series	No Added Cost
2426		Automatic PTO Coupler for mechanical Header Drive (header side) for 8000 & 9000 series	673.00

Base machine 778 Rotary Crop Header Continued

Code	Attachment Identifier	Description	List Price Suggested USD (\$)
		HEADER DRIVE CONNECTIONContinued SPFH SPFH also needs to have the option 'automatic PTO coupler for mechanical Header Drive'	
2410		PTO for SPFH 7000 Series	No Added Cost
		OPERATOR'S MANUAL AND DECAL KIT	
9013		French as additional language (translation of NA version)	No Added Cost
9037		Spanish as additional language (translation of NA version)	No Added Cost
		ADVANCED HEADER CONTROL	
8210		Advanced Header Control (AHC) - automatic header height control for 8000 & 9000 series SPFH SPFH also needs to have the option Advance Header Control (AHC)	4,442.00
		AUTOMATIC STEERING SYSTEM	
8410		RowSense - automatic steering system SPFH needs to be at least 'RowSense ready' For 9000 series SPFH For 8000 series SPFH	2,451.00
8400		RowSense - automatic steering system for 7000 series SPFH SPFH needs to be at least 'RowSense ready'	2,451.00
		POINTERS	
9355		Fixed crop lifters Includes 8 pc	329.00

Base machine 770 Rotary Crop Header

Equipment for Base Machine

Mounting
Rotary crop header with integral mounting frame
for attachment to a SPFH

Height-adjustable jack stands Multi-coupler for all hydraulic and electric

connections (8000 & 9000 series)

Drive line

Single speed main transmission (8000 & 9000 series)

Power is transmitted by closed oil bath gearboxes and safety clutches

Two liquid-cooled main friction clutches Standard header drive connection for PTO-shaft

Cutting system

Row-independent cutting system with high-speed cutting rotors

Cuts across the entire working width using enclosed saw-type rotor blades with replaceable segments

Blades coated with tungsten carbide

Crop transport

1030

Even bundling and intake of the crop lengthwise to the chopping unit

Optimal quality of cut through compact and clean

bundling

Optimised intake of down crop thanks to low outside points and aggressive gathering drums Bolt-on easy changeable cleaners on all drums

Road transport

Outer gathering drums hydraulically double foldable for road transport

Counterweights should be in compliance with government road regulations

Technical specifications* Length 2780 mm Overall width 7550 mm Working width 7500 mm Transport width 3300 mm*

Height 1520 mm *All dimensions are nominal dimensions. Actual

dimensions may vary from case to case

Code	Attachment Identifier	Description	List Price Suggested USD (\$)
		Select One Code From Each Required Category	
		BASE MACHINE	
0407KM		Base machine 770 Rotary Crop Header	152,982.00
		DESTINATION	
0184		Canada	No Added Cost
0202		United States	In Base Price
		OPERATOR'S MANUAL	
0455		English NA	In Base Price
		MOUNTING FRAMES	
1040		SPFH 8000 (MY2019 on) series standard crop flow channel Fits only to SPFH 8300 - 8600 series MY2019 on Fits also to SPFH 8300 - 8500 series MY2018 and earlier	No Added Cost
1050		SPFH 9000 series wide crop flow channel	No Added Cost

HEADER DRIVE CONNECTION

SPFH 7000 series wide crop flow channel

2421 Standard PTO for SPFH 8000 & 9000 series No Added Cost

2426 Automatic PTO Coupler for mechanical Header Drive (header side) for 8000 & 9000 series

Fits also to SPFH 8600 - 8800 series MY2018 and earlier

673.00

No Added Cost

Base machine 770 Rotary Crop Header Continued

Code	Attachment Identifier	Description	List Price Suggested USD (\$)
		HEADER DRIVE CONNECTIONContinued SPFH SPFH also needs to have the option 'automatic PTO coupler for mechanical Header Drive'	
2410		PTO for SPFH 7000 Series	No Added Cost
		OPERATOR'S MANUAL AND DECAL KIT	
9013		French as additional language (translation of NA version)	No Added Cost
9037		Spanish as additional language (translation of NA version)	No Added Cost
		ADVANCED HEADER CONTROL	
8210		Advanced Header Control (AHC) - automatic header height control for 8000 & 9000 series SPFH SPFH also needs to have the option Advance Header Control (AHC)	4,442.00
		AUTOMATIC STEERING SYSTEM	
8410		RowSense - automatic steering system For 8000 series SPFH For 9000 series SPFH SPFH needs to be at least 'RowSense ready'	2,451.00
8400		RowSense - automatic steering system for 7000 series SPFH SPFH needs to be at least 'RowSense ready'	2,451.00
		POINTERS	
9355		Fixed crop lifters Includes 12 pc	493.00

Base machine 772 Rotary Crop Header

Equipment for Base Machine

Mounting

Rotary crop header with integral mounting frame for attachment to 8700, 8800 and 9000 series SPFH The SPFH 9600 requires the option heavy duty header lift cylinders and the option heavy duty rear axle 11.5t

Height-adjustable jack stands Multi-coupler for all hydraulic and electric connections (8000 & 9000 series)

Drive line

Single speed main transmission (8000 & 9000 series)

Power is transmitted by closed oil bath gearboxes and safety clutches
Two liquid-cooled main friction clutches

Standard header drive connection for PTO-shaft

Cutting system

Row-independent cutting system with high-speed cutting rotors

Cuts across the entire working width using enclosed saw-type rotor blades with replaceable seaments

Blades coated with tungsten carbide Crop transport

2421

Even bundling and intake of the crop lengthwise to

the chopping unit

Optimal quality of cut through compact and clean bundling

Optimised intake of down crop thanks to low outside points and aggressive gathering drums Bolt-on easy changeable cleaners on all drums

Road transport

Double hydraulic folding outer gatherer drums for road transport

No Added Cost

Counterweights should be in compliance with government road regulations

Technical specifications Length 2700 mm Overall width 9050 mm Working width 9000 mm Transport width 3000 mm Height 1980 mm Weight 4150 kg

Code	Attachment Identifier	Description	List Price Suggested USD (\$)
		Select One Code From Each Required Category	
		BASE MACHINE	
0411KM		Base machine 772 Rotary Crop Header	181,153.00
		DESTINATION	
0184		Canada	No Added Cost
0202		United States	In Base Price
		OPERATOR'S MANUAL	
0455		English NA	In Base Price
		MOUNTING FRAMES	
1050		SPFH 9000 series wide crop flow channel Fits also to SPFH 8700 - 8800 series If the 772 is attached to SPFH 9600 the optional heavy duty header lift cylinders and the option rear axle 11.5t are required	No Added Cost
		HEADER DRIVE CONNECTION	
		<u> </u>	

Standard PTO for SPFH 8000 & 9000 series

Base machine 772 Rotary Crop Header Continued

Code	Attachment Identifier	Description	List Price Suggested USD (\$)
2426		HEADER DRIVE CONNECTIONContinued Automatic PTO Coupler for mechanical Header Drive (header side) for 8000 & 9000 series SPFH SPFH also needs to have the option 'automatic PTO coupler for mechanical Header Drive'	673.00
		OPERATOR'S MANUAL AND DECAL KIT	
9013		French as additional language (translation of NA version)	No Added Cost
9037		Spanish as additional language (translation of NA version)	No Added Cost
		ADVANCED HEADER CONTROL	
8210		Advanced Header Control (AHC) - automatic header height control for 8000 & 9000 series SPFH SPFH also needs to have the option Advance Header Control (AHC)	4,442.00
		AUTOMATIC STEERING SYSTEM	
8410		RowSense - automatic steering system SPFH needs to be at least 'RowSense ready' For 9000 series SPFH For 8000 series SPFH	2,451.00
		POINTERS	
9355		Fixed crop lifters Includes 12 pc	493.00

8100 SPFH

Equipment for Base Machine

```
Engine Maximum Power (ECER120) at 2000 rpm: 279 kW
                                                           roll.
(379 PS / 374 hp)
                                                           4 feedroll springs.
Engine Rated Power at 2100 rpm : 251 kW (341PS /
                                                           Infinitely Variable Length of Cut.
                                                           1100 rpm Cutterhead speed.
337 hp)
9L Engine.
                                                           686 mm Cutterhead width.
Permanent fan drive by engine.
                                                           670 mm Cutterhead diameter.
                                                           Remote and automatic knife sharpening system.
Drive System:
Road Mode with Fuel Saving Function (engine rpm to
                                                           Remote and automatic shearbar adjustment.
idle when moving MFL in neutral).
                                                           1800 rpm Accelerator speed.
HD final drives 95:10 gear ratio / 10 wheel studs
                                                           540 mm Accelerator width.
on 335mm circle.
                                                           560 mm Accelerator diameter.
                                                           Spout 210° turning angle.
Premium Cab.
HVAC - Heating, Ventilation and Air Conditioning.
                                                           Electrical System:
Deluxe seat with air suspension.
                                                           200 amp.
                                                           12 V.
Training seat with seat belt.
                                                           1 x 200 A alternator. Number of 12 V - 174 AH 1 wet charged batterie.
CommandTouch Operator Control Console.
Primary cornerpost display unit.
Adjustable steering column and telescopic steering
                                                           12V power outlet (switchable) located in service
wheel.
                                                           room.
Multi-function master control lever integrated in
                                                           3rd party Silage additive pump control port.
12V power outlet located in service room.
seat armrest
                                                           12V power outlet located in toolbox compartment.
Radio Installation Package.
Convenience outlets for power.
Video ready cab.
                                                           Hvdraulics:
JDLink Telematics ready.
                                                           Hydrostatic variable headerdrive, pump size 65cc.
                                                          Hydrostatic variable feedrolldrive.
Single acting hydraulic SCV front.
Automatic header detection via multicoupler.
                                                           Double acting hydraulic SCV front. Standard header drive.
Lighting system:
- 4 * Cab Roof Lights (1, 2 , 7 and 8).
- 2 * Worklight Rail Front.
                                                           Pivoting attaching frame for front end equipment. Header lift cylinders 80mm.
- 2 * Low Beam.
- 2 * High Beam.
  2 * Work light Rear.
                                                           1100 L Diesel tank.
  2* Spout Worklight.
                                                           43 L DEF tank.
  1 * Ladder Lamp.
                                                           20 L Water tank for Handwashing.
  2 * Rotary Beacon light.
  2 * Row finder light.
                                                           MISCELLANEOUS :
- 2 * Position Light Front / Turn Light Front.
                                                           Integrated storage compartment with bracket for
  2 * Tail Light / Stop Light / Turn Light Rear .
                                                           Toolbox.
- 2 * License plate light.
- 1 * Service Light Toolbox.
                                                           Integrated battery compartment with main battery
                                                           switch.
 1 * Service Compartment.
                                                           Auto lubrication system.
Feedroll Housing:
Lower front feed roll with replaceable serrated
4 Feedrolls : 2 upper feedrolls and 2 lower
feedrolls.
Metal Detector intergrated in lower front feed
```

Code	Attachment Identifier	Description	List Price Suggested USD (\$)
		Select One Code From Each Required Category	
2729Z		BASE MACHINE 8100 SPFH	322,396.00

DESTINATION

.

19 November 2019 US & Canada 5-HAY & FORAGE- 1

8100 SPFH

Code	Attachment Identifier	Description	List Price Suggested USD (\$)
		DESTINATIONContinued	
0184		North America Canada EUstage IV engine (FT4) max. 30km/h travel speed allowed in 3-Gear, 40km/h in ProDrive Requires Guidance Ready 1815	1,309.00
0202		United States EUstage IV engine (FT4) max. 30km/h travel speed allowed in 3-Gear, 40km/h in ProDrive	1,309.00
		OPERATOR'S MANUAL AND DECALS	
0409		English	In Base Price
		DACKACE CONFICURATIONS	
0500		PACKAGE CONFIGURATIONS without Package	In Base Price
-		miliouti asings	2000 1 1100
		AG MANAGEMENT SOLUTIONS PACKAGES	
1910		Without I Feature	-5,018.00
1911		"I" ready Note: HarvestLab Sensor from 7000 Series not compatible with 8000 Series SPFH Mass Flow Sensor Factory installed, HarvestLab ready, I decal. Display mounting rail, code 8144 can be ordered in addition, to install a second display.	In Base Price
1912		"I" ready package Mass Flow Sensor and HarvestLab Sensor Factory installed, I decal. Requires HarvestLab 3000, code 8185 Display mounting rail, code 8144 can be ordered in addition, to install a second display.	No Added Cost
1914		"I" complete SF1 Mass Flow Sensor, HarvestLab, StarFire 6000 Receiver SF1 and GreenStar 2630 or Gen 4 4640 Universal Display factory installed, connector cable, I decal Requires HarvestLab 3000, code 8185 Requires StarFire 6000 Receiver, code 1840 Requires one GreenStar 2630 or Gen 4 4640 Universal Display (code 1825, 182D or 182C) Display mounting rail, code 8144 can be ordered in addition, to install a second display.	No Added Cost
		GUIDANCE	
1800		Without Guidance	In Base Price
1815		Guidance Ready Header sensors needs to be ordered separately To use RowSense your header needs to be equipped with RowSense feelers. No Activation required to use Manual RowSense. To use AutoTrac a StarFire 6000 Receiver and a separate AutoTrac activation are required. Manual RowSense Ready and AutoTrac Ready	4,325.00
		DISPLAY	
1823		GreenStar 3 CommandCenter Not compatible with Harvest Doc.	In Base Price

8100 SPFH

Code	Attachment Identifier	Description	List Price Suggested USD (\$)
Code	identinei	DISPLAYContinued	03D (\$)
182D		GreenStar 3 CommandCenter on Armrest and Gen 4 4640 Universal Display GreenStar 3 Command Center Touch Display 18.0 cm (7 in) Gen 4 4640 Universal Display:: Includes a 25.4 cm (10 in) display touch screen Display with Bulkhead Connector, 2 USB Ports, 4 video inputs and Documentation functionality. Enables Wireless Data Transfer in combination with JDLink Connect subscription.	8,495.00
		Supports ISOBUS Implements for Universal Terminal (UT) and Joystick (AUX-N) functionality for Agricultural Industry Electronics Foundation (AEF) conform implements. AutoTrac and Documentation included	
182C		GreenStar 3 2630 Display and Gen 4 4640 Universal Display GreenStar 3 2630 Display 26.0 cm (10in) Gen 4 4640 Universal Display::	13,130.00
		Includes a 25.4 cm (10 in) display touch screen Display with Bulkhead Connector, 2 USB Ports, 4 video inputs and Documentation functionality. Enables Wireless Data Transfer in combination with JDLink Connect subscription.	
		Supports ISOBUS Implements for Universal Terminal (UT) and Joystick (AUX-N) functionality for Agricultural Industry Electronics Foundation (AEF) conform implements. AutoTrac and Documentation included	
		RECEIVER	
1832		Less Receiver	In Base Price
1840		StarFire 6000 Receiver - SF1 Additional locking bracket available to secure the StarFire 6000 Receiver via JDPoint (BPF11074). StarFire 6000 Receiver shipped inside the cab. (R2) Provides access to the no-charge SF1 differential correction signal. SF1 provides +/- 15 cm (+/- 6 in) horizontal pass-to-pass accuracy.	3,895.00
		JDLINK TELEMATICS	
		Machine connectivity functions require cellular coverage. Features with JDLink Connect subscription include (unless otherwise noted): - JDLink machine measurements, Service ADVISOR Remote, Remote Display Access, Wireless Data Transfer, visualized in online and dealer support tools. See Ag Sales Manual for details. Features with JDLink Connect Upgrade subscription include: - Wireless Data Transfer and online tools. Features with JDLink Access + RDA subscription include (unless otherwise noted): - JDLink machine measurements, Service ADVISOR Remote, Remote Display Access, visualized in online and dealer support tools. See Ag Sales Manual for details. Features with JDLink Access subscription include (unless otherwise noted) - JDLink machine measurements, Service ADVISOR Remote, visualized in online and dealer support tools. See Ag Sales Manual for details. Subscription length of contract varies; Subscription renewal required after term of service for continued functionality. Option availability limited by specific geographical regions. Please refer to region and country specific price page section for appropriate order codes.	
1899		JDLink Hardware only - Subscription Not Included Includes JDLink hardware: integrated cab wiring harness, 4G antenna, modular telematics gateway (4G MTG) with Service ADVISOR Remote capability Note: Requires JDLink subscription for JDLink functionality. Note: When GreenStar 3 2630 Display is mounted on cornerpost, Ethernet cable (order from Service parts) is required to connect Display to MTG.	In Base Price
		ACTIVATIONS	
1845		Less Application	In Base Price

8100 SPFH

Code	Attachment Identifier	Description	List Price Suggested USD (\$)
1847		ACTIVATIONSContinued AutoTrac Activation - GreenStar 3 Includes AutoTrac functionality on GreenStar 3 Display or GreenStar 3 CommandCenter only. Requires Guidance Ready, code 1815	3,500.00
1846		AutoTrac Activation and AutoTrac RowSense Activation - GreenStar 3 Includes AutoTrac Activation and AutoTrac RowSense functionality on GreenStar3 2630 Display only. Accuracy is dependent on the receiver signal level. Requires Guidance Ready, code 1815	6,500.00
1860		Gen 4 4640 Premium Subscription 3.0, 1 year This code is required if a 4640 is ordered Includes first year non-transferrable Data Sync, Section Control, AutoTrac RowSense and In-Field Data Sharing applications on the Gen 4 4640 Universal Display. After term use, subscription renewals are purchased through the StellarSupport website. To enable Wireless Data Transfer or Data Sync, a JDLink Connect subscription is required. System accuracy is dependent on the StarFire receiver signal accuracy.	850.00
1000		SEAT	
1220		Deluxe Seat	In Base Price
1221		Premium cloth seat	538.00
1222		Premium leather seat Leather, heated, passively ventilated operator seat with enhanced air suspension, leather instructor seat, and leather wrapped steering wheel.	2,203.00
		RADIO	
1411		Radio Ready Radio Ready with 2 Pre-wired Speakers and Antenna.	In Base Price
1415		Premium Radio Package AM/FM Stereo, MP3 file support via USB port, Remote Controls, USB port in right hand storage console, Auxiliary Input Jack located in right hand storage console, Bluetooth capable including microphone, Integrated Bluetooth Phone Book connection through CommandCenter, Audio-Streaming with compatible Bluetooth devices, Two Speakers, Subwoofer, and External Antenna. Radio is XM ready - XM functionality can be upgraded by purchasing an XM antenna hardware and subscription via your local electric hardware dealers	1,091.00
		MIRRORS	
1310		2 rear view mirrors manually adjustable	In Base Price
1320		2 rear view mirrors electrically adjusted and heated	844.00
		LIGHTING	
1361		4 HIR (infrared) working lights in the cab roof	In Base Price
1378		Premium Lighting Package (LED) Eight cab roof mounted lights: Four overhead LED worklights, two halogen high beam driving lights and two halogen low beam driving lights.	2,121.00

8100 SPFH

Code	Attachment Identifier	Description	List Price Suggested USD (\$)
		TRANSMISSION	
2057		PBST with 30 km/h speed version 3 Speed Transmission (High Torque) Electric Shift & Electric Brake	In Base Price
2063		ProDrive Transmission in 40 km/h version (25 mph) includes engine speed management (road and field mode)	14,907.00
		REAR AXLE	
2210		2WD - Non Powered, non-adjustable axle Available with ProDrive Transmission, code 2063 in US, Canada and Mexico.	In Base Price
2230		4WD - Non-adjustable, Hydro mechanical powered axle	27,595.00
2235		4 WD - ProDrive full ASR non-adjustable, hydro mechanical powered axle Requires ProDrive Transmission code 2063	28,786.00
		ADVANCED HEADER HEIGHT CONTROL	
2400		Without Advanced Header Control Passive Lateral tilt	In Base Price
2415		Advanced Header Control (AHC) Active Lateral Tilt including Float Mode Automatic header height and header tilt control of rotary harvesting units (header following ground contour). Header needs to be ordered with AHC to support this functionality. Lateral Tilt Float Mode for Zürn direct cut header and pick-up headers in Harvest position, self centering in transport position.	4,245.00
		HEADER CONNECTION	
2420		Free Motion U-joint for mechanical Header Drive	In Base Price
2425		Automatic PTO Coupler for mechanical Header Drive Header needs to be ordered also with compatible coupling	673.00
		HEADER DRIVE	
2430		Standard variable header drive	-6,475.00
2431		Dual Header Drive Required when pick-up is equipped with an auxiliary drive (2nd hydraulic drive for the pick-up reel) DUAL HEADER DRIVE MUST BE ORDERED ALSO WITH THE PICK-UP! This option is also mandatory for vertical saw drives installed on a Zuern ProfiCut (for rape seeds)	In Base Price
		DURA LINE CONFIGURATION	
2700		Standard wear machine	In Base Price
2722		Dura Line Premium Recommended if you harvest corn and grass in standard conditions.	5,350.00
		Includes Dura Line coating for: Spiral band, accelerator band. Spout flap, lower spout wear liners, mid spout wear liner, front chute base liner & Smooth Roll	

8100 SPFH

Code	Attachment Identifier	Description	List Price Suggested USD (\$)
		DURA LINE CONFIGURATIONContinued Scraper. Requires Dura Line Plus Shearbar with Grass knives (code 4017) or with Corn knives (code 4018)	
2723		Dura Line Ultimate Requires Dura Line cutterhead knife bracket (code 4070) Requires Dura Line Plus Shearbar with Grass knives (code 4017) or with Corn knives (code 4018) Recommended for very abrasive conditions. Includes Dura Line coating for: Spiral band, accelerator band, front chute base liner and side liner, grass chute, accelerator side wall liners, Smooth Roll Scraper. Spout flap, lower spout wear liners, mid spout wear liner, Transition Front Liners.	7,673.00
		CUTTERHEAD	
4005		40 Knife Bracket Dura-Drum cutterhead Length of Cut 7-26mm 1100 rpm Cutterhead speed	In Base Price
4007		48 Knife Bracket Dura-Drum cutterhead Length of Cut 6-22mm 1100 rpm Cutterhead speed	448.00
4009		56 Knife Bracket Dura-Drum cutterhead Length of Cut 5-19mm 1100 rpm Cutterhead speed	1,018.00
		CUTTERHEAD KNIFE HOLDER	
4060		Standard cutterhead knife holder	In Base Price
4070		Dura Line cutterhead knife holder Provides maximum knife holder wear life.	1,378.00
		CUTTERHEAD KNIFE AND SHEAR BAR	
4010		Grass knives and grass shearbar	In Base Price
4012		Corn knives and corn shearbar	351.00
4017		Grass knives and Dura Line Plus Shearbar Heavy Duty shearbar, designed for all crop usage, longer wear life.	2,199.00
4018		Corn knives and Dura Line Plus Shearbar Heavy Duty shearbar, designed for all crop usage, longer wear life.	2,549.00
		KERNEL PROCESSOR	
3711		Grass Chute Grass Chute Only without drive parts for Kernel Processor	In Base Price

8100 SPFH

	Attachment		List Price Suggested
Code	Identifier	Description	USD (\$)
3713		KERNEL PROCESSORContinued Grass Chute Only , prepared for JD Premium KP Includes mechanical tensioner (KP tensioning drive belt mechanism) and pulley and does not include belt.	1,004.00
		Grass Chute and JD Premium KP -Standard KP housing -Grease Lubrication -240 mm Roll Diameter -32 % Speed Differential	
3738		Grass Chute and JD Premium KP Dura Line Sawtooth 118 / 118 teeth, rear roll reversed	27,059.00
3743		Grass Chute and JD Premium KP Whole Crop 178 / 178 triangle teeth (sawtooth profile)	26,035.00
		SPOUT	
5590		Without Spout Not orderable with Automatic spout positioning (code 8112) Not orderable with Dura Line packages (codes 2721, 2722, 2723)	-5,729.00
5591		Short Flat Spout	-909.00
5594		Long Flat Spout	-172.00
5597		High Arch Spout for 8 Row and Pick up Recommended when side loading into open wagon, trucks or trailers. 10 and 12 row spout extensions are ordered separately.	In Base Price
		HITCH	
6400		Without trailer hitch	In Base Price
		FRONT WHEELS AND TIRES	
670C		3.3m Machine Width 800/70 R42 Mitas SFT CHO Requires Brand Preference code 9679 (Mitas) Requires Rear Tire code 6624, 6612 or 6616	3,127.00
6718		Increased Flexion 800/70 R38 179D Axiobib Front tires; 3.3 m Machine Width Requires brand preference Code 9663 (Michelin) Requires Rear Tire code 6612, 6613, 6616 or 6624	3,286.00
6725		800/70 R38 178D SFT Front tires; 3.3 m Machine Width Requires Brand Preference code 9679 (Mitas) Requires Rear Tire code 6612, 6616 or 6613	In Base Price
6735		Increased Flexion 710/75 R42 176D Axiobib / TM1000HP Front tires; 3.3 m Machine Width Requires Brand Preference code 9663 (Michelin) or code 9670 (Trelleborg) Requires Rear Tire code 6612, 6613, 6616 or 6624	4,633.00

8100 SPFH

Code	Attachment Identifier	Description	List Price Suggested USD (\$)
		FRONT WHEELS AND TIRESContinued	
6785		Over 3.5m Machine Width 520/85 R46 164A8 Agribib2 Michelin (DUAL TIRES) Requires Brand Preference code 9663 (Michelin) Requires Rear Tire code 6613, 6624, 6625, 6616 or 6612	7,800.00
6719		800/70 R38 178D SFT,Wide Stance Front tires; >3.5 m Machine Width: wide stance 120" Requires Brand Preference code 9679 (Mitas) Requires Rear Tire code 6613, 6624, 6625, 6616 or 6612	794.00
6737		Increased Flexion 800/70 R38 179D Axiobib Front tires; >3.5 m Machine Width: wide stance 120" Requires Brand Preference code 9663 (Michelin) Requires Rear Tire code 6613, 6624, 6625, 6616 or 6612	6,831.00
6712		710/70 R42 173D SFT,Wide stance Front tires; > 3.5 m Machine Width: wide stance 120" Requires Brand Preference code 9679 (Mitas) Requires Rear Tire code 6613, 6624, 6625, 6616 or 6612	420.00
670B		Increased Flexion 900/60 R42 186D Axiobib Front tires; >3.5 m Machine Width: wide stance 120" Requires Brand Preference code 9663 (Michelin) Requires Rear Tire code 6613, 6624, 6625, 6616 or 6612	7,474.00
6723		3.5m Machine Width 900/60 R42 180D TM900HP Front tires; 3.5 m Machine Width Requires Brand Preference code 9670 (Trelleborg) Requires Rear Tire code 6612, 6613, 6627, 6626, 6624, 6625, 6636, 6616 or 6615	5,155.00
670A		Increased Flexion 900/60 R42 186D Axiobib Front tires; 3.5 m Machine Width Requires Brand Preference code 9663 (Michelin) Requires Rear Tire code 6612, 6613, 6627, 6626, 6624, 6625, 6636, 6616 or 6615	6,059.00
6721		900/60 R38 178A8 SFT Front tires; 3.5 m Machine Width Requires Brand Preference code 9679 (Mitas) Requires Rear Tire code 6612, 6613, 6627, 6626, 6624, 6625, 6636, 6616 or 6615	126.00
		REAR WHEELS AND TIRES	
6612		620/70 R30 178A8 IMP SFT Requires Brand Preference code 9665 (Mitas)	In Base Price
6624		VF 620/75 R30 Michelin Axiobib 2 172D Requires Brand Preference code 9667 (Michelin)	3,832.00
6613		650/60 R34 159D TM900HP Requires Brand Preference code 9678 (Trelleborg)	2,210.00
6616		IF 650/60 R34 165D Michelin Axiobib Requires Brand Preference code 9663 (Michelin)	4,696.00
6615		710/60 R30 162D SFT Requires Brand Preference code 9665 (Mitas)	336.00

8100 SPFH

Code	Attachment Identifier	Description	List Price Suggested USD (\$)
		REAR WHEELS AND TIRESContinued	
6627		710/60 R30 162D TM900HP Requires Brand Preference code 9678 (Trelleborg)	3,136.00
6626		Very High Flexion 710/60 R30 167D VT-Tractor Requires Brand Preference code 9686 (Bridgestone)	3,490.00
6625		750/65 R26 166D SFT Requires Brand Preference code 9665 (Mitas)	509.00
6636		750/65 R26 166A8 Megaxbib Requires Brand Preference code 9667 (Michelin)	5,111.00
		BALLAST	
		Following weights are available factory installed, please refer to the table in the sales manual	
7300		Without ballasting	In Base Price
7374		4 Sets weight plates ((240kg) - 8 plates in total	1,193.00
7377		7 Sets weight Plates (420kg) - 14 plates in total	2,042.00
7380		10 Sets weight Plates (600kg) - 20 plates in total	2,900.00
7382		12 Sets weight Plates (720kg) - 24 plates in total	3,476.00
7384		14 Sets weight Plates (840kg) - 28 plates in total	4,048.00
		FIRE EXTINGUISHER	
1606		2.5 gallon water fire extinguisher (Amerex Mod 240) and 6kg powder fire extinguisher pressure pre-charged	In Base Price
		OPERATOR'S MANUAL AND DECALS	
9013		French OM as additional language translation of NA version	No Added Cost
9037		Spanish OM as additional language translation of NA version	No Added Cost
9049		Parts Catalog	No Added Cost
		AG MANAGEMENT SOLUTIONS	
8185		HarvestLab 3000	18,250.00
8191		John Deere Constituent Sensing - Forage Bundle Includes a one-time activation through Stellar Support. Requires HarvestLab Sensor Includes fresh and ensiled calibration files for the following crop types. Corn/corn silage: moisture, dry matter, crude protein, starch, NDF, ADF Haylage (Alfalfa): moisture, dry matter, crude protein, sugar NDF, ADF Small grains/small grain silage (whole crop silage): moisture, dry matter, crude protein, sugar, NDF, ADF	3,800.00

8100 SPFH

Code	Attachment Identifier	Description	List Price Suggested USD (\$)
		CONNECTIVITY	
8811		JDLink Connect: 5 Year subscription JDLink Connect: 5 year subscription Promotional subscription A 50 hours JDLink Access temporary subscription is automatically activated by the factory. Enables full John Deere Connected Support capabilities (Remote Display Access, Service Advisor Remote, Expert Alerts, etc.) as well as automated data exchange with the Operations Center (Wireless Data Transfer). Use of this service, and all rights and obligations of John Deere and the Customer (as identified in the applicable agreement), are governed by the terms and conditions outlined in the applicable Services and Software agreements available at www.JohnDeere.com/Agreements. If these terms and conditions are not agreeable do not proceed and do not use the service. Not available with Code 8803	In Base Price
		SEAT	
8122		Leather steering wheel Not available with 1222, automatically included.	145.00
		LIGHTING	
8142		Deluxe Service Light Package Engine compartment back, engine compartment left and right, cutterhead light Not orderable with 8147 Premium service lighting	607.00
8147		Premium service lighting (as LED) Includes LED lights at Engine compartment back, engine compartment left and right, cutterhead light, Replaces 1 standard (halogene) light in service compartment with LED light Not orderable with 8142 Deluxe Service lighting package	689.00
8143		Deluxe Worklight Package Includes 2 fascia lights, 2 worklights lower/ Driving lights lower, 2 worklight rail front, 2 work Light side in addition to base lights Not orderable with 8148 Premium worklight package	649.00
8148		Premium worklight Package (as LED) Includes LED lights: 2 fascia lights, 2 worklights lower/ Driving lights lower, 2 worklight rail front, 2 work Light side, Replaces standard lights with LED lights: 2 work lights rail front, 2 work lights rear, 2 spout work lights, 2 row finder lights. Additional work lights at spout base are only added with Active Fill Control (code 8529)." Not orderable with 8143 Deluxe worklight package	1,301.00
8784		LED beacon lights standard beacon lights will be replaced by LED type	163.00
		OPERATOR'S STATION	
8139		Refrigerator	901.00
8140		Lateral (LH and RH) and rear window wiper and washer	771.00
8144		Display mount rail Includes ethernet harness to connect Display to MTG Required with option 4640 Display (code 182A, 182B, 182C or 182D).	107.00

8100 SPFH

Code	Attachment Identifier	Description	List Price Suggested USD (\$)
		OPERATOR'S STATIONContinued	
8146		Footpegs	206.00
		MISCELLANEOUS	
8710		Air Compressor package includes nozzle, hose, tank	3,669.00
		ADDITIVE APPLICATION SYSTEM	
8801		Additive tank and dosing system, factory installed recommended to use with mass flow sensor Required if water injection is ordered as kit pump, pipes, control on CommandTouch,360LTank	4,346.00
8802		Additive dosing system twin line (ADS - TL) Additive dosing system twin line, 30L tank Requires 8801	1,800.00
		http://dlrdoc.deere.com/sales/salesmanual/en_GB/hay_forage/2017/feature/spfh/crop_delivery/silage_dosing	g_options_8000spfh.html
		FEEDROLLS	
8319		Stone detection system Includes Feedroll dampening System, not orderable with code 8321	3,266.00
8321		Feedroll Dampening System Recommended for long length of Cut	1,283.00
		CUTTERHEAD	
9415		CH recutter floor Spiral floor with replaceable knives (bypacked) Reduces long leaves in dry corn conditions Not available with Dura Line coating	1,455.00
		FEEDROLLS	
9326		Feedroll Sealing Kit (bypacked) For use when harvesting ear corn Includes side feedroll side wall panels	382.00
		KERNEL PROCESSOR	
8376		Electrical Kernel Processor gap adjustment Not with Grass Chute Only or KP ready (not with 3711,3713, 3714)	783.00
8380		Crane for KP removal complete with electric winch Highly recommended when KP is installed	1,274.00
		KERNEL PROCESSOR	
9389		40% Speed differential	698.00

8100 SPFH

Code	Attachment Identifier	Description	List Price Suggested USD (\$)
		KERNEL PROCESSORContinued Pulley and belt bundle bypacked Only available with 3734, 3738, 3743 or 3744	
		SPOUT AND CONTROLS	
8112		Automatic Spout positioning - Active Fill Control Ready	903.00
8535		ProTouch Automatic road / field preparation Requires 8112 Automatic spout positioning	382.00
8117		Spout Camera When this code is selected in combination with 2630 on armrest (code1825) a secondary Display (Motec or additional 2630) on the Display rail is required.	889.00
8529		Active Fill Control (AFC) Includes Rear Unloading functions Requires StarFire Receiver for rear unloading functionality. works in straight line only Includes 2 additional LED work lights at spout base. Replaces standard spout work lights with LED lights". Requires 8112 - Automatic Spout positioning - Active Fill Control Ready. For optional video feed a GS3 2630 Display on Rail or Motec display (attachment section) with video input is required. Requires 5597 - High Arch Spout 8 Row/Pick up.	10,267.00
		SPOUT	
9551		10 Row Extension, High Arch for machines without Active Fill Control Requires 5597 - High Arch Spout 8 Row/Pick up	1,643.00
9554		10 Row Extension, High Arch (bypacked) - for AFC Only available with Active Fill Control , code 8529 with wiring harness extension for Active Fill Control Requires 5597 - High Arch Spout 8 Row/Pick up	2,208.00
		FRONT TIRE BRAND PREFERENCE	
9663		Michelin Brand Preferred - Front Tire	No Added Cost
9670		Trelleborg Brand Preference - Front Tire	No Added Cost
9685		Bridgestone Brand Preference - Front Tire	No Added Cost
9679		Mitas Brand Preference - Front Tire	No Added Cost
		REAR TIRE BRAND PREFERENCE	
9678		Trelleborg Brand Preference - Rear Tire	No Added Cost
9667		Michelin Brand Preference - Rear Tire	No Added Cost
9665		Mitas Brand Preference - Rear Tire	No Added Cost
9686		Bridgestone Brand Preference - Rear Tire	No Added Cost

8100 SPFH

Code	Attachment Identifier	Description	List Price Suggested USD (\$)
		HYDRAULICS	
8602		Hydraulic actuated rear outlet Regular flow 30 l/mn Not orderable with High Flow wagon dump code 8603	1,379.00
8603		High flow hydraulic actuated rear outlet High flow 100 l/mn Not orderable with Hydr. Outlet for wagon dump code 8602	4,861.00
		ENGINE BLOCK HEATER	
8700		110 Volt engine block heater	111.00
		EXHAUST	
8715		Stainless steel exhaust pipe	326.00
		ENGINE STARTING AID	
8702		Ether starting kit	121.00
		ATTACHMENTS FOR FIELD CONVERSION	
	BXE10569	Accessories Retrofit electrical Kernel Processor rolls clearance adjustment Upgrade your kernel processor from manual roll adjustments to electrical adjustments	2,437.60
	BXE10599	Additive Application System Additive Dosing System - High volume (360 I tank) bundle Kit contents all parts to install a high volume system on a machine not equipped with Additive Dosing System (ADS).	5,259.10
	BXE10928	Water injection for grass harvest in heavy and gummy conditions For all 8000 Series From MY19, for all 9000 Series	375.10
	BXE10638	Advanced Header Height Control Advanced Header Control for 8100 - 8600 SPFH models with wagon dump 8100 - 8500 up to MY2018 8100 - 8600 from MY2019	3,410.00
	BXE10603	Advanced Header Control for 8100 - 8600 SPFH models without wagon dump. 8100 - 8500 up to $MY2018$ 8100 - 8600 from $MY2019$	3,410.00
	BXE10598	Ag Management Solutions Packages GreenStar Ready Retrofit kit for all 8000 and 9000 SPFH models Upgrades a "without I feature" machine into a "I ready" level. Contains mass flow sensors, receiver bracket, display and receiver mounting rail and corresponding controller. Not part of this bundle is the HarvestLab bracket specific bundle	889.90

8100 SPFH

			List Price
Code	Attachment Identifier	Description	Suggested USD (\$)
	BXE10574	ATTACHMENTS FOR FIELD CONVERSIONContinued HarvestLab attachment bracket for Gen. 1,4 sensor (up to MY17) Needed to install the HarvestLab sensor and required additionally to BXE10598 GreenStar Ready Retrofit kit, for "without I feature" SPFH NOTE: Works only together with Gen 1,4 HarvestLab sensor, produced up to MY17 For 7000 Series customers keeping their HarvestLab Sensor and using it on a 8000 Series SPFH.	650.10
	BXE10838	HarvestLab attachment bracket for Gen 3000 sensor Needed to install the HarvestLab sensor and required additionally to BXE10598 GreenStar Ready Retrofit kit, for "without I feature" SPFH NOTE: Works only together with Gen 3000 HarvestLab sensor, produced from MY18	1,662.10
	BXE10532	Cutterhead Adjustment shims for cutterhead liners for all 8000 and 9000 SPFH models Kit of adjustment shims with miscellaneous thickness to compensate crop flow wear for spiral band and side walls	265.88
	BXE10542	Recutter screen with knives for cutterhead floor for 8100 - 8600 SPFH models 8100 - 8500 up to MY2018 8100 - 8600 from MY2019 Reduces long leaves in dry corn conditions and is equiped with individually replaceable tungsten carbide coated recutter knives, housed in two quick change cassettes.	1,328.80
	BXE11002	Feedrolls Anti-accumulation kit for all 8000 SPFH model year 2018 and later, or for 9000 SPFH Avoid wrapping of materials around the lower front feedroll and enhance crop flow distribution in the crop flow channel.	550.84
	BXE10945	Stone detection system retrofit-kit for all 8000 SPFH models, or for 9000 SPFH The stone detection retrofit kit can be installed on any 8000 Series SPFH. NOTE: Only if machine is equipped with a feedroll dampening kit.	2,181.30
	BXE10830	Upper feedroll hydraulic dampening kit for 8100-8200 SPFH models A hydraulic feedroll dampening kit is available to ensure the smoothest feeding and an optimal compressed crop mat, even at the highest feeding speeds when chopping for extremely long periods of time.	1,552.10
	BXE10861	Guidance Guidance Ready retrofit kit for 8000 or 9000 SPFH with ProDrive NOTE: - Kit does not contain AutoTrac and RowSense activations - Requires a Display, a StarFire Receiver and an AutoTrac Activation to work - To operate RowSense, the header must be properly equipped To retrofit all 8000 Series SPFH or 9000 Series SPFH	5,804.70
	BXE10635	Guidance Ready retrofit kit for 8000 with Push Button Shift Transmission NOTE: - Kit does not contain AutoTrac and RowSense activations - Requires a Display, a StarFire Receiver and an AutoTrac Activation to work - To operate RowSense, the header must be properly equipped	5,804.70

8100 SPFH

Code	Attachment Identifier	Description	List Price Suggested USD (\$)
		ATTACHMENTS FOR FIELD CONVERSION Continued	
	BXE10609	Kernel Processor Retrofit Kernel Processor drive kit 4 groove For additional information refer to DTAC Solution #103612 Drive device to retrofit a Kernel Processor on a grass only machine If using 32 % or lower speed differential, works for 8100 -8200 SPFH models (MY19) If using 40 % speed differential works for 8100 - 8200 SPFH models With mechanical belt tensioner	1,888.70
	BXE10821	Kernel Processor Accessories 40% speed differential 4-groove pulley and belt to upgrade Kernel Processor with lower speed differential For 8100-8200 SPFH models For additional information refer to DTAC Solution #103612 To increase kernel processors with lower speed differential to 40 % speed differential, install included pulley and belt.	767.80
	BXE10567	Machine Configuration Hydraulic outlet for wagon dump (high flow) for 8100 - 8600 SPFH models 8100 - 8500 up to MY2018 8100 - 8600 from MY2019	2,919.00
	BXE10601	Service Lighting Package Retrofits "Deluxe Service Light" Package. Contents engine compartment back, engine compartment left and right, cutterhead light.	733.70
	BXE10628	Miscellaneous Air compressor retrofit kit for 8100 - 8200 SPFH models For machine up to S.N. 516999, the hose AXE70209 must be ordered separately through the normal parts channel. Kit contains air compressor, hose and a 40-L (10.6-gal.) air reservoir NOTE: For use with Final Tier 4 (FT4) and Tier 3 (T3) 9-L (549-cu in.) engines.	4,439.60
	MC3071KIT151	Monitor + Camera + cable : - 7" TFT-Monitor - 15m system cable - Boardnet Camera (90° horizontal)	See Parts
	BXE10862	Spout 8-row spout extension for heavy grass conditions This heavy-crop 8-row extension has been developed to enhance the crop flow out of the spout in corner conditions such as heavy and sticky grass or alfalfa. This extension is more curved shaped enhancing throughput and trailer filling. For all 8000 Series For all 9000 Series	2,138.40
	BXE10841	Hydraulic folding kit for 12-row extension For all 8000 Series For all 9000 Series NOTE: This kit is required if the SPFH was not equipped ex-factory with this option 8534	875.60

8100 SPFH

Code	Attachment Identifier	Description	List Price Suggested USD (\$)
		ATTACHMENTS FOR FIELD CONVERSION Continued	
	BXE10819	Standalone Kp And Kernelstar 2 Retrofit Kits Stand-alone JD Premium KP DuraLine Sawtooth complete kit for 8100 - 8200 SPFH models Kit contains: 1) Standalone KP with 118 Dura Line saw teeth rolls (rear roll reversed) 2) Equipped with 32 percent differential speed 3) Four groove drive belt 4) Electrical clearance setting	29,764.90
		Note: Refer to Kernel Processor accessories specific page to order mounting parts 8100 - 8500 up to MY2018 8100 - 8200 from MY2019	
	BXE10546	Stand-alone JD Premium KP Whole Crop for 8100 - 8200 SPFH models Kit contains: 1) Standalone KP with with 178 whole crop saw teeth rolls 2) Equipped with 32 percent differential speed 3) Four groove drive belt 4) Electrical clearance setting	27,079.80
		Note: Refer to Kernel Processor accessories specific page to order mounting parts 8100 - 8500 up to MY2018 8100 - 8200 from MY2019	

8200 SPFH

Equipment for Base Machine

```
Engine Maximum Power (ECER120) at 2000 \ensuremath{\text{rpm}} :317 \ensuremath{\text{kW}}
                                                             LOC: Infinitely Variable Length of Cut.
( 431 PS / 425 hp).
Engine Rated Power at 2100 rpm : 295 kW ( 401 PS /
                                                             Cutterhead:
                                                              Cutterhead speed 1100 rpm.
396 hp).
                                                              Cutterhead width / diameter. 686 mm width / 670 mm
9L Engine.
Permanent fan drive by engine.
                                                              diameter.
                                                             Remote & automatic knife sharpening system.
                                                              Remote & automatic shearbar adjustment.
Road Mode with Fuel Saving Function ( engine rpm to
idle when moving MFL in neutral).
                                                             Accelerator:
                                                             Accelerator speed 1800 rpm. Accelerator width / diameter.
HD final drives 95:10 gear ratio / 10 wheel studs
on 335mm circle.
                                                             540 mm width / 560 mm diameter. Spout 210° turning angle.
Operator's Cab: Premium Cab.
HVAC - Heating, Ventilation and Air Conditioning. Deluxe seat with air suspension.
                                                             Electrical System:
Training seat with seat belt.
CommandTouch Operator Control Console.
                                                             200 amp. 12 V .
                                                             1 \times 200 A alternator. Number of 12 V - 174 AH 1 wet charged batterie .
Primary cornerpost display unit.
Adjustable steering column & telescopic steering
                                                              12V power outlet (switchable) located in service
wheel.
Multi-function master control lever integrated in
                                                              room.
                                                             3rd party Silage additive pump control port.
12V power outlet located in service room.
seat armrest
Radio Installation Package.
Convenience outlets for power.
                                                             12V power outlet located in toolbox compartment.
Video ready cab.
JDLink Telematics ready.
                                                             Hydraulics:
Automatic header detection via multicoupler.
                                                             Hydrostatic variable headerdrive, pump size 65cc.
                                                             Hydrostatic variable feedrolldrive.
Single acting hydraulic SCV front.
Lighting system:
  4 * Cab Roof Lights (1, 2 , 7 and 8)
                                                             Double acting hydraulic SCV front.
- 2 * Worklight Rail Front
                                                             Standard header drive.
- 2 * Low Beam
  2 * High Beam
                                                              Chassis:
  2 * Work light Rear
                                                              Pivoting attaching frame for front end equipment.
  2* Spout Worklight
                                                             Header lift cylinders 80mm.
  1 * Ladder Lamp
  2 * Rotary Beacon light
                                                             Tank System:
  2 * Row finder light
                                                              1100 L Diesel tank.
    * Position Light Front / Turn Light Front
                                                              43 L DEF tank.
    * Tail Light / Stop Light / Turn Light Rear
                                                             20 L Water tank for Handwashing.
  2 * License plate light
1 * Service Light Toolbox
                                                             MISCELLANEOUS:
- 1 * Service Compartment.
                                                             Integrated storage compartment with bracket for
                                                              Toolbox.
Feedroll Housing.
                                                              Integrated battery compartment with main battery
Lower front feed roll with replaceable serrated
                                                             switch.
                                                             Auto lubrication system.
bars.
4 Feedrolls.
2 upper feedrolls.
2 lower feedrolls.
Metal Detector intergrated in lower front feed
4 Feedroll Springs.
```

		List Price
Attach	ment	Suggested
Code Identif	er Description	USD (\$)

Select One Code From Each Required Category

BASE MACHINE

2739Z 8200 SPFH 361,670.00

DESTINATION

8200 SPFH

0.4.	Attachment	December 1	List Price Suggested
Code	Identifier	Description	USD (\$)
		DESTINATIONContinued	
0184		North America Canada max. 30km/h travel speed allowed in 3-Gear, 40km/h in ProDrive Requires Guidance Ready 1815 EUstage IV engine (FT4)	1,309.00
0202		United States EUstage IV engine (FT4) max. 30km/h travel speed allowed in 3-Gear, 40km/h in ProDrive	1,309.00
		OPERATOR'S MANUAL AND DECALS	
0409		English	In Base Price
		PACKAGE CONFIGURATIONS	
0500		without Package	In Base Price
0300		Without ackage	III Dase i lice
		AG MANAGEMENT SOLUTIONS PACKAGES	
1910		Without I Feature	-5,018.00
1911		"I" ready Mass Flow Sensor Factory installed, HarvestLab ready, I decal. Display mounting rail, code 8144 can be ordered in addition, to install a second display. Note: HarvestLab Sensor from 7000 Series not compatible with 8000 Series SPFH	In Base Price
1912		"I" ready package Mass Flow Sensor and HarvestLab Sensor Factory installed, I decal. Requires HarvestLab 3000, code 8185 Display mounting rail, code 8144 can be ordered in addition, to install a second display.	No Added Cost
1914		"I" complete SF1 Mass Flow Sensor, HarvestLab, StarFire 6000 Receiver SF1 and GreenStar 2630 or Gen 4 4640 Universal Display factory installed, connector cable, I decal Requires HarvestLab 3000, code 8185 Requires StarFire 6000 Receiver, code 1840 Requires one GreenStar 2630 or Gen 4 4640 Universal Display (code 1825, 182D or 182C) Display mounting rail, code 8144 can be ordered in addition, to install a second display.	No Added Cost
		GUIDANCE	
1800		Without Guidance	In Base Price
1815		Guidance Ready Header sensors needs to be ordered separately To use RowSense your header needs to be equipped with RowSense feelers. No Activation required to use Manual RowSense. To use AutoTrac a StarFire 6000 Receiver and a separate AutoTrac activation are required. Manual RowSense Ready and AutoTrac Ready	4,325.00
		DISPLAY	
1823		GreenStar 3 CommandCenter	In Base Price
		Not compatible with Harvest Doc.	

8200 SPFH

Code	Attachment Identifier	Description	List Price Suggested USD (\$)
Code	identifier	·	030 (\$)
182D		DISPLAYContinued GreenStar 3 CommandCenter on Armrest and Gen 4 4640 Universal Display GreenStar 3 Command Center Touch Display 18.0 cm (7 in) Gen 4 4640 Universal Display:: Includes a 25.4 cm (10 in) display touch screen Display with Bulkhead Connector, 2 USB Ports, 4 video inputs and Documentation functionality. Enables Wireless Data Transfer in combination with JDLink Connect subscription. Supports ISOBUS Implements for Universal Terminal (UT) and Joystick (AUX-N) functionality for Agricultural Industry Electronics Foundation (AEF) conform implements. AutoTrac and Documentation included	8,495.00
182C		GreenStar 3 2630 Display and Gen 4 4640 Universal Display GreenStar 3 2630 Display 26.0 cm (10in) Gen 4 4640 Universal Display: Includes a 25.4 cm (10 in) display touch screen Display with Bulkhead Connector, 2 USB Ports, 4 video inputs and Documentation functionality. Enables Wireless Data Transfer in combination with JDLink Connect subscription. Supports ISOBUS Implements for Universal Terminal (UT) and Joystick (AUX-N) functionality for Agricultural Industry Electronics Foundation (AEF) conform implements. AutoTrac and Documentation included	13,130.00
		RECEIVER	
1832		Less Receiver	In Base Price
1840		StarFire 6000 Receiver - SF1 Additional locking bracket available to secure the StarFire 6000 Receiver via JDPoint (BPF11074). StarFire 6000 Receiver shipped inside the cab. (R2) Provides access to the no-charge SF1 differential correction signal. SF1 provides +/- 15 cm (+/- 6 in) horizontal pass-to-pass accuracy.	3,895.00
		JDLINK TELEMATICS	
		Features with JDLink Connect subscription include (unless otherwise noted): - JDLink machine measurements, Service ADVISOR Remote, Remote Display Access, Wireless Data Transfer, visualized in online and dealer support tools. See Ag Sales Manual for details. Features with JDLink Connect Upgrade subscription include: - Wireless Data Transfer and online tools. Features with JDLink Access + RDA subscription include (unless otherwise noted): - JDLink machine measurements, Service ADVISOR Remote, Remote Display Access, visualized in online and dealer support tools. See Ag Sales Manual for details. Features with JDLink Access subscription include (unless otherwise noted) - JDLink machine measurements, Service ADVISOR Remote, visualized in online and dealer support tools. See Ag Sales Manual for details. Subscription length of contract varies; Subscription renewal required after term of service for continued functionality. Option availability limited by specific geographical regions. Please refer to region and country specific price page section for appropriate order codes. Machine connectivity functions require cellular coverage.	
1899		JDLink Hardware only - Subscription Not Included Includes JDLink hardware: integrated cab wiring harness, 4G antenna, modular telematics gateway (4G MTG) with Service ADVISOR Remote capability Note: Requires JDLink subscription for JDLink functionality. Note: When GreenStar 3 2630 Display is mounted on cornerpost, Ethernet cable (order from Service parts) is required to connect Display to MTG.	In Base Price
		ACTIVATIONS	
1845		Less Application	In Base Price

8200 SPFH

Code	Attachment Identifier	Description	List Price Suggested USD (\$)
1847		ACTIVATIONSContinued AutoTrac Activation - GreenStar 3 Includes AutoTrac functionality on GreenStar 3 Display or GreenStar 3 CommandCenter only. Requires Guidance Ready, code 1815	3,500.00
1846		AutoTrac Activation and AutoTrac RowSense Activation - GreenStar 3 Requires Guidance Ready, code 1815 Includes AutoTrac Activation and AutoTrac RowSense functionality on GreenStar3 2630 Display only. Accuracy is dependent on the receiver signal level.	6,500.00
1860		Gen 4 4640 Premium Subscription 3.0, 1 year Includes first year non-transferrable Data Sync, Section Control, AutoTrac RowSense and In-Field Data Sharing applications on the Gen 4 4640 Universal Display. After term use, subscription renewals are purchased through the StellarSupport website. To enable Wireless Data Transfer or Data Sync, a JDLink Connect subscription is required. System accuracy is dependent on the StarFire receiver signal accuracy. This code is required if a 4640 is ordered	850.00
		SEAT	
1220		Deluxe Seat	In Base Price
1221		Premium cloth seat	538.00
1222		Premium leather seat Leather, heated, passively ventilated operator seat with enhanced air suspension, leather instructor seat, and leather wrapped steering wheel.	2,203.00
		RADIO	
1411		Radio Ready Radio Ready with 2 Pre-wired Speakers and Antenna.	In Base Price
1415		Premium Radio Package AM/FM Stereo, MP3 file support via USB port, Remote Controls, USB port in right hand storage console, Auxiliary Input Jack located in right hand storage console, Bluetooth capable including microphone, Integrated Bluetooth Phone Book connection through CommandCenter, Audio-Streaming with compatible Bluetooth devices, Two Speakers, Subwoofer, and External Antenna. Radio is XM ready - XM functionality can be upgraded by purchasing an XM antenna hardware and subscription via your local electric hardware dealers	1,091.00
		MIRRORS	
1310		2 rear view mirrors manually adjustable	In Base Price
1320		2 rear view mirrors electrically adjusted and heated	844.00
		LIGHTING	
1361		4 HIR (infrared) working lights in the cab roof	In Base Price
1378		Premium Lighting Package (LED) Eight cab roof mounted lights: Four overhead LED worklights, two halogen high beam driving lights and two halogen low beam driving lights.	2,121.00

8200 SPFH

Code	Attachment Identifier	Description	List Price Suggested USD (\$)
		TRANSMISSION	
2057		PBST with 30 km/h speed version 3 Speed Transmission (High Torque) Electric Shift & Electric Brake	In Base Price
2063		ProDrive Transmission in 40 km/h version (25 mph) includes engine speed management (road and field mode)	14,907.00
		REAR AXLE	
2210		2WD - Non Powered, non-adjustable axle Available with ProDrive Transmission, code 2063 in US, Canada and Mexico.	In Base Price
2230		4WD - Non-adjustable, Hydro mechanical powered axle	27,595.00
2235		4 WD - ProDrive full ASR non-adjustable, hydro mechanical powered axle Requires ProDrive Transmission code 2063	28,786.00
		ADVANCED HEADER HEIGHT CONTROL	
2400		Without Advanced Header Control Passive Lateral tilt	In Base Price
2415		Advanced Header Control (AHC) Active Lateral Tilt including Float Mode Automatic header height and header tilt control of rotary harvesting units (header following ground contour). Header needs to be ordered with AHC to support this functionality. Lateral Tilt Float Mode for Zürn direct cut header and pick-up headers in Harvest position, self centering in transport position.	4,245.00
		HEADER CONNECTION	
2420		Free Motion U-joint for mechanical Header Drive	In Base Price
2425		Automatic PTO Coupler for mechanical Header Drive Header needs to be ordered also with compatible coupling	673.00
		HEADER DRIVE	
2430		Standard variable header drive	-6,475.00
2431		Dual Header Drive Required when pick-up is equipped with an auxiliary drive (2nd hydraulic drive for the pick-up reel) DUAL HEADER DRIVE MUST BE ORDERED ALSO WITH THE PICK-UP! This option is	In Base Price
		also mandatory for vertical saw drives installed on a Zuern ProfiCut (for rape seeds) DURA LINE CONFIGURATION	
2700		Standard wear machine	In Base Price
2722		Dura Line Premium Requires Dura Line Plus Shearbar with Grass knives (code 4017) or with Corn knives (code 4018) Recommended if you harvest corn and grass in standard conditions.	5,350.00

8200 SPFH

Code	Attachment Identifier	Description	List Price Suggested USD (\$)
		DURA LINE CONFIGURATIONContinued Includes Dura Line coating for: Spiral band, accelerator band. Spout flap, lower spout wear liners, mid spout wear liner, front chute base liner & Smooth Roll Scraper.	
2723		Dura Line Ultimate Recommended for very abrasive conditions.	7,673.00
		Includes Dura Line coating for: Spiral band, accelerator band, front chute base liner and side liner, grass chute, accelerator side wall liners, Smooth Roll Scraper. Spout flap, lower spout wear liners, mid spout wear liner, Transition Front Liners. Requires Dura Line cutterhead knife bracket (code 4070) Requires Dura Line Plus Shearbar with Grass knives (code 4017) or with Corn knives (code 4018)	
		CUTTERHEAD	
4005		40 Knife Bracket Dura-Drum cutterhead Length of Cut 7-26mm 1100 rpm Cutterhead speed	In Base Price
4007		48 Knife Bracket Dura-Drum cutterhead Length of Cut 6-22mm 1100 rpm Cutterhead speed	448.00
4009		56 Knife Bracket Dura-Drum cutterhead Length of Cut 5-19mm 1100 rpm Cutterhead speed	1,018.00
		CUTTERHEAD KNIFE HOLDER	
4060		Standard cutterhead knife holder	In Base Price
4070		Dura Line cutterhead knife holder Provides maximum knife holder wear life.	1,378.00
		CUTTERHEAD KNIFE AND SHEAR BAR	
4010		Grass knives and grass shearbar	In Base Price
4012		Corn knives and corn shearbar	351.00
4017		Grass knives and Dura Line Plus Shearbar Heavy Duty shearbar, designed for all crop usage, longer wear life.	2,199.00
4018		Corn knives and Dura Line Plus Shearbar Heavy Duty shearbar, designed for all crop usage, longer wear life.	2,549.00
		KERNEL PROCESSOR	
3711		Grass Chute Grass Chute Only without drive parts for Kernel Processor	In Base Price

8200 SPFH

	Attachment		List Price Suggested
Code	Identifier	Description	USD (\$)
3713		KERNEL PROCESSORContinued Grass Chute Only , prepared for JD Premium KP Includes mechanical tensioner (KP tensioning drive belt mechanism) and pulley and does not include belt.	1,004.00
		Grass Chute and JD Premium KP -Standard KP housing -Grease Lubrication -240 mm Roll Diameter -32 % Speed Differential	
3738		Grass Chute and JD Premium KP Dura Line Sawtooth 118 / 118 teeth, rear roll reversed	27,059.00
3743		Grass Chute and JD Premium KP Whole Crop 178 / 178 triangle teeth (sawtooth profile)	26,035.00
		SPOUT	
5590		Without Spout Not orderable with Automatic spout positioning (code 8112) Not orderable with Dura Line packages (codes 2721, 2722, 2723)	-5,729.00
5591		Short Flat Spout	-909.00
5594		Long Flat Spout	-172.00
5597		High Arch Spout for 8 Row and Pick up Recommended when side loading into open wagon, trucks or trailers. 10 and 12 row spout extensions are ordered separately.	In Base Price
		HITCH	
6400		Without trailer hitch	In Base Price
		FRONT WHEELS AND TIRES	
670C		3.3m Machine Width 800/70 R42 Mitas SFT CHO Requires Brand Preference code 9679 (Mitas) Requires Rear Tire code 6624, 6612 or 6616	3,127.00
6718		Increased Flexion 800/70 R38 179D Axiobib Front tires; 3.3 m Machine Width Requires brand preference Code 9663 (Michelin) Requires Rear Tire code 6612, 6613, 6616 or 6624	3,286.00
6725		800/70 R38 178D SFT Front tires; 3.3 m Machine Width Requires Brand Preference code 9679 (Mitas) Requires Rear Tire code 6612, 6616 or 6613	In Base Price
6735		Increased Flexion 710/75 R42 176D Axiobib / TM1000HP Front tires; 3.3 m Machine Width Requires Brand Preference code 9663 (Michelin) or code 9670 (Trelleborg) Requires Rear Tire code 6612, 6613, 6616 or 6624	4,633.00

8200 SPFH

Code	Attachment Identifier	Description	List Price Suggested USD (\$)
		FRONT WHEELS AND TIRESContinued	
6785		Over 3.5m Machine Width 520/85 R46 164A8 Agribib2 Michelin (DUAL TIRES) Requires Brand Preference code 9663 (Michelin) Requires Rear Tire code 6613, 6624, 6625, 6616 or 6612	7,800.00
6719		800/70 R38 178D SFT,Wide Stance Front tires; >3.5 m Machine Width: wide stance 120" Requires Brand Preference code 9679 (Mitas) Requires Rear Tire code 6613, 6624, 6625, 6616 or 6612	794.00
6737		Increased Flexion 800/70 R38 179D Axiobib Front tires; >3.5 m Machine Width: wide stance 120" Requires Brand Preference code 9663 (Michelin) Requires Rear Tire code 6613, 6624, 6625, 6616 or 6612	6,831.00
6712		710/70 R42 173D SFT,Wide stance Front tires; > 3.5 m Machine Width: wide stance 120" Requires Brand Preference code 9679 (Mitas) Requires Rear Tire code 6613, 6624, 6625, 6616 or 6612	420.00
670B		Increased Flexion 900/60 R42 186D Axiobib Front tires; >3.5 m Machine Width: wide stance 120" Requires Brand Preference code 9663 (Michelin) Requires Rear Tire code 6613, 6624, 6625, 6616 or 6612	7,474.00
6723		3.5m Machine Width 900/60 R42 180D TM900HP Front tires; 3.5 m Machine Width Requires Brand Preference code 9670 (Trelleborg) Requires Rear Tire code 6612, 6613, 6627, 6626, 6624, 6625, 6636, 6616 or 6615	5,155.00
670A		Increased Flexion 900/60 R42 186D Axiobib Front tires; 3.5 m Machine Width Requires Brand Preference code 9663 (Michelin) Requires Rear Tire code 6612, 6613, 6627, 6626, 6624, 6625, 6636, 6616 or 6615	6,059.00
6721		900/60 R38 178A8 SFT Front tires; 3.5 m Machine Width Requires Brand Preference code 9679 (Mitas) Requires Rear Tire code 6612, 6613, 6627, 6626, 6624, 6625, 6636, 6616 or 6615	126.00
		REAR WHEELS AND TIRES	
6612		620/70 R30 178A8 IMP SFT Requires Brand Preference code 9665 (Mitas)	In Base Price
6624		VF 620/75 R30 Michelin Axiobib 2 172D Requires Brand Preference code 9667 (Michelin)	3,832.00
6613		650/60 R34 159D TM900HP Requires Brand Preference code 9678 (Trelleborg)	2,210.00
6616		IF 650/60 R34 165D Michelin Axiobib Requires Brand Preference code 9663 (Michelin)	4,696.00
6615		710/60 R30 162D SFT Requires Brand Preference code 9665 (Mitas)	336.00

8200 SPFH

Code	Attachment Identifier	Description	List Price Suggested USD (\$)
		REAR WHEELS AND TIRESContinued	
6627		710/60 R30 162D TM900HP Requires Brand Preference code 9678 (Trelleborg)	3,136.00
6626		Very High Flexion 710/60 R30 167D VT-Tractor Requires Brand Preference code 9686 (Bridgestone)	3,490.00
6625		750/65 R26 166D SFT Requires Brand Preference code 9665 (Mitas)	509.00
6636		750/65 R26 166A8 Megaxbib Requires Brand Preference code 9667 (Michelin)	5,111.00
		BALLAST	
		Following weights are available factory installed, please refer to the table in the sales manual	
7300		Without ballasting	In Base Price
7374		4 Sets weight plates ((240kg) - 8 plates in total	1,193.00
7377		7 Sets weight Plates (420kg) - 14 plates in total	2,042.00
7380		10 Sets weight Plates (600kg) - 20 plates in total	2,900.00
7382		12 Sets weight Plates (720kg) - 24 plates in total	3,476.00
7384		14 Sets weight Plates (840kg) - 28 plates in total	4,048.00
		FIRE EXTINGUISHER	
1606		2.5 gallon water fire extinguisher (Amerex Mod 240) and 6kg powder fire extinguisher pressure pre-charged	In Base Price
		OPERATOR'S MANUAL AND DECALS	
9013		French OM as additional language translation of NA version	No Added Cost
9037		Spanish OM as additional language translation of NA version	No Added Cost
9049		Parts Catalog	No Added Cost
		AG MANAGEMENT SOLUTIONS	
8185		HarvestLab 3000	18,250.00
8191		John Deere Constituent Sensing - Forage Bundle Includes a one-time activation through Stellar Support. Requires HarvestLab Sensor Includes fresh and ensiled calibration files for the following crop types. Corn/corn silage: moisture, dry matter, crude protein, starch, NDF, ADF Haylage (Alfalfa): moisture, dry matter, crude protein, sugar NDF, ADF Small grains/small grain silage (whole crop silage): moisture, dry matter, crude protein, sugar, NDF, ADF	3,800.00

8200 SPFH

Code	Attachment Identifier	Description	List Price Suggested USD (\$)
		CONNECTIVITY	
8811		JDLink Connect: 5 Year subscription JDLink Connect: 5 year subscription Promotional subscription A 50 hours JDLink Access temporary subscription is automatically activated by the factory. Enables full John Deere Connected Support capabilities (Remote Display Access, Service Advisor Remote, Expert Alerts, etc.) as well as automated data exchange with the Operations Center (Wireless Data Transfer). Use of this service, and all rights and obligations of John Deere and the Customer (as identified in the applicable agreement), are governed by the terms and conditions outlined in the applicable Services and Software agreements available at www.JohnDeere.com/Agreements. If these terms and conditions are not agreeable do not proceed and do not use the service. Not available with Code 8803	In Base Price
		SEAT	
8122		Leather steering wheel Not available with 1222, automatically included.	145.00
		LIGHTING	
8142		Deluxe Service Light Package Engine compartment back, engine compartment left and right, cutterhead light Not orderable with 8147 Premium service lighting	607.00
8147		Premium service lighting (as LED) Includes LED lights at Engine compartment back, engine compartment left and right, cutterhead light, Replaces 1 standard (halogene) light in service compartment with LED light Not orderable with 8142 Deluxe Service lighting package	689.00
8143		Deluxe Worklight Package Includes 2 fascia lights, 2 worklights lower/ Driving lights lower, 2 worklight rail front, 2 work Light side in addition to base lights Not orderable with 8148 Premium worklight package	649.00
8148		Premium worklight Package (as LED) Includes LED lights: 2 fascia lights, 2 worklights lower/ Driving lights lower, 2 worklight rail front, 2 work Light side, Replaces standard lights with LED lights: 2 work lights rail front, 2 work lights rear, 2 spout work lights, 2 row finder lights. Additional work lights at spout base are only added with Active Fill Control (code 8529)." Not orderable with 8143 Deluxe worklight package	1,301.00
8784		LED beacon lights standard beacon lights will be replaced by LED type	163.00
		OPERATOR'S STATION	
8139		Refrigerator	901.00
8140		Lateral (LH and RH) and rear window wiper and washer	771.00
8144		Display mount rail Includes ethernet harness to connect Display to MTG Required with option 4640 Display (code 182A, 182B, 182C or 182D).	107.00

8200 SPFH

Code	Attachment Identifier	Description	List Price Suggested USD (\$)
		OPERATOR'S STATIONContinued	
8146		Footpegs	206.00
		MISCELLANEOUS	
8710		Air Compressor package includes nozzle, hose, tank	3,669.00
		ADDITIVE APPLICATION SYSTEM	
8801		Additive tank and dosing system, factory installed Required if water injection is ordered as kit recommended to use with mass flow sensor pump, pipes, control on CommandTouch,360LTank	4,346.00
8802		Additive dosing system twin line (ADS - TL) Additive dosing system twin line, 30L tank Requires 8801	1,800.00
		http://dlrdoc.deere.com/sales/salesmanual/en_GB/hay_forage/2017/feature/spfh/crop_delivery/silage_dosin	g_options_8000spfh.html
		FEEDROLLS	
8319		Stone detection system Includes Feedroll dampening System, not orderable with code 8321	3,266.00
8321		Feedroll Dampening System Recommended for long length of Cut	1,283.00
		CUTTERHEAD	
9415		CH recutter floor Spiral floor with replaceable knives (bypacked) Reduces long leaves in dry corn conditions Not available with Dura Line coating	1,455.00
		FEEDROLLS	
9326		Feedroll Sealing Kit (bypacked) For use when harvesting ear corn Includes side feedroll side wall panels	382.00
		KERNEL PROCESSOR	
8376		Electrical Kernel Processor gap adjustment Not with Grass Chute Only or KP ready (not with 3711,3713, 3714)	783.00
8380		Crane for KP removal complete with electric winch Highly recommended when KP is installed	1,274.00
		KERNEL PROCESSOR	
9389		40% Speed differential	698.00

8200 SPFH

Code	Attachment Identifier	Description	List Price Suggested USD (\$)
		KERNEL PROCESSORContinued Pulley and belt bundle bypacked Only available with 3734, 3738, 3743 or 3744	
		SPOUT AND CONTROLS	
8112		Automatic Spout positioning - Active Fill Control Ready	903.00
8535		ProTouch Automatic road / field preparation Requires 8112 Automatic spout positioning	382.00
8117		Spout Camera When this code is selected in combination with 2630 on armrest (code1825) a secondary Display (Motec or additional 2630) on the Display rail is required.	889.00
8529		Active Fill Control (AFC) Includes 2 additional LED work lights at spout base. Replaces standard spout work lights with LED lights". Requires 8112 - Automatic Spout positioning - Active Fill Control Ready. For optional video feed a GS3 2630 Display on Rail or Motec display (attachment section) with video input is required. Requires 5597 - High Arch Spout 8 Row/Pick up. Includes Rear Unloading functions Requires StarFire Receiver for rear unloading functionality. works in straight line only	10,267.00
		SPOUT	
9551		10 Row Extension, High Arch for machines without Active Fill Control Requires 5597 - High Arch Spout 8 Row/Pick up	1,643.00
9554		10 Row Extension, High Arch (bypacked) - for AFC Only available with Active Fill Control , code 8529 with wiring harness extension for Active Fill Control Requires 5597 - High Arch Spout 8 Row/Pick up	2,208.00
		FRONT TIRE BRAND PREFERENCE	
9663		Michelin Brand Preferred - Front Tire	No Added Cost
9670		Trelleborg Brand Preference - Front Tire	No Added Cost
9685		Bridgestone Brand Preference - Front Tire	No Added Cost
9679		Mitas Brand Preference - Front Tire	No Added Cost
		REAR TIRE BRAND PREFERENCE	
9678		Trelleborg Brand Preference - Rear Tire	No Added Cost
9667		Michelin Brand Preference - Rear Tire	No Added Cost
9665		Mitas Brand Preference - Rear Tire	No Added Cost
9686		Bridgestone Brand Preference - Rear Tire	No Added Cost

8200 SPFH

Code	Attachment Identifier	Description	List Price Suggested USD (\$)
		HYDRAULICS	
8602		Hydraulic actuated rear outlet Regular flow 30 l/mn Not orderable with High Flow wagon dump code 8603	1,379.00
8603		High flow hydraulic actuated rear outlet High flow 100 l/mn Not orderable with Hydr. Outlet for wagon dump code 8602	4,861.00
		ENGINE BLOCK HEATER	
8700		110 Volt engine block heater	111.00
		EXHAUST	
8715		Stainless steel exhaust pipe	326.00
		ENGINE STARTING AID	
8702		Ether starting kit	121.00
		ATTACHMENTS FOR FIELD CONVERSION	
	BXE10569	Accessories Retrofit electrical Kernel Processor rolls clearance adjustment Upgrade your kernel processor from manual roll adjustments to electrical adjustments	2,437.60
	BXE10599	Additive Application System Additive Dosing System - High volume (360 I tank) bundle Kit contents all parts to install a high volume system on a machine not equipped with Additive Dosing System (ADS).	5,259.10
	BXE10928	Water injection for grass harvest in heavy and gummy conditions For all 8000 Series From MY19, for all 9000 Series	375.10
	BXE10638	Advanced Header Height Control Advanced Header Control for 8100 - 8600 SPFH models with wagon dump 8100 - 8500 up to MY2018 8100 - 8600 from MY2019	3,410.00
	BXE10603	Advanced Header Control for 8100 - 8600 SPFH models without wagon dump. 8100 - 8500 up to $MY2018$ 8100 - 8600 from $MY2019$	3,410.00
	BXE10598	Ag Management Solutions Packages GreenStar Ready Retrofit kit for all 8000 and 9000 SPFH models Upgrades a "without I feature" machine into a "I ready" level. Contains mass flow sensors, receiver bracket, display and receiver mounting rail and corresponding controller. Not part of this bundle is the HarvestLab bracket specific bundle	889.90

8200 SPFH

	Attachment		List Price Suggested
Code	Identifier	Description	USD (\$)
	BXE10574	ATTACHMENTS FOR FIELD CONVERSIONContinued HarvestLab attachment bracket for Gen. 1,4 sensor (up to MY17) Needed to install the HarvestLab sensor and required additionally to BXE10598 GreenStar Ready Retrofit kit, for "without I feature" SPFH NOTE: Works only together with Gen 1,4 HarvestLab sensor, produced up to MY17 For 7000 Series customers keeping their HarvestLab Sensor and using it on a 8000 Series SPFH.	650.10
	BXE10838	HarvestLab attachment bracket for Gen 3000 sensor Needed to install the HarvestLab sensor and required additionally to BXE10598 GreenStar Ready Retrofit kit, for "without I feature" SPFH NOTE: Works only together with Gen 3000 HarvestLab sensor, produced from MY18	1,662.10
	BXE10532	Cutterhead Adjustment shims for cutterhead liners for all 8000 and 9000 SPFH models Kit of adjustment shims with miscellaneous thickness to compensate crop flow wear for spiral band and side walls	265.88
	BXE10542	Recutter screen with knives for cutterhead floor for 8100 - 8600 SPFH models 8100 - 8500 up to MY2018 8100 - 8600 from MY2019 Reduces long leaves in dry corn conditions and is equiped with individually replaceable tungsten carbide coated recutter knives, housed in two quick change cassettes.	1,328.80
	BXE11002	Feedrolls Anti-accumulation kit for all 8000 SPFH model year 2018 and later, or for 9000 SPFH Avoid wrapping of materials around the lower front feedroll and enhance crop flow distribution in the crop flow channel.	550.84
	BXE10945	Stone detection system retrofit-kit for all 8000 SPFH models, or for 9000 SPFH The stone detection retrofit kit can be installed on any 8000 Series SPFH. NOTE: Only if machine is equipped with a feedroll dampening kit.	2,181.30
	BXE10830	Upper feedroll hydraulic dampening kit for 8100-8200 SPFH models A hydraulic feedroll dampening kit is available to ensure the smoothest feeding and an optimal compressed crop mat, even at the highest feeding speeds when chopping for extremely long periods of time.	1,552.10
	BXE10861	Guidance Guidance Ready retrofit kit for 8000 or 9000 SPFH with ProDrive NOTE: - Kit does not contain AutoTrac and RowSense activations - Requires a Display, a StarFire Receiver and an AutoTrac Activation to work - To operate RowSense, the header must be properly equipped To retrofit all 8000 Series SPFH or 9000 Series SPFH	5,804.70
	BXE10635	Guidance Ready retrofit kit for 8000 with Push Button Shift Transmission NOTE: - Kit does not contain AutoTrac and RowSense activations - Requires a Display, a StarFire Receiver and an AutoTrac Activation to work - To operate RowSense, the header must be properly equipped	5,804.70

8200 SPFH

Code	Attachment Identifier	Description	List Price Suggested USD (\$)
		ATTACHMENTS FOR FIELD CONVERSION Continued	
	BXE10609	Kernel Processor Retrofit Kernel Processor drive kit 4 groove For additional information refer to DTAC Solution #103612 Drive device to retrofit a Kernel Processor on a grass only machine If using 32 % or lower speed differential, works for 8100 -8200 SPFH models (MY19) If using 40 % speed differential works for 8100 - 8200 SPFH models With mechanical belt tensioner	1,888.70
	BXE10821	Kernel Processor Accessories 40% speed differential 4-groove pulley and belt to upgrade Kernel Processor with lower speed differential For 8100-8200 SPFH models For additional information refer to DTAC Solution #103612 To increase kernel processors with lower speed differential to 40 % speed differential, install included pulley and belt.	767.80
	BXE10567	Machine Configuration Hydraulic outlet for wagon dump (high flow) for 8100 - 8600 SPFH models 8100 - 8500 up to MY2018 8100 - 8600 from MY2019	2,919.00
	BXE10601	Service Lighting Package Retrofits "Deluxe Service Light" Package. Contents engine compartment back, engine compartment left and right, cutterhead light.	733.70
	BXE10628	Miscellaneous Air compressor retrofit kit for 8100 - 8200 SPFH models For machine up to S.N. 516999, the hose AXE70209 must be ordered separately through the normal parts channel. Kit contains air compressor, hose and a 40-L (10.6-gal.) air reservoir NOTE: For use with Final Tier 4 (FT4) and Tier 3 (T3) 9-L (549-cu in.) engines.	4,439.60
	MC3071KIT151	Monitor + Camera + cable : - 7" TFT-Monitor - 15m system cable - Boardnet Camera (90° horizontal)	See Parts
	BXE10862	Spout 8-row spout extension for heavy grass conditions This heavy-crop 8-row extension has been developed to enhance the crop flow out of the spout in corner conditions such as heavy and sticky grass or alfalfa. This extension is more curved shaped enhancing throughput and trailer filling. For all 8000 Series For all 9000 Series	2,138.40
	BXE10841	Hydraulic folding kit for 12-row extension For all 8000 Series For all 9000 Series NOTE: This kit is required if the SPFH was not equipped ex-factory with this option 8534	875.60

8200 SPFH

Code	Attachment Identifier	Description	List Price Suggested USD (\$)
		ATTACHMENTS FOR FIELD CONVERSIONContinued	
	BXE10819	Standalone Kp And Kernelstar 2 Retrofit Kits Stand-alone JD Premium KP DuraLine Sawtooth complete kit for 8100 - 8200 SPFH models Kit contains: 1) Standalone KP with 118 Dura Line saw teeth rolls (rear roll reversed) 2) Equipped with 32 percent differential speed 3) Four groove drive belt 4) Electrical clearance setting	29,764.90
		Note: Refer to Kernel Processor accessories specific page to order mounting parts 8100 - 8500 up to MY2018 8100 - 8200 from MY2019	
	BXE10546	Stand-alone JD Premium KP Whole Crop for 8100 - 8200 SPFH models Kit contains: 1) Standalone KP with with 178 whole crop saw teeth rolls 2) Equipped with 32 percent differential speed 3) Four groove drive belt 4) Electrical clearance setting	27,079.80
		Note : Refer to Kernel Processor accessories specific page to order mounting parts 8100 - 8500 up to MY2018 8100 - 8200 from MY2019	

8300 SPFH

Equipment for Base Machine

Engine Maximum Power (ECER120) at 1800 rpm : 360 kW LOC: Infinitely Variable Length of Cut. (489 PS / 483 hp) Engine Rated Power at 2100 rpm : 333 kW (453 PS / Cutterhead: 447 hp) Cutterhead speed 1100 rpm. Cutterhead width / diameter. 686 mm width / 670 mm diameter. 13,5L Engine. Permanent fan drive by engine. Remote & automatic knife sharpening system. Drive System: Remote & automatic shearbar adjustment. Road Mode with Fuel Saving Function (engine rpm to idle when moving MFL in neutral). Accelerator: Accelerator speed 1800 rpm. Accelerator width / diameter. HD final drives 95:10 gear ratio / 10 wheel studs on 335mm circle. 540 mm width / 560 mm diameter. Spout 210° turning angle. Operator's Cab: Premium Cab. HVAC - Heating, Ventilation and Air Conditioning. Deluxe seat with air suspension. Electrical System: Training seat with seat belt 200 amp. 12 V. CommandTouch Operator Control Console. 1 x 200 A alternator. Number of 12 V - 154 AH 2 wet charged batteries. Primary cornerpost display unit. Adjustable steering column & telescopic steering 12V power outlet (switchable) located in service wheel. Multi-function master control lever integrated in room. 3rd party Silage additive pump control port. 12V power outlet located in service room. seat armrest Radio Installation Package. Convenience outlets for power. 12V power outlet located in toolbox compartment. Video ready cab. JDLink Telematics ready. Hydraulics: Automatic header detection via multicoupler. Hydrostatic variable headerdrive, pump size 65cc. Hydrostatic variable feedrolldrive. Single acting hydraulic SCV front. Lighting system: 4 * Cab Roof Lights (1, 2 , 7 and 8) Double acting hydraulic SCV front. - 2 * Worklight Rail Front Standard header drive. - 2 * Low Beam 2 * High Beam Chassis: 2 * Work light Rear Pivoting attaching frame for front end equipment. 2* Spout Worklight Header lift cylinders 80mm. 1 * Ladder Lamp 2 * Rotary Beacon light Tank System: 2 * Row finder light 1100 L Diesel tank 2 * Position Light Front / Turn Light Front 43 L DEF tank. * Tail Light / Stop Light / Turn Light Rear 20 L Water tank for Handwashing. 2 * License plate light 1 * Service Light Toolbox MISCELLANEOUS: - 1 * Service Compartment. Integrated storage compartment with bracket for Toolbox. Feedroll Housing: Integrated battery compartment with main battery Lower front feed roll with replaceable serrated switch. Auto lubrication system. bars. 4 Feedrolls: 2 upper feedrolls. 2 lower feedrolls. Metal Detector intergrated in lower front feed 4 feedroll springs.

			List Price
	Attachment		Suggested
Code	Identifier	Description	USD (\$)

Select One Code From Each Required Category

BASE MACHINE

2749Z 8300 SPFH 404,531.00

DESTINATION

8300 SPFH

	Attachment		List Price Suggested
Code	Identifier	Description	USD (\$)
		DESTINATIONContinued	
0184		North America Canada EUstage IV engine (FT4) max. 30km/h travel speed allowed in 3-Gear, 40km/h in ProDrive Requires Guidance Ready 1815	1,309.00
0202		United States max. 30km/h travel speed allowed in 3-Gear, 40km/h in ProDrive EUstage IV engine (FT4)	1,309.00
		OPERATOR'S MANUAL AND DECALS	
0409		English	In Base Price
		PACKAGE CONFIGURATIONS	
0500		without Package	In Base Price
		AG MANAGEMENT SOLUTIONS PACKAGES	
1910		Without I Feature	-5,018.00
1911		"I" ready Mass Flow Sensor Factory installed, HarvestLab ready, I decal. Display mounting rail, code 8144 can be ordered in addition, to install a second display. Note: HarvestLab Sensor from 7000 Series not compatible with 8000 Series SPFH	In Base Price
1912		"I" ready package Mass Flow Sensor and HarvestLab Sensor Factory installed, I decal. Requires HarvestLab 3000, code 8185 Display mounting rail, code 8144 can be ordered in addition, to install a second display.	No Added Cost
1914		"I" complete SF1 Mass Flow Sensor, HarvestLab, StarFire 6000 Receiver SF1 and GreenStar 2630 or Gen 4 4640 Universal Display factory installed, connector cable, I decal Requires HarvestLab 3000, code 8185 Requires StarFire 6000 Receiver, code 1840 Requires one GreenStar 2630 or Gen 4 4640 Universal Display (code 1825, 182D or 182C) Display mounting rail, code 8144 can be ordered in addition, to install a second display.	No Added Cost
		GUIDANCE	
1800		Without Guidance	In Base Price
1815		Guidance Ready Manual RowSense Ready and AutoTrac Ready Header sensors needs to be ordered separately To use RowSense your header needs to be equipped with RowSense feelers. No Activation required to use Manual RowSense. To use AutoTrac a StarFire 6000 Receiver and a separate AutoTrac activation are required.	4,325.00
		DISPLAY	
1823		GreenStar 3 CommandCenter	In Base Price
		Not compatible with Harvest Doc.	

8300 SPFH

Code	Attachment Identifier	Description	List Price Suggested USD (\$)
Code	identifier	·	030 (\$)
182D		DISPLAYContinued GreenStar 3 CommandCenter on Armrest and Gen 4 4640 Universal Display GreenStar 3 Command Center Touch Display 18.0 cm (7 in) Gen 4 4640 Universal Display:: Includes a 25.4 cm (10 in) display touch screen Display with Bulkhead Connector, 2 USB Ports, 4 video inputs and Documentation functionality. Enables Wireless Data Transfer in combination with JDLink Connect subscription. Supports ISOBUS Implements for Universal Terminal (UT) and Joystick (AUX-N) functionality for Agricultural Industry Electronics Foundation (AEF) conform implements. AutoTrac and Documentation included	8,495.00
182C		GreenStar 3 2630 Display and Gen 4 4640 Universal Display GreenStar 3 2630 Display 26.0 cm (10in) Gen 4 4640 Universal Display: Includes a 25.4 cm (10 in) display touch screen Display with Bulkhead Connector, 2 USB Ports, 4 video inputs and Documentation functionality. Enables Wireless Data Transfer in combination with JDLink Connect subscription. Supports ISOBUS Implements for Universal Terminal (UT) and Joystick (AUX-N) functionality for Agricultural Industry Electronics Foundation (AEF) conform implements. AutoTrac and Documentation included	13,130.00
		RECEIVER	
1832		Less Receiver	In Base Price
1840		StarFire 6000 Receiver - SF1 Additional locking bracket available to secure the StarFire 6000 Receiver via JDPoint (BPF11074). StarFire 6000 Receiver shipped inside the cab. (R2) Provides access to the no-charge SF1 differential correction signal. SF1 provides +/- 15 cm (+/- 6 in) horizontal pass-to-pass accuracy.	3,895.00
		JDLINK TELEMATICS	
		Features with JDLink Connect subscription include (unless otherwise noted): - JDLink machine measurements, Service ADVISOR Remote, Remote Display Access, Wireless Data Transfer, visualized in online and dealer support tools. See Ag Sales Manual for details. Features with JDLink Connect Upgrade subscription include: - Wireless Data Transfer and online tools. Features with JDLink Access + RDA subscription include (unless otherwise noted): - JDLink machine measurements, Service ADVISOR Remote, Remote Display Access, visualized in online and dealer support tools. See Ag Sales Manual for details. Features with JDLink Access subscription include (unless otherwise noted) - JDLink machine measurements, Service ADVISOR Remote, visualized in online and dealer support tools. See Ag Sales Manual for details. Subscription length of contract varies; Subscription renewal required after term of service for continued functionality. Option availability limited by specific geographical regions. Please refer to region and country specific price page section for appropriate order codes. Machine connectivity functions require cellular coverage.	
1899		JDLink Hardware only - Subscription Not Included Includes JDLink hardware: integrated cab wiring harness, 4G antenna, modular telematics gateway (4G MTG) with Service ADVISOR Remote capability Note: Requires JDLink subscription for JDLink functionality. Note: When GreenStar 3 2630 Display is mounted on cornerpost, Ethernet cable (order from Service parts) is required to connect Display to MTG.	In Base Price
		ACTIVATIONS	
1845		Less Application	In Base Price

8300 SPFH

Code	Attachment Identifier	Description	List Price Suggested USD (\$)
1847		ACTIVATIONSContinued AutoTrac Activation - GreenStar 3 Includes AutoTrac functionality on GreenStar 3 Display or GreenStar3 CommandCenter only. Requires Guidance Ready, code 1815	3,500.00
1846		AutoTrac Activation and AutoTrac RowSense Activation - GreenStar 3 Includes AutoTrac Activation and AutoTrac RowSense functionality on GreenStar3 2630 Display only. Accuracy is dependent on the receiver signal level. Requires Guidance Ready, code 1815	6,500.00
1860		Gen 4 4640 Premium Subscription 3.0, 1 year This code is required if a 4640 is ordered Includes first year non-transferrable Data Sync, Section Control, AutoTrac RowSense and In-Field Data Sharing applications on the Gen 4 4640 Universal Display. After term use, subscription renewals are purchased through the StellarSupport website. To enable Wireless Data Transfer or Data Sync, a JDLink Connect subscription is required. System accuracy is dependent on the StarFire receiver signal accuracy.	850.00
		SEAT	
1220		Deluxe Seat	In Base Price
1221		Premium cloth seat	538.00
1222		Premium leather seat Leather, heated, passively ventilated operator seat with enhanced air suspension, leather instructor seat, and leather wrapped steering wheel.	2,203.00
		RADIO	
1411		Radio Ready Radio Ready with 2 Pre-wired Speakers and Antenna.	In Base Price
1415		Premium Radio Package AM/FM Stereo, MP3 file support via USB port, Remote Controls, USB port in right hand storage console, Auxiliary Input Jack located in right hand storage console, Bluetooth capable including microphone, Integrated Bluetooth Phone Book connection through CommandCenter, Audio-Streaming with compatible Bluetooth devices, Two Speakers, Subwoofer, and External Antenna. Radio is XM ready - XM functionality can be upgraded by purchasing an XM antenna hardware and subscription via your local electric hardware dealers	1,091.00
		MIRRORS	
1310		2 rear view mirrors manually adjustable	In Base Price
1320		2 rear view mirrors electrically adjusted and heated	844.00
		LIGHTING	
1361		4 HIR (infrared) working lights in the cab roof	In Base Price
1378		Premium Lighting Package (LED) Eight cab roof mounted lights: Four overhead LED worklights, two halogen high beam driving lights and two halogen low beam driving lights.	2,121.00

8300 SPFH

Code	Attachment Identifier	Description	List Price Suggested USD (\$)
		TRANSMISSION	
2057		PBST with 30 km/h speed version 3 Speed Transmission (High Torque) Electric Shift & Electric Brake	In Base Price
2063		ProDrive Transmission in 40 km/h version (25 mph) includes engine speed management (road and field mode)	14,907.00
		REAR AXLE	
2210		2WD - Non Powered, non-adjustable axle Available with ProDrive Transmission, code 2063 in US, Canada and Mexico.	In Base Price
2230		4WD - Non-adjustable, Hydro mechanical powered axle	27,595.00
2235		4 WD - ProDrive full ASR non-adjustable, hydro mechanical powered axle Requires ProDrive Transmission code 2063	28,786.00
		ADVANCED HEADER HEIGHT CONTROL	
2400		Without Advanced Header Control Passive Lateral tilt	In Base Price
2415		Advanced Header Control (AHC) Active Lateral Tilt including Float Mode Automatic header height and header tilt control of rotary harvesting units (header following ground contour). Header needs to be ordered with AHC to support this functionality. Lateral Tilt Float Mode for Zürn direct cut header and pick-up headers in Harvest position, self centering in transport position.	4,245.00
		HEADER CONNECTION	
2420		Free Motion U-joint for mechanical Header Drive	In Base Price
2425		Automatic PTO Coupler for mechanical Header Drive Header needs to be ordered also with compatible coupling	673.00
		HEADER DRIVE	
2430		Standard variable header drive	-6,475.00
2431		Dual Header Drive Required when pick-up is equipped with an auxiliary drive (2nd hydraulic drive for the pick-up reel) DUAL HEADER DRIVE MUST BE ORDERED ALSO WITH THE PICK-UP! This option is also mandatory for vertical saw drives installed on a Zuern ProfiCut (for rape seeds)	In Base Price
		DURA LINE CONFIGURATION	
2700		Standard wear machine	In Base Price
2722		Dura Line Premium Recommended if you harvest corn and grass in standard conditions.	5,350.00
		Includes Dura Line coating for: Spiral band, accelerator band. Spout flap, lower spout wear liners, mid spout wear liner, front chute base liner & Smooth Roll	

8300 SPFH

Code	Attachment Identifier	Description	List Price Suggested USD (\$)
		DURA LINE CONFIGURATIONContinued	
		Scraper. Requires Dura Line Plus Shearbar with Grass knives (code 4017) or with Corn knives (code 4018)	
2723		Dura Line Ultimate Recommended for very abrasive conditions.	7,673.00
		Includes Dura Line coating for: Spiral band, accelerator band, front chute base liner and side liner, grass chute, accelerator side wall liners, Smooth Roll Scraper. Spout flap, lower spout wear liners, mid spout wear liner, Transition Front Liners. Requires Dura Line Plus Shearbar with Grass knives (code 4017) or with Corn knives (code 4018) Requires Dura Line cutterhead knife bracket (code 4070)	
		CUTTERHEAD	
4005		40 Knife Bracket Dura-Drum cutterhead Length of Cut 7-26mm 1100 rpm Cutterhead speed	In Base Price
4007		48 Knife Bracket Dura-Drum cutterhead Length of Cut 6-22mm 1100 rpm Cutterhead speed	448.00
4009		56 Knife Bracket Dura-Drum cutterhead Length of Cut 5-19mm 1100 rpm Cutterhead speed	1,018.00
4008		56 Knife Bracket Dura-Drum cutterhead Length of Cut 4-17mm 1200 rpm Cutterhead Speed	1,018.00
		CUTTERHEAD KNIFE HOLDER	
4060		Standard cutterhead knife holder	In Base Price
4070		Dura Line cutterhead knife holder Provides maximum knife holder wear life.	1,378.00
		CUTTERHEAD KNIFE AND SHEAR BAR	
4010		Grass knives and grass shearbar	In Base Price
4012		Corn knives and corn shearbar	351.00
4017		Grass knives and Dura Line Plus Shearbar Heavy Duty shearbar, designed for all crop usage, longer wear life.	2,199.00
4018		Corn knives and Dura Line Plus Shearbar Heavy Duty shearbar, designed for all crop usage, longer wear life.	2,549.00
		KERNEL PROCESSOR	

8300 SPFH

Code	Attachment Identifier	Description	List Price Suggested USD (\$)
		KERNEL PROCESSORContinued	
3714		Grass Chute Grass Chute Only, prepared for JD XStream KP In U.S. and Canada, Xstream KP must be ordered under its own base code Hydraulic KP belt tensioner (KP tensioning drive belt mechanism) and machine preparation for oil lubrication (oil reservoir and lines). Includes drive pulley on blower shaft. Does not include KP drive belt. Also capable for JD Premium KP installation. Requires Hydraulic KP belt tensioner 8381. Requires Air Compressor 8710	5,524.00
3711		Grass Chute Only without drive parts for Kernel Processor	In Base Price
3713		Grass Chute Only , prepared for JD Premium KP Includes mechanical tensioner (KP tensioning drive belt mechanism) and pulley and does not include belt. If a hydraulic KP belt tensioner is required please order code 8381.	1,004.00
		Grass Chute and JD Premium KP -Standard KP housing -Grease Lubrication -240 mm Roll Diameter -32 % Speed Differential	
3738		Grass Chute and JD Premium KP Dura Line Sawtooth 118 / 118 teeth, rear roll reversed	27,059.00
3743		Grass Chute and JD Premium KP Whole Crop 178 / 178 triangle teeth (sawtooth profile)	26,035.00
		SPOUT	
5590		Without Spout Not orderable with Automatic spout positioning (code 8112) Not orderable with Dura Line packages (codes 2721, 2722, 2723)	-5,729.00
5591		Short Flat Spout	-909.00
5594		Long Flat Spout	-172.00
5597		High Arch Spout for 8 Row and Pick up Recommended when side loading into open wagon, trucks or trailers. 10 and 12 row spout extensions are ordered separately.	In Base Price
		HITCH	
6400		Without trailer hitch	In Base Price
		FRONT WHEELS AND TIRES	

8300 SPFH

Code	Attachment Identifier	Description	List Price Suggested USD (\$)
		FRONT WHEELS AND TIRESContinued	
670C		3.3m Machine Width 800/70 R42 Mitas SFT CHO Requires Brand Preference code 9679 (Mitas) Requires Rear Tire code 6624, 6612 or 6616	3,127.00
6718		Increased Flexion 800/70 R38 179D Axiobib Front tires; 3.3 m Machine Width Requires brand preference Code 9663 (Michelin) Requires Rear Tire code 6612, 6613, 6616 or 6624	3,286.00
6725		800/70 R38 178D SFT Front tires; 3.3 m Machine Width Requires Brand Preference code 9679 (Mitas) Requires Rear Tire code 6612, 6616 or 6613	In Base Price
6735		Increased Flexion 710/75 R42 176D Axiobib / TM1000HP Front tires; 3.3 m Machine Width Requires Brand Preference code 9663 (Michelin) or code 9670 (Trelleborg) Requires Rear Tire code 6612, 6613, 6616 or 6624	4,633.00
6785		Over 3.5m Machine Width 520/85 R46 164A8 Agribib2 Michelin (DUAL TIRES) Requires Brand Preference code 9663 (Michelin) Requires Rear Tire code 6613, 6624, 6625, 6616 or 6612	7,800.00
6719		800/70 R38 178D SFT,Wide Stance Front tires; >3.5 m Machine Width: wide stance 120" Requires Brand Preference code 9679 (Mitas) Requires Rear Tire code 6613, 6624, 6625, 6616 or 6612	794.00
6737		Increased Flexion 800/70 R38 179D Axiobib Front tires; >3.5 m Machine Width: wide stance 120" Requires Brand Preference code 9663 (Michelin) Requires Rear Tire code 6613, 6624, 6625, 6616 or 6612	6,831.00
6712		710/70 R42 173D SFT,Wide stance Front tires; >3.5 m Machine Width: wide stance 120" Requires Brand Preference code 9679 (Mitas) Requires Rear Tire code 6613, 6624, 6625, 6616 or 6612	420.00
670B		Increased Flexion 900/60 R42 186D Axiobib Front tires; >3.5 m Machine Width: wide stance 120" Requires Brand Preference code 9663 (Michelin) Requires Rear Tire code 6613, 6624, 6625, 6616 or 6612	7,474.00
6723		3.5m Machine Width 900/60 R42 180D TM900HP Front tires; 3.5 m Machine Width Requires Brand Preference code 9670 (Trelleborg) Requires Rear Tire code 6612, 6613, 6627, 6626, 6624, 6625, 6636, 6616 or 6615	5,155.00
670A		Increased Flexion 900/60 R42 186D Axiobib Front tires; 3.5 m Machine Width Requires Brand Preference code 9663 (Michelin) Requires Rear Tire code 6612, 6613, 6627, 6626, 6624, 6625, 6636, 6616 or 6615	6,059.00

8300 SPFH

Continued

Code	Attachment Identifier	Description	List Price Suggested USD (\$)
6721		FRONT WHEELS AND TIRESContinued 900/60 R38 178A8 SFT Front tires; 3.5 m Machine Width Requires Brand Preference code 9679 (Mitas) Requires Rear Tire code 6612, 6613, 6627, 6626, 6624, 6625, 6636, 6616 or 6615	126.00
		REAR WHEELS AND TIRES	
6612		620/70 R30 178A8 IMP SFT Requires Brand Preference code 9665 (Mitas)	In Base Price
6624		VF 620/75 R30 Michelin Axiobib 2 172D Requires Brand Preference code 9667 (Michelin)	3,832.00
6613		650/60 R34 159D TM900HP Requires Brand Preference code 9678 (Trelleborg)	2,210.00
6616		IF 650/60 R34 165D Michelin Axiobib Requires Brand Preference code 9663 (Michelin)	4,696.00
6615		710/60 R30 162D SFT Requires Brand Preference code 9665 (Mitas)	336.00
6627		710/60 R30 162D TM900HP Requires Brand Preference code 9678 (Trelleborg)	3,136.00
6626		Very High Flexion 710/60 R30 167D VT-Tractor Requires Brand Preference code 9686 (Bridgestone)	3,490.00
6625		750/65 R26 166D SFT Requires Brand Preference code 9665 (Mitas)	509.00
6636		750/65 R26 166A8 Megaxbib Requires Brand Preference code 9667 (Michelin)	5,111.00
		BALLAST	
7000		Following weights are available factory installed, please refer to the table in the sales manual	
7300		Without ballasting	In Base Price
7374		4 Sets weight plates ((240kg) - 8 plates in total	1,193.00
7377		7 Sets weight Plates (420kg) - 14 plates in total	2,042.00
7380		10 Sets weight Plates (600kg) - 20 plates in total	2,900.00
7382		12 Sets weight Plates (720kg) - 24 plates in total	3,476.00
7384		14 Sets weight Plates (840kg) - 28 plates in total	4,048.00
		FIRE EXTINGUISHER	
1606		2.5 gallon water fire extinguisher (Amerex Mod 240) and 6kg powder fire extinguisher pressure pre-charged	In Base Price

OPERATOR'S MANUAL AND DECALS

8300 SPFH

Code	Attachment Identifier	Description	List Price Suggested USD (\$)
9013		OPERATOR'S MANUAL AND DECALSContinued French OM as additional language translation of NA version	No Added Cost
9037		Spanish OM as additional language translation of NA version	No Added Cost
9049		Parts Catalog	No Added Cost
		AG MANAGEMENT SOLUTIONS	
8185		HarvestLab 3000	18,250.00
8191		John Deere Constituent Sensing - Forage Bundle Includes a one-time activation through Stellar Support. Requires HarvestLab Sensor Includes fresh and ensiled calibration files for the following crop types. Corn/corn silage: moisture, dry matter, crude protein, starch, NDF, ADF Haylage (Alfalfa): moisture, dry matter, crude protein, sugar NDF, ADF Small grains/small grain silage (whole crop silage): moisture, dry matter, crude protein, sugar, NDF, ADF	3,800.00
		CONNECTIVITY	
8811		JDLink Connect 5 Year subscription JDLink Connect: 5 year subscription Promotional subscription A 50 hours JDLink Access temporary subscription is automatically activated by the factory. Enables full John Deere Connected Support capabilities (Remote Display Access, Service Advisor Remote, Expert Alerts, etc.) as well as automated data exchange with the Operations Center (Wireless Data Transfer). Use of this service, and all rights and obligations of John Deere and the Customer (as identified in the applicable agreement), are governed by the terms and conditions outlined in the applicable Services and Software agreements available at www.JohnDeere.com/Agreements. If these terms and conditions are not agreeable do not proceed and do not use the service. Not available with Code 8803	In Base Price
		SEAT	
8122		Leather steering wheel Not available with 1222, automatically included.	145.00
		LIGHTING	
8142		Deluxe Service Light Package Engine compartment back, engine compartment left and right, cutterhead light Not orderable with 8147 Premium service lighting	607.00
8147		Premium service lighting (as LED) Includes LED lights at Engine compartment back, engine compartment left and right, cutterhead light, Replaces 1 standard (halogene) light in service compartment with LED light Not orderable with 8142 Deluxe Service lighting package	689.00
8143		Deluxe Worklight Package Includes 2 fascia lights, 2 worklights lower/ Driving lights lower, 2 worklight rail front, 2 work	649.00

8300 SPFH

Code	Attachment Identifier	Description	List Price Suggested USD (\$)
		LIGHTINGContinued Light side in addition to base lights Not orderable with 8148 Premium worklight package	
148		Premium worklight Package (as LED) Includes LED lights: 2 fascia lights, 2 worklights lower/ Driving lights lower, 2 worklight rail front, 2 work Light side, Replaces standard lights with LED lights: 2 work lights rail front, 2 work lights rear, 2 spout work lights, 2 row finder lights. Additional work lights at spout base are only added with Active Fill Control (code 8529)." Not orderable with 8143 Deluxe worklight package	1,301.00
784		LED beacon lights standard beacon lights will be replaced by LED type	163.00
		OPERATOR'S STATION	
139		Refrigerator	901.00
40		Lateral (LH and RH) and rear window wiper and washer	771.00
144		Display mount rail Includes ethernet harness to connect Display to MTG Required with option 4640 Display (code 182A, 182B, 182C or 182D).	107.00
146		Footpegs	206.00
424		HEADER DRIVE Heavy Duty Header Drive Pump Size 85cc. Recommended for 12 row ear corn headers, wide draper headers, Zürn direct cut headers and corn headers with stalkchopper.	860.00
		MISCELLANEOUS	
710		Air Compressor package includes nozzle, hose, tank	3,669.00
		ADDITIVE APPLICATION SYSTEM	
801		Additive tank and dosing system, factory installed recommended to use with mass flow sensor pump, pipes, control on CommandTouch,360LTank Required if water injection is ordered as kit	4,346.00
302		Additive dosing system twin line (ADS - TL) Additive dosing system twin line, 30L tank Requires 8801	1,800.00
		http://dlrdoc.deere.com/sales/salesmanual/en_GB/hay_forage/2017/feature/spfh/crop_delivery/silage_d	osing_options_8000s
		FEEDROLLS	
319		Stone detection system Includes Feedroll dampening System, not orderable with code 8321	3,266.00

8300 SPFH

Code	Attachment Identifier	Description	List Price Suggested USD (\$)
8321		FEEDROLLSContinued Feedroll Dampening System Recommended for long length of Cut	1,283.00
9415		CUTTERHEAD CH recutter floor Spiral floor with replaceable knives (bypacked) Reduces long leaves in dry corn conditions Not available with Dura Line coating	1,455.00
9326		FEEDROLLS Feedroll Sealing Kit (bypacked) For use when harvesting ear corn Includes side feedroll side wall panels	382.00
8376		KERNEL PROCESSOR Electrical Kernel Processor gap adjustment Not with Grass Chute Only or KP ready (not with 3711,3713, 3714)	783.00
8380		Crane for KP removal complete with electric winch Highly recommended when KP is installed	1,274.00
8381		Hydraulic KP belt tensioner	1,852.00
9389		KERNEL PROCESSOR 40% Speed differential Pulley and belt bundle bypacked Only available with 3734, 3738, 3743 or 3744	698.00
		SPOUT AND CONTROLS	
8112		Automatic Spout positioning - Active Fill Control Ready	903.00
8535		ProTouch Automatic road / field preparation Requires 8112 Automatic spout positioning	382.00
8117		Spout Camera When this code is selected in combination with 2630 on armrest (code1825) a secondary Display (Motec or additional 2630) on the Display rail is required.	889.00
8529		Active Fill Control (AFC) Includes Rear Unloading functions Requires StarFire Receiver for rear unloading functionality. works in straight line only Includes 2 additional LED work lights at spout base. Replaces standard spout work lights with LED lights". Requires 8112 - Automatic Spout positioning - Active Fill Control Ready. For optional video feed a GS3 2630 Display on Rail or Motec display (attachment section) with video input is required. Requires 5597 - High Arch Spout 8 Row/Pick up.	10,267.00

8300 SPFH

Code	Attachment Identifier	Description	List Price Suggested USD (\$)
9551		SPOUT 10 Row Extension, High Arch for machines without Active Fill Control Requires 5597 - High Arch Spout 8 Row/Pick up	1,643.00
9554		10 Row Extension, High Arch (bypacked) - for AFC with wiring harness extension for Active Fill Control Requires 5597 - High Arch Spout 8 Row/Pick up Only available with Active Fill Control, code 8529	2,208.00
		FRONT TIRE BRAND PREFERENCE	
9663		Michelin Brand Preferred - Front Tire	No Added Cost
9670		Trelleborg Brand Preference - Front Tire	No Added Cost
9685		Bridgestone Brand Preference - Front Tire	No Added Cost
9679		Mitas Brand Preference - Front Tire	No Added Cost
		REAR TIRE BRAND PREFERENCE	
9678		Trelleborg Brand Preference - Rear Tire	No Added Cost
9667		Michelin Brand Preference - Rear Tire	No Added Cost
9665		Mitas Brand Preference - Rear Tire	No Added Cost
9686		Bridgestone Brand Preference - Rear Tire	No Added Cost
		HYDRAULICS	
8602		Hydraulic actuated rear outlet Regular flow 30 l/mn Not orderable with High Flow wagon dump code 8603	1,379.00
8603		High flow hydraulic actuated rear outlet High flow 100 l/mn Not orderable with Hydr. Outlet for wagon dump code 8602	4,861.00
		ENGINE DI OCK HEATED	
8700		ENGINE BLOCK HEATER 110 Volt engine block heater	111.00
		EXHAUST	
8715		Stainless steel exhaust pipe	326.00
		ENGINE STARTING AID	
8702		Ether starting kit	121.00
		ATTACHMENTS FOR FIELD CONVERSION	
	BXE10569	Accessories Retrofit electrical Kernel Processor rolls clearance adjustment Upgrade your kernel processor from manual roll adjustments to electrical adjustments	2,437.60

8300 SPFH

Code	Attachment Identifier	Description	List Price Suggested USD (\$)
		ATTACHMENTS FOR FIELD CONVERSIONContinued	
	BXE10599	Additive Application System Additive Dosing System - High volume (360 l tank) bundle Kit contents all parts to install a high volume system on a machine not equipped with Additive Dosing System (ADS).	5,259.10
	BXE10928	Water injection for grass harvest in heavy and gummy conditions For all 8000 Series From MY19, for all 9000 Series	375.10
	BXE10638	Advanced Header Height Control Advanced Header Control for 8100 - 8600 SPFH models with wagon dump 8100 - 8500 up to MY2018 8100 - 8600 from MY2019	3,410.00
	BXE10603	Advanced Header Control for 8100 - 8600 SPFH models without wagon dump. 8100 - 8500 up to MY2018 8100 - 8600 from MY2019	3,410.00
	BXE10598	Ag Management Solutions Packages GreenStar Ready Retrofit kit for all 8000 and 9000 SPFH models Upgrades a "without I feature" machine into a "I ready" level. Contains mass flow sensors, receiver bracket, display and receiver mounting rail and corresponding controller. Not part of this bundle is the HarvestLab bracket specific bundle	889.90
	BXE10574	HarvestLab attachment bracket for Gen. 1,4 sensor (up to MY17) Needed to install the HarvestLab sensor and required additionally to BXE10598 GreenStar Ready Retrofit kit, for "without I feature" SPFH NOTE: Works only together with Gen 1,4 HarvestLab sensor, produced up to MY17 For 7000 Series customers keeping their HarvestLab Sensor and using it on a 8000 Series SPFH.	650.10
	BXE10838	HarvestLab attachment bracket for Gen 3000 sensor Needed to install the HarvestLab sensor and required additionally to BXE10598 GreenStar Ready Retrofit kit, for "without I feature" SPFH NOTE: Works only together with Gen 3000 HarvestLab sensor, produced from MY18	1,662.10
	BXE10532	Cutterhead Adjustment shims for cutterhead liners for all 8000 and 9000 SPFH models Kit of adjustment shims with miscellaneous thickness to compensate crop flow wear for spiral band and side walls	265.88
	BXE10542	Recutter screen with knives for cutterhead floor for 8100 - 8600 SPFH models 8100 - 8500 up to MY2018 8100 - 8600 from MY2019 Reduces long leaves in dry corn conditions and is equiped with individually replaceable tungsten carbide coated recutter knives, housed in two quick change cassettes.	1,328.80
	BXE11002	Feedrolls Anti-accumulation kit for all 8000 SPFH model year 2018 and later, or for 9000 SPFH Avoid wrapping of materials around the lower front feedroll and enhance crop flow distribution in the crop flow channel.	550.84

8300 SPFH

Code	Attachment Identifier	Description	List Price Suggested USD (\$)
	BXE10945	ATTACHMENTS FOR FIELD CONVERSIONContinued Stone detection system retrofit-kit for all 8000 SPFH models, or for 9000 SPFH The stone detection retrofit kit can be installed on any 8000 Series SPFH. NOTE: Only if machine is equipped with a feedroll dampening kit.	2,181.30
	BXE10831	Upper feedroll hydraulic dampening kit for 8300-8600 SPFH models A hydraulic feedroll dampening kit is available to ensure the smoothest feeding and an optimal compressed crop mat, even at the highest feeding speeds when chopping for extremely long periods of time.	1,552.10
	BXE10861	Guidance Guidance Ready retrofit kit for 8000 or 9000 SPFH with ProDrive NOTE: - Kit does not contain AutoTrac and RowSense activations - Requires a Display, a StarFire Receiver and an AutoTrac Activation to work - To operate RowSense, the header must be properly equipped To retrofit all 8000 Series SPFH or 9000 Series SPFH	5,804.70
	BXE10635	Guidance Ready retrofit kit for 8000 with Push Button Shift Transmission NOTE: - Kit does not contain AutoTrac and RowSense activations - Requires a Display, a StarFire Receiver and an AutoTrac Activation to work - To operate RowSense, the header must be properly equipped	5,804.70
	BXE10610	Kernel Processor Retrofit Kernel Processor drive kit 6 groove For additional information refer to DTAC Solution #103612 Drive device to retrofit a Kernel Processor on a grass only machine If using 32 % or lower speed differential, works for 8300 -8600 SPFH models (MY19) If using 40 % speed differential works for 8300 - 8600 SPFH models (MY19) With mechanical belt tensioner	2,240.70
	BXE10822	Kernel Processor Accessories 40% speed differential 6-groove pulley and belt to upgrade Kernel Processor with lower speed differential For 8300- 8500 SPFH models up to MY2018 For 8300- 8600 SPFH models from MY2019 Note: in case of retrofitting 40 % speed differential kit, on a 8300 - 8500 SPFH until MY18 a 6- groove belt is mandatory. But as they are already equipped with 4-groove drive line for lower speed differential, the complete drive line needs to be exchanged to 6-groove drive line i.e. BXE10610, 6-groove belt AXE52471, 6-groove pulleys HXE99770, HXE91997 and HXE91998. With MY19, 8300 to 8600 models are equipped with 6-groove belt and pulley. To increase kernel processors with lower speed differential to 40 % speed differential, install included pulley and belt For additional information refer to DTAC Solution #103612	767.80
	HXE88935	6 groove drive pulley required with hydraulic tensioner NOTE: following additional parts are required, 1 x HXE88930, 1 x 49M7014, 3 x 19M10449 Drive device to retrofit a Kernel Processor on a grass only machine for 8300 - 8600 SPFH models (from MY2019) Required with BXE10833 For additional information refer to DTAC Solution #103612	828.23
	BXE10567	Machine Configuration Hydraulic outlet for wagon dump (high flow) for 8100 - 8600 SPFH models 8100 - 8500 up to MY2018 8100 - 8600 from MY2019	2,919.00

8300 SPFH

Code	Attachment Identifier	Description	List Price Suggested USD (\$)
	BXE10601	ATTACHMENTS FOR FIELD CONVERSIONContinued Service Lighting Package Retrofits "Deluxe Service Light" Package. Contents engine compartment back, engine compartment left and right, cutterhead light.	733.70
	BXE10629	Miscellaneous Air compressor retrofit kit for 8300 - 8600 SPFH models, or 9600 SPFH For machine up to S.N. 516999, the hose AXE70209 must be ordered separately through the normal parts channel. Kit contains air compressor, hose and a 40-L (10.6-gal.) air reservoir. NOTE: For use with Final Tier 4 (FT4) or EUstage V 13.5-L (824-cu in.) engines	4,439.60
	MC3071KIT151	Monitor + Camera + cable : - 7" TFT-Monitor - 15m system cable - Boardnet Camera (90° horizontal)	See Parts
	BXE10862	Spout 8-row spout extension for heavy grass conditions This heavy-crop 8-row extension has been developed to enhance the crop flow out of the spout in corner conditions such as heavy and sticky grass or alfalfa. This extension is more curved shaped enhancing throughput and trailer filling. For all 8000 Series For all 9000 Series	2,138.40
	BXE10841	Hydraulic folding kit for 12-row extension For all 8000 Series For all 9000 Series NOTE: This kit is required if the SPFH was not equipped ex-factory with this option 8534	875.60

8400 SPFH

Equipment for Base Machine

Engine Maximum Power (ECER120) at 1800 rpm : 397 kW (540 PS / 532 hp). Cutterhead: Engine Rated Power at 2100 rpm : 369 kW (502 PS / Cutterhead speed 1100 rpm. Cutterhead width / diameter. 495 hp). 686 mm width / 670 mm diameter. 13,5L Engine. Permanent fan drive by engine. Remote & automatic knife sharpening system. Remote & automatic shearbar adjustment. Drive System: Road Mode with Fuel Saving Function (engine rpm to Accelerator: idle when moving MFL in neutral). Accelerator speed 1800 rpm. Accelerator width / diameter. 540 mm width / 560 mm diameter. HD final drives 95:10 gear ratio / 10 wheel studs on 335mm circle. Spout 210° turning angle. Operator's Cab: Premium Cab. $\ensuremath{\mathsf{HVAC}}$ – Heating, Ventilation and Air Conditioning. Deluxe seat with air suspension. Electrical System: 200 amp. Training seat with seat belt 12 V. 1 x 200 A alternator. Number of 12 V - 154 AH 2 wet charged batteries. 12V power outlet (switchable) located in service CommandTouch Operator Control Console. Primary cornerpost display unit. Adjustable steering column & telescopic steering wheel. room. Multi-function master control lever integrated in 3rd party Silage additive pump control port. 12V power outlet located in service room. 12V power outlet located in toolbox compartment. seat armrest Radio Installation Package. Convenience outlets for power. Video ready cab. Hvdraulics: Hydrostatic variable headerdrive, pump size 65cc. JDLink Telematics ready. Automatic header detection via multicoupler. Hydrostatic variable feedrolldrive. Single acting hydraulic SCV front. Double acting hydraulic SCV front. Lighting system: 4 * Cab Roof Lights (1, 2 , 7 and 8) Standard header drive. - 2 * Worklight Rail Front - 2 * Low Beam Chassis: 2 * High Beam Pivoting attaching frame for front end equipment. 2 * Work light Rear Header lift cylinders 80mm. 2* Spout Worklight 1 * Ladder Lamp 2 * Rotary Beacon light Tank System: 1100 L Diesel tank. 2 * Row finder light 43 L DEF tank. * Position Light Front / Turn Light Front 20 L Water tank for Handwashing. * Tail Light / Stop Light / Turn Light Rear 2 * License plate light 1 * Service Light Toolbox MISCELLANEOUS: Integrated storage compartment with bracket for - 1 * Service Compartment. Toolbox. Integrated battery compartment with main battery Feedroll Housing: switch. Lower front feed roll with replaceable serrated Auto lubrication system. 4 Feedrolls: 2 upper feedrolls. 2 lower feedrolls. Metal Detector intergrated in lower front feed roll. 4 feedroll springs. LOC: Infinitely Variable Length of Cut.

Code	Attachment Identifier	Description	List Price Suggested USD (\$)

Select One Code From Each Required Category

BASE MACHINE

2759Z 8400 SPFH 439,989.00

DESTINATION

8400 SPFH

Code	Attachment Identifier	Description	List Price Suggested USD (\$)
		DESTINATIONContinued	
0184		North America Canada EUstage IV engine (FT4) max. 30km/h travel speed allowed in 3-Gear, 40km/h in ProDrive Requires Guidance Ready 1815	1,309.00
0202		United States max. 30km/h travel speed allowed in 3-Gear, 40km/h in ProDrive EUstage IV engine (FT4)	1,309.00
		OPERATOR'S MANUAL AND DECALS	
0409		English	In Base Price
		PACKAGE CONFIGURATIONS	
0500		without Package	In Base Price
		AG MANAGEMENT SOLUTIONS PACKAGES	
1910		Without I Feature	-5,018.00
1911		"I" ready Note: HarvestLab Sensor from 7000 Series not compatible with 8000 Series SPFH Mass Flow Sensor Factory installed, HarvestLab ready, I decal. Display mounting rail, code 8144 can be ordered in addition, to install a second display.	In Base Price
1912		"I" ready package Mass Flow Sensor and HarvestLab Sensor Factory installed, I decal. Requires HarvestLab 3000, code 8185 Display mounting rail, code 8144 can be ordered in addition, to install a second display.	No Added Cost
1914		"I" complete SF1 Mass Flow Sensor, HarvestLab, StarFire 6000 Receiver SF1 and GreenStar 2630 or Gen 4 4640 Universal Display factory installed, connector cable, I decal Requires HarvestLab 3000, code 8185 Requires StarFire 6000 Receiver, code 1840 Requires one GreenStar 2630 or Gen 4 4640 Universal Display (code 1825, 182D or 182C) Display mounting rail, code 8144 can be ordered in addition, to install a second display.	No Added Cost
		GUIDANCE	
1800		Without Guidance	In Base Price
1815		Guidance Ready Header sensors needs to be ordered separately To use RowSense your header needs to be equipped with RowSense feelers. No Activation required to use Manual RowSense. To use AutoTrac a StarFire 6000 Receiver and a separate AutoTrac activation are required. Manual RowSense Ready and AutoTrac Ready	4,325.00
		DISPLAY	
1823		GreenStar 3 CommandCenter Not compatible with Harvest Doc.	In Base Price

8400 SPFH

Code	Attachment Identifier	Description	List Price Suggested USD (\$)
Code	identinei	DISPLAYContinued	03D (\$)
182D		GreenStar 3 CommandCenter on Armrest and Gen 4 4640 Universal Display GreenStar 3 Command Center Touch Display 18.0 cm (7 in) Gen 4 4640 Universal Display:: Includes a 25.4 cm (10 in) display touch screen Display with Bulkhead Connector, 2 USB Ports, 4 video inputs and Documentation functionality. Enables Wireless Data Transfer in combination with JDLink Connect subscription.	8,495.00
		Supports ISOBUS Implements for Universal Terminal (UT) and Joystick (AUX-N) functionality for Agricultural Industry Electronics Foundation (AEF) conform implements. AutoTrac and Documentation included	
182C		GreenStar 3 2630 Display and Gen 4 4640 Universal Display GreenStar 3 2630 Display 26.0 cm (10in) Gen 4 4640 Universal Display::	13,130.00
		Includes a 25.4 cm (10 in) display touch screen Display with Bulkhead Connector, 2 USB Ports, 4 video inputs and Documentation functionality. Enables Wireless Data Transfer in combination with JDLink Connect subscription.	
		Supports ISOBUS Implements for Universal Terminal (UT) and Joystick (AUX-N) functionality for Agricultural Industry Electronics Foundation (AEF) conform implements. AutoTrac and Documentation included	
		RECEIVER	
1832		Less Receiver	In Base Price
1840		StarFire 6000 Receiver - SF1 Additional locking bracket available to secure the StarFire 6000 Receiver via JDPoint (BPF11074). StarFire 6000 Receiver shipped inside the cab. (R2) Provides access to the no-charge SF1 differential correction signal. SF1 provides +/- 15 cm (+/- 6 in) horizontal pass-to-pass accuracy.	3,895.00
		JDLINK TELEMATICS	
		Machine connectivity functions require cellular coverage. Features with JDLink Connect subscription include (unless otherwise noted): - JDLink machine measurements, Service ADVISOR Remote, Remote Display Access, Wireless Data Transfer, visualized in online and dealer support tools. See Ag Sales Manual for details. Features with JDLink Connect Upgrade subscription include: - Wireless Data Transfer and online tools. Features with JDLink Access + RDA subscription include (unless otherwise noted): - JDLink machine measurements, Service ADVISOR Remote, Remote Display Access, visualized in online and dealer support tools. See Ag Sales Manual for details. Features with JDLink Access subscription include (unless otherwise noted) - JDLink machine measurements, Service ADVISOR Remote, visualized in online and dealer support tools. See Ag Sales Manual for details. Subscription length of contract varies; Subscription renewal required after term of service for continued functionality. Option availability limited by specific geographical regions. Please refer to region and country specific price page section for appropriate order codes.	
1899		JDLink Hardware only - Subscription Not Included Includes JDLink hardware: integrated cab wiring harness, 4G antenna, modular telematics gateway (4G MTG) with Service ADVISOR Remote capability Note: Requires JDLink subscription for JDLink functionality. Note: When GreenStar 3 2630 Display is mounted on cornerpost, Ethernet cable (order from Service parts) is required to connect Display to MTG.	In Base Price
		ACTIVATIONS	
1845		Less Application	In Base Price

8400 SPFH

Code	Attachment Identifier	Description	List Price Suggested USD (\$)
1847		ACTIVATIONSContinued AutoTrac Activation - GreenStar 3 Requires Guidance Ready, code 1815 Includes AutoTrac functionality on GreenStar 3 Display or GreenStar3 CommandCenter only.	3,500.00
1846		AutoTrac Activation and AutoTrac RowSense Activation - GreenStar 3 Requires Guidance Ready, code 1815 Includes AutoTrac Activation and AutoTrac RowSense functionality on GreenStar3 2630 Display only. Accuracy is dependent on the receiver signal level.	6,500.00
1860		Gen 4 4640 Premium Subscription 3.0, 1 year Includes first year non-transferrable Data Sync, Section Control, AutoTrac RowSense and In-Field Data Sharing applications on the Gen 4 4640 Universal Display. After term use, subscription renewals are purchased through the StellarSupport website. To enable Wireless Data Transfer or Data Sync, a JDLink Connect subscription is required. System accuracy is dependent on the StarFire receiver signal accuracy. This code is required if a 4640 is ordered	850.00
		SEAT	
1220		Deluxe Seat	In Base Price
1221		Premium cloth seat	538.00
1222		Premium leather seat Leather, heated, passively ventilated operator seat with enhanced air suspension, leather instructor seat, and leather wrapped steering wheel.	2,203.00
		RADIO	
1411		Radio Ready Radio Ready with 2 Pre-wired Speakers and Antenna.	In Base Price
1415		Premium Radio Package AM/FM Stereo, MP3 file support via USB port, Remote Controls, USB port in right hand storage console, Auxiliary Input Jack located in right hand storage console, Bluetooth capable including microphone, Integrated Bluetooth Phone Book connection through CommandCenter, Audio-Streaming with compatible Bluetooth devices, Two Speakers, Subwoofer, and External Antenna. Radio is XM ready - XM functionality can be upgraded by purchasing an XM antenna hardware and subscription via your local electric hardware dealers	1,091.00
		MIRRORS	
1310		2 rear view mirrors manually adjustable	In Base Price
1320		2 rear view mirrors electrically adjusted and heated	844.00
		LIGHTING	
1361		4 HIR (infrared) working lights in the cab roof	In Base Price
1378		Premium Lighting Package (LED) Eight cab roof mounted lights: Four overhead LED worklights, two halogen high beam driving lights and two halogen low beam driving lights.	2,121.00

8400 SPFH

Code	Attachment Identifier	Description	List Price Suggested USD (\$)
		TRANSMISSION	
2057		PBST with 30 km/h speed version 3 Speed Transmission (High Torque) Electric Shift & Electric Brake	In Base Price
2063		ProDrive Transmission in 40 km/h version (25 mph) includes engine speed management (road and field mode)	14,907.00
		REAR AXLE	
2210		2WD - Non Powered, non-adjustable axle Available with ProDrive Transmission, code 2063 in US, Canada and Mexico.	In Base Price
2230		4WD - Non-adjustable, Hydro mechanical powered axle	27,595.00
2235		4 WD - ProDrive full ASR non-adjustable, hydro mechanical powered axle Requires ProDrive Transmission code 2063	28,786.00
		ADVANCED HEADER HEIGHT CONTROL	
2400		Without Advanced Header Control Passive Lateral tilt	In Base Price
2415		Advanced Header Control (AHC) Active Lateral Tilt including Float Mode Automatic header height and header tilt control of rotary harvesting units (header following ground contour). Header needs to be ordered with AHC to support this functionality. Lateral Tilt Float Mode for Zürn direct cut header and pick-up headers in Harvest position, self centering in transport position.	4,245.00
		HEADER CONNECTION	
2420		Free Motion U-joint for mechanical Header Drive	In Base Price
2425		Automatic PTO Coupler for mechanical Header Drive Header needs to be ordered also with compatible coupling	673.00
		HEADER DRIVE	
2430		Standard variable header drive	-6,475.00
2431		Dual Header Drive Required when pick-up is equipped with an auxiliary drive (2nd hydraulic drive for the pick-up reel) DUAL HEADER DRIVE MUST BE ORDERED ALSO WITH THE PICK-UP! This option is	In Base Price
		also mandatory for vertical saw drives installed on a Zuern ProfiCut (for rape seeds) DURA LINE CONFIGURATION	
2700		Standard wear machine	In Base Price
2722		Dura Line Premium Requires Dura Line Plus Shearbar with Grass knives (code 4017) or with Corn knives (code 4018) Recommended if you harvest corn and grass in standard conditions.	5,350.00

8400 SPFH

Code	Attachment Identifier	Description	List Price Suggested USD (\$)
		DURA LINE CONFIGURATIONContinued Includes Dura Line coating for: Spiral band, accelerator band. Spout flap, lower spout wear liners, mid spout wear liner, front chute base liner & Smooth Roll Scraper.	
2723		Dura Line Ultimate Requires Dura Line Plus Shearbar with Grass knives (code 4017) or with Corn knives (code 4018) Recommended for very abrasive conditions.	7,673.00
		Includes Dura Line coating for: Spiral band, accelerator band, front chute base liner and side liner, grass chute, accelerator side wall liners, Smooth Roll Scraper. Spout flap, lower spout wear liners, mid spout wear liner, Transition Front Liners. Requires Dura Line cutterhead knife bracket (code 4070)	
		CUTTERHEAD	
4005		40 Knife Bracket Dura-Drum cutterhead Length of Cut 7-26mm 1100 rpm Cutterhead speed	In Base Price
4007		48 Knife Bracket Dura-Drum cutterhead Length of Cut 6-22mm 1100 rpm Cutterhead speed	448.00
4009		56 Knife Bracket Dura-Drum cutterhead Length of Cut 5-19mm 1100 rpm Cutterhead speed	1,018.00
4008		56 Knife Bracket Dura-Drum cutterhead Length of Cut 4-17mm 1200 rpm Cutterhead Speed	1,018.00
		CUTTERHEAD KNIFE HOLDER	
4060		Standard cutterhead knife holder	In Base Price
4070		Dura Line cutterhead knife holder Provides maximum knife holder wear life.	1,378.00
		CUTTERHEAD KNIFE AND SHEAR BAR	
4010		Grass knives and grass shearbar	In Base Price
4012		Corn knives and corn shearbar	351.00
4017		Grass knives and Dura Line Plus Shearbar Heavy Duty shearbar, designed for all crop usage, longer wear life.	2,199.00
4018		Corn knives and Dura Line Plus Shearbar Heavy Duty shearbar, designed for all crop usage, longer wear life.	2,549.00
		KERNEL PROCESSOR	

8400 SPFH

Code	Attachment Identifier	Description	List Price Suggested USD (\$)
		KERNEL PROCESSORContinued	((,)
3714		Grass Chute Grass Chute Only, prepared for JD XStream KP Hydraulic KP belt tensioner (KP tensioning drive belt mechanism) and machine preparation for oil lubrication (oil reservoir and lines). Includes drive pulley on blower shaft. Does not include KP drive belt. Also capable for JD Premium KP installation. Requires Hydraulic KP belt tensioner 8381. Requires Air Compressor 8710 In U.S. and Canada, Xstream KP must be ordered under its own base code	5,524.00
3711		Grass Chute Only without drive parts for Kernel Processor	In Base Price
3713		Grass Chute Only, prepared for JD Premium KP Includes mechanical tensioner (KP tensioning drive belt mechanism) and pulley and does not include belt. If a hydraulic KP belt tensioner is required please order code 8381.	1,004.00
		Grass Chute and JD Premium KP -Standard KP housing -Grease Lubrication -240 mm Roll Diameter -32 % Speed Differential	
3738		Grass Chute and JD Premium KP Dura Line Sawtooth 118 / 118 teeth, rear roll reversed	27,059.00
3743		Grass Chute and JD Premium KP Whole Crop 178 / 178 triangle teeth (sawtooth profile)	26,035.00
		SPOUT	
5590		Without Spout Not orderable with Automatic spout positioning (code 8112) Not orderable with Dura Line packages (codes 2721, 2722, 2723)	-5,729.00
5591		Short Flat Spout	-909.00
5594		Long Flat Spout	-172.00
5597		High Arch Spout for 8 Row and Pick up Recommended when side loading into open wagon, trucks or trailers. 10 and 12 row spout extensions are ordered separately.	In Base Price
		HITCH	
6400		Without trailer hitch	In Base Price
-		FRONT WHEELS AND TIRES	

8400 SPFH

Code	Attachment Identifier	Description	List Price Suggested USD (\$)
		FRONT WHEELS AND TIRESContinued	
670C		3.3m Machine Width 800/70 R42 Mitas SFT CHO Requires Brand Preference code 9679 (Mitas) Requires Rear Tire code 6624, 6612 or 6616	3,127.00
6718		Increased Flexion 800/70 R38 179D Axiobib Front tires; 3.3 m Machine Width Requires brand preference Code 9663 (Michelin) Requires Rear Tire code 6612, 6613, 6616 or 6624	3,286.00
6725		800/70 R38 178D SFT Front tires; 3.3 m Machine Width Requires Brand Preference code 9679 (Mitas) Requires Rear Tire code 6612, 6616 or 6613	In Base Price
6735		Increased Flexion 710/75 R42 176D Axiobib / TM1000HP Front tires; 3.3 m Machine Width Requires Brand Preference code 9663 (Michelin) or code 9670 (Trelleborg) Requires Rear Tire code 6612, 6613, 6616 or 6624	4,633.00
6785		Over 3.5m Machine Width 520/85 R46 164A8 Agribib2 Michelin (DUAL TIRES) Requires Brand Preference code 9663 (Michelin) Requires Rear Tire code 6613, 6624, 6625, 6616 or 6612	7,800.00
6719		800/70 R38 178D SFT,Wide Stance Front tires; >3.5 m Machine Width: wide stance 120" Requires Brand Preference code 9679 (Mitas) Requires Rear Tire code 6613, 6624, 6625, 6616 or 6612	794.00
6737		Increased Flexion 800/70 R38 179D Axiobib Front tires; >3.5 m Machine Width: wide stance 120" Requires Brand Preference code 9663 (Michelin) Requires Rear Tire code 6613, 6624, 6625, 6616 or 6612	6,831.00
6712		710/70 R42 173D SFT,Wide stance Front tires; >3.5 m Machine Width: wide stance 120" Requires Brand Preference code 9679 (Mitas) Requires Rear Tire code 6613, 6624, 6625, 6616 or 6612	420.00
670B		Increased Flexion 900/60 R42 186D Axiobib Front tires; >3.5 m Machine Width: wide stance 120" Requires Brand Preference code 9663 (Michelin) Requires Rear Tire code 6613, 6624, 6625, 6616 or 6612	7,474.00
6723		3.5m Machine Width 900/60 R42 180D TM900HP Front tires; 3.5 m Machine Width Requires Brand Preference code 9670 (Trelleborg) Requires Rear Tire code 6612, 6613, 6627, 6626, 6624, 6625, 6636, 6616 or 6615	5,155.00
670A		Increased Flexion 900/60 R42 186D Axiobib Front tires; 3.5 m Machine Width Requires Brand Preference code 9663 (Michelin) Requires Rear Tire code 6612, 6613, 6627, 6626, 6624, 6625, 6636, 6616 or 6615	6,059.00

8400 SPFH

Continued

Code	Attachment Identifier	Description	List Price Suggested USD (\$)
6721		FRONT WHEELS AND TIRESContinued 900/60 R38 178A8 SFT Front tires; 3.5 m Machine Width Requires Brand Preference code 9679 (Mitas) Requires Rear Tire code 6612, 6613, 6627, 6626, 6624, 6625, 6636, 6616 or 6615	126.00
		REAR WHEELS AND TIRES	
6612		620/70 R30 178A8 IMP SFT Requires Brand Preference code 9665 (Mitas)	In Base Price
6624		VF 620/75 R30 Michelin Axiobib 2 172D Requires Brand Preference code 9667 (Michelin)	3,832.00
6613		650/60 R34 159D TM900HP Requires Brand Preference code 9678 (Trelleborg)	2,210.00
6616		IF 650/60 R34 165D Michelin Axiobib Requires Brand Preference code 9663 (Michelin)	4,696.00
6615		710/60 R30 162D SFT Requires Brand Preference code 9665 (Mitas)	336.00
6627		710/60 R30 162D TM900HP Requires Brand Preference code 9678 (Trelleborg)	3,136.00
6626		Very High Flexion 710/60 R30 167D VT-Tractor Requires Brand Preference code 9686 (Bridgestone)	3,490.00
6625		750/65 R26 166D SFT Requires Brand Preference code 9665 (Mitas)	509.00
6636		750/65 R26 166A8 Megaxbib Requires Brand Preference code 9667 (Michelin)	5,111.00
		BALLAST	
		Following weights are available factory installed, please refer to the table in the sales manual	
7300		Without ballasting	In Base Price
7374		4 Sets weight plates ((240kg) - 8 plates in total	1,193.00
7377		7 Sets weight Plates (420kg) - 14 plates in total	2,042.00
7380		10 Sets weight Plates (600kg) - 20 plates in total	2,900.00
7382		12 Sets weight Plates (720kg) - 24 plates in total	3,476.00
7384		14 Sets weight Plates (840kg) - 28 plates in total	4,048.00
		FIRE EXTINGUISHER	
1606		2.5 gallon water fire extinguisher (Amerex Mod 240) and 6kg powder fire extinguisher pressure pre-charged	In Base Price

OPERATOR'S MANUAL AND DECALS

8400 SPFH

Code	Attachment Identifier	Description	List Price Suggested USD (\$)
9013		OPERATOR'S MANUAL AND DECALSContinued French OM as additional language translation of NA version	No Added Cost
9037		Spanish OM as additional language translation of NA version	No Added Cost
9049		Parts Catalog	No Added Cost
		AG MANAGEMENT SOLUTIONS	
8185		HarvestLab 3000	18,250.00
8191		John Deere Constituent Sensing - Forage Bundle Includes a one-time activation through Stellar Support. Requires HarvestLab Sensor Includes fresh and ensiled calibration files for the following crop types. Corn/corn silage: moisture, dry matter, crude protein, starch, NDF, ADF Haylage (Alfalfa): moisture, dry matter, crude protein, sugar NDF, ADF Small grains/small grain silage (whole crop silage): moisture, dry matter, crude protein, sugar, NDF, ADF	3,800.00
		CONNECTIVITY	
8811		JDLink Connect 5 Year subscription JDLink Connect: 5 year subscription Promotional subscription A 50 hours JDLink Access temporary subscription is automatically activated by the factory. Enables full John Deere Connected Support capabilities (Remote Display Access, Service Advisor Remote, Expert Alerts, etc.) as well as automated data exchange with the Operations Center (Wireless Data Transfer). Use of this service, and all rights and obligations of John Deere and the Customer (as identified in the applicable agreement), are governed by the terms and conditions outlined in the applicable Services and Software agreements available at www.JohnDeere.com/Agreements. If these terms and conditions are not agreeable do not proceed and do not use the service. Not available with Code 8803	In Base Price
		SEAT	
8122		Leather steering wheel Not available with 1222, automatically included.	145.00
		LIGHTING	
8142		Deluxe Service Light Package Engine compartment back, engine compartment left and right, cutterhead light Not orderable with 8147 Premium service lighting	607.00
8147		Premium service lighting (as LED) Includes LED lights at Engine compartment back, engine compartment left and right, cutterhead light, Replaces 1 standard (halogene) light in service compartment with LED light Not orderable with 8142 Deluxe Service lighting package	689.00
8143		Deluxe Worklight Package Includes 2 fascia lights, 2 worklights lower/ Driving lights lower, 2 worklight rail front, 2 work	649.00

8400 SPFH

Code	Attachment Identifier	Description	List Price Suggested USD (\$)
		LIGHTINGContinued Light side in addition to base lights Not orderable with 8148 Premium worklight package	
148		Premium worklight Package (as LED) Includes LED lights: 2 fascia lights, 2 worklights lower/ Driving lights lower, 2 worklight rail front, 2 work Light side, Replaces standard lights with LED lights: 2 work lights rail front, 2 work lights rear, 2 spout work lights, 2 row finder lights. Additional work lights at spout base are only added with Active Fill Control (code 8529)." Not orderable with 8143 Deluxe worklight package	1,301.00
784		LED beacon lights standard beacon lights will be replaced by LED type	163.00
		OPERATOR'S STATION	
139		Refrigerator	901.00
140		Lateral (LH and RH) and rear window wiper and washer	771.00
144		Display mount rail Includes ethernet harness to connect Display to MTG Required with option 4640 Display (code 182A, 182B, 182C or 182D).	107.00
146		Footpegs	206.00
424		HEADER DRIVE Heavy Duty Header Drive Pump Size 85cc. Recommended for 12 row ear corn headers, wide draper headers, Zürn direct cut headers and corn headers with stalkchopper.	860.00
		MISCELLANEOUS	
710		Air Compressor package includes nozzle, hose, tank	3,669.00
		ADDITIVE APPLICATION SYSTEM	
801		Additive tank and dosing system, factory installed Required if water injection is ordered as kit recommended to use with mass flow sensor pump, pipes, control on CommandTouch,360LTank	4,346.00
302		Additive dosing system twin line (ADS - TL) Additive dosing system twin line, 30L tank Requires 8801	1,800.00
		http://dlrdoc.deere.com/sales/salesmanual/en_GB/hay_forage/2017/feature/spfh/crop_delivery/silage_d	osing_options_8000s
		FEEDROLLS	
319		Stone detection system Includes Feedroll dampening System, not orderable with code 8321	3,266.00

8400 SPFH

Code	Attachment Identifier	Description	List Price Suggested USD (\$)
8321		FEEDROLLSContinued Feedroll Dampening System Recommended for long length of Cut	1,283.00
9415		CUTTERHEAD CH recutter floor Spiral floor with replaceable knives (bypacked) Reduces long leaves in dry corn conditions Not available with Dura Line coating	1,455.00
9326		FEEDROLLS Feedroll Sealing Kit (bypacked) For use when harvesting ear corn Includes side feedroll side wall panels	382.00
8376		KERNEL PROCESSOR Electrical Kernel Processor gap adjustment Not with Grass Chute Only or KP ready (not with 3711,3713, 3714)	783.00
8380		Crane for KP removal complete with electric winch Highly recommended when KP is installed	1,274.00
8381		Hydraulic KP belt tensioner	1,852.00
9389		KERNEL PROCESSOR 40% Speed differential Pulley and belt bundle bypacked Only available with 3734, 3738, 3743 or 3744	698.00
		SPOUT AND CONTROLS	
8112		Automatic Spout positioning - Active Fill Control Ready	903.00
8535		ProTouch Automatic road / field preparation Requires 8112 Automatic spout positioning	382.00
8117		Spout Camera When this code is selected in combination with 2630 on armrest (code1825) a secondary Display (Motec or additional 2630) on the Display rail is required.	889.00
8529		Active Fill Control (AFC) Includes 2 additional LED work lights at spout base. Replaces standard spout work lights with LED lights". Requires 8112 - Automatic Spout positioning - Active Fill Control Ready. For optional video feed a GS3 2630 Display on Rail or Motec display (attachment section) with video input is required. Requires 5597 - High Arch Spout 8 Row/Pick up. Includes Rear Unloading functions Requires StarFire Receiver for rear unloading functionality. works in straight line only	10,267.00
8534		Folding spout ready	1,122.00

8400 SPFH

Continued

Code	Attachment Identifier	Description	List Price Suggested USD (\$)
		SPOUT AND CONTROLSContinued Includes hydraulic valves for folding spout Required for 12 row extensions	
		SPOUT	
9551		10 Row Extension, High Arch for machines without Active Fill Control Requires 5597 - High Arch Spout 8 Row/Pick up	1,643.00
9554		10 Row Extension, High Arch (bypacked) - for AFC Only available with Active Fill Control , code 8529 with wiring harness extension for Active Fill Control Requires 5597 - High Arch Spout 8 Row/Pick up	2,208.00
		FRONT TIRE BRAND PREFERENCE	
9663		Michelin Brand Preferred - Front Tire	No Added Cost
9670		Trelleborg Brand Preference - Front Tire	No Added Cost
9685		Bridgestone Brand Preference - Front Tire	No Added Cost
9679		Mitas Brand Preference - Front Tire	No Added Cost
		REAR TIRE BRAND PREFERENCE	
9678		Trelleborg Brand Preference - Rear Tire	No Added Cost
9667		Michelin Brand Preference - Rear Tire	No Added Cost
9665		Mitas Brand Preference - Rear Tire	No Added Cost
9686		Bridgestone Brand Preference - Rear Tire	No Added Cost
		HYDRAULICS	
8602		Hydraulic actuated rear outlet Regular flow 30 l/mn Not orderable with High Flow wagon dump code 8603	1,379.00
8603		High flow hydraulic actuated rear outlet High flow 100 l/mn Not orderable with Hydr. Outlet for wagon dump code 8602	4,861.00
		ENGINE BLOCK HEATER	
8700		110 Volt engine block heater	111.00
		EXHAUST	
8715		Stainless steel exhaust pipe	326.00
		ENGINE STARTING AID	
8702		Ether starting kit	121.00

ATTACHMENTS FOR FIELD CONVERSION

8400 SPFH

			List Price
Code	Attachment Identifier	Description	Suggested USD (\$)
		ATTACHMENTS FOR FIELD CONVERSION Continued	
	BXE10569	Accessories Retrofit electrical Kernel Processor rolls clearance adjustment Upgrade your kernel processor from manual roll adjustments to electrical adjustments	2,437.60
	BXE10599	Additive Application System Additive Dosing System - High volume (360 I tank) bundle Kit contents all parts to install a high volume system on a machine not equipped with Additive Dosing System (ADS).	5,259.10
	BXE10928	Water injection for grass harvest in heavy and gummy conditions For all 8000 Series From MY19, for all 9000 Series	375.10
	BXE10638	Advanced Header Height Control Advanced Header Control for 8100 - 8600 SPFH models with wagon dump 8100 - 8500 up to MY2018 8100 - 8600 from MY2019	3,410.00
	BXE10603	Advanced Header Control for 8100 - 8600 SPFH models without wagon dump. 8100 - 8500 up to MY2018 8100 - 8600 from MY2019	3,410.00
	BXE10598	Ag Management Solutions Packages GreenStar Ready Retrofit kit for all 8000 and 9000 SPFH models Upgrades a "without I feature" machine into a "I ready" level. Contains mass flow sensors, receiver bracket, display and receiver mounting rail and corresponding controller. Not part of this bundle is the HarvestLab bracket specific bundle	889.90
	BXE10574	HarvestLab attachment bracket for Gen. 1,4 sensor (up to MY17) Needed to install the HarvestLab sensor and required additionally to BXE10598 GreenStar Ready Retrofit kit, for "without I feature" SPFH NOTE: Works only together with Gen 1,4 HarvestLab sensor, produced up to MY17 For 7000 Series customers keeping their HarvestLab Sensor and using it on a 8000 Series SPFH.	650.10
	BXE10838	HarvestLab attachment bracket for Gen 3000 sensor Needed to install the HarvestLab sensor and required additionally to BXE10598 GreenStar Ready Retrofit kit, for "without I feature" SPFH NOTE: Works only together with Gen 3000 HarvestLab sensor, produced from MY18	1,662.10
	BXE10532	Cutterhead Adjustment shims for cutterhead liners for all 8000 and 9000 SPFH models Kit of adjustment shims with miscellaneous thickness to compensate crop flow wear for spiral band and side walls	265.88
	BXE10542	Recutter screen with knives for cutterhead floor for 8100 - 8600 SPFH models 8100 - 8500 up to MY2018 8100 - 8600 from MY2019 Reduces long leaves in dry corn conditions and is equiped with individually replaceable tungsten carbide coated recutter knives, housed in two quick change cassettes.	1,328.80

8400 SPFH

	Attachmant		List Price
Code	Attachment Identifier	Description	Suggested USD (\$)
		ATTACHMENTS FOR FIELD CONVERSION Continued	
	BXE11002	Feedrolls Anti-accumulation kit for all 8000 SPFH model year 2018 and later, or for 9000 SPFH Avoid wrapping of materials around the lower front feedroll and enhance crop flow distribution in the crop flow channel.	550.84
	BXE10945	Stone detection system retrofit-kit for all 8000 SPFH models, or for 9000 SPFH The stone detection retrofit kit can be installed on any 8000 Series SPFH. NOTE: Only if machine is equipped with a feedroll dampening kit.	2,181.30
	BXE10831	Upper feedroll hydraulic dampening kit for 8300-8600 SPFH models A hydraulic feedroll dampening kit is available to ensure the smoothest feeding and an optimal compressed crop mat, even at the highest feeding speeds when chopping for extremely long periods of time.	1,552.10
	BXE10861	Guidance Guidance Ready retrofit kit for 8000 or 9000 SPFH with ProDrive NOTE: - Kit does not contain AutoTrac and RowSense activations - Requires a Display, a StarFire Receiver and an AutoTrac Activation to work	5,804.70
		- To operate RowSense, the header must be properly equipped To retrofit all 8000 Series SPFH or 9000 Series SPFH	
	BXE10635	Guidance Ready retrofit kit for 8000 with Push Button Shift Transmission NOTE: - Kit does not contain AutoTrac and RowSense activations - Requires a Display, a StarFire Receiver and an AutoTrac Activation to work - To operate RowSense, the header must be properly equipped	5,804.70
	BXE10610	Kernel Processor Retrofit Kernel Processor drive kit 6 groove For additional information refer to DTAC Solution #103612 Drive device to retrofit a Kernel Processor on a grass only machine If using 32 % or lower speed differential, works for 8300 -8600 SPFH models (MY19) If using 40 % speed differential works for 8300 - 8600 SPFH models (MY19) With mechanical belt tensioner	2,240.70
	BXE10822	Kernel Processor Accessories 40% speed differential 6-groove pulley and belt to upgrade Kernel Processor with lower speed differential For 8300- 8500 SPFH models up to MY2018 For 8300- 8600 SPFH models from MY2019 Note: in case of retrofitting 40 % speed differential kit, on a 8300 - 8500 SPFH until MY18 a 6- groove belt is mandatory. But as they are already equipped with 4-groove drive line for lower speed differential, the complete drive line needs to be exchanged to 6-groove drive line i.e. BXE10610, 6-groove belt AXE52471, 6-groove pulleys HXE99770, HXE91997 and HXE91998. With MY19, 8300 to 8600 models are equipped with 6-groove belt and pulley. To increase kernel processors with lower speed differential to 40 % speed differential, install included pulley and belt For additional information refer to DTAC Solution #103612	767.80
	HXE88935	6 groove drive pulley required with hydraulic tensioner NOTE: following additional parts are required, 1 x HXE88930, 1 x 49M7014, 3 x 19M10449 Drive device to retrofit a Kernel Processor on a grass only machine for 8300 - 8600 SPFH models (from MY2019) Required with BXE10833 For additional information refer to DTAC Solution #103612	828.23

8400 SPFH

Code	Attachment Identifier	Description	List Price Suggested USD (\$)
		ATTACHMENTS FOR FIELD CONVERSIONContinued	
	BXE10567	Machine Configuration Hydraulic outlet for wagon dump (high flow) for 8100 - 8600 SPFH models 8100 - 8500 up to MY2018 8100 - 8600 from MY2019	2,919.00
	BXE10601	Service Lighting Package Retrofits "Deluxe Service Light" Package. Contents engine compartment back, engine compartment left and right, cutterhead light.	733.70
	BXE10629	Miscellaneous Air compressor retrofit kit for 8300 - 8600 SPFH models, or 9600 SPFH For machine up to S.N. 516999, the hose AXE70209 must be ordered separately through the normal parts channel. Kit contains air compressor, hose and a 40-L (10.6-gal.) air reservoir. NOTE: For use with Final Tier 4 (FT4) or EUstage V 13.5-L (824-cu in.) engines	4,439.60
	MC3071KIT151	Monitor + Camera + cable : - 7" TFT-Monitor - 15m system cable - Boardnet Camera (90° horizontal)	See Parts
	BXE10862	Spout 8-row spout extension for heavy grass conditions This heavy-crop 8-row extension has been developed to enhance the crop flow out of the spout in corner conditions such as heavy and sticky grass or alfalfa. This extension is more curved shaped enhancing throughput and trailer filling. For all 8000 Series For all 9000 Series	2,138.40
	BXE10841	Hydraulic folding kit for 12-row extension For all 8000 Series For all 9000 Series NOTE: This kit is required if the SPFH was not equipped ex-factory with this option 8534	875.60

8500 SPFH

Equipment for Base Machine

Engine Maximum Power (ECER120) at 1800 rpm : 430 kW (585 PS / 577 hp). Cutterhead: Engine Rated Power at 2100 rpm : 400 kW (544 PS / Cutterhead speed 1100 rpm. Cutterhead width / diameter. 536 hp). 686 mm width / 670 mm diameter. 13,5L Engine. Permanent fan drive by engine. Remote & automatic knife sharpening system. Remote & automatic shearbar adjustment. Drive System: Road Mode with Fuel Saving Function (engine rpm to Accelerator: idle when moving MFL in neutral). Accelerator speed 1800 rpm. Accelerator width / diameter. 540 mm width / 560 mm diameter. HD final drives 95:10 gear ratio / 10 wheel studs on 335mm circle. Spout 210° turning angle. Operator's Cab: Premium Cab. $\ensuremath{\mathsf{HVAC}}$ – Heating, Ventilation and Air Conditioning. Deluxe seat with air suspension. Electrical System: 200 amp. Training seat with seat belt. CommandTouch Operator Control Console. 12 V. 1 x 200 A alternator. Number of 12 V - 154 AH 2 wet charged batteries. 12V power outlet (switchable) located in service Primary cornerpost display unit. Adjustable steering column & telescopic steering wheel. room. Multi-function master control lever integrated in 3rd party Silage additive pump control port. 12V power outlet located in service room. 12V power outlet located in toolbox compartment. seat armrest Radio Installation Package. Convenience outlets for power. Video ready cab. Hvdraulics : JDLink Telematics ready. Hydrostatic variable headerdrive, pump size 65cc. Hydrostatic variable feedrolldrive. Automatic header detection via multicoupler. Single acting hydraulic SCV front. Double acting hydraulic SCV front. Lighting system: 4 * Cab Roof Lights (1, 2 , 7 and 8) Standard header drive. - 2 * Worklight Rail Front - 2 * Low Beam Chassis: 2 * High Beam Pivoting attaching frame for front end equipment. 2 * Work light Rear Header lift cylinders 80mm. 2* Spout Worklight 1 * Ladder Lamp Tank System: 2 * Rotary Beacon light 1100 L Diesel tank. 2 * Row finder light 43 L DEF tank. * Position Light Front / Turn Light Front 20 L Water tank for Handwashing. * Tail Light / Stop Light / Turn Light Rear 2 * License plate light 1 * Service Light Toolbox MISCELLANEOUS: Integrated storage compartment with bracket for - 1 * Service Compartment. Toolbox. Integrated battery compartment with main battery Feedroll Housing: switch. Lower front feed roll with replaceable serrated Auto lubrication system. 4 Feedrolls: 2 upper feedrolls. 2 lower feedrolls. Metal Detector intergrated in lower front feed roll. 4 feedroll springs. LOC: Infinitely Variable Length of Cut.

			List Price
	Attachment		Suggested
Code	Identifier	Description	USD (\$)

Select One Code From Each Required Category

BASE MACHINE

2769Z 8500 SPFH 474,056.00

DESTINATION

8500 SPFH

	Attachment		List Price Suggested
Code	Identifier	Description	USD (\$)
		DESTINATIONContinued	
0184		North America Canada EUstage IV engine (FT4) max. 30km/h travel speed allowed in 3-Gear, 40km/h in ProDrive Requires Guidance Ready 1815	1,309.00
0202		United States max. 30km/h travel speed allowed in 3-Gear, 40km/h in ProDrive EUstage IV engine (FT4)	1,309.00
		OPERATOR'S MANUAL AND DECALS	
0409		English	In Base Price
		PACKAGE CONFIGURATIONS	
0500		without Package	In Base Price
		AG MANAGEMENT SOLUTIONS PACKAGES	
1910		Without I Feature	-5,018.00
1911		"I" ready Mass Flow Sensor Factory installed, HarvestLab ready, I decal. Display mounting rail, code 8144 can be ordered in addition, to install a second display. Note: HarvestLab Sensor from 7000 Series not compatible with 8000 Series SPFH	In Base Price
1912		"I" ready package Mass Flow Sensor and HarvestLab Sensor Factory installed, I decal. Requires HarvestLab 3000, code 8185 Display mounting rail, code 8144 can be ordered in addition, to install a second display.	No Added Cost
1914		"I" complete SF1 Mass Flow Sensor, HarvestLab, StarFire 6000 Receiver SF1 and GreenStar 2630 or Gen 4 4640 Universal Display factory installed, connector cable, I decal Requires HarvestLab 3000, code 8185 Requires StarFire 6000 Receiver, code 1840 Requires one GreenStar 2630 or Gen 4 4640 Universal Display (code 1825, 182D or 182C) Display mounting rail, code 8144 can be ordered in addition, to install a second display.	No Added Cost
		GUIDANCE	
1800		Without Guidance	In Base Price
1815		Guidance Ready Manual RowSense Ready and AutoTrac Ready Header sensors needs to be ordered separately To use RowSense your header needs to be equipped with RowSense feelers. No Activation required to use Manual RowSense. To use AutoTrac a StarFire 6000 Receiver and a separate AutoTrac activation are required.	4,325.00
		DISPLAY	
1823		GreenStar 3 CommandCenter	In Base Price
		Not compatible with Harvest Doc.	

8500 SPFH

Code	Attachment Identifier	Description	List Price Suggested
Code	identifier	·	USD (\$)
182D		DISPLAYContinued GreenStar 3 CommandCenter on Armrest and Gen 4 4640 Universal Display GreenStar 3 Command Center Touch Display 18.0 cm (7 in) Gen 4 4640 Universal Display:: Includes a 25.4 cm (10 in) display touch screen Display with Bulkhead Connector, 2 USB Ports, 4 video inputs and Documentation functionality. Enables Wireless Data Transfer in combination with JDLink Connect subscription. Supports ISOBUS Implements for Universal Terminal (UT) and Joystick (AUX-N) functionality for Agricultural Industry Electronics Foundation (AEF) conform implements. AutoTrac and Documentation included	8,495.00
182C		GreenStar 3 2630 Display and Gen 4 4640 Universal Display GreenStar 3 2630 Display 26.0 cm (10in) Gen 4 4640 Universal Display:: Includes a 25.4 cm (10 in) display touch screen Display with Bulkhead Connector, 2 USB Ports, 4 video inputs and Documentation functionality. Enables Wireless Data Transfer in combination with JDLink Connect subscription. Supports ISOBUS Implements for Universal Terminal (UT) and Joystick (AUX-N) functionality for Agricultural Industry Electronics Foundation (AEF) conform implements. AutoTrac and Documentation included	13,130.00
		RECEIVER	
1832		Less Receiver	In Base Price
1840		StarFire 6000 Receiver - SF1 Provides access to the no-charge SF1 differential correction signal. SF1 provides +/- 15 cm (+/- 6 in) horizontal pass-to-pass accuracy. Additional locking bracket available to secure the StarFire 6000 Receiver via JDPoint (BPF11074). StarFire 6000 Receiver shipped inside the cab. (R2)	3,895.00
		JDLINK TELEMATICS	
		Machine connectivity functions require cellular coverage. Features with JDLink Connect subscription include (unless otherwise noted): - JDLink machine measurements, Service ADVISOR Remote, Remote Display Access, Wireless Data Transfer, visualized in online and dealer support tools. See Ag Sales Manual for details. Features with JDLink Connect Upgrade subscription include: - Wireless Data Transfer and online tools. Features with JDLink Access + RDA subscription include (unless otherwise noted): - JDLink machine measurements, Service ADVISOR Remote, Remote Display Access, visualized in online and dealer support tools. See Ag Sales Manual for details. Features with JDLink Access subscription include (unless otherwise noted) - JDLink machine measurements, Service ADVISOR Remote, visualized in online and dealer support tools. See Ag Sales Manual for details. Subscription length of contract varies; Subscription renewal required after term of service for continued functionality. Option availability limited by specific geographical regions. Please refer to region and country specific price page section for appropriate order codes.	
1899		JDLink Hardware only - Subscription Not Included Includes JDLink hardware: integrated cab wiring harness, 4G antenna, modular telematics gateway (4G MTG) with Service ADVISOR Remote capability Note: Requires JDLink subscription for JDLink functionality. Note: When GreenStar 3 2630 Display is mounted on cornerpost, Ethernet cable (order from Service parts) is required to connect Display to MTG.	In Base Price
		ACTIVATIONS	
1845		Less Application	In Base Price

8500 SPFH

Code	Attachment Identifier	Description	List Price Suggested USD (\$)
1847		ACTIVATIONSContinued AutoTrac Activation - GreenStar 3 Includes AutoTrac functionality on GreenStar 3 Display or GreenStar 3 CommandCenter only. Requires Guidance Ready, code 1815	3,500.00
1846		AutoTrac Activation and AutoTrac RowSense Activation - GreenStar 3 Requires Guidance Ready, code 1815 Includes AutoTrac Activation and AutoTrac RowSense functionality on GreenStar3 2630 Display only. Accuracy is dependent on the receiver signal level.	6,500.00
1860		Gen 4 4640 Premium Subscription 3.0, 1 year Includes first year non-transferrable Data Sync, Section Control, AutoTrac RowSense and In-Field Data Sharing applications on the Gen 4 4640 Universal Display. After term use, subscription renewals are purchased through the StellarSupport website. To enable Wireless Data Transfer or Data Sync, a JDLink Connect subscription is required. System accuracy is dependent on the StarFire receiver signal accuracy. This code is required if a 4640 is ordered	850.00
1000		SEAT	
1220		Deluxe Seat	In Base Price
1221		Premium cloth seat	538.00
1222		Premium leather seat Leather, heated, passively ventilated operator seat with enhanced air suspension, leather instructor seat, and leather wrapped steering wheel.	2,203.00
		RADIO	
1411		Radio Ready Radio Ready with 2 Pre-wired Speakers and Antenna.	In Base Price
1415		Premium Radio Package Radio is XM ready - XM functionality can be upgraded by purchasing an XM antenna hardware and subscription via your local electric hardware dealers AM/FM Stereo, MP3 file support via USB port, Remote Controls, USB port in right hand storage console, Auxiliary Input Jack located in right hand storage console, Bluetooth capable including microphone, Integrated Bluetooth Phone Book connection through CommandCenter, Audio-Streaming with compatible Bluetooth devices, Two Speakers, Subwoofer, and External Antenna.	1,091.00
		MIRRORS	
1310		2 rear view mirrors manually adjustable	In Base Price
1320		2 rear view mirrors electrically adjusted and heated	844.00
		LIGHTING	
1361		4 HIR (infrared) working lights in the cab roof	In Base Price
1378		Premium Lighting Package (LED) Eight cab roof mounted lights: Four overhead LED worklights, two halogen high beam driving lights and two halogen low beam driving lights.	2,121.00

8500 SPFH

Code	Attachment Identifier	Description	List Price Suggested USD (\$)
		TRANSMISSION	
2057		PBST with 30 km/h speed version 3 Speed Transmission (High Torque) Electric Shift & Electric Brake	In Base Price
2063		ProDrive Transmission in 40 km/h version (25 mph) includes engine speed management (road and field mode)	14,907.00
		REAR AXLE	
2210		2WD - Non Powered, non-adjustable axle Available with ProDrive Transmission, code 2063 in US, Canada and Mexico.	In Base Price
2230		4WD - Non-adjustable, Hydro mechanical powered axle	27,595.00
2235		4 WD - ProDrive full ASR non-adjustable, hydro mechanical powered axle Requires ProDrive Transmission code 2063	28,786.00
		ADVANCED HEADER HEIGHT CONTROL	
2400		Without Advanced Header Control Passive Lateral tilt	In Base Price
2415		Advanced Header Control (AHC) Active Lateral Tilt including Float Mode Automatic header height and header tilt control of rotary harvesting units (header following ground contour). Header needs to be ordered with AHC to support this functionality. Lateral Tilt Float Mode for Zürn direct cut header and pick-up headers in Harvest position, self centering in transport position.	4,245.00
		HEADER CONNECTION	
2420		Free Motion U-joint for mechanical Header Drive	In Base Price
2425		Automatic PTO Coupler for mechanical Header Drive Header needs to be ordered also with compatible coupling	673.00
		HEADER DRIVE	_
2430		Standard variable header drive	-6,475.00
2431		Dual Header Drive Required when pick-up is equipped with an auxiliary drive (2nd hydraulic drive for the pick-up reel) DUAL HEADER DRIVE MUST BE ORDERED ALSO WITH THE PICK-UP! This option is also mandatory for vertical saw drives installed on a Zuern ProfiCut (for rape seeds)	In Base Price
		DURA LINE CONFIGURATION	
2700		Standard wear machine	In Base Price
2722		Dura Line Premium Recommended if you harvest corn and grass in standard conditions.	5,350.00
		Includes Dura Line coating for: Spiral band, accelerator band. Spout flap, lower spout wear liners, mid spout wear liner, front chute base liner & Smooth Roll	

8500 SPFH

Code	Attachment Identifier	Description	List Price Suggested USD (\$)
		DURA LINE CONFIGURATIONContinued Scraper. Requires Dura Line Plus Shearbar with Grass knives (code 4017) or with Corn knives (code 4018)	
2723		Dura Line Ultimate Requires Dura Line cutterhead knife bracket (code 4070) Recommended for very abrasive conditions.	7,673.00
		Includes Dura Line coating for: Spiral band, accelerator band, front chute base liner and side liner, grass chute, accelerator side wall liners, Smooth Roll Scraper. Spout flap, lower spout wear liners, mid spout wear liner, Transition Front Liners. Requires Dura Line Plus Shearbar with Grass knives (code 4017) or with Corn knives (code 4018)	
		CUTTERHEAD	
4005		40 Knife Bracket Dura-Drum cutterhead Length of Cut 7-26mm 1100 rpm Cutterhead speed	In Base Price
4007		48 Knife Bracket Dura-Drum cutterhead Length of Cut 6-22mm 1100 rpm Cutterhead speed	448.00
4009		56 Knife Bracket Dura-Drum cutterhead Length of Cut 5-19mm 1100 rpm Cutterhead speed	1,018.00
4008		56 Knife Bracket Dura-Drum cutterhead Length of Cut 4-17mm 1200 rpm Cutterhead Speed	1,018.00
		CUTTERHEAD KNIFE HOLDER	
4060		Standard cutterhead knife holder	In Base Price
4070		Dura Line cutterhead knife holder Provides maximum knife holder wear life.	1,378.00
		CUTTERHEAD KNIFE AND SHEAR BAR	
4010		Grass knives and grass shearbar	In Base Price
4012		Corn knives and corn shearbar	351.00
4017		Grass knives and Dura Line Plus Shearbar Heavy Duty shearbar, designed for all crop usage, longer wear life.	2,199.00
4018		Corn knives and Dura Line Plus Shearbar Heavy Duty shearbar, designed for all crop usage, longer wear life.	2,549.00
		KERNEL PROCESSOR	

8500 SPFH

Code	Attachment Identifier	Description	List Price Suggested USD (\$)
		KERNEL PROCESSORContinued	((,)
3714		Grass Chute Grass Chute Only, prepared for JD XStream KP Hydraulic KP belt tensioner (KP tensioning drive belt mechanism) and machine preparation for oil lubrication (oil reservoir and lines). Includes drive pulley on blower shaft. Does not include KP drive belt. Also capable for JD Premium KP installation. Requires Hydraulic KP belt tensioner 8381. Requires Air Compressor 8710 In U.S. and Canada, Xstream KP must be ordered under its own base code	5,524.00
3711		Grass Chute Only without drive parts for Kernel Processor	In Base Price
3713		Grass Chute Only, prepared for JD Premium KP Includes mechanical tensioner (KP tensioning drive belt mechanism) and pulley and does not include belt. If a hydraulic KP belt tensioner is required please order code 8381.	1,004.00
		Grass Chute and JD Premium KP -Standard KP housing -Grease Lubrication -240 mm Roll Diameter -32 % Speed Differential	
3738		Grass Chute and JD Premium KP Dura Line Sawtooth 118 / 118 teeth, rear roll reversed	27,059.00
3743		Grass Chute and JD Premium KP Whole Crop 178 / 178 triangle teeth (sawtooth profile)	26,035.00
		SPOUT	
5590		Without Spout Not orderable with Automatic spout positioning (code 8112) Not orderable with Dura Line packages (codes 2721, 2722, 2723)	-5,729.00
5591		Short Flat Spout	-909.00
5594		Long Flat Spout	-172.00
5597		High Arch Spout for 8 Row and Pick up Recommended when side loading into open wagon, trucks or trailers. 10 and 12 row spout extensions are ordered separately.	In Base Price
		HITCH	
6400		Without trailer hitch	In Base Price
-		FRONT WHEELS AND TIRES	

8500 SPFH

Code	Attachment Identifier	Description	List Price Suggested USD (\$)
		FRONT WHEELS AND TIRESContinued	
670C		3.3m Machine Width 800/70 R42 Mitas SFT CHO Requires Brand Preference code 9679 (Mitas) Requires Rear Tire code 6624, 6612 or 6616	3,127.00
6718		Increased Flexion 800/70 R38 179D Axiobib Front tires; 3.3 m Machine Width Requires brand preference Code 9663 (Michelin) Requires Rear Tire code 6612, 6613, 6616 or 6624	3,286.00
6725		800/70 R38 178D SFT Front tires; 3.3 m Machine Width Requires Brand Preference code 9679 (Mitas) Requires Rear Tire code 6612, 6616 or 6613	In Base Price
6735		Increased Flexion 710/75 R42 176D Axiobib / TM1000HP Front tires; 3.3 m Machine Width Requires Brand Preference code 9663 (Michelin) or code 9670 (Trelleborg) Requires Rear Tire code 6612, 6613, 6616 or 6624	4,633.00
6785		Over 3.5m Machine Width 520/85 R46 164A8 Agribib2 Michelin (DUAL TIRES) Requires Brand Preference code 9663 (Michelin) Requires Rear Tire code 6613, 6624, 6625, 6616 or 6612	7,800.00
6719		800/70 R38 178D SFT,Wide Stance Front tires; >3.5 m Machine Width: wide stance 120" Requires Brand Preference code 9679 (Mitas) Requires Rear Tire code 6613, 6624, 6625, 6616 or 6612	794.00
6737		Increased Flexion 800/70 R38 179D Axiobib Front tires; >3.5 m Machine Width: wide stance 120" Requires Brand Preference code 9663 (Michelin) Requires Rear Tire code 6613, 6624, 6625, 6616 or 6612	6,831.00
6712		710/70 R42 173D SFT,Wide stance Front tires; >3.5 m Machine Width: wide stance 120" Requires Brand Preference code 9679 (Mitas) Requires Rear Tire code 6613, 6624, 6625, 6616 or 6612	420.00
670B		Increased Flexion 900/60 R42 186D Axiobib Front tires; >3.5 m Machine Width: wide stance 120" Requires Brand Preference code 9663 (Michelin) Requires Rear Tire code 6613, 6624, 6625, 6616 or 6612	7,474.00
6723		3.5m Machine Width 900/60 R42 180D TM900HP Front tires; 3.5 m Machine Width Requires Brand Preference code 9670 (Trelleborg) Requires Rear Tire code 6612, 6613, 6627, 6626, 6624, 6625, 6636, 6616 or 6615	5,155.00
670A		Increased Flexion 900/60 R42 186D Axiobib Front tires; 3.5 m Machine Width Requires Brand Preference code 9663 (Michelin) Requires Rear Tire code 6612, 6613, 6627, 6626, 6624, 6625, 6636, 6616 or 6615	6,059.00

8500 SPFH

Continued

Code	Attachment Identifier	Description	List Price Suggested USD (\$)
6721		FRONT WHEELS AND TIRESContinued 900/60 R38 178A8 SFT Front tires; 3.5 m Machine Width Requires Brand Preference code 9679 (Mitas) Requires Rear Tire code 6612, 6613, 6627, 6626, 6624, 6625, 6636, 6616 or 6615	126.00
		REAR WHEELS AND TIRES	
6612		620/70 R30 178A8 IMP SFT Requires Brand Preference code 9665 (Mitas)	In Base Price
6624		VF 620/75 R30 Michelin Axiobib 2 172D Requires Brand Preference code 9667 (Michelin)	3,832.00
6613		650/60 R34 159D TM900HP Requires Brand Preference code 9678 (Trelleborg)	2,210.00
6616		IF 650/60 R34 165D Michelin Axiobib Requires Brand Preference code 9663 (Michelin)	4,696.00
6615		710/60 R30 162D SFT Requires Brand Preference code 9665 (Mitas)	336.00
6627		710/60 R30 162D TM900HP Requires Brand Preference code 9678 (Trelleborg)	3,136.00
6626		Very High Flexion 710/60 R30 167D VT-Tractor Requires Brand Preference code 9686 (Bridgestone)	3,490.00
6625		750/65 R26 166D SFT Requires Brand Preference code 9665 (Mitas)	509.00
6636		750/65 R26 166A8 Megaxbib Requires Brand Preference code 9667 (Michelin)	5,111.00
		BALLAST	
7000		Following weights are available factory installed, please refer to the table in the sales manual	
7300		Without ballasting	In Base Price
7374		4 Sets weight plates ((240kg) - 8 plates in total	1,193.00
7377		7 Sets weight Plates (420kg) - 14 plates in total	2,042.00
7380		10 Sets weight Plates (600kg) - 20 plates in total	2,900.00
7382		12 Sets weight Plates (720kg) - 24 plates in total	3,476.00
7384		14 Sets weight Plates (840kg) - 28 plates in total	4,048.00
		FIRE EXTINGUISHER	
1606		2.5 gallon water fire extinguisher (Amerex Mod 240) and 6kg powder fire extinguisher pressure pre-charged	In Base Price

OPERATOR'S MANUAL AND DECALS

8500 SPFH

Code	Attachment Identifier	Description	List Price Suggested USD (\$)
9013		OPERATOR'S MANUAL AND DECALSContinued French OM as additional language translation of NA version	No Added Cost
9037		Spanish OM as additional language translation of NA version	No Added Cost
9049		Parts Catalog	No Added Cost
		AG MANAGEMENT SOLUTIONS	
8185		HarvestLab 3000	18,250.00
8191		John Deere Constituent Sensing - Forage Bundle Includes a one-time activation through Stellar Support. Requires HarvestLab Sensor Includes fresh and ensiled calibration files for the following crop types. Corn/corn silage: moisture, dry matter, crude protein, starch, NDF, ADF Haylage (Alfalfa): moisture, dry matter, crude protein, sugar NDF, ADF Small grains/small grain silage (whole crop silage): moisture, dry matter, crude protein, sugar, NDF, ADF	3,800.00
		CONNECTIVITY	
8811		JDLink Connect 5 Year subscription JDLink Connect: 5 year subscription Promotional subscription A 50 hours JDLink Access temporary subscription is automatically activated by the factory. Enables full John Deere Connected Support capabilities (Remote Display Access, Service Advisor Remote, Expert Alerts, etc.) as well as automated data exchange with the Operations Center (Wireless Data Transfer). Use of this service, and all rights and obligations of John Deere and the Customer (as identified in the applicable agreement), are governed by the terms and conditions outlined in the applicable Services and Software agreements available at www.JohnDeere.com/Agreements. If these terms and conditions are not agreeable do not proceed and do not use the service. Not available with Code 8803	In Base Price
		SEAT	
8122		Leather steering wheel Not available with 1222, automatically included.	145.00
		LIGHTING	
8142		Deluxe Service Light Package Engine compartment back, engine compartment left and right, cutterhead light Not orderable with 8147 Premium service lighting	607.00
8147		Premium service lighting (as LED) Includes LED lights at Engine compartment back, engine compartment left and right, cutterhead light, Replaces 1 standard (halogene) light in service compartment with LED light Not orderable with 8142 Deluxe Service lighting package	689.00
8143		Deluxe Worklight Package Includes 2 fascia lights, 2 worklights lower/ Driving lights lower, 2 worklight rail front, 2 work	649.00

8500 SPFH

Code	Attachment Identifier	Description	List Price Suggested USD (\$)
		LIGHTINGContinued Light side in addition to base lights Not orderable with 8148 Premium worklight package	
148		Premium worklight Package (as LED) Includes LED lights: 2 fascia lights, 2 worklights lower/ Driving lights lower, 2 worklight rail front, 2 work Light side, Replaces standard lights with LED lights: 2 work lights rail front, 2 work lights rear, 2 spout work lights, 2 row finder lights. Additional work lights at spout base are only added with Active Fill Control (code 8529)." Not orderable with 8143 Deluxe worklight package	1,301.00
784		LED beacon lights standard beacon lights will be replaced by LED type	163.00
		OPERATOR'S STATION	
139		Refrigerator	901.00
140		Lateral (LH and RH) and rear window wiper and washer	771.00
144		Display mount rail Includes ethernet harness to connect Display to MTG Required with option 4640 Display (code 182A, 182B, 182C or 182D).	107.00
146		Footpegs	206.00
424		HEADER DRIVE Heavy Duty Header Drive Pump Size 85cc. Recommended for 12 row ear corn headers, wide draper headers, Zürn direct cut headers and corn headers with stalkchopper.	860.00
		MISCELLANEOUS	
710		Air Compressor package includes nozzle, hose, tank	3,669.00
		ADDITIVE APPLICATION SYSTEM	
801		Additive tank and dosing system, factory installed Required if water injection is ordered as kit pump, pipes, control on CommandTouch,360LTank recommended to use with mass flow sensor	4,346.00
802		Additive dosing system twin line (ADS - TL) Additive dosing system twin line, 30L tank Requires 8801	1,800.00
		http://dlrdoc.deere.com/sales/salesmanual/en_GB/hay_forage/2017/feature/spfh/crop_delivery/silage_d	losing_options_8000s
		FEEDROLLS	
319		Stone detection system Includes Feedroll dampening System, not orderable with code 8321	3,266.00

8500 SPFH

Code	Attachment Identifier	Description	List Price Suggested USD (\$)
8321		FEEDROLLSContinued Feedroll Dampening System Recommended for long length of Cut	1,283.00
9415		CUTTERHEAD CH recutter floor Spiral floor with replaceable knives (bypacked) Reduces long leaves in dry corn conditions Not available with Dura Line coating	1,455.00
9326		FEEDROLLS Feedroll Sealing Kit (bypacked) For use when harvesting ear corn Includes side feedroll side wall panels	382.00
8376		KERNEL PROCESSOR Electrical Kernel Processor gap adjustment Not with Grass Chute Only or KP ready (not with 3711,3713, 3714)	783.00
8380		Crane for KP removal complete with electric winch Highly recommended when KP is installed	1,274.00
8381		Hydraulic KP belt tensioner	1,852.00
9389		KERNEL PROCESSOR 40% Speed differential Pulley and belt bundle bypacked Only available with 3734, 3738, 3743 or 3744	698.00
		SPOUT AND CONTROLS	
8112		Automatic Spout positioning - Active Fill Control Ready	903.00
8535		ProTouch Automatic road / field preparation Requires 8112 Automatic spout positioning	382.00
8117		Spout Camera When this code is selected in combination with 2630 on armrest (code1825) a secondary Display (Motec or additional 2630) on the Display rail is required.	889.00
8529		Active Fill Control (AFC) Includes 2 additional LED work lights at spout base. Replaces standard spout work lights with LED lights". Requires 8112 - Automatic Spout positioning - Active Fill Control Ready. For optional video feed a GS3 2630 Display on Rail or Motec display (attachment section) with video input is required. Requires 5597 - High Arch Spout 8 Row/Pick up. Includes Rear Unloading functions Requires StarFire Receiver for rear unloading functionality. works in straight line only	10,267.00
8534		Folding spout ready	1,122.00

8500 SPFH

Code	Attachment Identifier	Description	List Price Suggested USD (\$)
		SPOUT AND CONTROLSContinued Includes hydraulic valves for folding spout Required for 12 row extensions	
		SPOUT	
9551		10 Row Extension, High Arch for machines without Active Fill Control Requires 5597 - High Arch Spout 8 Row/Pick up	1,643.00
9554		10 Row Extension, High Arch (bypacked) - for AFC with wiring harness extension for Active Fill Control Requires 5597 - High Arch Spout 8 Row/Pick up Only available with Active Fill Control, code 8529	2,208.00
		FRONT TIRE BRAND PREFERENCE	
9663		Michelin Brand Preferred - Front Tire	No Added Cost
9670		Trelleborg Brand Preference - Front Tire	No Added Cost
9685		Bridgestone Brand Preference - Front Tire	No Added Cost
9679		Mitas Brand Preference - Front Tire	No Added Cost
		REAR TIRE BRAND PREFERENCE	
9678		Trelleborg Brand Preference - Rear Tire	No Added Cost
9667		Michelin Brand Preference - Rear Tire	No Added Cost
9665		Mitas Brand Preference - Rear Tire	No Added Cost
9686		Bridgestone Brand Preference - Rear Tire	No Added Cost
		HYDRAULICS	
8602		Hydraulic actuated rear outlet Regular flow 30 l/mn Not orderable with High Flow wagon dump code 8603	1,379.00
8603		High flow hydraulic actuated rear outlet High flow 100 l/mn Not orderable with Hydr. Outlet for wagon dump code 8602	4,861.00
		ENGINE BLOCK HEATER	
8700		110 Volt engine block heater	111.00
		EXHAUST	
8715		Stainless steel exhaust pipe	326.00
		ENGINE STARTING AID	
8702		Ether starting kit	121.00

8500 SPFH

			List Price
Code	Attachment Identifier	Description	Suggested USD (\$)
		ATTACHMENTS FOR FIELD CONVERSION Continued	
	BXE10569	Accessories Retrofit electrical Kernel Processor rolls clearance adjustment Upgrade your kernel processor from manual roll adjustments to electrical adjustments	2,437.60
	BXE10599	Additive Application System Additive Dosing System - High volume (360 I tank) bundle Kit contents all parts to install a high volume system on a machine not equipped with Additive Dosing System (ADS).	5,259.10
	BXE10928	Water injection for grass harvest in heavy and gummy conditions For all 8000 Series From MY19, for all 9000 Series	375.10
	BXE10638	Advanced Header Height Control Advanced Header Control for 8100 - 8600 SPFH models with wagon dump 8100 - 8500 up to MY2018 8100 - 8600 from MY2019	3,410.00
	BXE10603	Advanced Header Control for 8100 - 8600 SPFH models without wagon dump. 8100 - 8500 up to MY2018 8100 - 8600 from MY2019	3,410.00
	BXE10598	Ag Management Solutions Packages GreenStar Ready Retrofit kit for all 8000 and 9000 SPFH models Upgrades a "without I feature" machine into a "I ready" level. Contains mass flow sensors, receiver bracket, display and receiver mounting rail and corresponding controller. Not part of this bundle is the HarvestLab bracket specific bundle	889.90
	BXE10574	HarvestLab attachment bracket for Gen. 1,4 sensor (up to MY17) Needed to install the HarvestLab sensor and required additionally to BXE10598 GreenStar Ready Retrofit kit, for "without I feature" SPFH NOTE: Works only together with Gen 1,4 HarvestLab sensor, produced up to MY17 For 7000 Series customers keeping their HarvestLab Sensor and using it on a 8000 Series SPFH.	650.10
	BXE10838	HarvestLab attachment bracket for Gen 3000 sensor Needed to install the HarvestLab sensor and required additionally to BXE10598 GreenStar Ready Retrofit kit, for "without I feature" SPFH NOTE: Works only together with Gen 3000 HarvestLab sensor, produced from MY18	1,662.10
	BXE10532	Cutterhead Adjustment shims for cutterhead liners for all 8000 and 9000 SPFH models Kit of adjustment shims with miscellaneous thickness to compensate crop flow wear for spiral band and side walls	265.88
	BXE10542	Recutter screen with knives for cutterhead floor for 8100 - 8600 SPFH models 8100 - 8500 up to MY2018 8100 - 8600 from MY2019 Reduces long leaves in dry corn conditions and is equiped with individually replaceable tungsten carbide coated recutter knives, housed in two quick change cassettes.	1,328.80

8500 SPFH

	Attachmant		List Price
Code	Attachment Identifier	Description	Suggested USD (\$)
		ATTACHMENTS FOR FIELD CONVERSION Continued	
	BXE11002	Feedrolls Anti-accumulation kit for all 8000 SPFH model year 2018 and later, or for 9000 SPFH Avoid wrapping of materials around the lower front feedroll and enhance crop flow distribution in the crop flow channel.	550.84
	BXE10945	Stone detection system retrofit-kit for all 8000 SPFH models, or for 9000 SPFH The stone detection retrofit kit can be installed on any 8000 Series SPFH. NOTE: Only if machine is equipped with a feedroll dampening kit.	2,181.30
	BXE10831	Upper feedroll hydraulic dampening kit for 8300-8600 SPFH models A hydraulic feedroll dampening kit is available to ensure the smoothest feeding and an optimal compressed crop mat, even at the highest feeding speeds when chopping for extremely long periods of time.	1,552.10
	BXE10861	Guidance Guidance Ready retrofit kit for 8000 or 9000 SPFH with ProDrive NOTE: - Kit does not contain AutoTrac and RowSense activations - Requires a Display, a StarFire Receiver and an AutoTrac Activation to work	5,804.70
		- To operate RowSense, the header must be properly equipped To retrofit all 8000 Series SPFH or 9000 Series SPFH	
	BXE10635	Guidance Ready retrofit kit for 8000 with Push Button Shift Transmission NOTE: - Kit does not contain AutoTrac and RowSense activations - Requires a Display, a StarFire Receiver and an AutoTrac Activation to work - To operate RowSense, the header must be properly equipped	5,804.70
	BXE10610	Kernel Processor Retrofit Kernel Processor drive kit 6 groove For additional information refer to DTAC Solution #103612 Drive device to retrofit a Kernel Processor on a grass only machine If using 32 % or lower speed differential, works for 8300 -8600 SPFH models (MY19) If using 40 % speed differential works for 8300 - 8600 SPFH models (MY19) With mechanical belt tensioner	2,240.70
	BXE10822	Kernel Processor Accessories 40% speed differential 6-groove pulley and belt to upgrade Kernel Processor with lower speed differential For 8300- 8500 SPFH models up to MY2018 For 8300- 8600 SPFH models from MY2019 Note: in case of retrofitting 40 % speed differential kit, on a 8300 - 8500 SPFH until MY18 a 6- groove belt is mandatory. But as they are already equipped with 4-groove drive line for lower speed differential, the complete drive line needs to be exchanged to 6-groove drive line i.e. BXE10610, 6-groove belt AXE52471, 6-groove pulleys HXE99770, HXE91997 and HXE91998. With MY19, 8300 to 8600 models are equipped with 6-groove belt and pulley. To increase kernel processors with lower speed differential to 40 % speed differential, install included pulley and belt For additional information refer to DTAC Solution #103612	767.80
	HXE88935	6 groove drive pulley required with hydraulic tensioner NOTE: following additional parts are required, 1 x HXE88930, 1 x 49M7014, 3 x 19M10449 Drive device to retrofit a Kernel Processor on a grass only machine for 8300 - 8600 SPFH models (from MY2019) Required with BXE10833 For additional information refer to DTAC Solution #103612	828.23

8500 SPFH

Code	Attachment Identifier	Description	List Price Suggested USD (\$)
		ATTACHMENTS FOR FIELD CONVERSIONContinued	
	BXE10567	Machine Configuration Hydraulic outlet for wagon dump (high flow) for 8100 - 8600 SPFH models 8100 - 8500 up to MY2018 8100 - 8600 from MY2019	2,919.00
	BXE10601	Service Lighting Package Retrofits "Deluxe Service Light" Package. Contents engine compartment back, engine compartment left and right, cutterhead light.	733.70
	BXE10629	Miscellaneous Air compressor retrofit kit for 8300 - 8600 SPFH models, or 9600 SPFH For machine up to S.N. 516999, the hose AXE70209 must be ordered separately through the normal parts channel. Kit contains air compressor, hose and a 40-L (10.6-gal.) air reservoir. NOTE: For use with Final Tier 4 (FT4) or EUstage V 13.5-L (824-cu in.) engines	4,439.60
	MC3071KIT151	Monitor + Camera + cable : - 7" TFT-Monitor - 15m system cable - Boardnet Camera (90° horizontal)	See Parts
	BXE10862	Spout 8-row spout extension for heavy grass conditions This heavy-crop 8-row extension has been developed to enhance the crop flow out of the spout in corner conditions such as heavy and sticky grass or alfalfa. This extension is more curved shaped enhancing throughput and trailer filling. For all 8000 Series For all 9000 Series	2,138.40
	BXE10841	Hydraulic folding kit for 12-row extension For all 8000 Series For all 9000 Series NOTE: This kit is required if the SPFH was not equipped ex-factory with this option 8534	875.60

9600 SPFH

Equipment for Base Machine

```
Tank System:
                                                            feedrolls.
1100 L Diesel tank,
                                                            Metal Detector intergrated in lower front feed
43 L DEF tank.
                                                            roll.
20 L Water tank for Handwashing.
                                                            Feedroll tensioning:
Drive System:
                                                            4 feedroll springs
ProDrive : hydrostatic 2 speed autoshift
                                                            Hydraulic feedroll dampening.
transmission.
Road Mode with Fuel Saving Function ( engine \ensuremath{\text{rpm}} to
                                                            Infinitely Variable Length of Cut.
idle when moving MFL in neutral).
HD final drives 95:10 gear ratio / 10 wheel studs
                                                            Cutterhead:
                                                            Cutterhead 856 mm width / 670 mm diameter.
on 335mm circle.
                                                            Remote & automatic knife sharpening system.
Rear axle:
                                                            Remote & automatic shearbar adjustment.
8,5t rear axle with 4WD
                                                            Crop discharge:
Operator's Cab: Premium Cab. \ensuremath{\mathsf{HVAC}} – Heating, Ventilation and Air Conditioning.
                                                            Accelerator speed 1800 rpm.
Accelerator 632 mm width / 560 mm diameter.
Deluxe seat with air suspension.
                                                            Spout 210° turning angle.
Instructor seat with seat belt.
CommandTouch GS3 Commandcenter display.
                                                            Electrical System:
                                                            200 amp.
                                                            12 V.
Operator Control:
                                                            1 x 200 A alternator.
Primary cornerpost display unit. CommandArmTM.
                                                            3 wet charged batteries : 12 V - 154 AH.
Adjustable steering column & telescopic steering
                                                            12V power outlet (switchable) located in service
wheel.
Multi-function master control lever integrated in
                                                            room:
                                                            3rd party Silage additive pump control port.
seat armrest
                                                            12V power outlet located in service room.
12V power outlet located in toolbox compartment.
Radio Installation Package .
Convenience outlets for power.
Video ready cab .
JDLink Telematics ready.
                                                            Hvdraulics:
                                                            Load sensing hydraulic system.
Automatic header detection via multicoupler.
                                                            Hydrostatic variable headerdrive, pump size 65cc.
                                                            Hydrostatic variable feedrolldrive.
Lighting system:
                                                            Single acting hydraulic SCV front.
- 4 * Cab Roof Lights (1, 2, 7 and 8).
- 2 * Worklight Rail Front. - 2 * Low Beam.
                                                            Double acting hydraulic SCV front.
- 2 * High Beam.
                                                            Chassis Pivoting attaching frame for front end
  2 * Work light Rear.
                                                            equipment.
  2* Spout Worklight.
    * Ladder Lamp.
* Rotary Beacon light.
                                                            MISCELLANEOUS:
                                                            Auto Lube System for base machine controls
                                                            automatically the grease supply to grease points. Integrated storage compartment with bracket for
    * Row finder light.
    * Position Light Front / Turn Light Front.
    * Tail Light / Stop Light / Turn Light Rear.
                                                            Toolbox.
  2 * License plate light.
1 * Service Light Toolbox.
                                                            Integrated battery compartment with main battery
- 1 * Service Compartment.
Feedroll Housing:
Lower front feed roll with replaceable serrated
4 Feedrolls - 2 upper feedrolls - 2 lower
```

			List Price
	Attachment		Suggested
Code	Identifier	Description	USD (\$)

Select One Code From Each Required Category

BASE MACHINE

2831Z 557.464.00 9600 SPFH

Engine max. power at 1900 rpm: 460kW (616 hp / 625 PS) 13,5L John Deere Engine. EUstage IV engine (FT4).

Permanent fan driven by engine.

9600 SPFH

Code	Attachment Identifier	Description	List Price Suggested USD (\$)
		DESTINATION	
0184		North America Canada max. 40km/h travel speed allowed 25 L additional fuel for RORO shipping Rear Camera, Displayed on CommandTouch Grain Panel kit (bypacked)	1,309.00
0202		United States max. 40km/h travel speed allowed 25 L additional fuel for RORO shipping Rear Camera, Displayed on CommandTouch Grain Panel kit (bypacked)	1,309.00
		OPERATOR'S MANUAL AND DECALS	
0409		English	In Base Price
		AG MANAGEMENT SOLUTIONS PACKAGES	
1910		Without I Feature	-5,018.00
1911		"I" Ready Mass Flow Sensor Factory installed, HarvestLab ready, I decal. Display mounting rail, code 8144 can be ordered in addition, to install a second display.	In Base Price
1912		"I" ready package Mass Flow Sensor and HarvestLab Sensor Factory installed, I decal. Requires HarvestLab 3000, code 8185 Display mounting rail, code 8144 can be ordered in addition, to install a second display.	No Added Cost
1914		"I" complete SF1 Mass Flow Sensor, HarvestLab, StarFire 6000 Receiver SF1 and GreenStar 2630 or Gen 4 4640 Universal Display factory installed, connector cable, I decal Requires HarvestLab 3000, code 8185 Requires StarFire 6000 Receiver, code 1840 Requires one GreenStar 2630 or Gen 4 4640 Universal Display (code 1825, 182D or 182C) Display mounting rail, code 8144 can be ordered in addition, to install a second display.	No Added Cost
		GUIDANCE	
1800		Without Guidance	In Base Price
1815		Guidance Ready Manual RowSense Ready and AutoTrac Ready Header sensors needs to be ordered separately To use RowSense your header needs to be equipped with RowSense feelers. No Activation required to use Manual RowSense. To use AutoTrac a StarFire 6000 Receiver and a separate AutoTrac activation are required.	4,325.00
		DISPLAY	
1823		GreenStar 3 CommandCenter Not compatible with Harvest Doc.	In Base Price
182D		GreenStar 3 CommandCenter on Armrest and Gen 4 4640 Universal Display GreenStar 3 Command Center Touch Display 18.0 cm (7 in)	8,495.00

9600 SPFH

Code	Attachment Identifier	Description	List Price Suggested USD (\$)
		DISPLAYContinued Gen 4 4640 Universal Display:: Includes a 25.4 cm (10 in) display touch screen Display with Bulkhead Connector, 2 USB Ports, 4 video inputs and Documentation functionality. Enables Wireless Data Transfer in combination with JDLink Connect subscription. Supports ISOBUS Implements for Universal Terminal (UT) and Joystick (AUX-N) functionality for Agricultural Industry Electronics Foundation (AEF) conform implements. AutoTrac and Documentation included	
182C		GreenStar 3 2630 Display and Gen 4 4640 Universal Display GreenStar 3 2630 Display 26.0 cm (10in) Gen 4 4640 Universal Display:: Includes a 25.4 cm (10 in) display touch screen Display with Bulkhead Connector, 2 USB Ports, 4 video inputs and Documentation functionality. Enables Wireless Data Transfer in combination with JDLink Connect subscription. Supports ISOBUS Implements for Universal Terminal (UT) and Joystick (AUX-N) functionality for Agricultural Industry Electronics Foundation (AEF) conform implements. AutoTrac and Documentation included	13,130.00
		RECEIVER	
1832		Less Receiver	In Base Price
1840		StarFire 6000 Receiver - SF1 Provides access to the no-charge SF1 differential correction signal. SF1 provides +/- 15 cm (+/- 6 in) horizontal pass-to-pass accuracy.	3,895.00
		JDLINK TELEMATICS	
		Machine connectivity functions require cellular coverage. Features with JDLink Connect subscription include (unless otherwise noted): - JDLink machine measurements, Service ADVISOR Remote, Remote Display Access, Wireless Data Transfer, visualized in online and dealer support tools. See Ag Sales Manual for details. Features with JDLink Connect Upgrade subscription include: - Wireless Data Transfer and online tools. Features with JDLink Access + RDA subscription include (unless otherwise noted): - JDLink machine measurements, Service ADVISOR Remote, Remote Display Access, visualized in online and dealer support tools. See Ag Sales Manual for details. Features with JDLink Access subscription include (unless otherwise noted) - JDLink machine measurements, Service ADVISOR Remote, visualized in online and dealer support tools. See Ag Sales Manual for details. Subscription length of contract varies; Subscription renewal required after term of service for continued functionality. Option availability limited by specific geographical regions. Please refer to region and country specific price page section for appropriate order codes. Features with JDLink Access + RDA subscription include (unless otherwise noted): - JDLink machine measurements, Service ADVISOR Remote, Remote Display Access, visualized in online and dealer support tools. See Ag Sales Manual for details. Features with JDLink Connect Upgrade subscription include: - Wireless Data Transfer	
		Subscription length of contract varies; Subscription renewal required after term of service for continued functionality. Option availability limited by specific geographical regions. Please refer to region and country specific price page section for appropriate order codes.	
1899		JDLink Hardware only - Subscription Not Included Includes JDLink hardware: integrated cab wiring harness, 4G antenna, modular telematics gateway (4G MTG) with Service ADVISOR Remote capability Note: Requires JDLink subscription for JDLink functionality. Note: When GreenStar 3 2630 Display is mounted on cornerpost, Ethernet cable (order from Service parts) is required to connect Display to MTG.	In Base Price

9600 SPFH

Code	Attachment Identifier	Description	List Price Suggested USD (\$)
		ACTIVATIONS	(,,
1845		Less Application	In Base Price
1847		AutoTrac Activation - GreenStar 3 Includes AutoTrac functionality on GreenStar 3 Display or GreenStar 3 CommandCenter only Requires Guidance Ready, code 1815	3,500.00
1846		AutoTrac Activation and AutoTrac RowSense Activation - GreenStar 3 Includes AutoTrac Activation and AutoTrac RowSense functionality on GreenStar 2630 Display only. Accuracy is dependent on the receiver signal level. Requires Guidance Ready, code 1815	6,500.00
1860		Gen 4 4640 Premium Subscription 3.0, 1 year Includes first year non-transferrable Data Sync, Section Control, AutoTrac RowSense and In-Field Data Sharing applications on the Gen 4 4640 Universal Display. After term use, subscription renewals are purchased through the StellarSupport website. To enable Wireless Data Transfer or Data Sync, a JDLink Connect subscription is required. System accuracy is dependent on the StarFire receiver signal accuracy. This code is required if a 4640 is ordered	850.00
		SEAT	
1220		Deluxe Seat	In Base Price
1221		Premium cloth seat	538.00
1222		Premium leather seat Leather, heated, passively ventilated operator seat with enhanced air suspension, leather instructor seat, and leather wrapped steering wheel.	2,203.00
		RADIO	
1411		Radio Ready Radio Ready with 2 Pre-wired Speakers and Antenna.	-1,091.00
1412		Basic Radio Package AM/FM Stereo , Weatherband , Compact Disc Player, Remote Controls, Auxiliary Input Jack in right hand storage console, Two Speakers and External Antenna.	-374.00
1415		Premium Radio Package AM/FM Stereo, MP3 file support via USB port, Remote Controls, USB port in right hand storage console, Auxiliary Input Jack located in right hand storage console, Bluetooth capable microphone generation 2, Integrated Bluetooth Phone Book connection through CommandCenter, Audio-Streaming with compatible Bluetooth devices, Two Speakers, Subwoofer, and External Antenna. Radio is XM ready XM functionality can be upgraded by purchasing an XM antenna hardware and subscription via your local electric hardware dealers	In Base Price
		MIRRORS	
1310		2 rear view mirrors manually adjustable	In Base Price
1320		2 rear view mirrors electrically adjusted and heated	844.00
		LIGHTING	
1361		4 HIR (infrared) working lights in the cab roof	In Base Price

9600 SPFH

Code	Attachment Identifier	Description	List Price Suggested USD (\$)
1378		LIGHTINGContinued Premium Lighting Package (LED) Eight cab roof mounted lights: Four overhead LED worklights, two halogen high beam driving lights and two halogen low beam driving lights.	2,121.00
		TRANSMISSION	
2063		ProDrive Transmission in 40 km/h version (25 mph) includes engine speed management (road and field mode) 2WD AVAILABLE AS DEDUCT BY SELECTING OPTION CODE 8221	In Base Price
		ADVANCED HEADER HEIGHT CONTROL	
2400		Without Advanced Header Control Passive Lateral tilt	In Base Price
ground contour). Header needs to be ordered with AHC to support this functionality.		Active Lateral Tilt including Float Mode Automatic header height and header tilt control of rotary harvesting units (header following ground contour). Header needs to be ordered with AHC to support this functionality. Lateral Tilt Float Mode for Zürn direct cut header and pick-up headers in Harvest position,	4,245.00
		HEADER CONNECTION	
2420		Free Motion U-joint for mechanical Header Drive	In Base Price
2425		Automatic PTO Coupler for mechanical Header Drive Header needs to be ordered also with compatible coupling	673.00
		HEADER DRIVE	
2430		Standard variable header drive	-6,475.00
2431		Dual Header Drive Required when pick-up is equipped with an auxiliary drive (2nd hydraulic drive for the pick-up reel) DUAL HEADER DRIVE MUST BE ORDERED ALSO WITH THE PICK-UP! This option is also mandatory for vertical saw drives installed on a Zuern ProfiCut (for rape seeds)	In Base Price
		DURA LINE CONFIGURATION	
2700		Standard wear machine	In Base Price
2721		Dura Line Basic Recommended if you only harvest corn.	1,924.00
		Includes Dura Line coating for: Spiral band, Accelerator band, Spout Flap & Smooth Roll Scraper.	
2722		Dura Line Premium Recommended if you harvest corn and grass in standard conditions.	5,350.00
		Includes Dura Line coating for: Spiral band, accelerator band. Spout flap, lower spout wear liners, mid spout wear liner, front chute base liner & Smooth Roll Scraper.	

9600 SPFH

Code	Attachment Identifier	Description	List Price Suggested USD (\$)
		DURA LINE CONFIGURATIONContinued Requires Dura Line Plus Shearbar with Grass knives (code 4017) or with Corn knives (code 4018)	
2723		Dura Line Ultimate Recommended for very abrasive conditions.	7,673.00
		Includes Dura Line coating for: Spiral band, accelerator band, front chute base liner and side liner, grass chute, accelerator side wall liners, Smooth Roll Scraper. Spout flap, lower spout wear liners, mid spout wear liner, Transition Front Liners. Requires Dura Line Plus Shearbar with Grass knives (code 4017) or with Corn knives (code 4018) Requires Dura Line cutterhead knife bracket (code 4070)	
		CUTTERHEAD	
4005		40 Knife Bracket Dura-Drum cutterhead Length of Cut 7-26mm 1100 rpm Cutterhead speed	In Base Price
4007		48 Knife Bracket Dura-Drum cutterhead Length of Cut 6-22mm 1100 rpm Cutterhead speed	509.00
4008		56 Knife Bracket Dura-Drum cutterhead Length of Cut 4-17mm 1200 rpm Cutterhead speed	1,018.00
		CUTTERHEAD KNIFE HOLDER	
4060		Standard cutterhead knife holder	In Base Price
4070		Dura Line cutterhead knife holder Provides maximum knife holder wear life.	1,556.00
		CUTTERHEAD KNIFE AND SHEAR BAR	
		One alternative knives sets code 9416 or 9417 can be ordered to adapt the machine to all crop conditions	
4010		Grass knives and grass shearbar	In Base Price
4012		Corn knives and corn shearbar	396.00
4017		Grass knives and Dura Line Plus Shearbar Heavy Duty shearbar, designed for all crop usage, longer wear life.	2,199.00
4018		Corn knives and Dura Line Plus Shearbar Heavy Duty shearbar, designed for all crop usage, longer wear life.	2,595.00
		KERNEL PROCESSOR	

9600 SPFH

		FRONT WHEELS AND TIRES	
6400		Without trailer hitch	In Base Price
		HITCH	
5597		High Arch Spout for 8 Row and Pick up Recommended when side loading into open wagon, trucks or trailers. 10 and 12 row spout extensions are ordered separately.	In Base Price
5594		Long Flat Spout	-172.00
5591		Short Flat Spout	-909.00
5590		Without Spout Not orderable with Automatic spout positioning (code 8112) Not orderable with Dura Line package (code 2720)	-5,729.00
		SPOUT	
3744		Grass Chute and JD Premium KP Milo 238 triangle teeth 32% speed differential	27,933.00
0140		178 triangle teeth 32% speed differential	21,333.00
3743		32% speed differential, rear roll reversed Grass Chute and JD Premium KP Whole Crop	27,933.00
3738		includes hydraulic belt tensioner for KP Grass Chute and JD Premium KP Dura Line Sawtooth	29,046.00
		-240 mm Roll Diameter -32 % Speed Differential	
		Grass Chute and JD Premium KP -Standard KP housing -Grease Lubrication	
3713		Grass Chute Only, prepared for JD Premium KP Includes hydraulic KP belt tensioner (KP tensioning drive belt mechanism) and includes drive pulley on blower shaft. Does not include KP drive belt.	3,094.00
3711		Grass Chute Only without drive parts for Kernel Processor	In Base Price
		preparation for oil lubrication (oil reservoir and lines). Includes drive pulley on blower shaft. Also capable for JD Premium KP installation. Requires Air Compressor 8710 In U.S. and Canada, Xstream KP must be ordered under its own base code	
3714		Grass Chute Grass Chute Only, prepared for JD XStream KP Includes hydraulic KP belt tensioner (KP tensioning drive belt mechanism) and machine	7,641.00
		KERNEL PROCESSORContinued	
Code	Identifier	Description	Suggested USD (\$)

9600 SPFH

Code	Attachment Identifier	Description	List Price Suggested USD (\$)
		FRONT WHEELS AND TIRESContinued	
6785		Over 3.5m Machine Width 520/85 R46 164A8 Agribib2 Michelin (DUAL TIRES) Requires Brand Preference code 9663 (Michelin) Requires Rear Tire code 6624, 6612, 6616, 6626 or 6625	7,800.00
6712		710/70 R42 173D SFT,Wide stance Front tires; >3.5 m Machine Width: wide stance 120" Requires Brand Preference code 9679 (Mitas) Requires Rear Tire code 6624, 6612, 6613, 6625 or 6616	420.00
6737		Increased Flexion 800/70 R38 179D Axiobib Front tires; >3.5 m Machine Width: wide stance 120" Requires Brand Preference code 9663 (Michelin) Requires Rear Tire code 6624, 6612, 6616, 6626 or 6625	6,831.00
670B		Increased Flexion 900/60 R42 186D Axiobib or Increased Flexion 900/60 R42 180D Trelleborg TM1000HP Front tires; >3.5 m Machine Width: wide stance 120" Requires Brand Preference code 9663 (Michelin) Requires Rear Tire code 6624, 6612, 6625, 6626 or 6616)	7,474.00
6719		800/70 R38 178D SFT,Wide Stance Front tires; >3.5 m Machine Width: wide stance 120" Requires Brand Preference code 9679 (Mitas) Requires Rear Tire code 6624, 6612, 6625, 6626 or 6616	794.00
6740		Increased Flexion 710/70 R42 179D Axiobib Front tires; >3.5 m Machine Width: wide stance 120" Requires Brand Preference code 9663 (Michelin) Requires Rear Tire code 6612, 6624, 6625, 6626 or 6616	4,178.00
6735		3.3m Machine Width Increased Flexion 710/75 R42 176D Axiobib / TM1000HP Front tires; 3.3 m Machine Width Requires Brand Preference code 9663 (Michelin) or code 9670 (Trelleborg) Requires Rear Tire code 6624, 6612 or 6616	4,633.00
6718		Increased Flexion 800/70 R38 179D Axiobib Front tires; 3.3 m Machine Width Requires brand preference Code 9663 (Michelin) Requires Rear Tire code 6624, 6612 or 6616	3,286.00
670C		800/70 R42 Mitas SFT CHO Requires Brand Preference code 9679 (Mitas) Requires Rear Tire code 6624, 6612 or 6616	3,127.00
6725		800/70 R38 178D SFT Front tires; 3.3 m Machine Width Requires Brand Preference code 9679 (Mitas) Requires Rear Tire code 6624, 6612 or 6616	In Base Price
670A		3.5m Machine Width Increased Flexion 900/60 R42 186D Axiobib or Increased Flexion 900/60 R42 180D Trelleborg TM1000HP Front tires; 3.5 m Machine Width Requires Brand Preference code 9663 (Michelin) Requires Rear Tire code 6612, 6624, 6626, 6625, 6636, 6626 or 6616	6,059.00

9600 SPFH

Code	Attachment Identifier	Description	List Price Suggested USD (\$)
6723		FRONT WHEELS AND TIRESContinued 900/60 R42 180D TM900HP Front tires; 3.5 m Machine Width. Requires Brand Preference code 9670 (Trelleborg). Requires Rear Tire code 6612, 6624, 6626, 6625, 6636, 6626 or 6616.	
6721		900/60 R38 178A8 SFT Front tires; 3.5 m Machine Width Requires Brand Preference code 9679 (Mitas) Requires Rear Tire code 6612, 6624, 6626, 6625, 6636, 6626 or 6616	126.00
		REAR WHEELS AND TIRES	
6612		620/70 R30 178A8/166A8 IMP SFT Requires Brand Preference code 9665 (Mitas)	In Base Price
6624		VF 620/75 R30 Michelin Axiobib 2 172D Requires Brand Preference code 9667 (Michelin)	3,832.00
6616		IF 650/60 R34 165D Michelin Axiobib Requires Brand Preference code 9667 (Michelin)	4,696.00
6626		Very High Flexion 710/60 R30 167D VT-Tractor Requires Brand Preference code 9686 (Bridgestone)	3,490.00
6636		750/65 R26 171A8 Megaxbib Requires Brand Preference code 9667 (Michelin)	5,111.00
6625		750/65 R26 166D SFT Requires Brand Preference code 9665 (Mitas)	509.00
		BALLAST	
		Following weights are available factory installed, please refer to the table in the sales manual	
7300		Without ballasting	In Base Price
7374		4 Sets weight plates ((240kg) - 8 plates in total	1,193.00
7377		7 Sets weight Plates (420kg) - 14 plates in total	2,042.00
7380		10 Sets weight Plates (600kg) - 20 plates in total	2,900.00
7382		12 Sets weight Plates (720kg) - 24 plates in total	3,476.00
7384		14 Sets weight Plates (840kg) - 28 plates in total	4,048.00
		FIRE EXTINGUISHER	
1606		2.5 gallon water fire extinguisher (Amerex Mod 240) and 6kg powder fire extinguisher pressure pre-charged	In Base Price
		OPERATOR'S MANUAL AND DECALS	
9013		French OM as additional language translation of NA version	No Added Cost
9037		Spanish OM as additional language	No Added Cost

9600 SPFH

Code	Attachment Identifier	Description	List Price Suggested USD (\$)
		OPERATOR'S MANUAL AND DECALSContinued translation of NA version	
9049		Parts Catalog	No Added Cost
		AG MANAGEMENT SOLUTIONS	
8185		HarvestLab 3000	18,250.00
8191		John Deere Constituent Sensing Forage Bundle Includes a one-time activation through Stellar Support. Requires HarvestLab Sensor Includes fresh and ensiled calibration files for the following crop types. Corn/corn silage: moisture, dry matter, crude protein, starch, NDF, ADF Haylage (Alfalfa): moisture, dry matter, crude protein, sugar NDF, ADF Small grains/small grain silage (whole crop silage): moisture, dry matter, crude protein, sugar, NDF, ADF	3,800.00
		CONNECTIVITY	
8811		JDLink Connect: 5 Year subscription JDLink Connect: 5 year subscription Promotional subscription A 50 hours JDLink Access temporary subscription is automatically activated by the factory. Enables full John Deere Connected Support capabilities (Remote Display Access, Service Advisor Remote, Expert Alerts, etc.) as well as automated data exchange with the Operations Center (Wireless Data Transfer). Use of this service, and all rights and obligations of John Deere and the Customer (as identified in the applicable agreement), are governed by the terms and conditions outlined in the applicable Services and Software agreements available at www.JohnDeere.com/Agreements. If these terms and conditions are not agreeable do not proceed and do not use the service. Not available with Code 8803	In Base Price
		SEAT	
8122		Leather steering wheel Not available with 1222, automatically included.	145.00
		LIGHTING	
8142		Deluxe Service Light Package Engine compartment back, engine compartment left and right, cutterhead light Not orderable with 8147 Premium service lighting	607.00
8147		Premium service lighting (as LED) Includes LED lights at Engine compartment back, engine compartment left and right, cutterhead light, Replaces 1 standard (halogene) light in service compartment with LED light Not orderable with 8142 Deluxe Service lighting package	689.00
8143		Deluxe Worklight Package Includes 2 fascia lights, 2 worklights lower/ Driving lights lower, 2 worklight rail front, 2 work Light side in addition to base lights Not orderable with 8148 Premium worklight package	649.00
8148		Premium worklight Package (as LED)	1,301.00

9600 SPFH

Continued

Code	Attachment Identifier	Description	List Price Suggested USD (\$)
		LIGHTINGContinued Includes LED lights: 2 fascia lights, 2 worklights lower/Driving lights lower, 2 worklight rail front, 2 work Light side, Replaces standard lights with LED lights: 2 work lights rail front, 2 work lights rear, 2 spout work lights, 2 row finder lights. Additional work lights at spout base are only added with Active Fill Control (code 8529)." Not orderable with 8143 Deluxe worklight package	
8784		LED beacon lights standard beacon lights will be replaced by LED type	163.00
		OPERATOR'S STATION	
8139		Refrigerator	901.00
8140		Lateral (LH and RH) and rear window wiper and washer	771.00
8144		Display mount rail Includes ethernet harness to connect Display to MTG Required with option 4640 Display (code 182A, 182B, 182C or 182D).	107.00
8146		Footpegs	206.00
		REAR AXLE	
8221		2WD . Non-powered, non adjustable rear axle	-28,786.00
8224		4WD, powered rear axle	No Added Cost
		LIFT CYLINDER	
8425		Heavy Duty Header Lift Cylinder Recommended for 12 row ear corn headers, wide draper headers and Zürn direct cut headers.	412.00
		HEADER DRIVE	
8424		Heavy Duty Header Drive Pump size 85cc. Recommended for 12 row ear corn headers, wide draper headers, Zürn direct cut headers and corn headers with stalkchopper.	860.00
		ADDITIVE APPLICATION SYSTEM	
8801		Additive tank and dosing system, factory installed pump, pipes, control on CommandTouch, 360L Tank recommended to use with mass flow sensor Required if water injection is ordered as kit	4,346.00
8802		Additive dosing system twin line (ADS - TL) Additive dosing system twin line, 30L tank Requires 8801	1,800.00

MISCELLANEOUS

9600 SPFH

Code	Attachment Identifier	Description	List Price Suggested USD (\$)
8710		MISCELLANEOUSContinued Air Compressor package includes nozzle, hose, tank	3,669.00
		FEEDROLLS	
8319		Stone detection system	3,266.00
		CUTTERHEAD	
9415		CH recutter floor Spiral floor with replaceable knives (bypacked) Reduces long leaves in dry corn conditions Not available with Dura Line coating	1,455.00
		FEEDROLLS	
		Grain Panel Kit (code 9325) in Base for US, Canada and for Australia and New Zealand	
9326		Feedroll Sealing Kit (bypacked) For use when harvesting ear corn Includes side feedroll side wall panels	382.00
		KERNEL PROCESSOR	
8376		Electrical Kernel Processor gap adjustment	783.00
8380		Crane for KP removal complete with electric winch Highly recommended when KP is installed	1,274.00
		KERNEL PROCESSOR	
9389		40% Speed differential Pulley and belt bundle bypacked Only available with 3734, 3738, 3743 or 3744	698.00
		SPOUT AND CONTROLS	
8112		Automatic Spout positioning - Active Fill Control Ready	903.00
8535		ProTouch Automatic road / field preparation Requires 8112 Automatic spout positioning	382.00
8117		Spout Camera When this code is selected in combination with 2630 on armrest (code1825) a secondary Display (Motec or additional 2630) on the Display rail is required.	889.00
8529		Active Fill Control (AFC) Includes Rear Unloading functions Requires StarFire Receiver for rear unloading functionality. works in straight line only Includes 2 additional LED work lights at spout base. Replaces standard spout work lights with LED lights". Requires 8112 - Automatic Spout positioning - Active Fill Control Ready. For optional video feed a GS3 2630 Display on Rail or Motec display (attachment section)	10,267.00

9600 SPFH


Code	Attachment Identifier	Description SPOUT AND CONTROLSContinued with video input is required. Requires 5597 - High Arch Spout 8 Row/Pick up.	List Price Suggested USD (\$)
8534		Folding spout ready Includes hydraulic valves for folding spout Required for 12 row extensions Not with Short Flat Spout, code 5591	1,122.00
0554		SPOUT	4.040.00
9551		10 Row Extension, High Arch for machines without Active Fill Control Requires 5597 - High Arch Spout 8 Row/Pick up	1,643.00
9554		10 Row Extension, High Arch (bypacked) - for AFC with wiring harness extension for Active Fill Control Requires 5597 - High Arch Spout 8 Row/Pick up Only available with Active Fill Control , code 8529	2,208.00
9552		12 Row Folding Extension, High Arch (bypacked) includes hydraulic cylinder, hydraulic hose for machines without Active Fill Control Requires folding spout ready option 8534 Requires 5597 - High Arch Spout 8 Row/Pick up	4,690.00
9555		12 Row Folding Extension, High Arch (bypacked) - for AFC includes hydraulic cylinder, hydraulic hose, wiring harness extension for Active Fill Control Requires folding spout ready option 8534 Requires 5597 - High Arch Spout 8 Row/Pick up Only available with Active Fill Control, code 8529	5,242.00
		FRONT TIRE BRAND PREFERENCE	
9663		Michelin Brand Preferred - Front Tire	No Added Cost
9670		Trelleborg Brand Preference - Front Tire	No Added Cost
9685		Bridgestone Brand Preference - Front Tire	No Added Cost
9679		Mitas Brand Preference - Front Tire	No Added Cost
		REAR TIRE BRAND PREFERENCE	
9667		Michelin Brand Preference - Rear Tire	No Added Cost
9665		Mitas Brand Preference - Rear Tire	No Added Cost
9686		Bridgestone Brand Preference - Rear Tire	No Added Cost
		HYDRAULICS	
8603		Hydraulic rear outlet 100 l/mn	4,861.00
8602		Hydraulic actuated rear outlet Regular flow 30 l/mn Not orderable with Hydraulic rear outlet code 8603	1,379.00

9600 SPFH

Code	Attachment Identifier	Description	List Price Suggested USD (\$)
		ENGINE BLOCK HEATER	(1)
8700		110 Volt engine block heater	111.00
		ENGINE FAN	
		ENGINE STARTING AID	
8702		Ether starting kit	121.00
		EXHAUST	
8715		Stainless steel exhaust pipe	326.00
		ATTACHMENTS FOR FIELD CONVERSION	
		Accessories	
	BXE10569	Retrofit electrical Kernel Processor rolls clearance adjustment	2,437.60
		Upgrade your kernel processor from manual roll adjustments to electrical adjustments	
		Additive Application System	
	BXE10599	Additive Dosing System - High volume (360 I tank) bundle	5,259.10
		Kit contents all parts to install a high volume system on a machine not equipped with Additive Dosing System (ADS).	
	BXE10928	Water injection for grass harvest in heavy and gummy conditions	375.10
	BXE 10920	For all 8000 Series	373.10
		From MY19, for all 9000 Series	
	BXE10639	Advanced Header Height Control Advanced Header Control for 8600 -8800 or 9600 SPFH models with wagon dump 8600 - 8800 up to MY2018 9600 from MY2019	3,410.00
		Ag Management Solutions Packages	
	BXE10598	GreenStar Ready Retrofit kit for all 8000 and 9000 SPFH models	889.90
		Upgrades a "without I feature" machine into a "I ready" level. Contains mass flow sensors,	
		receiver bracket, display and receiver mounting rail and corresponding controller. Not part of this bundle is the HarvestLab bracket specific bundle	
	DV=1000		
	BXE10838	HarvestLab attachment bracket for Gen 3000 sensor Needed to install the HarvestLab sensor and required additionally to BXE10598 GreenStar	1,662.10
		Ready Retrofit kit, for "without I feature" SPFH NOTE: Works only together with Gen 3000 HarvestLab sensor, produced from MY18	
		1.0.1.2	
		Cutterhead	
	BXE10532	Adjustment shims for cutterhead liners for all 8000 and 9000 SPFH models Kit of adjustment shims with miscellaneous thickness to compensate crop flow wear for spiral	265.88
		band and side walls	

9600 SPFH

Code	Attachment Identifier	Description	List Price Suggested USD (\$)
		ATTACHMENTS FOR FIELD CONVERSIONContinued	
	BXE11002	Feedrolls Anti-accumulation kit for all 8000 SPFH model year 2018 and later, or for 9000 SPFH Avoid wrapping of materials around the lower front feedroll and enhance crop flow distribution in the crop flow channel.	550.84
	BXE10945	Stone detection system retrofit-kit for all 8000 SPFH models, or for 9000 SPFH The stone detection retrofit kit can be installed on any 8000 Series SPFH. NOTE: Only if machine is equipped with a feedroll dampening kit.	2,181.30
	BXE10861	Guidance Guidance Ready retrofit kit for 8000 or 9000 SPFH with ProDrive NOTE: - Kit does not contain AutoTrac and RowSense activations - Requires a Display, a StarFire Receiver and an AutoTrac Activation to work - To operate RowSense, the header must be properly equipped To retrofit all 8000 Series SPFH or 9000 Series SPFH	5,804.70
	BXE10601	Machine Configuration Service Lighting Package Retrofits "Deluxe Service Light" Package. Contents engine compartment back, engine compartment left and right, cutterhead light.	733.70
	BXE10629	Miscellaneous Air compressor retrofit kit for 8300 - 8600 SPFH models, or 9600 SPFH For machine up to S.N. 516999, the hose AXE70209 must be ordered separately through the normal parts channel. Kit contains air compressor, hose and a 40-L (10.6-gal.) air reservoir. NOTE: For use with Final Tier 4 (FT4) or EUstage V 13.5-L (824-cu in.) engines	4,439.60
	MC3071KIT151	Monitor + Camera + cable : - 7" TFT-Monitor - 15m system cable - Boardnet Camera (90° horizontal)	See Parts
	BXE10862	Spout 8-row spout extension for heavy grass conditions This heavy-crop 8-row extension has been developed to enhance the crop flow out of the spout in corner conditions such as heavy and sticky grass or alfalfa. This extension is more curved shaped enhancing throughput and trailer filling. For all 8000 Series For all 9000 Series	2,138.40
	BXE10841	Hydraulic folding kit for 12-row extension For all 8000 Series For all 9000 Series NOTE: This kit is required if the SPFH was not equipped ex-factory with this option 8534	875.60



9700 SPFH

Equipment for Base Machine

Tank System: roll. 1500 L Diesel tank, 90L DEF Tank Feedroll tensioning: 20 L Water tank for Handwashing. 4 feedroll springs. Hydraulic feedroll dampening. Drive System: ProDrive : hydrostatic 2 speed autoshift Infinitely Variable Length of Cut transmission Road Mode with Fuel Saving Function (engine $\ensuremath{\text{rpm}}$ to Cutterhead: Cutterhead 856 mm width / 670 mm diameter. idle when moving MFL in neutral). HD final drives 95:10 gear ratio / 10 wheel studs Remote & automatic knife sharpening system. on 335mm circle. Remote & automatic shearbar adjustment. Rear axle: Crop discharge: Accelerator speed 1800 rpm Accelerator 632 mm width / 560 mm diameter. 11,5t rear axle with 4WD Operator's Cab: Premium Cab. $\ensuremath{\mathsf{HVAC}}$ - Heating, Ventilation and Air Conditioning. Spout 210° turning angle. Deluxe seat with air suspension. Electrical System: 200 amp. Instructor seat with seat belt. 12/24 V CommandTouch GS3 Commandcenter. 1 x 200 A alternator. 3 wet charged batteries : 12 V - 154 AH. 12V power outlet (switchable) located in service Operator Control: Primary cornerpost display unit. CommandArmTM room: Adjustable steering column & telescopic steering 3rd party Silage additive pump control port. 12V power outlet located in service room 12V power outlet located in toolbox compartment. wheel. Multi-function master control lever integrated in seat armrest Radio Installation Package . Convenience outlets for power . Hvdraulics: Load sensing hydraulic system. Video ready cab . Hydrostatic variable headerdrive, pump size 85cc. JDLink Telematics ready. Automatic header detection via multicoupler. Hydrostatic variable feedrolldrive. Single acting hydraulic SCV front. Double acting hydraulic SCV front. Lighting system: Chassis Pivoting attaching frame for front end - 4 * Cab Roof Lights (1, 2 , 7 and 8) - 2 * Worklight Rail Front - 2 * Low Beam - 2 * High Beam equipment. 2 * Work light Rear Heavy duty lift cylinder. 2* Spout Worklight 1 * Ladder Lamp 2 * Rotary Beacon light MISCELLANEOUS: Air compressor package. 2 * Row finder light Auto Lube System for base machine controls 2 * Position Light Front / Turn Light Front 2 * Tail Light / Stop Light / Turn Light Rear automatically the grease supply to grease points. Integrated storage compartment with bracket for - 2 * License plate light - 1 * Service Light Toolbox Toolbox. Integrated battery compartment with main battery - 1 * Service Compartment. switch Feedroll Housing Lower front feed roll with replaceable serrated 4 Feedrolls - 2 upper feedrolls - 2 lower feedrolls. Metal Detector intergrated in lower front feed

			List Price
	Attachment		Suggested
Code	Identifier	Description	USD (\$)

Select One Code From Each Required Category

BASE MACHINE

2801Z 9700 SPFH 621,348.00 Engine max. power at 1800 rpm: 566 kW (759 hp / 770 PS) Liebherr V12 24L.

EUstage IV engine (FT4)
Permanent fan driven by engine.

9700 SPFH

Code	Attachment Identifier	Description	List Price Suggested USD (\$)
		DESTINATION	(.,
0184		North America Canada max. 40km/h travel speed allowed 25 L additional fuel for RORO shipping Rear Camera, Displayed on CommandTouch	1,309.00
0202		Grain Panel kit (bypacked) United States max. 40km/h travel speed allowed 25 L additional fuel for RORO shipping Rear Camera, Displayed on CommandTouch Grain Panel kit (bypacked)	1,309.00
		OPERATOR'S MANUAL AND DECALS	
0409		English	In Base Price
		AG MANAGEMENT SOLUTIONS PACKAGES	
1910		Without I Feature	-5,018.00
1911		"I" Ready Mass Flow Sensor Factory installed, HarvestLab ready, I decal. Display mounting rail, code 8144 can be ordered in addition, to install a second display.	In Base Price
1912		"I" ready package Mass Flow Sensor and HarvestLab Sensor Factory installed, I decal. Requires HarvestLab 3000, code 8185 Display mounting rail, code 8144 can be ordered in addition, to install a second display.	No Added Cost
1914		"I" complete SF1 Mass Flow Sensor, HarvestLab, StarFire 6000 Receiver SF1 and GreenStar 2630 or Gen 4 4640 Universal Display factory installed, connector cable, I decal Requires HarvestLab 3000, code 8185 Requires StarFire 6000 Receiver, code 1840 Requires one GreenStar 2630 or Gen 4 4640 Universal Display (code 1825, 182D or 182C) Display mounting rail, code 8144 can be ordered in addition, to install a second display.	No Added Cost
		GUIDANCE	
1800		Without Guidance	In Base Price
1815		Guidance Ready Manual RowSense Ready and AutoTrac Ready Header sensors needs to be ordered separately To use RowSense your header needs to be equipped with RowSense feelers. No Activation required to use Manual RowSense. To use AutoTrac a StarFire 6000 Receiver and a separate AutoTrac activation are required.	4,325.00
		DICDLAY	
1823		DISPLAY GreenStar 3 CommandCenter Not compatible with Harvest Doc.	In Base Price
182D		GreenStar 3 CommandCenter on Armrest and Gen 4 4640 Universal Display GreenStar 3 Command Center Touch Display 18.0 cm (7 in)	8,495.00

9700 SPFH

Code	Attachment Identifier	Description	List Price Suggested USD (\$)
		DISPLAYContinued Gen 4 4640 Universal Display:: Includes a 25.4 cm (10 in) display touch screen Display with Bulkhead Connector, 2 USB Ports, 4 video inputs and Documentation functionality. Enables Wireless Data Transfer in combination with JDLink Connect subscription. Supports ISOBUS Implements for Universal Terminal (UT) and Joystick (AUX-N) functionality for Agricultural Industry Electronics Foundation (AEF) conform implements. AutoTrac and Documentation included	
182C		GreenStar 3 2630 Display and Gen 4 4640 Universal Display GreenStar 3 2630 Display 26.0 cm (10in) Gen 4 4640 Universal Display:: Includes a 25.4 cm (10 in) display touch screen Display with Bulkhead Connector, 2 USB Ports, 4 video inputs and Documentation functionality. Enables Wireless Data Transfer in combination with JDLink Connect subscription. Supports ISOBUS Implements for Universal Terminal (UT) and Joystick (AUX-N) functionality for Agricultural Industry Electronics Foundation (AEF) conform implements. AutoTrac and Documentation included	13,130.00
		RECEIVER	
1832		Less Receiver	In Base Price
1840		StarFire 6000 Receiver - SF1 Provides access to the no-charge SF1 differential correction signal. SF1 provides +/- 15 cm (+/- 6 in) horizontal pass-to-pass accuracy.	3,895.00
		JDLINK TELEMATICS	
		Machine connectivity functions require cellular coverage. Features with JDLink Connect subscription include (unless otherwise noted): - JDLink machine measurements, Service ADVISOR Remote, Remote Display Access, Wireless Data Transfer, visualized in online and dealer support tools. See Ag Sales Manual for details. Features with JDLink Connect Upgrade subscription include: - Wireless Data Transfer and online tools. Features with JDLink Access + RDA subscription include (unless otherwise noted): - JDLink machine measurements, Service ADVISOR Remote, Remote Display Access, visualized in online and dealer support tools. See Ag Sales Manual for details. Features with JDLink Access subscription include (unless otherwise noted) - JDLink machine measurements, Service ADVISOR Remote, visualized in online and dealer support tools. See Ag Sales Manual for details. Subscription length of contract varies; Subscription renewal required after term of service for continued functionality. Option availability limited by specific geographical regions. Please refer to region and country specific price page section for appropriate order codes. Features with JDLink Access + RDA subscription include (unless otherwise noted): - JDLink machine measurements, Service ADVISOR Remote, Remote Display Access, visualized in online and dealer support tools. See Ag Sales Manual for details. Features with JDLink Connect Upgrade subscription include: - Wireless Data Transfer Subscription length of contract varies; Subscription renewal required after term of service for	
		continued functionality. Option availability limited by specific geographical regions. Please refer to region and country specific price page section for appropriate order codes.	
1899		JDLink Hardware only - Subscription Not Included Includes JDLink hardware: integrated cab wiring harness, 4G antenna, modular telematics gateway (4G MTG) with Service ADVISOR Remote capability Note: Requires JDLink subscription for JDLink functionality. Note: When GreenStar 3 2630 Display is mounted on cornerpost, Ethernet cable (order from Service parts) is required to connect Display to MTG.	In Base Price

9700 SPFH

Code	Attachment Identifier	Description	List Price Suggested USD (\$)
		ACTIVATIONS	
1845		Less Application	In Base Price
1847		AutoTrac Activation - GreenStar 3 Includes AutoTrac functionality on GreenStar 3 Display or GreenStar3 CommandCenter only Requires Guidance Ready, code 1815	3,500.00
1846		AutoTrac Activation and AutoTrac RowSense Activation - GreenStar 3 Includes AutoTrac Activation and AutoTrac RowSense functionality on GreenStar 2630 Display only. Accuracy is dependent on the receiver signal level. Requires Guidance Ready, code 1815	6,500.00
1860		Gen 4 4640 Premium Subscription 3.0, 1 year Includes first year non-transferrable Data Sync, Section Control, AutoTrac RowSense and In-Field Data Sharing applications on the Gen 4 4640 Universal Display. After term use, subscription renewals are purchased through the StellarSupport website. To enable Wireless Data Transfer or Data Sync, a JDLink Connect subscription is required. System accuracy is dependent on the StarFire receiver signal accuracy. This code is required if a 4640 is ordered	850.00
		SEAT	
1220		Deluxe Seat	In Base Price
1221		Premium cloth seat	538.00
1222		Premium leather seat Leather, heated, passively ventilated operator seat with enhanced air suspension, leather instructor seat, and leather wrapped steering wheel.	2,203.00
		RADIO	
1411		Radio Ready Radio Ready with 2 Pre-wired Speakers and Antenna.	-1,091.00
1412		Basic Radio Package AM/FM Stereo , Weatherband , Compact Disc Player, Remote Controls, Auxiliary Input Jack in right hand storage console, Two Speakers and External Antenna.	-374.00
1415		Premium Radio Package AM/FM Stereo, MP3 file support via USB port, Remote Controls, USB port in right hand storage console, Auxiliary Input Jack located in right hand storage console, Bluetooth capable microphone generation 2, Integrated Bluetooth Phone Book connection through CommandCenter, Audio-Streaming with compatible Bluetooth devices, Two Speakers, Subwoofer, and External Antenna. Radio is XM ready XM functionality can be upgraded by purchasing an XM antenna hardware and subscription via your local electric hardware dealers	In Base Price
		MIRRORS	
1310		2 rear view mirrors manually adjustable	In Base Price
1320		2 rear view mirrors electrically adjusted and heated	844.00
		LIGHTING	
1361		4 HIR (infrared) working lights in the cab roof	In Base Price

9700 SPFH

Code	Attachment Identifier	Description	List Price Suggested USD (\$)
1378		LIGHTINGContinued Premium Lighting Package (LED) Eight cab roof mounted lights: Four overhead LED worklights, two halogen high beam driving lights and two halogen low beam driving lights.	2,121.00
		TRANSMISSION	
2063		ProDrive Transmission in 40 km/h version (25 mph) includes engine speed management (road and field mode) 2WD AVAILABLE AS DEDUCT BY SELECTING OPTION CODE 8221	In Base Price
		ADVANCED HEADER HEIGHT CONTROL	
		Heavy Duty Header Lift Cylinder 8425 in base for 9700, 9800, 9900	
2400		Without Advanced Header Control Passive Lateral tilt	In Base Price
2415		Advanced Header Control (AHC) Active Lateral Tilt including Float Mode Automatic header height and header tilt control of rotary harvesting units (header following ground contour). Header needs to be ordered with AHC to support this functionality. Lateral Tilt Float Mode for Zürn direct cut header and pick-up headers in Harvest position, self centering in transport position.	4,245.00
		HEADER CONNECTION	
2420		Free Motion U-joint for mechanical Header Drive	In Base Price
2425		Automatic PTO Coupler for mechanical Header Drive Header needs to be ordered also with compatible coupling	673.00
		HEADER DRIVE	
2430		Standard variable header drive	-6,475.00
2431		Dual Header Drive Required when pick-up is equipped with an auxiliary drive (2nd hydraulic drive for the pick-up reel) DUAL HEADER DRIVE MUST BE ORDERED ALSO WITH THE PICK-UP! This option is also mandatory for vertical saw drives installed on a Zuern ProfiCut (for rape seeds)	In Base Price
		DURA LINE CONFIGURATION	
2700		Standard wear machine	In Base Price
2721		Dura Line Basic Recommended if you only harvest corn.	1,924.00
		Includes Dura Line coating for: Spiral band, Accelerator band, Spout Flap & Smooth Roll Scraper.	
2722		Dura Line Premium Recommended if you harvest corn and grass in standard conditions.	5,350.00
		Includes Dura Line coating for: Spiral band, accelerator band.	

9700 SPFH

Code	Attachment Identifier	Description	List Price Suggested USD (\$)
		DURA LINE CONFIGURATIONContinued Spout flap, lower spout wear liners, mid spout wear liner, front chute base liner & Smooth Roll Scraper. Requires Dura Line Plus Shearbar with Grass knives (code 4017) or with Corn knives (code 4018)	
2723		Dura Line Ultimate Recommended for very abrasive conditions.	7,673.00
		Includes Dura Line coating for: Spiral band, accelerator band, front chute base liner and side liner, grass chute, accelerator side wall liners, Smooth Roll Scraper. Spout flap, lower spout wear liners, mid spout wear liner, Transition Front Liners. Requires Dura Line Plus Shearbar with Grass knives (code 4017) or with Corn knives (code 4018) Requires Dura Line cutterhead knife bracket (code 4070)	
		CUTTERHEAD	
4005		40 Knife Bracket Dura-Drum cutterhead Length of Cut 7-25mm 1170 rpm Cutterhead speed	In Base Price
4007		48 Knife Bracket Dura-Drum cutterhead Length of Cut 6-21mm 1170 rpm Cutterhead speed	509.00
4008		56 Knife Bracket Dura-Drum cutterhead Length of Cut 4-16mm 1350 rpm Cutterhead speed	1,018.00
		CUTTERHEAD KNIFE HOLDER	
4060		Standard cutterhead knife holder	In Base Price
4070		Dura Line cutterhead knife holder Provides maximum knife holder wear life.	1,556.00
		CUTTERHEAD KNIFE AND SHEAR BAR	
		One alternative knives sets code 9416 or 9417 can be ordered to adapt the machine to all crop conditions	
4010		Grass knives and grass shearbar	In Base Price
4012		Corn knives and corn shearbar	396.00
4017		Grass knives and Dura Line Plus Shearbar Heavy Duty shearbar, designed for all crop usage, longer wear life.	2,199.00
4018		Corn knives and Dura Line Plus Shearbar Heavy Duty shearbar, designed for all crop usage, longer wear life.	2,595.00
		KERNEL PROCESSOR	

9700 SPFH

Code	Attachment Identifier	Description	List Price Suggested USD (\$)
		KERNEL PROCESSORContinued	
3714		Grass Chute Grass Chute Only, prepared for JD XStream KP Includes hydraulic KP belt tensioner (KP tensioning drive belt mechanism) and machine preparation for oil lubrication (oil reservoir and lines). Includes drive pulley on blower shaft. Also capable for JD Premium KP installation. In U.S. and Canada, Xstream KP must be ordered under its own base code	6,843.00
3711		Grass Chute Only without drive parts for Kernel Processor	In Base Price
3713		Grass Chute Only, prepared for JD Premium KP Includes hydraulic KP belt tensioner (KP tensioning drive belt mechanism) and includes drive pulley on blower shaft. Does not include KP drive belt.	3,094.00
		Grass Chute and JD Premium KP -Standard KP housing -Grease Lubrication -240 mm Roll Diameter -32 % Speed Differential includes hydraulic belt tensioner for KP	
3738		Grass Chute and JD Premium KP Dura Line Sawtooth 32% speed differential, rear roll reversed	29,046.00
3743		Grass Chute and JD Premium KP Whole Crop 178 triangle teeth 32% speed differential	27,933.00
3744		Grass Chute and JD Premium KP Milo 238 triangle teeth 32% speed differential	27,933.00
		SPOUT	
5590		Without Spout Not orderable with Automatic spout positioning (code 8112) Not orderable with Dura Line package (code 2720)	-5,729.00
5591		Short Flat Spout	-909.00
5594		Long Flat Spout	-172.00
5597		High Arch Spout for 8 Row and Pick up Recommended when side loading into open wagon, trucks or trailers. 10 and 12 row spout extensions are ordered separately.	In Base Price
		HITCH	
6400		Without trailer hitch	In Base Price
		FRONT WHEELS AND TIRES	

9700 SPFH

Code	Attachment Identifier	Description	List Price Suggested USD (\$)
		FRONT WHEELS AND TIRESContinued	
6785		Over 3.5m Machine Width 520/85 R46 164A8 Agribib2 Michelin (DUAL TIRES) Requires Brand Preference code 9663 (Michelin) Requires Rear Tire code 6624, 6612, 6616, 6626 or 6625	7,380.00
6712		710/70 R42 173D SFT,Wide stance Front tires; >3.5 m Machine Width: wide stance 120" Requires Brand Preference code 9679 (Mitas) Requires Rear Tire code 6624, 6612, 6613, 6625 or 6616	In Base Price
6737		Increased Flexion 800/70 R38 179D Axiobib Front tires; >3.5 m Machine Width: wide stance 120" Requires Brand Preference code 9663 (Michelin) Requires Rear Tire code 6624, 6612, 6616, 6626 or 6625	6,411.00
670D		800/70 R42 Mitas SFT CHO Requires Brand Preference code 9679 (Mitas) Requires Rear Tire code 6624, 6612, 6625, 6626 or 6616)	3,949.00
670B		Increased Flexion 900/60 R42 186D Axiobib or Increased Flexion 900/60 R42 180D Trelleborg TM1000HP Front tires; >3.5 m Machine Width: wide stance 120" Requires Brand Preference code 9663 (Michelin) or code 9670 (Trelleborg) Requires Rear Tire code 6624, 6612, 6625, 6626 or 6616)	7,054.00
6735		3.3m Machine Width Increased Flexion 710/75 R42 176D Axiobib / TM1000HP Front tires; 3.3 m Machine Width Requires Brand Preference code 9663 (Michelin) or code 9670 (Trelleborg) Requires Rear Tire code 6624, 6612 or 6616	4,213.00
6718		Increased Flexion 800/70 R38 179D Axiobib Front tires; 3.3 m Machine Width Requires brand preference Code 9663 (Michelin) Requires Rear Tire code 6624, 6612 or 6616	2,866.00
670C		800/70 R42 Mitas SFT CHO Requires Brand Preference code 9679 (Mitas) Requires Rear Tire code 6624, 6612 or 6616	2,707.00
670A		3.5m Machine Width Increased Flexion 900/60 R42 186D Axiobib or Increased Flexion 900/60 R42 180D Trelleborg TM1000HP Front tires; 3.5 m Machine Width Requires Brand Preference code 9663 (Michelin) or code 9670 (Trelleborg) Requires Rear Tire code 6612, 6624, 6626, 6625, 6636, 6626 or 6616	5,639.00
		REAR WHEELS AND TIRES	
6612		620/70 R30 178A8/166A8 IMP SFT Requires Brand Preference code 9665 (Mitas)	In Base Price
6624		VF 620/75 R30 Michelin Axiobib 2 172D Requires Brand Preference code 9667 (Michelin)	3,832.00
6616		IF 650/60 R34 165D Michelin Axiobib	4,696.00

9700 SPFH

Continued

Code	Attachment Identifier	Description	List Price Suggested USD (\$)
		REAR WHEELS AND TIRESContinued Requires Brand Preference code 9667 (Michelin)	
6626		Very High Flexion 710/60 R30 167D VT-Tractor Requires Brand Preference code 9686 (Bridgestone)	3,490.00
6636		750/65 R26 171A8 Megaxbib Requires Brand Preference code 9667 (Michelin)	5,111.00
6625		750/65 R26 166D SFT Requires Brand Preference code 9665 (Mitas)	509.00
		BALLAST	
		Following weights are available factory installed, please refer to the table in the sales manual	
7300		Without ballasting	In Base Price
7374		4 Sets weight plates ((240kg) - 8 plates in total	1,193.00
7377		7 Sets weight Plates (420kg) - 14 plates in total	2,042.00
7380		10 Sets weight Plates (600kg) - 20 plates in total	2,900.00
7382		12 Sets weight Plates (720kg) - 24 plates in total	3,476.00
7384		14 Sets weight Plates (840kg) - 28 plates in total	4,048.00
		FIRE EXTINGUISHER	
1606		2.5 gallon water fire extinguisher (Amerex Mod 240) and 6kg powder fire extinguisher pressure pre-charged	In Base Price
		OPERATOR'S MANUAL AND DECALS	
9013		French OM as additional language translation of NA version	No Added Cost
9037		Spanish OM as additional language translation of NA version	No Added Cost
9049		Parts Catalog	No Added Cost
		AG MANAGEMENT SOLUTIONS	
8185		HarvestLab 3000	18,250.00
8191		John Deere Constituent Sensing Forage Bundle Includes a one-time activation through Stellar Support. Requires HarvestLab Sensor Includes fresh and ensiled calibration files for the following crop types. Corn/corn silage: moisture, dry matter, crude protein, starch, NDF, ADF Haylage (Alfalfa): moisture, dry matter, crude protein, sugar NDF, ADF Small grains/small grain silage (whole crop silage): moisture, dry matter, crude protein, sugar, NDF, ADF	3,800.00

CONNECTIVITY

9700 SPFH

Code	Attachment Identifier	Description	List Price Suggested USD (\$)
8811		CONNECTIVITYContinued JDLink Connect: 5 Year subscription JDLink Connect: 5 year subscription Promotional subscription A 50 hours JDLink Access temporary subscription is automatically activated by the factory. Enables full John Deere Connected Support capabilities (Remote Display Access, Service Advisor Remote, Expert Alerts, etc.) as well as automated data exchange with the Operations Center (Wireless Data Transfer). Use of this service, and all rights and obligations of John Deere and the Customer (as identified in the applicable agreement), are governed by the terms and conditions outlined in the applicable Services and Software agreements available at www.JohnDeere.com/Agreements. If these terms and conditions are not agreeable do not proceed and do not use the service. Not available with Code 8803	In Base Price
		SEAT	
8122		Leather steering wheel Not available with 1222, automatically included.	145.00
		LIGHTING	
8142		Deluxe Service Light Package Engine compartment back, engine compartment left and right, cutterhead light Not orderable with 8147 Premium service lighting	607.00
8147		Premium service lighting (as LED) Includes LED lights at Engine compartment back, engine compartment left and right, cutterhead light, Replaces 1 standard (halogene) light in service compartment with LED light Not orderable with 8142 Deluxe Service lighting package	689.00
8143		Deluxe Worklight Package Includes 2 fascia lights, 2 worklights lower/ Driving lights lower, 2 worklight rail front, 2 work Light side in addition to base lights Not orderable with 8148 Premium worklight package	649.00
8148		Premium worklight Package (as LED) Includes LED lights: 2 fascia lights, 2 worklights lower/ Driving lights lower, 2 worklight rail front, 2 work Light side, Replaces standard lights with LED lights: 2 work lights rail front, 2 work lights rear, 2 spout work lights, 2 row finder lights. Additional work lights at spout base are only added with Active Fill Control (code 8529)." Not orderable with 8143 Deluxe worklight package	1,301.00
8784		LED beacon lights standard beacon lights will be replaced by LED type	163.00
		OPERATOR'S STATION	
8139		Refrigerator	901.00
8140		Lateral (LH and RH) and rear window wiper and washer	771.00
8144		Display mount rail Includes ethernet harness to connect Display to MTG Required with option 4640 Display (code 182A, 182B, 182C or 182D).	107.00

9700 SPFH

Code	Attachment Identifier	Description	List Price Suggested USD (\$)
		OPERATOR'S STATIONContinued	
8146		Footpegs	206.00
		REAR AXLE	
8221		2WD . Non-powered, non adjustable rear axle	-28,786.00
8224		4WD, powered rear axle	No Added Cost
		HEADER DRIVE	
8426		Heavy Duty Header Drive Pump size 110cc.	860.00
		ADDITIVE APPLICATION SYSTEM	
8801		Additive tank and dosing system, factory installed pump, pipes, control on CommandTouch, 360L Tank recommended to use with mass flow sensor Required if water injection is ordered as kit	4,346.00
8802		Additive dosing system twin line (ADS - TL) Additive dosing system twin line, 30L tank Requires 8801	1,800.00
		FEEDROLLS	
8319		Stone detection system	3,266.00
		CUTTERHEAD	
9415		CH recutter floor Spiral floor with replaceable knives (bypacked) Reduces long leaves in dry corn conditions Not available with Dura Line coating	1,455.00
		FEEDROLLS	
		Grain Panel Kit (code 9325) in Base for US, Canada and for Australia and New Zealand	
9326		Feedroll Sealing Kit (bypacked) For use when harvesting ear corn Includes side feedroll side wall panels	382.00
		KERNEL PROCESSOR	
8376		Electrical Kernel Processor gap adjustment	783.00
8380		Crane for KP removal complete with electric winch Highly recommended when KP is installed	1,274.00
		KERNEL PROCESSOR	
9389		40% Speed differential	698.00

9700 SPFH

Code	Attachment Identifier	Description	List Price Suggested USD (\$)
		KERNEL PROCESSORContinued Pulley and belt bundle bypacked Only available with 3734, 3738, 3743 or 3744	
		SPOUT AND CONTROLS	
8112		Automatic Spout positioning - Active Fill Control Ready	903.00
8535		ProTouch Automatic road / field preparation Requires 8112 Automatic spout positioning	382.00
8117		Spout Camera When this code is selected in combination with 2630 on armrest (code1825) a secondary Display (Motec or additional 2630) on the Display rail is required.	889.00
8529		Active Fill Control (AFC) Includes Rear Unloading functions Requires StarFire Receiver for rear unloading functionality. works in straight line only Includes 2 additional LED work lights at spout base. Replaces standard spout work lights with LED lights". Requires 8112 - Automatic Spout positioning - Active Fill Control Ready. For optional video feed a GS3 2630 Display on Rail or Motec display (attachment section) with video input is required. Requires 5597 - High Arch Spout 8 Row/Pick up.	10,267.00
8534		Folding spout ready Includes hydraulic valves for folding spout Required for 12 row extensions Not with Short Flat Spout, code 5591	1,122.00
		SPOUT	
9551		10 Row Extension, High Arch for machines without Active Fill Control Requires 5597 - High Arch Spout 8 Row/Pick up	1,643.00
9554		10 Row Extension, High Arch (bypacked) - for AFC with wiring harness extension for Active Fill Control Requires 5597 - High Arch Spout 8 Row/Pick up Only available with Active Fill Control, code 8529	2,208.00
9552		12 Row Folding Extension, High Arch (bypacked) includes hydraulic cylinder, hydraulic hose for machines without Active Fill Control Requires folding spout ready option 8534 Requires 5597 - High Arch Spout 8 Row/Pick up	4,690.00
9555		12 Row Folding Extension, High Arch (bypacked) - for AFC includes hydraulic cylinder, hydraulic hose, wiring harness extension for Active Fill Control Requires folding spout ready option 8534 Requires 5597 - High Arch Spout 8 Row/Pick up Only available with Active Fill Control, code 8529	5,242.00
		FRONT TIRE BRAND PREFERENCE	
9663		Michelin Brand Preferred - Front Tire	No Added Cost

9700 SPFH

Code	Attachment Identifier	Description	List Price Suggested USD (\$)
9670		FRONT TIRE BRAND PREFERENCEContinued Trelleborg Brand Preference - Front Tire	No Added Cost
9685		Bridgestone Brand Preference - Front Tire	No Added Cost
9679		Mitas Brand Preference - Front Tire	No Added Cost
		REAR TIRE BRAND PREFERENCE	
9667		Michelin Brand Preference - Rear Tire	No Added Cost
9665		Mitas Brand Preference - Rear Tire	No Added Cost
9686		Bridgestone Brand Preference - Rear Tire	No Added Cost
		HYDRAULICS	
8603		Hydraulic rear outlet 100 l/mn	4,861.00
		ENGINE BLOCK HEATER	
8700		110 Volt engine block heater	111.00
		ENGINE STARTING AID	
8705		Air Intake Heater replaces ether starting aid kit on Liebherr engines	123.00
		EXHAUST	
8715		Stainless steel exhaust pipe	326.00
		ATTACHMENTS FOR FIELD CONVERSION	
	BXE10569	Accessories Retrofit electrical Kernel Processor rolls clearance adjustment Upgrade your kernel processor from manual roll adjustments to electrical adjustments	2,437.60
	BXE10599	Additive Application System Additive Dosing System - High volume (360 I tank) bundle Kit contents all parts to install a high volume system on a machine not equipped with Additive Dosing System (ADS).	5,259.10
	BXE10928	Water injection for grass harvest in heavy and gummy conditions For all 8000 Series From MY19, for all 9000 Series	375.10
	BXE10598	Ag Management Solutions Packages GreenStar Ready Retrofit kit for all 8000 and 9000 SPFH models Upgrades a "without I feature" machine into a "I ready" level. Contains mass flow sensors, receiver bracket, display and receiver mounting rail and corresponding controller. Not part of this bundle is the HarvestLab bracket specific bundle	889.90

9700 SPFH

Code	Attachment Identifier	Description	List Price Suggested USD (\$)
	BXE10838	ATTACHMENTS FOR FIELD CONVERSIONContinued HarvestLab attachment bracket for Gen 3000 sensor Needed to install the HarvestLab sensor and required additionally to BXE10598 GreenStar Ready Retrofit kit, for "without I feature" SPFH NOTE: Works only together with Gen 3000 HarvestLab sensor, produced from MY18	1,662.10
	BXE10532	Cutterhead Adjustment shims for cutterhead liners for all 8000 and 9000 SPFH models Kit of adjustment shims with miscellaneous thickness to compensate crop flow wear for spiral band and side walls	265.88
	BXE11002	Feedrolls Anti-accumulation kit for all 8000 SPFH model year 2018 and later, or for 9000 SPFH Avoid wrapping of materials around the lower front feedroll and enhance crop flow distribution in the crop flow channel.	550.84
	BXE10945	Stone detection system retrofit-kit for all 8000 SPFH models, or for 9000 SPFH The stone detection retrofit kit can be installed on any 8000 Series SPFH. NOTE: Only if machine is equipped with a feedroll dampening kit.	2,181.30
	BXE10861	Guidance Guidance Ready retrofit kit for 8000 or 9000 SPFH with ProDrive NOTE: - Kit does not contain AutoTrac and RowSense activations - Requires a Display, a StarFire Receiver and an AutoTrac Activation to work - To operate RowSense, the header must be properly equipped To retrofit all 8000 Series SPFH or 9000 Series SPFH	5,804.70
	BXE10601	Machine Configuration Service Lighting Package Retrofits "Deluxe Service Light" Package. Contents engine compartment back, engine compartment left and right, cutterhead light.	733.70
	MC3071KIT151	Miscellaneous Monitor + Camera + cable : - 7" TFT-Monitor - 15m system cable - Boardnet Camera (90° horizontal)	See Parts
	BXE10862	Spout 8-row spout extension for heavy grass conditions This heavy-crop 8-row extension has been developed to enhance the crop flow out of the spout in corner conditions such as heavy and sticky grass or alfalfa. This extension is more curved shaped enhancing throughput and trailer filling. For all 8000 Series For all 9000 Series	2,138.40
	BXE10841	Hydraulic folding kit for 12-row extension For all 8000 Series For all 9000 Series NOTE: This kit is required if the SPFH was not equipped ex-factory with this option 8534	875.60

9800 SPFH

Equipment for Base Machine

Metal Detector intergrated in lower front feed Tank System: 1500 L Diesel tank. roll. 90L DEF Tank Feedroll tensioning: 20 L Water tank for Handwashing. 4 feedroll springs. Drive System: Hydraulic feedroll dampening. ProDrive : hydrostatic 2 speed autoshift transmission Infinitely Variable Length of Cut. Road Mode with Fuel Saving Function (engine rpm to idle when moving MFL in neutral). Cutterhead HD final drives 95:10 gear ratio / 10 wheel studs Cutterhead 856 mm width / 670 mm diameter. Remote & automatic knife sharpening system. on 335mm circle. Remote & automatic shearbar adjustment. Rear axle: 11,5t rear axle with 4WD Crop discharge: Accelerator speed 1800 rpm Accelerator 632 mm width / 560 mm diameter. Operator's Cab: Premium Cab. HVAC - Heating, Ventilation and Air Conditioning. Spout 210° turning angle. Deluxe seat with air suspension. Electrical System: Instructor seat with seat belt. CommandTouch GS3 Commandcenter. 200 amp. 12/24 V 1×200 A alternator. 3 wet charged batteries : 12 V - 154 AH. Operator Control: Primary cornerpost display unit. 12V power outlet (switchable) located in service CommandArmTM Adjustable steering column & telescopic steering wheel. room 3rd party Silage additive pump control port. 12V power outlet located in service room Multi-function master control lever integrated in seat armrest Radio Installation Package . 12V power outlet located in toolbox compartment. Convenience outlets for power . Video ready cab . Hydraulics: JDLink Telematics ready. Hydrostatic variable headerdrive, pump size 85cc. Automatic header detection via multicoupler. Hydrostatic variable feedrolldrive. Single acting hydraulic SCV front. Double acting hydraulic SCV front. Lighting system: Hydraulic header drive. - 4 * Cab Roof Lights (1, 2, 7 and 8) - 2 * Worklight Rail Front Chassis Pivoting attaching frame for front end - 2 * Low Beam equipment. - 2 * High Beam * Work light Rear Heavy duty lift cylinder. 2* Spout Worklight 1 * Ladder Lamp MISCELLANEOUS: 2 * Rotary Beacon light Air compressor package. Auto Lube System for base machine controls automatically the grease supply to grease points. Integrated storage compartment with bracket for 2 * Row finder light 2 * Position Light Front / Turn Light Front 2 * Tail Light / Stop Light / Turn Light Rear 2 * License plate light 1 * Service Light Toolbox Toolbox. Integrated battery compartment with main battery - 1 * Service Compartment. switch Feedroll Housing : Lower front feed roll with replaceable serrated 4 Feedrolls - 2 upper feedrolls - 2 lower feedrolls.

		List Price
Attachmer	t	Suggested
Code Identifier	Description	USD (\$)

Select One Code From Each Required Category

BASE MACHINE

2811Z 9800 SPFH 661,218.00 Engine max. power at 1800 rpm: 640 kW (858 hp / 870 PS) Liebherr V12 24L.

EUstage IV engine (FT4)
Permanent fan driven by engine.

9800 SPFH

Code	Attachment Identifier	Description	List Price Suggested USD (\$)
		DESTINATION	
0184		North America Canada max. 40km/h travel speed allowed 25 L additional fuel for RORO shipping Rear Camera, Displayed on CommandTouch Grain Panel kit (bypacked)	1,309.00
0202		United States max. 40km/h travel speed allowed 25 L additional fuel for RORO shipping Rear Camera, Displayed on CommandTouch Grain Panel kit (bypacked)	1,309.00
		OPERATOR'S MANUAL AND DECALS	
0409		English	In Base Price
		AG MANAGEMENT SOLUTIONS PACKAGES	
1910		Without I Feature	-5,018.00
1911		"I" Ready Mass Flow Sensor Factory installed, HarvestLab ready, I decal. Display mounting rail, code 8144 can be ordered in addition, to install a second display.	In Base Price
1912		"I" ready package Mass Flow Sensor and HarvestLab Sensor Factory installed, I decal. Requires HarvestLab 3000, code 8185 Display mounting rail, code 8144 can be ordered in addition, to install a second display.	No Added Cost
1914		"I" complete SF1 Mass Flow Sensor, HarvestLab, StarFire 6000 Receiver SF1 and GreenStar 2630 or Gen 4 4640 Universal Display factory installed, connector cable, I decal Requires HarvestLab 3000, code 8185 Requires StarFire 6000 Receiver, code 1840 Requires one GreenStar 2630 or Gen 4 4640 Universal Display (code 1825, 182D or 182C) Display mounting rail, code 8144 can be ordered in addition, to install a second display.	No Added Cost
		GUIDANCE	
1800		Without Guidance	In Base Price
1815		Guidance Ready Manual RowSense Ready and AutoTrac Ready Header sensors needs to be ordered separately To use RowSense your header needs to be equipped with RowSense feelers. No Activation required to use Manual RowSense. To use AutoTrac a StarFire 6000 Receiver and a separate AutoTrac activation are required.	4,325.00
		DISPLAY	
1823		GreenStar 3 CommandCenter Not compatible with Harvest Doc.	In Base Price
182D		GreenStar 3 CommandCenter on Armrest and Gen 4 4640 Universal Display GreenStar 3 Command Center Touch Display 18.0 cm (7 in)	8,495.00

9800 SPFH

Code	Attachment Identifier	Description	List Price Suggested USD (\$)
		DISPLAYContinued Gen 4 4640 Universal Display:: Includes a 25.4 cm (10 in) display touch screen Display with Bulkhead Connector, 2 USB Ports, 4 video inputs and Documentation functionality. Enables Wireless Data Transfer in combination with JDLink Connect subscription. Supports ISOBUS Implements for Universal Terminal (UT) and Joystick (AUX-N) functionality for Agricultural Industry Electronics Foundation (AEF) conform implements. AutoTrac and Documentation included	
182C		GreenStar 3 2630 Display and Gen 4 4640 Universal Display GreenStar 3 2630 Display 26.0 cm (10in) Gen 4 4640 Universal Display:: Includes a 25.4 cm (10 in) display touch screen Display with Bulkhead Connector, 2 USB Ports, 4 video inputs and Documentation functionality. Enables Wireless Data Transfer in combination with JDLink Connect subscription. Supports ISOBUS Implements for Universal Terminal (UT) and Joystick (AUX-N) functionality for Agricultural Industry Electronics Foundation (AEF) conform implements. AutoTrac and Documentation included	13,130.00
		RECEIVER	
1832		Less Receiver	In Base Price
1840		StarFire 6000 Receiver - SF1 Provides access to the no-charge SF1 differential correction signal. SF1 provides +/- 15 cm (+/- 6 in) horizontal pass-to-pass accuracy.	3,895.00
		JDLINK TELEMATICS	
		Machine connectivity functions require cellular coverage. Features with JDLink Connect subscription include (unless otherwise noted): - JDLink machine measurements, Service ADVISOR Remote, Remote Display Access, Wireless Data Transfer, visualized in online and dealer support tools. See Ag Sales Manual for details. Features with JDLink Connect Upgrade subscription include: - Wireless Data Transfer and online tools. Features with JDLink Access + RDA subscription include (unless otherwise noted): - JDLink machine measurements, Service ADVISOR Remote, Remote Display Access, visualized in online and dealer support tools. See Ag Sales Manual for details. Features with JDLink Access subscription include (unless otherwise noted) - JDLink machine measurements, Service ADVISOR Remote, visualized in online and dealer support tools. See Ag Sales Manual for details. Subscription length of contract varies; Subscription renewal required after term of service for continued functionality. Option availability limited by specific geographical regions. Please refer to region and country specific price page section for appropriate order codes. Features with JDLink Access + RDA subscription include (unless otherwise noted): - JDLink machine measurements, Service ADVISOR Remote, Remote Display Access, visualized in online and dealer support tools. See Ag Sales Manual for details. Features with JDLink Connect Upgrade subscription include: - Wireless Data Transfer	
		Subscription length of contract varies; Subscription renewal required after term of service for continued functionality. Option availability limited by specific geographical regions. Please refer to region and country specific price page section for appropriate order codes.	
1899		JDLink Hardware only - Subscription Not Included Includes JDLink hardware: integrated cab wiring harness, 4G antenna, modular telematics gateway (4G MTG) with Service ADVISOR Remote capability Note: Requires JDLink subscription for JDLink functionality. Note: When GreenStar 3 2630 Display is mounted on cornerpost, Ethernet cable (order from Service parts) is required to connect Display to MTG.	In Base Price

9800 SPFH

Code	Attachment Identifier	Description	List Price Suggested USD (\$)
		ACTIVATIONS	(,,
1845		Less Application	In Base Price
1847		AutoTrac Activation - GreenStar 3 Includes AutoTrac functionality on GreenStar 3 Display or GreenStar 3 CommandCenter only Requires Guidance Ready, code 1815	3,500.00
1846		AutoTrac Activation and AutoTrac RowSense Activation - GreenStar 3 Includes AutoTrac Activation and AutoTrac RowSense functionality on GreenStar 2630 Display only. Accuracy is dependent on the receiver signal level. Requires Guidance Ready, code 1815	6,500.00
1860		Gen 4 4640 Premium Subscription 3.0, 1 year Includes first year non-transferrable Data Sync, Section Control, AutoTrac RowSense and In-Field Data Sharing applications on the Gen 4 4640 Universal Display. After term use, subscription renewals are purchased through the StellarSupport website. To enable Wireless Data Transfer or Data Sync, a JDLink Connect subscription is required. System accuracy is dependent on the StarFire receiver signal accuracy. This code is required if a 4640 is ordered	850.00
		SEAT	
1220		Deluxe Seat	In Base Price
1221		Premium cloth seat	538.00
1222		Premium leather seat Leather, heated, passively ventilated operator seat with enhanced air suspension, leather instructor seat, and leather wrapped steering wheel.	2,203.00
		RADIO	
1411		Radio Ready Radio Ready with 2 Pre-wired Speakers and Antenna.	-1,091.00
1412		Basic Radio Package AM/FM Stereo , Weatherband , Compact Disc Player, Remote Controls, Auxiliary Input Jack in right hand storage console, Two Speakers and External Antenna.	-374.00
1415		Premium Radio Package AM/FM Stereo, MP3 file support via USB port, Remote Controls, USB port in right hand storage console, Auxiliary Input Jack located in right hand storage console, Bluetooth capable microphone generation 2, Integrated Bluetooth Phone Book connection through CommandCenter, Audio-Streaming with compatible Bluetooth devices, Two Speakers, Subwoofer, and External Antenna. Radio is XM ready XM functionality can be upgraded by purchasing an XM antenna hardware and subscription via your local electric hardware dealers	In Base Price
		MIRRORS	
1310		2 rear view mirrors manually adjustable	In Base Price
1320		2 rear view mirrors electrically adjusted and heated	844.00
		LIGHTING	
1361		4 HIR (infrared) working lights in the cab roof	In Base Price

9800 SPFH

Code	Attachment Identifier	Description	List Price Suggested USD (\$)
1378		LIGHTINGContinued Premium Lighting Package (LED) Eight cab roof mounted lights: Four overhead LED worklights, two halogen high beam driving lights and two halogen low beam driving lights.	2,121.00
		TRANSMISSION	
2063		ProDrive Transmission in 40 km/h version (25 mph) includes engine speed management (road and field mode) 2WD AVAILABLE AS DEDUCT BY SELECTING OPTION CODE 8221	In Base Price
		ADVANCED HEADER HEIGHT CONTROL	
		Heavy Duty Header Lift Cylinder 8425 in base for 9700, 9800, 9900	
2400		Without Advanced Header Control Passive Lateral tilt	In Base Price
2415		Advanced Header Control (AHC) Active Lateral Tilt including Float Mode Automatic header height and header tilt control of rotary harvesting units (header following ground contour). Header needs to be ordered with AHC to support this functionality. Lateral Tilt Float Mode for Zürn direct cut header and pick-up headers in Harvest position, self centering in transport position.	4,245.00
		HEADER CONNECTION	
2420		Free Motion U-joint for mechanical Header Drive	In Base Price
2425		Automatic PTO Coupler for mechanical Header Drive Header needs to be ordered also with compatible coupling	673.00
		HEADER DRIVE	
2430		Standard variable header drive	-6,475.00
2431		Dual Header Drive Required when pick-up is equipped with an auxiliary drive (2nd hydraulic drive for the pick-up reel) DUAL HEADER DRIVE MUST BE ORDERED ALSO WITH THE PICK-UP! This option is	In Base Price
		also mandatory for vertical saw drives installed on a Zuern ProfiCut (for rape seeds)	
2700		DURA LINE CONFIGURATION Standard wear machine	In Base Price
2700			III Base I floo
2721		Dura Line Basic Recommended if you only harvest corn.	1,924.00
		Includes Dura Line coating for: Spiral band, Accelerator band, Spout Flap & Smooth Roll Scraper.	
2722		Dura Line Premium Recommended if you harvest corn and grass in standard conditions.	5,350.00
		Includes Dura Line coating for: Spiral band, accelerator band.	

9800 SPFH

Code	Attachment Identifier	Description	List Price Suggested USD (\$)
		DURA LINE CONFIGURATIONContinued Spout flap, lower spout wear liners, mid spout wear liner, front chute base liner & Smooth Roll Scraper. Requires Dura Line Plus Shearbar with Grass knives (code 4017) or with Corn knives (code 4018)	
2723		Dura Line Ultimate Recommended for very abrasive conditions.	7,673.00
		Includes Dura Line coating for: Spiral band, accelerator band, front chute base liner and side liner, grass chute, accelerator side wall liners, Smooth Roll Scraper. Spout flap, lower spout wear liners, mid spout wear liner, Transition Front Liners. Requires Dura Line Plus Shearbar with Grass knives (code 4017) or with Corn knives (code 4018) Requires Dura Line cutterhead knife bracket (code 4070)	
		CUTTERHEAD	
4005		40 Knife Bracket Dura-Drum cutterhead Length of Cut 7-25mm 1170 rpm Cutterhead speed	In Base Price
4007		48 Knife Bracket Dura-Drum cutterhead Length of Cut 6-21mm 1170 rpm Cutterhead speed	509.00
4008		56 Knife Bracket Dura-Drum cutterhead Length of Cut 4-16mm 1350 rpm Cutterhead speed	1,018.00
		CUTTERHEAD KNIFE HOLDER	
4060		Standard cutterhead knife holder	In Base Price
4070		Dura Line cutterhead knife holder Provides maximum knife holder wear life.	1,556.00
		CUTTERHEAD KNIFE AND SHEAR BAR	
		One alternative knives sets code 9416 or 9417 can be ordered to adapt the machine to all crop conditions	
4010		Grass knives and grass shearbar	In Base Price
4012		Corn knives and corn shearbar	396.00
4017		Grass knives and Dura Line Plus Shearbar Heavy Duty shearbar, designed for all crop usage, longer wear life.	2,199.00
4018		Corn knives and Dura Line Plus Shearbar Heavy Duty shearbar, designed for all crop usage, longer wear life.	2,595.00
		KERNEL PROCESSOR	

9800 SPFH

Code	Attachment Identifier	Description	List Price Suggested USD (\$)
		KERNEL PROCESSORContinued	
3714		Grass Chute Grass Chute Only, prepared for JD XStream KP Includes hydraulic KP belt tensioner (KP tensioning drive belt mechanism) and machine preparation for oil lubrication (oil reservoir and lines). Includes drive pulley on blower shaft. Also capable for JD Premium KP installation. In U.S. and Canada, Xstream KP must be ordered under its own base code	6,843.00
3711		Grass Chute Only without drive parts for Kernel Processor	In Base Price
3713		Grass Chute Only, prepared for JD Premium KP Includes hydraulic KP belt tensioner (KP tensioning drive belt mechanism) and includes drive pulley on blower shaft. Does not include KP drive belt.	3,094.00
		Grass Chute and JD Premium KP -Standard KP housing -Grease Lubrication -240 mm Roll Diameter -32 % Speed Differential includes hydraulic belt tensioner for KP	
3738		Grass Chute and JD Premium KP Dura Line Sawtooth 32% speed differential, rear roll reversed	29,046.00
3743		Grass Chute and JD Premium KP Whole Crop 178 triangle teeth 32% speed differential	27,933.00
3744		Grass Chute and JD Premium KP Milo 238 triangle teeth 32% speed differential	27,933.00
		SPOUT	
5590		Without Spout Not orderable with Automatic spout positioning (code 8112) Not orderable with Dura Line package (code 2720)	-5,729.00
5591		Short Flat Spout	-909.00
5594		Long Flat Spout	-172.00
5597		High Arch Spout for 8 Row and Pick up Recommended when side loading into open wagon, trucks or trailers. 10 and 12 row spout extensions are ordered separately.	In Base Price
		HITCH	
6400		Without trailer hitch	In Base Price
		FRONT WHEELS AND TIRES	

9800 SPFH

Code	Attachment Identifier	Description	List Price Suggested USD (\$)
		FRONT WHEELS AND TIRESContinued	
6785		Over 3.5m Machine Width 520/85 R46 164A8 Agribib2 Michelin (DUAL TIRES) Requires Brand Preference code 9663 (Michelin) Requires Rear Tire code 6624, 6612, 6616, 6626 or 6625	7,380.00
6712		710/70 R42 173D SFT,Wide stance Front tires; >3.5 m Machine Width: wide stance 120" Requires Brand Preference code 9679 (Mitas) Requires Rear Tire code 6624, 6612, 6613, 6625 or 6616	In Base Price
6737		Increased Flexion 800/70 R38 179D Axiobib Front tires; >3.5 m Machine Width: wide stance 120" Requires Brand Preference code 9663 (Michelin) Requires Rear Tire code 6624, 6612, 6616, 6626 or 6625	6,411.00
670D		800/70 R42 Mitas SFT CHO Requires Brand Preference code 9679 (Mitas) Requires Rear Tire code 6624, 6612, 6625, 6626 or 6616)	3,949.00
670B		Increased Flexion 900/60 R42 186D Axiobib or Increased Flexion 900/60 R42 180D Trelleborg TM1000HP Front tires; >3.5 m Machine Width: wide stance 120" Requires Brand Preference code 9663 (Michelin) or code 9670 (Trelleborg) Requires Rear Tire code 6624, 6612, 6625, 6626 or 6616)	7,054.00
6735		3.3m Machine Width Increased Flexion 710/75 R42 176D Axiobib / TM1000HP Front tires; 3.3 m Machine Width Requires Brand Preference code 9663 (Michelin) or code 9670 (Trelleborg) Requires Rear Tire code 6624, 6612 or 6616	4,213.00
6718		Increased Flexion 800/70 R38 179D Axiobib Front tires; 3.3 m Machine Width Requires brand preference Code 9663 (Michelin) Requires Rear Tire code 6624, 6612 or 6616	2,866.00
670C		800/70 R42 Mitas SFT CHO Requires Brand Preference code 9679 (Mitas) Requires Rear Tire code 6624, 6612 or 6616	2,707.00
670A		3.5m Machine Width Increased Flexion 900/60 R42 186D Axiobib or Increased Flexion 900/60 R42 180D Trelleborg TM1000HP Front tires; 3.5 m Machine Width Requires Brand Preference code 9663 (Michelin) or code 9670 (Trelleborg) Requires Rear Tire code 6612, 6624, 6626, 6625, 6636, 6626 or 6616	5,639.00
		REAR WHEELS AND TIRES	
6612		620/70 R30 178A8/166A8 IMP SFT Requires Brand Preference code 9665 (Mitas)	In Base Price
6624		VF 620/75 R30 Michelin Axiobib 2 172D Requires Brand Preference code 9667 (Michelin)	3,832.00
6616		IF 650/60 R34 165D Michelin Axiobib	4,696.00

9800 SPFH

Continued

Code	Attachment Identifier	Description	List Price Suggested USD (\$)
		REAR WHEELS AND TIRESContinued Requires Brand Preference code 9667 (Michelin)	
6626		Very High Flexion 710/60 R30 167D VT-Tractor Requires Brand Preference code 9686 (Bridgestone)	3,490.00
6636		750/65 R26 171A8 Megaxbib Requires Brand Preference code 9667 (Michelin)	5,111.00
6625		750/65 R26 166D SFT Requires Brand Preference code 9665 (Mitas)	509.00
		BALLAST	
		Following weights are available factory installed, please refer to the table in the sales manual	
7300		Without ballasting	In Base Price
7374		4 Sets weight plates ((240kg) - 8 plates in total	1,193.00
7377		7 Sets weight Plates (420kg) - 14 plates in total	2,042.00
7380		10 Sets weight Plates (600kg) - 20 plates in total	2,900.00
7382		12 Sets weight Plates (720kg) - 24 plates in total	3,476.00
7384		14 Sets weight Plates (840kg) - 28 plates in total	4,048.00
		FIRE EXTINGUISHER	
1606		 gallon water fire extinguisher (Amerex Mod 240) and 6kg powder fire extinguisher pressure pre-charged 	In Base Price
		OPERATOR'S MANUAL AND DECALS	
9013		French OM as additional language translation of NA version	No Added Cost
9037		Spanish OM as additional language translation of NA version	No Added Cost
9049		Parts Catalog	No Added Cost
		AG MANAGEMENT SOLUTIONS	
8185		HarvestLab 3000	18,250.00
8191		John Deere Constituent Sensing Forage Bundle Includes a one-time activation through Stellar Support. Requires HarvestLab Sensor Includes fresh and ensiled calibration files for the following crop types. Corn/corn silage: moisture, dry matter, crude protein, starch, NDF, ADF Haylage (Alfalfa): moisture, dry matter, crude protein, sugar NDF, ADF Small grains/small grain silage (whole crop silage): moisture, dry matter, crude protein, sugar, NDF, ADF	3,800.00

CONNECTIVITY

9800 SPFH

Code	Attachment Identifier	Description	List Price Suggested USD (\$)
8811		CONNECTIVITYContinued JDLink Connect 5 Year subscription JDLink Connect: 5 year subscription Promotional subscription A 50 hours JDLink Access temporary subscription is automatically activated by the factory. Enables full John Deere Connected Support capabilities (Remote Display Access, Service Advisor Remote, Expert Alerts, etc.) as well as automated data exchange with the Operations Center (Wireless Data Transfer). Use of this service, and all rights and obligations of John Deere and the Customer (as identified in the applicable agreement), are governed by the terms and conditions outlined in the applicable Services and Software agreements available at www.JohnDeere.com/Agreements. If these terms and conditions are not agreeable do not proceed and do not use the service. Not available with Code 8803	In Base Price
8122		SEAT Leather steering wheel Not available with 1222, automatically included.	145.00
		LIGHTING	
8142		Deluxe Service Light Package Engine compartment back, engine compartment left and right, cutterhead light Not orderable with 8147 Premium service lighting	607.00
8147		Premium service lighting (as LED) Includes LED lights at Engine compartment back, engine compartment left and right, cutterhead light, Replaces 1 standard (halogene) light in service compartment with LED light Not orderable with 8142 Deluxe Service lighting package	689.00
8143		Deluxe Worklight Package Includes 2 fascia lights, 2 worklights lower/ Driving lights lower, 2 worklight rail front, 2 work Light side in addition to base lights Not orderable with 8148 Premium worklight package	649.00
8148		Premium worklight Package (as LED) Includes LED lights: 2 fascia lights, 2 worklights lower/ Driving lights lower, 2 worklight rail front, 2 work Light side, Replaces standard lights with LED lights: 2 work lights rail front, 2 work lights rear, 2 spout work lights, 2 row finder lights. Additional work lights at spout base are only added with Active Fill Control (code 8529)." Not orderable with 8143 Deluxe worklight package	1,301.00
8784		LED beacon lights standard beacon lights will be replaced by LED type	163.00
		OPERATOR'S STATION	
8139		Refrigerator	901.00
8140		Lateral (LH and RH) and rear window wiper and washer	771.00
8144		Display mount rail Includes ethernet harness to connect Display to MTG Required with option 4640 Display (code 182A, 182B, 182C or 182D).	107.00

9800 SPFH

Code	Attachment Identifier	Description	List Price Suggested USD (\$)
		OPERATOR'S STATIONContinued	
8146		Footpegs	206.00
		REAR AXLE	
8221		2WD . Non-powered, non adjustable rear axle	-28,786.00
8224		4WD, powered rear axle	No Added Cost
		HEADER DRIVE	
8426		Heavy Duty Header Drive Pump size 110cc.	860.00
		ADDITIVE APPLICATION SYSTEM	
8801		Additive tank and dosing system, factory installed pump, pipes, control on CommandTouch, 360L Tank recommended to use with mass flow sensor Required if water injection is ordered as kit	4,346.00
8802		Additive dosing system twin line (ADS - TL) Additive dosing system twin line, 30L tank Requires 8801	1,800.00
		FEEDROLLS	
8319		Stone detection system	3,266.00
		CUTTERHEAD	
9415		CH recutter floor Spiral floor with replaceable knives (bypacked) Reduces long leaves in dry corn conditions Not available with Dura Line coating	1,455.00
		FEEDROLLS	
		Grain Panel Kit (code 9325) in Base for US, Canada and for Australia and New Zealand	
9326		Feedroll Sealing Kit (bypacked) For use when harvesting ear corn Includes side feedroll side wall panels	382.00
		KERNEL PROCESSOR	
8376		Electrical Kernel Processor gap adjustment	783.00
8380		Crane for KP removal complete with electric winch Highly recommended when KP is installed	1,274.00
		KERNEL PROCESSOR	
9389		40% Speed differential	698.00

9800 SPFH

Code	Attachment Identifier	Description	List Price Suggested USD (\$)
		KERNEL PROCESSORContinued Pulley and belt bundle bypacked Only available with 3734, 3738, 3743 or 3744	
		SPOUT AND CONTROLS	
8112		Automatic Spout positioning - Active Fill Control Ready	903.00
8535		ProTouch Automatic road / field preparation Requires 8112 Automatic spout positioning	382.00
8117		Spout Camera When this code is selected in combination with 2630 on armrest (code1825) a secondary Display (Motec or additional 2630) on the Display rail is required.	889.00
8529		Active Fill Control (AFC) Includes Rear Unloading functions Requires StarFire Receiver for rear unloading functionality. works in straight line only Includes 2 additional LED work lights at spout base. Replaces standard spout work lights with LED lights". Requires 8112 - Automatic Spout positioning - Active Fill Control Ready. For optional video feed a GS3 2630 Display on Rail or Motec display (attachment section) with video input is required. Requires 5597 - High Arch Spout 8 Row/Pick up.	10,267.00
8534		Folding spout ready Includes hydraulic valves for folding spout Required for 12 row extensions Not with Short Flat Spout, code 5591	1,122.00
		SPOUT	
9551		10 Row Extension, High Arch for machines without Active Fill Control Requires 5597 - High Arch Spout 8 Row/Pick up	1,643.00
9554		10 Row Extension, High Arch (bypacked) - for AFC with wiring harness extension for Active Fill Control Requires 5597 - High Arch Spout 8 Row/Pick up Only available with Active Fill Control, code 8529	2,208.00
9552		12 Row Folding Extension, High Arch (bypacked) includes hydraulic cylinder, hydraulic hose for machines without Active Fill Control Requires folding spout ready option 8534 Requires 5597 - High Arch Spout 8 Row/Pick up	4,690.00
9555		12 Row Folding Extension, High Arch (bypacked) - for AFC includes hydraulic cylinder, hydraulic hose, wiring harness extension for Active Fill Control Requires folding spout ready option 8534 Requires 5597 - High Arch Spout 8 Row/Pick up Only available with Active Fill Control, code 8529	5,242.00
		FRONT TIRE BRAND PREFERENCE	
9663		Michelin Brand Preferred - Front Tire	No Added Cost

9800 SPFH


Code	Attachment Identifier	Description	List Price Suggested USD (\$)
9670		FRONT TIRE BRAND PREFERENCEContinued Trelleborg Brand Preference - Front Tire	No Added Cost
9685		Bridgestone Brand Preference - Front Tire	No Added Cost
9679		Mitas Brand Preference - Front Tire	No Added Cost
		REAR TIRE BRAND PREFERENCE	
9667		Michelin Brand Preference - Rear Tire	No Added Cost
9665		Mitas Brand Preference - Rear Tire	No Added Cost
9686		Bridgestone Brand Preference - Rear Tire	No Added Cost
		HYDRAULICS	
8603		Hydraulic rear outlet 100 l/mn	4,861.00
		ENGINE BLOCK HEATER	
8700		110 Volt engine block heater	111.00
		ENGINE FAN	
8705		ENGINE STARTING AID Air Intake Heater replaces ether starting aid kit on Liebherr engines	123.00
		EXHAUST	
8715		Stainless steel exhaust pipe	326.00
		ATTACHMENTS FOR FIELD CONVERSION	
	BXE10569	Accessories Retrofit electrical Kernel Processor rolls clearance adjustment Upgrade your kernel processor from manual roll adjustments to electrical adjustments	2,437.60
	BXE10599	Additive Application System Additive Dosing System - High volume (360 I tank) bundle Kit contents all parts to install a high volume system on a machine not equipped with Additive Dosing System (ADS).	5,259.10
	BXE10928	Water injection for grass harvest in heavy and gummy conditions For all 8000 Series From MY19, for all 9000 Series	375.10

9800 SPFH

Code	Attachment Identifier	Description	List Price Suggested USD (\$)
		ATTACHMENTS FOR FIELD CONVERSIONContinued	
	BXE10598	Ag Management Solutions Packages GreenStar Ready Retrofit kit for all 8000 and 9000 SPFH models Upgrades a "without I feature" machine into a "I ready" level. Contains mass flow sensors, receiver bracket, display and receiver mounting rail and corresponding controller. Not part of this bundle is the HarvestLab bracket specific bundle	889.90
	BXE10838	HarvestLab attachment bracket for Gen 3000 sensor Needed to install the HarvestLab sensor and required additionally to BXE10598 GreenStar Ready Retrofit kit, for "without I feature" SPFH NOTE: Works only together with Gen 3000 HarvestLab sensor, produced from MY18	1,662.10
	BXE10532	Cutterhead Adjustment shims for cutterhead liners for all 8000 and 9000 SPFH models Kit of adjustment shims with miscellaneous thickness to compensate crop flow wear for spiral band and side walls	265.88
	BXE11002	Feedrolls Anti-accumulation kit for all 8000 SPFH model year 2018 and later, or for 9000 SPFH Avoid wrapping of materials around the lower front feedroll and enhance crop flow distribution in the crop flow channel.	550.84
	BXE10945	Stone detection system retrofit-kit for all 8000 SPFH models, or for 9000 SPFH The stone detection retrofit kit can be installed on any 8000 Series SPFH. NOTE: Only if machine is equipped with a feedroll dampening kit.	2,181.30
	BXE10861	Guidance Guidance Ready retrofit kit for 8000 or 9000 SPFH with ProDrive NOTE: - Kit does not contain AutoTrac and RowSense activations - Requires a Display, a StarFire Receiver and an AutoTrac Activation to work - To operate RowSense, the header must be properly equipped To retrofit all 8000 Series SPFH or 9000 Series SPFH	5,804.70
	BXE10601	Machine Configuration Service Lighting Package Retrofits "Deluxe Service Light" Package. Contents engine compartment back, engine compartment left and right, cutterhead light.	733.70
	MC3071KIT151	Miscellaneous Monitor + Camera + cable : - 7" TFT-Monitor - 15m system cable - Boardnet Camera (90° horizontal)	See Parts
	BXE10862	Spout 8-row spout extension for heavy grass conditions This heavy-crop 8-row extension has been developed to enhance the crop flow out of the spout in corner conditions such as heavy and sticky grass or alfalfa. This extension is more curved shaped enhancing throughput and trailer filling. For all 8000 Series For all 9000 Series	2,138.40

9800 SPFH

Code	Attachment Identifier	Description	List Price Suggested USD (\$)
	BXE10841	ATTACHMENTS FOR FIELD CONVERSIONContinued Hydraulic folding kit for 12-row extension For all 8000 Series For all 9000 Series NOTE: This kit is required if the SPFH was not equipped ex-factory with this option 8534	875.60



9900 SPFH

Equipment for Base Machine

Tank System: Metal Detector intergrated in lower front feed 1500 L Diesel Tank, roll. 90L DEF Tank, Feedroll tensioning: 20 L Water Tank for Handwashing. 4 feedroll springs. Hydraulic feedroll dampening. Drive System: ProDrive : hydrostatic 2 speed autoshift Infinitely Variable Length of Cut. transmission Road Mode with Fuel Saving Function (engine $\ensuremath{\text{rpm}}$ to Cutterhead : Cutterhead 856 mm width / 670 mm diameter. idle when moving MFL in neutral). HD final drives 95:10 gear ratio / 10 wheel studs Remote & automatic knife sharpening system. on 335mm circle. Remote & automatic shearbar adjustment. Rear axle: Crop discharge: Accelerator speed 1800 rpm Accelerator 632 mm width / 560 mm diameter. 11,5t rear axle with 4WD Operator's Cab: Premium Cab. $\ensuremath{\mathsf{HVAC}}$ - Heating, Ventilation and Air Conditioning. Spout 210° turning angle. Deluxe seat with air suspension. Electrical System: 200 amp. Instructor seat with seat belt. 12/24 V CommandTouch GS3 Commandcenter. 1×200 A alternator. 3 wet charged batteries : 12 V - 154 AH. 12V power outlet (switchable) located in service Operator Control: Primary cornerpost display unit. CommandArmTM room 3rd party Silage additive pump control port. 12V power outlet located in service room 12V power outlet located in toolbox compartment. Adjustable steering column & telescopic steering wheel. Multi-function master control lever integrated in seat armrest Radio Installation Package . Hvdraulics: Convenience outlets for power . Hydrostatic variable headerdrive, pump size 110cc Video ready cab (heavy duty version). Hydrostatic variable feedrolldrive. JDLink Telematics ready. Automatic header detection via multicoupler. Single acting hydraulic SCV front. Double acting hydraulic SCV front. Hydraulic header drive. Lighting system: - 4 * Cab Roof Lights (1, 2 , 7 and 8) Chassis Pivoting attaching frame for front end - 2 * Worklight Rail Front equipment. - 2 * Low Beam 2 * High Beam Heavy duty lift cylinder. * Work light Rear 2* Spout Worklight MISCELLANEOUS: 1 * Ladder Lamp 2 * Rotary Beacon light Air compressor package. Auto Lube System for base machine controls automatically the grease supply to grease points. Integrated storage compartment with bracket for 2 * Row finder light 2 * Position Light Front / Turn Light Front 2 * Tail Light / Stop Light / Turn Light Rear Toolbox. - 2 * License plate light - 1 * Service Light Toolbox Integrated battery compartment with main battery switch - 1 * Service Compartment. Feedroll Housing : Lower front feed roll with replaceable serrated 4 Feedrolls - 2 upper feedrolls - 2 lower feedrolls.

			List Price
	Attachment		Suggested
Code	Identifier	Description	USD (\$)
		-	.,,

Select One Code From Each Required Category

BASE MACHINE

2821Z 9900 SPF

703,891.00

Engine max. power at 1800 rpm: 713 kW (956 hp / 970 PS) Liebherr V12 24L. EUstage IV engine (FT4)
Permanent fan driven by engine.

9900 SPFH

Code	Attachment Identifier	Description	List Price Suggested USD (\$)
		BASE MACHINEContinued	
		DESTINATION	
0184		North America Canada max. 40km/h travel speed allowed 25 L additional fuel for RORO shipping Rear Camera, Displayed on CommandTouch Grain Panel kit (bypacked)	1,309.00
0202		United States max. 40km/h travel speed allowed 25 L additional fuel for RORO shipping Rear Camera, Displayed on CommandTouch Grain Panel kit (bypacked)	1,309.00
		OPERATOR'S MANUAL AND DECALS	
0409		English	In Base Price
		AG MANAGEMENT SOLUTIONS PACKAGES	
1910		Without I Feature	-5,018.00
1911		"I" Ready Mass Flow Sensor Factory installed, HarvestLab ready, I decal. Display mounting rail, code 8144 can be ordered in addition, to install a second display.	In Base Price
1912		"I" ready package Mass Flow Sensor and HarvestLab Sensor Factory installed, I decal. Requires HarvestLab 3000, code 8185 Display mounting rail, code 8144 can be ordered in addition, to install a second display.	No Added Cost
1914		"I" complete SF1 Mass Flow Sensor, HarvestLab, StarFire 6000 Receiver SF1 and GreenStar 2630 or Gen 4 4640 Universal Display factory installed, connector cable, I decal Requires HarvestLab 3000, code 8185 Requires StarFire 6000 Receiver, code 1840 Requires one GreenStar 2630 or Gen 4 4640 Universal Display (code 1825, 182D or 182C) Display mounting rail, code 8144 can be ordered in addition, to install a second display.	No Added Cost
		GUIDANCE	
1800		Without Guidance	In Base Price
1815		Guidance Ready Manual RowSense Ready and AutoTrac Ready Header sensors needs to be ordered separately To use RowSense your header needs to be equipped with RowSense feelers. No Activation required to use Manual RowSense. To use AutoTrac a StarFire 6000 Receiver and a separate AutoTrac activation are required.	4,325.00
		DISPLAY	
1823		GreenStar 3 CommandCenter	In Base Price

9900 SPFH

Continued

		Continued	
Code	Attachment Identifier	Description	List Price Suggested USD (\$)
		DISPLAYContinued Not compatible with Harvest Doc.	
182D		GreenStar 3 CommandCenter on Armrest and Gen 4 4640 Universal Display GreenStar 3 Command Center Touch Display 18.0 cm (7 in) Gen 4 4640 Universal Display:: Includes a 25.4 cm (10 in) display touch screen Display with Bulkhead Connector, 2 USB Ports, 4 video inputs and Documentation functionality. Enables Wireless Data Transfer in combination with JDLink Connect subscription. Supports ISOBUS Implements for Universal Terminal (UT) and Joystick (AUX-N) functionality for Agricultural Industry Electronics Foundation (AEF) conform implements. AutoTrac and Documentation included	8,495.00
182C		GreenStar 3 2630 Display and Gen 4 4640 Universal Display GreenStar 3 2630 Display 26.0 cm (10in) Gen 4 4640 Universal Display: Includes a 25.4 cm (10 in) display touch screen Display with Bulkhead Connector, 2 USB Ports, 4 video inputs and Documentation functionality. Enables Wireless Data Transfer in combination with JDLink Connect subscription. Supports ISOBUS Implements for Universal Terminal (UT) and Joystick (AUX-N) functionality for Agricultural Industry Electronics Foundation (AEF) conform implements. AutoTrac and Documentation included	13,130.00
		RECEIVER	
1832		Less Receiver	In Base Price
1840		StarFire 6000 Receiver - SF1 Provides access to the no-charge SF1 differential correction signal. SF1 provides +/- 15 cm (+/- 6 in) horizontal pass-to-pass accuracy.	3,895.00
		JDLINK TELEMATICS	
		Machine connectivity functions require cellular coverage. Features with JDLink Connect subscription include (unless otherwise noted): - JDLink machine measurements, Service ADVISOR Remote, Remote Display Access, Wireless Data Transfer, visualized in online and dealer support tools. See Ag Sales Manual for details. Features with JDLink Connect Upgrade subscription include:	

- Features with JDLink Connect Upgrade subscription include:
- Wireless Data Transfer and online tools.

Features with JDLink Access + RDA subscription include (unless otherwise noted):

- JDLink machine measurements, Service ADVISOR Remote, Remote Display Access,
- visualized in online and dealer support tools. See Ag Sales Manual for details.

Features with JDLink Access subscription include (unless otherwise noted)

- JDLink machine measurements, Service ADVISOR Remote, visualized in online and dealer support tools. See Ag Sales Manual for details.

Subscription length of contract varies; Subscription renewal required after term of service for continued functionality. Option availability limited by specific geographical regions. Please refer to region and country specific price page section for appropriate order codes. Features with JDLink Access + RDA subscription include (unless otherwise noted):

- JDLink machine measurements, Service ADVISOR Remote, Remote Display Access,

visualized in online and dealer support tools. See Ag Sales Manual for details. Features with JDLink Connect Upgrade subscription include:

- Wireless Data Transfer

Subscription length of contract varies; Subscription renewal required after term of service for continued functionality. Option availability limited by specific geographical regions. Please refer to region and country specific price page section for appropriate order codes.

1899 JDLink Hardware only - Subscription Not Included

Includes JDLink hardware: integrated cab wiring harness, 4G antenna, modular telematics gateway (4G MTG) with Service ADVISOR Remote capability

Note: Requires JDLink subscription for JDLink functionality.

In Base Price

9900 SPFH

Code	Attachment Identifier	Description	List Price Suggested USD (\$)
		JDLINK TELEMATICSContinued Note: When GreenStar 3 2630 Display is mounted on cornerpost, Ethernet cable (order from Service parts) is required to connect Display to MTG.	
		ACTIVATIONS	
1845		Less Application	In Base Price
1847		AutoTrac Activation - GreenStar 3 Includes AutoTrac functionality on GreenStar 3 Display or GreenStar3 CommandCenter only Requires Guidance Ready, code 1815	3,500.00
1846		AutoTrac Activation and AutoTrac RowSense Activation - GreenStar 3 Includes AutoTrac Activation and AutoTrac RowSense functionality on GreenStar 2630 Display only. Accuracy is dependent on the receiver signal level. Requires Guidance Ready, code 1815	6,500.00
1860		Gen 4 4640 Premium Subscription 3.0, 1 year Includes first year non-transferrable Data Sync, Section Control, AutoTrac RowSense and In-Field Data Sharing applications on the Gen 4 4640 Universal Display. After term use, subscription renewals are purchased through the StellarSupport website. To enable Wireless Data Transfer or Data Sync, a JDLink Connect subscription is required. System accuracy is dependent on the StarFire receiver signal accuracy. This code is required if a 4640 is ordered	850.00
		SEAT	
1220		Deluxe Seat	In Base Price
1221		Premium cloth seat	538.00
1222		Premium leather seat Leather, heated, passively ventilated operator seat with enhanced air suspension, leather instructor seat, and leather wrapped steering wheel.	2,203.00
		RADIO	
1411		Radio Ready Radio Ready with 2 Pre-wired Speakers and Antenna.	-1,091.00
1412		Basic Radio Package AM/FM Stereo , Weatherband , Compact Disc Player, Remote Controls, Auxiliary Input Jack in right hand storage console, Two Speakers and External Antenna.	-374.00
1415		Premium Radio Package AM/FM Stereo, MP3 file support via USB port, Remote Controls, USB port in right hand storage console, Auxiliary Input Jack located in right hand storage console, Bluetooth capable microphone generation 2, Integrated Bluetooth Phone Book connection through CommandCenter, Audio-Streaming with compatible Bluetooth devices, Two Speakers, Subwoofer, and External Antenna. Radio is XM ready XM functionality can be upgraded by purchasing an XM antenna hardware and subscription via your local electric hardware dealers	In Base Price
		MIRRORS	
1310		2 rear view mirrors manually adjustable	In Base Price

9900 SPFH

Code	Attachment Identifier	Description	List Price Suggested USD (\$)
Code	identifier	MIRRORSContinued	03D (\$)
1320		2 rear view mirrors electrically adjusted and heated	844.00
		LIGHTING	
1361		4 HIR (infrared) working lights in the cab roof	In Base Price
1378		Premium Lighting Package (LED) Eight cab roof mounted lights: Four overhead LED worklights, two halogen high beam driving lights and two halogen low beam driving lights.	2,121.00
		TRANSMISSION	
2063		ProDrive Transmission in 40 km/h version (25 mph) includes engine speed management (road and field mode) 2WD AVAILABLE AS DEDUCT BY SELECTING OPTION CODE 8221	In Base Price
		ADVANCED HEADER HEIGHT CONTROL	
		Heavy Duty Header Lift Cylinder 8425 in base for 9700, 9800, 9900	
2400		Without Advanced Header Control Passive Lateral tilt	In Base Price
2415		Advanced Header Control (AHC) Active Lateral Tilt including Float Mode Automatic header height and header tilt control of rotary harvesting units (header following ground contour). Header needs to be ordered with AHC to support this functionality. Lateral Tilt Float Mode for Zürn direct cut header and pick-up headers in Harvest position, self centering in transport position.	4,245.00
		HEADER CONNECTION	
2420		Free Motion U-joint for mechanical Header Drive	In Base Price
2425		Automatic PTO Coupler for mechanical Header Drive Header needs to be ordered also with compatible coupling	673.00
		HEADER DRIVE	
		Heavy Duty Header Drive, 8426 in base for 9900	
2430		Standard variable header drive	-6,475.00
2431		Dual Header Drive Required when pick-up is equipped with an auxiliary drive (2nd hydraulic drive for the pick-up reel) DUAL HEADER DRIVE MUST BE ORDERED ALSO WITH THE PICK-UP! This option is also mandatory for vertical saw drives installed on a Zuern ProfiCut (for rape seeds)	In Base Price
		DURA LINE CONFIGURATION	
2700		Standard wear machine	In Base Price
2721		Dura Line Basic	1,924.00

9900 SPFH

Code	Attachment Identifier	Description	List Price Suggested USD (\$)
		DURA LINE CONFIGURATIONContinued Recommended if you only harvest corn.	
		Includes Dura Line coating for: Spiral band, Accelerator band, Spout Flap & Smooth Roll Scraper.	
2722		Dura Line Premium Recommended if you harvest corn and grass in standard conditions.	5,350.00
		Includes Dura Line coating for: Spiral band, accelerator band. Spout flap, lower spout wear liners, mid spout wear liner, front chute base liner & Smooth Roll Scraper.	
		Requires Dura Line Plus Shearbar with Grass knives (code 4017) or with Corn knives (code 4018)	
2723		Dura Line Ultimate Recommended for very abrasive conditions.	7,673.00
		Includes Dura Line coating for: Spiral band, accelerator band, front chute base liner and side liner, grass chute, accelerator side wall liners, Smooth Roll Scraper. Spout flap, lower spout wear liners, mid spout wear liner, Transition Front Liners. Requires Dura Line Plus Shearbar with Grass knives (code 4017) or with Corn knives (code	
		4018) Requires Dura Line cutterhead knife bracket (code 4070)	
		CUTTERHEAD	
4005		40 Knife Bracket Dura-Drum cutterhead Length of Cut 7-25mm 1170 rpm Cutterhead speed	In Base Price
4007		48 Knife Bracket Dura-Drum cutterhead Length of Cut 6-21mm 1170 rpm Cutterhead speed	509.00
4008		56 Knife Bracket Dura-Drum cutterhead Length of Cut 4-16mm 1350 rpm Cutterhead speed	1,018.00
		CUTTERHEAD KNIFE HOLDER	_
4060		Standard cutterhead knife holder	In Base Price
4070		Dura Line cutterhead knife holder Provides maximum knife holder wear life.	1,556.00
		CUTTERHEAD KNIFE AND SHEAR BAR	
		One alternative knives sets code 9416 or 9417 can be ordered to adapt the machine to all crop conditions	
4010		Grass knives and grass shearbar	In Base Price
4012		Corn knives and corn shearbar	396.00
4017		Grass knives and Dura Line Plus Shearbar Heavy Duty shearbar, designed for all crop usage, longer wear life.	2,199.00

9900 SPFH

Code	Attachment Identifier	Description	List Price Suggested USD (\$)
4018		CUTTERHEAD KNIFE AND SHEAR BARContinued Corn knives and Dura Line Plus Shearbar Heavy Duty shearbar, designed for all crop usage, longer wear life.	2,595.00
		KERNEL PROCESSOR	
3714		Grass Chute Grass Chute Only, prepared for JD XStream KP Includes hydraulic KP belt tensioner (KP tensioning drive belt mechanism) and machine preparation for oil lubrication (oil reservoir and lines). Includes drive pulley on blower shaft. Also capable for JD Premium KP installation. In U.S. and Canada, Xstream KP must be ordered under its own base code	6,843.00
3711		Grass Chute Only without drive parts for Kernel Processor	In Base Price
		SPOUT	
5590		Without Spout Not orderable with Automatic spout positioning (code 8112) Not orderable with Dura Line package (code 2720)	-5,729.00
5591		Short Flat Spout	-909.00
5594		Long Flat Spout	-172.00
5597		High Arch Spout for 8 Row and Pick up Recommended when side loading into open wagon, trucks or trailers. 10 and 12 row spout extensions are ordered separately.	In Base Price
		нітсн	
6400		Without trailer hitch	In Base Price
		FRONT WHEELS AND TIRES	
6785		Over 3.5m Machine Width 520/85 R46 164A8 Agribib2 Michelin (DUAL TIRES) Requires Brand Preference code 9663 (Michelin) Requires Rear Tire code 6624, 6612, 6616, 6626 or 6625	7,380.00
6712		710/70 R42 173D SFT,Wide stance Front tires; >3.5 m Machine Width: wide stance 120" Requires Brand Preference code 9679 (Mitas) Requires Rear Tire code 6624, 6612, 6613, 6625 or 6616	In Base Price
6737		Increased Flexion 800/70 R38 179D Axiobib Front tires; >3.5 m Machine Width: wide stance 120" Requires Brand Preference code 9663 (Michelin) Requires Rear Tire code 6624, 6612, 6616, 6626 or 6625	6,411.00
670D		800/70 R42 Mitas SFT CHO Requires Brand Preference code 9679 (Mitas) Requires Rear Tire code 6624, 6612, 6625, 6626 or 6616)	3,949.00

9900 SPFH

Code	Attachment Identifier	Description	List Price Suggested USD (\$)
670B		FRONT WHEELS AND TIRESContinued Increased Flexion 900/60 R42 186D Axiobib or Increased Flexion 900/60 R42 180D Trelleborg TM1000HP Front tires; >3.5 m Machine Width: wide stance 120" Requires Brand Preference code 9663 (Michelin) or code 9670 (Trelleborg) Requires Rear Tire code 6624, 6612, 6625, 6626 or 6616)	7,054.00
6735		3.3m Machine Width Increased Flexion 710/75 R42 176D Axiobib / TM1000HP Front tires; 3.3 m Machine Width Requires Brand Preference code 9663 (Michelin) or code 9670 (Trelleborg) Requires Rear Tire code 6624, 6612 or 6616	4,213.00
6718		Increased Flexion 800/70 R38 179D Axiobib Front tires; 3.3 m Machine Width Requires brand preference Code 9663 (Michelin) Requires Rear Tire code 6624, 6612 or 6616	2,866.00
670C		800/70 R42 Mitas SFT CHO Requires Brand Preference code 9679 (Mitas) Requires Rear Tire code 6624, 6612 or 6616	2,707.00
670A		3.5m Machine Width Increased Flexion 900/60 R42 186D Axiobib or Increased Flexion 900/60 R42 180D Trelleborg TM1000HP Front tires; 3.5 m Machine Width Requires Brand Preference code 9663 (Michelin) or code 9670 (Trelleborg) Requires Rear Tire code 6612, 6624, 6626, 6625, 6636, 6626 or 6616	5,639.00
6612		REAR WHEELS AND TIRES 620/70 R30 178A8/166A8 IMP SFT	In Base Price
00.2		Requires Brand Preference code 9665 (Mitas)	2466 1 1166
6624		VF 620/75 R30 Michelin Axiobib 2 172D Requires Brand Preference code 9667 (Michelin)	3,832.00
6616		IF 650/60 R34 165D Michelin Axiobib Requires Brand Preference code 9667 (Michelin)	4,696.00
6626		Very High Flexion 710/60 R30 167D VT-Tractor Requires Brand Preference code 9686 (Bridgestone)	3,490.00
6636		750/65 R26 171A8 Megaxbib Requires Brand Preference code 9667 (Michelin)	5,111.00
6625		750/65 R26 166D SFT Requires Brand Preference code 9665 (Mitas)	509.00
		BALLAST	
		Following weights are available factory installed, please refer to the table in the sales manual	
7300		Without ballasting	In Base Price
7374		4 Sets weight plates ((240kg) - 8 plates in total	1,193.00

9900 SPFH

Continued

Code	Attachment Identifier	Description	List Price Suggested USD (\$)
7377		BALLASTContinued 7 Sets weight Plates (420kg) - 14 plates in total	2,042.00
7380		10 Sets weight Plates (600kg) - 20 plates in total	2,900.00
7382		12 Sets weight Plates (720kg) - 24 plates in total	3,476.00
7384		14 Sets weight Plates (840kg) - 28 plates in total	4,048.00
		FIRE EXTINGUISHER	
1606		2.5 gallon water fire extinguisher (Amerex Mod 240) and 6kg powder fire extinguisher pressure pre-charged	In Base Price
		OPERATOR'S MANUAL AND DECALS	
9013		French OM as additional language translation of NA version	No Added Cost
9037		Spanish OM as additional language translation of NA version	No Added Cost
9049		Parts Catalog	No Added Cost
		AG MANAGEMENT SOLUTIONS	
8185		HarvestLab 3000	18,250.00
8191		John Deere Constituent Sensing Forage Bundle Includes a one-time activation through Stellar Support. Requires HarvestLab Sensor Includes fresh and ensiled calibration files for the following crop types. Corn/corn silage: moisture, dry matter, crude protein, starch, NDF, ADF Haylage (Alfalfa): moisture, dry matter, crude protein, sugar NDF, ADF Small grains/small grain silage (whole crop silage): moisture, dry matter, crude protein, sugar, NDF, ADF	3,800.00
		CONNECTIVITY	
8811		JDLink Connect: 5 Year subscription JDLink Connect: 5 year subscription Promotional subscription A 50 hours JDLink Access temporary subscription is automatically activated by the factory. Enables full John Deere Connected Support capabilities (Remote Display Access, Service Advisor Remote, Expert Alerts, etc.) as well as automated data exchange with the Operations Center (Wireless Data Transfer). Use of this service, and all rights and obligations of John Deere and the Customer (as identified in the applicable agreement), are governed by the terms and conditions outlined in the applicable Services and Software agreements available at www.JohnDeere.com/Agreements. If these terms and conditions are not agreeable do not proceed and do not use the service. Not available with Code 8803	In Base Price
		SEAT	

19 November 2019 US & Canada 5-HAY & FORAGE- 9

145.00

Leather steering wheel Not available with 1222, automatically included.

8122

9900 SPFH

Code	Attachment Identifier	Description	List Price Suggested USD (\$)
0000	idominor	LIGHTING	GGD (4)
8142		Deluxe Service Light Package Engine compartment back, engine compartment left and right, cutterhead light Not orderable with 8147 Premium service lighting	607.00
8147		Premium service lighting (as LED) Includes LED lights at Engine compartment back, engine compartment left and right, cutterhead light, Replaces 1 standard (halogene) light in service compartment with LED light Not orderable with 8142 Deluxe Service lighting package	689.00
8143		Deluxe Worklight Package Includes 2 fascia lights, 2 worklights lower/ Driving lights lower, 2 worklight rail front, 2 work Light side in addition to base lights Not orderable with 8148 Premium worklight package	649.00
8148		Premium worklight Package (as LED) Includes LED lights: 2 fascia lights, 2 worklights lower/ Driving lights lower, 2 worklight rail front, 2 work Light side, Replaces standard lights with LED lights: 2 work lights rail front, 2 work lights rear, 2 spout work lights, 2 row finder lights. Additional work lights at spout base are only added with Active Fill Control (code 8529)." Not orderable with 8143 Deluxe worklight package	1,301.00
8784		LED beacon lights standard beacon lights will be replaced by LED type	163.00
		OPERATOR'S STATION	
8139		Refrigerator	901.00
8140		Lateral (LH and RH) and rear window wiper and washer	771.00
8144		Display mount rail Includes ethernet harness to connect Display to MTG Required with option 4640 Display (code 182A, 182B, 182C or 182D).	107.00
8146		Footpegs	206.00
		REAR AXLE	
8221		2WD . Non-powered, non adjustable rear axle	-28,786.00
8224		4WD, powered rear axle	No Added Cost
		ADDITIVE APPLICATION SYSTEM	
8801		Additive tank and dosing system, factory installed pump, pipes, control on CommandTouch, 360L Tank recommended to use with mass flow sensor Required if water injection is ordered as kit	4,346.00
8802		Additive dosing system twin line (ADS - TL) Additive dosing system twin line, 30L tank Requires 8801	1,800.00
		FEEDROLLS	
8319		Stone detection system	3,266.00

9900 SPFH

Code	Attachment Identifier	Description FEEDROLLSContinued	List Price Suggested USD (\$)
9415		CUTTERHEAD CH recutter floor Spiral floor with replaceable knives (bypacked) Reduces long leaves in dry corn conditions Not available with Dura Line coating	1,455.00
		FEEDROLLS Grain Panel Kit (code 9325) in Base for US, Canada and for Australia and New Zealand	
9326		Feedroll Sealing Kit (bypacked) For use when harvesting ear corn Includes side feedroll side wall panels	382.00
8380		KERNEL PROCESSOR Crane for KP removal complete with electric winch Highly recommended when KP is installed	1,274.00
		SPOUT AND CONTROLS	
8112		Automatic Spout positioning - Active Fill Control Ready	903.00
8535		ProTouch Automatic road / field preparation Requires 8112 Automatic spout positioning	382.00
8117		Spout Camera When this code is selected in combination with 2630 on armrest (code1825) a secondary Display (Motec or additional 2630) on the Display rail is required.	889.00
8529		Active Fill Control (AFC) Includes Rear Unloading functions Requires StarFire Receiver for rear unloading functionality. works in straight line only Includes 2 additional LED work lights at spout base. Replaces standard spout work lights with LED lights". Requires 8112 - Automatic Spout positioning - Active Fill Control Ready. For optional video feed a GS3 2630 Display on Rail or Motec display (attachment section) with video input is required. Requires 5597 - High Arch Spout 8 Row/Pick up.	10,267.00
8534		Folding spout ready Includes hydraulic valves for folding spout Required for 12 row extensions Not with Short Flat Spout, code 5591	1,122.00
9551		SPOUT 10 Row Extension, High Arch for machines without Active Fill Control Requires 5597 - High Arch Spout 8 Row/Pick up	1,643.00
9554		10 Row Extension, High Arch (bypacked) - for AFC	2,208.00

9900 SPFH

Code	Attachment Identifier	Description SPOUTContinued with wiring harness extension for Active Fill Control Requires 5597 - High Arch Spout 8 Row/Pick up Only available with Active Fill Control , code 8529	List Price Suggested USD (\$)
9552		12 Row Folding Extension, High Arch (bypacked) includes hydraulic cylinder, hydraulic hose for machines without Active Fill Control Requires folding spout ready option 8534 Requires 5597 - High Arch Spout 8 Row/Pick up	4,690.00
9555		12 Row Folding Extension, High Arch (bypacked) - for AFC includes hydraulic cylinder, hydraulic hose, wiring harness extension for Active Fill Control Requires folding spout ready option 8534 Requires 5597 - High Arch Spout 8 Row/Pick up Only available with Active Fill Control , code 8529	5,242.00
		FRONT TIRE BRAND PREFERENCE	
9663		Michelin Brand Preferred - Front Tire	No Added Cost
9670		Trelleborg Brand Preference - Front Tire	No Added Cost
9685		Bridgestone Brand Preference - Front Tire	No Added Cost
9679		Mitas Brand Preference - Front Tire	No Added Cost
		REAR TIRE BRAND PREFERENCE	
9667		Michelin Brand Preference - Rear Tire	No Added Cost
9665		Mitas Brand Preference - Rear Tire	No Added Cost
9686		Bridgestone Brand Preference - Rear Tire	No Added Cost
		HYDRAULICS	
8603		Hydraulic rear outlet 100 l/mn	4,861.00
		ENGINE BLOCK HEATER	
8700		110 Volt engine block heater	111.00
		ENGINE FAN	
8717		Hot ambient temperature fan Required if harvesting regularly at or above ambient temperature. Altitude (ft) $0 - 1000 => 100^\circ F (38^\circ C)$ Altitude (ft) $1000 - 4000 => 95^\circ F (35^\circ C)$ Altitude (ft) 4000 and above $=> 86^\circ F (30^\circ C)$ Larger and heavier fan with higher cooling capacity	615.00
		ENCINE STARTING AID	
8705		ENGINE STARTING AID Air Intake Heater replaces ether starting aid kit on Liebherr engines	123.00

9900 SPFH

Code	Attachment Identifier	Description	List Price Suggested USD (\$)
		EXHAUST	
8715		Stainless steel exhaust pipe	326.00
		ATTACHMENTS FOR FIELD CONVERSION	
	BXE10599	Additive Application System Additive Dosing System - High volume (360 I tank) bundle Kit contents all parts to install a high volume system on a machine not equipped with Additive Dosing System (ADS).	5,259.10
	BXE10928	Water injection for grass harvest in heavy and gummy conditions For all 8000 Series From MY19, for all 9000 Series	375.10
	BXE10598	Ag Management Solutions Packages GreenStar Ready Retrofit kit for all 8000 and 9000 SPFH models Upgrades a "without I feature" machine into a "I ready" level. Contains mass flow sensors, receiver bracket, display and receiver mounting rail and corresponding controller. Not part of this bundle is the HarvestLab bracket specific bundle	889.90
	BXE10838	HarvestLab attachment bracket for Gen 3000 sensor Needed to install the HarvestLab sensor and required additionally to BXE10598 GreenStar Ready Retrofit kit, for "without I feature" SPFH NOTE: Works only together with Gen 3000 HarvestLab sensor, produced from MY18	1,662.10
	BXE10532	Cutterhead Adjustment shims for cutterhead liners for all 8000 and 9000 SPFH models Kit of adjustment shims with miscellaneous thickness to compensate crop flow wear for spiral band and side walls	265.88
	BXE11002	Feedrolls Anti-accumulation kit for all 8000 SPFH model year 2018 and later, or for 9000 SPFH Avoid wrapping of materials around the lower front feedroll and enhance crop flow distribution in the crop flow channel.	550.84
	BXE10945	Stone detection system retrofit-kit for all 8000 SPFH models, or for 9000 SPFH The stone detection retrofit kit can be installed on any 8000 Series SPFH. NOTE: Only if machine is equipped with a feedroll dampening kit.	2,181.30
	BXE10861	Guidance Guidance Ready retrofit kit for 8000 or 9000 SPFH with ProDrive NOTE: - Kit does not contain AutoTrac and RowSense activations - Requires a Display, a StarFire Receiver and an AutoTrac Activation to work - To operate RowSense, the header must be properly equipped To retrofit all 8000 Series SPFH or 9000 Series SPFH	5,804.70
	BXE10601	Machine Configuration Service Lighting Package Retrofits "Deluxe Service Light" Package. Contents engine compartment back, engine compartment left and right, cutterhead light.	733.70

9900 SPFH

Code	Attachment Identifier	Description	List Price Suggested USD (\$)
		ATTACHMENTS FOR FIELD CONVERSION Continued	
	MC3071KIT151	Miscellaneous Monitor + Camera + cable : - 7" TFT-Monitor - 15m system cable - Boardnet Camera (90° horizontal)	See Parts
	BXE10862	Spout 8-row spout extension for heavy grass conditions This heavy-crop 8-row extension has been developed to enhance the crop flow out of the spout in corner conditions such as heavy and sticky grass or alfalfa. This extension is more curved shaped enhancing throughput and trailer filling. For all 8000 Series For all 9000 Series	2,138.40
	BXE10841	Hydraulic folding kit for 12-row extension For all 8000 Series For all 9000 Series NOTE: This kit is required if the SPFH was not equipped ex-factory with this option 8534	875.60

Standard JD XStream KP Dura Line XCut

Equipment for Base Machine

For 8000 Series SPFH

Code	Attachment Identifier	Description	List Price Suggested USD (\$)
		Select One Code From Each Required Category]
		BASE MACHINE	
9031XF		Standard JD XStream KP Dura Line XCut	26,620.00
		DESTINATION	
0202		North America United States	In Base Price
0184		Canada	In Base Price
0205		French Quebec	No Added Cost
		OPERATOR'S MANUAL AND DECALS	
0409		English	In Base Price
0413		French	No Added Cost
		ACCESSORIES	
838A		Bearing temperature monitoring	2,673.00

Standard JD XStream KP Dura Line XCut Continued THIS PAGE INTENTIONALLY LEFT BLANK

Standard JD XStream KP Dura Line Sawtooth

Equipment for Base Machine

for 8000 Series SPFH

Code	Attachment Identifier	Description	List Price Suggested USD (\$)
		Select One Code From Each Required Category	
		BASE MACHINE	
9041XF		Standard JD XStream KP Dura Line Sawtooth	26,620.00
		DESTINATION	
0202		North America United States	In Base Price
0184		Canada	In Base Price
0205		French Quebec	No Added Cost
		OPERATOR'S MANUAL AND DECALS	
0409		English	In Base Price
0413		French	No Added Cost
		ACCESSORIES	
838A		Bearing temperature monitoring	2,673.00

Standard JD XStream KP Dura Line Sawtooth Continued THIS PAGE INTENTIONALLY LEFT BLANK

Standard JD XStream KP Wholecrop

Equipment for Base Machine

for 8000 Series SPFH

Code	Attachment Identifier	Description	List Price Suggested USD (\$)
		Select One Code From Each Required Category	
		BASE MACHINE	
9051XF		Standard JD XStream KP Wholecrop	26,620.00
		DESTINATION	
0202		North America United States	In Base Price
0184		Canada	In Base Price
0205		French Quebec	No Added Cost
		OPERATOR'S MANUAL AND DECALS	
0409		English	In Base Price
0413		French	No Added Cost
		ACCESSORIES	
838A		Bearing temperature monitoring	2,673.00

Standard JD XStream KP Wholecrop Continued THIS PAGE INTENTIONALLY LEFT BLANK

Wide JD XStream KP Dura Line XCut

Equipment for Base Machine

for 9000 Series SPFH

Code	Attachment Identifier	Description	List Price Suggested USD (\$)
		Select One Code From Each Required Category	
		BASE MACHINE	
9001XF		Wide JD XStream KP Dura Line XCut	26,460.00
		DESTINATION	
0202		North America United States	In Base Price
0184		Canada	In Base Price
0205		French Quebec	No Added Cost
		OPERATOR'S MANUAL AND DECALS	
0409		English	In Base Price
0413		French	No Added Cost
		KERNEL PROCESSOR	
2696		XStream Kernel Processor for assembly on a 9600 SPFH	No Added Cost
2697		XStream Kernel Processor for Assembly on 9700, 9800 or 9900 SPFH	In Base Price
		ACCESSORIES	
838A		Bearing temperature monitoring	2,673.00

Wide JD XStream KP Dura Line XCut Continued THIS PAGE INTENTIONALLY LEFT BLANK

Wide JD XStream KP Dura Line Sawtooth

Equipment for Base Machine

for 9000 Series SPFH

Code	Attachment Identifier	Description	List Price Suggested USD (\$)
		Select One Code From Each Required Category	
		BASE MACHINE	
9011XF		Wide JD XStream KP Dura Line Sawtooth	26,460.00
		DESTINATION	
0202		North America United States	In Base Price
0184		Canada	In Base Price
0205		French Quebec	No Added Cost
		OPERATOR'S MANUAL AND DECALS	
0409		English	In Base Price
0413		French	No Added Cost
		KERNEL PROCESSOR	
2696		XStream Kernel Processor for assembly on a 9600 SPFH	No Added Cost
2697		XStream Kernel Processor for Assembly on 9700, 9800 or 9900 SPFH	In Base Price
		ACCESSORIES	
838A		Bearing temperature monitoring	2,673.00

Wide JD XStream KP Dura Line Sawtooth Continued THIS PAGE INTENTIONALLY LEFT BLANK

Wide JD XStream KP Wholecrop-

Equipment for Base Machine

for 9000 Series SPFH

Code	Attachment Identifier	Description	List Price Suggested USD (\$)
		Select One Code From Each Required Category	
		BASE MACHINE	
9021XF		Wide JD XStream KP Wholecrop-	26,460.00
		DESTINATION	
0202		North America United States	In Base Price
0184		Canada	In Base Price
0205		French Quebec	No Added Cost
		OPERATOR'S MANUAL AND DECALS	
0409		English	In Base Price
0413		French	No Added Cost
		KERNEL PROCESSOR	
2696		XStream Kernel Processor for assembly on a 9600 SPFH	No Added Cost
2697		XStream Kernel Processor for Assembly on 9700, 9800 or 9900 SPFH	In Base Price
		ACCESSORIES	
838A		Bearing temperature monitoring	2,673.00

Wide JD XStream KP Wholecrop-Continued THIS PAGE INTENTIONALLY LEFT BLANK

972 Flail Chopper

Equipment for Base Machine

72" (1829 mm) Cutting Width
42 Double Edge, Reversible, Rotor Knives
2.5" to 7.2" (64 to 184 mm)
Cutting Height Range
Forty PTO HP minimum required
Cutterhead with Three Knives
Hitch Adjustment Mechanism for
Transport and Operation
Double Wagon Hitch, for Transport
and Operating Positions
Driveshaft with Overrunning and
Slip Clutches

5.9 - 15 4 PR Tires Fan Blades Impellers Cast Iron Pulleys Discharge Spout Safety Chain

Code	Attachment Identifier	Description	List Price Suggested USD (\$)
		Select One Code From Each Required Category	
		BASE MACHINE	
-		EX-WORKS Laredo, Texas or Moline, Illinois	
0201P		972 Flail Chopper	17,016.00
		HITCH	
1000		Equal Angle Hitch with Powershaft	In Base Price
1010		Hitch Plates with Powershaft	-243.00
		DISCHARGE SPOUT	
9030		Vertical Extension for Discharge Spout	520.00
9040		Wear Sleeve for Discharge Spout (Set of Three)	181.00
9050		Extension, 24 In . Horizontal	131.00
		HYDRAULICS	
9020		Remote Hydraulic Cylinder Adapter	134.00
9070		Hydraulic Leveling Cylinder	988.00
		KNIVES	
9000		Rotating Knives Support (Cutterhead)	209.00
9010		Rotating Knives (Set of Three)	178.00
		ATTACHMENTS FOR FIELD CONVERSION	
	BP17146	DISCHARGE SPOUT Vertical Extension for Discharge Spout	555.50
	BP17189	Wear Sleeve for Discharge Spout (Set of Three)	193.60

972 Flail Chopper Continued

Code	Attachment Identifier	Description	List Price Suggested USD (\$)
		ATTACHMENTS FOR FIELD CONVERSIONContinued	
	BP17222	Hitch Equal Angle Hitch with Powershaft	966.90
	BP17223	Hitch Plates with Powershaft	689.70
	BP16261	Hydraulics Hydraulic Leveling Cylinder	1,075.80
	BP17179	Remote Hydraulic Cylinder Adapter	143.00
	BE20567	KNIVES Rotating Knives (Set of Three)	190.30
	BE21795	SPOUT Extension, 610 mm (24 In.) Horizontal	147.40

Attachments for Non-Current Round Balers

Equipment for Base Machine

Code	Attachment Identifier	Description	List Price Suggested USD (\$)
		ATTACHMENTS FOR FIELD CONVERSION Attachments ordered from this section are field installed. These Attachments are in addition to factory installed options.	
	BE24127	Bale Ejection Bale Push Bar 467 or 467 Silage models.	1,866.70
	BE24128	Bale Push Bar 567 models.	1,949.20
	BE24179	Bale Ramp 447 models (SN152340 and above).	1,397.00
	BE24268	Bale Ramp, Hydraulic 457/456 models. Requires 2200 PSI tractor hydraulics. 456 models (SN142000 and below) or 456 Silage models (SN142500 and below) also require Auxiliary Belt Take-Up Roll.	1,633.50
	BE24269	Bale Ramp, Hydraulic 557/556 models. Requires 2200 PSI tractor hydraulics. 556 models (SN143000 and below) also require Auxiliary Belt Take-Up Roll.	1,744.60
	BE32285	Bale Ejection Bale ramp	1,852.40
	BE32453	Take up arms Standard and PR Round Balers.	344.30
	BE31105	Crop Deflector Kits Crop deflector kit	521.40
	BE23826	Density Control Variable Core Valve <i>For 456, 556, 457, 557, 458, and 558 Models.</i>	695.20
	BE23827	Density Control Variable core valve For 466, 566, 467, 567, 468, 568, 469 and 569 Models.	497.20
	AM3118E	Displays Bale Counter	22.31

Attachments for Non-Current Round Balers

Code	Attachment Identifier	Description	List Price Suggested USD (\$)
	BE30007	ATTACHMENTS FOR FIELD CONVERSIONContinued BaleTrak Pro Monitor less Mounting Brackets (order if second monitor is desired) "7" Series models. 1) Connects to Tractor 3-Terminal Convenience Outlet. For tractors not equipped with a Convenience Outlet, order AE50549, 3-Terminal Convenience Outlet Wiring Harness from Parts. 2) See Attachments for Field Conversion section to order Mounting Brackets.	1,716.00
	A53254	L Mount Bracket "5", "6" or "7" Series models.	52.81
	A54171	Mounting Bracket for Console "5", "6" or "7" Series models.	49.40
	E88560	Mounting Bracket for Monitor, Display, and Controller John Deere Sound-Gard Body Cab Tractors "5", "6" or "7" Series models.	55.72
	BE23863	Mounting Brackets for Monitor, Display, and Controller 5000 or 6000 Series OS Tractors "6" or "7" Series models. For mounting Electric Twine Control Module only to 5000 or 6000 Series Operator Station Tractor ROPS. Clamps to Roll-Over Protective Structure. ORDERING INSTRUCTIONS FOR MOUNTING ELECTRIC TWINE CONTROL MODULE: For mounting the Electric Twine Control Module in John Deere 5000 (with Cab), 6000 and 7000 Series Tractors with ComfortGard Cabs and on all 7000 Series Open Station Tractors. Order the following brackets and hardware from Parts: A54171, Console Mount Bracket 1 - 19M7784, Screw (M10 x 20) A53254, L Mount Bracket 2 - 19M7784, Screw (M10 x 20) For mounting the Electric Twine Control Module in John Deere Tractors with Sound-Gard Body. Order the following plate and hardware from Parts: E88560, Console Plate 2 - 03H1701, Cge. Bolt (1/4 x 3/4) 2 - 24H1657, Washer (21/64 x 1-1/4 x 7/64) 2 - 14H952, Wing Nut (1/4) For mounting the Electric Twine Control Module on Open Station John Deere 5000 and 6000 Series Tractors. Order BE23863, Mounting Brackets (Clamps on ROP Support). Also order the following brackets and hardware from Parts: A54171, Console Mount Bracket 1 - 19M7784, Screw (M10 x 20) A53254, L Mount Bracket	97.90
	BE23519	Mounting brackets for monitor or display controller - 5020, 5025, 6000, 7000, or 8000 Series Cab Tractors "6" or "7" Series models. For mounting BaleTrak Pro, BaleTrak Plus or BaleWatch monitor to 5020, 5025, 6000, 6005, 6010, 6015, 6020, 7000, 7010, 7020 or 8000 Series Cab Tractors.	90.20
	BE23599	Mounting brackets for monitor or display controller - John Deere Sound-Gard body cab tractors "6" or "7" Series models. For mounting BaleTrak Pro, BaleTrak Plus or BaleWatch monitor to John Deere tractors with Sound-Gard Body cab.	90.20

Attachments for Non-Current Round Balers

Code	Attachment Identifier	Description	List Price Suggested USD (\$)
	BE23864	ATTACHMENTS FOR FIELD CONVERSIONContinued Mounting brackets for monitor or display or controller - 5000 or 5010 Series Cab Tractor "6" or "7" Series models. For mounting BaleTrak Pro, BaleTrak Plus or BaleWatch Plus monitor to 5000 or 5010 Series Tractor with Cab.	97.90
	BE24231	Mounting brackets for monitor or display or controller - 5020 Series Isolated Open Operator Station (IOOS) Tractors "6" or "7" Series models. For mounting BaleTrak Pro monitor to 5020 Series Isolated Open Operator Station Tractors ONLY.	126.50
	BE23840	Mounting brackets for monitor or display or controller - 6000 Series OS or 7000 Series Tractor "6" or "7" Series. For mounting BaleTrak Pro monitor to 6000 Series Operator Station Tractors (SN148721 and below) or ALL 7000 Series Tractors.	100.10
	BE23862	Mounting brackets for monitor or display or controller - 6000, 6010, 6020 Series OS Tractors "6" or "7" Series models. For mounting BaleTrak Pro monitor to 6000, 6010 or 6020 Series Open Operator Station Tractors (Standard models SN148722 and above or Low Profile models SN148787 and above).	188.10
	BE23963	Mounting brackets for monitor or display or controller - 6003, 6005, or 7005 Series OS Tractors "6" or "7" Series models. For mounting BaleTrak Pro monitor to 6403, 6603, 6405, 6605 or 7405 Open Operator Station Tractors.	207.90
	BE23622	Drawbar Rubber Drawbar Shield "6" or "7" Series models.	60.50
	AL81724	Drawbar Drawbar Dropdown For 6000 Series John Deere Tractors - 3 In. Drop.	503.80
	RE63147	Drawbar Dropdown For 7000 Series John Deere Tractors - 2 In. Drop. Not compatible with Hi-Crop models.	334.40
		Driveline Conversions - To 1000 RPM from 540 RPM See Service Parts to confirm application. In case of conflicting information, Service Parts information supersedes that below.	
	E82511	Decal, Warning 1000 RPM 435, 535, 467/466, 467/466 Silage or 567/566 models.	5.60
	AE73355	Front Yoke and Lockback Collar, 1-3/4 In. 1000 RPM 435, 535, 467/466, 467/466 Silage or 567/566 models. Requires Universal Joint (AE73351) ordered separately from Service Parts.	496.57
	AE74041	Front Yoke and Lockback Collar, 1-3/8 In. 1000 RPM 435, 535, 547, 557, 467/466, 467/466 Silage or 567/566 models. Requires Universal Joint (AE73351) ordered separately from Service Parts.	321.06

Attachments for Non-Current Round Balers

			List Price
Code	Attachment Identifier	Description	Suggested USD (\$)
	AE54323	ATTACHMENTS FOR FIELD CONVERSIONContinued Output Shaft, 1000 RPM 430, 530, 435, 535, 467/466, 467/466 Silage or 567/566 models. If a complete PTO shaft (BE31166 or BE31017) is ordered, only a 1000 RPM Output Shaft (AE54323) is required to complete the conversion.	300.15
	AE73352	PTO Driveline, Front Half with Lockback Collar, 1-3/4 In. 1000 RPM 467 (SN312601 and above), 467 Silage (SN312101 and above) or 567 (SN314451 and above) models.	2,409.69
	AE74042	PTO Driveline, Front Half with Lockback Collar, 1-3/8 In. 1000 RPM 467 (SN312601 and above), 467 Silage (SN312101 and above) or 567 (SN314451 and above) models.	2,367.06
	AE74295	PTO Driveline, Front Half with Lockback Collar, 1-3/8 In. 1000 RPM 435, 535, 467/466 (SN312600 and below), 467/466 Silage (SN312100 and below) or 567/566 (SN314450 and below) models. Requires Plastic Lower Safety Shield (AE73557), ordered separately from Service Parts, to complete installation on PTO shafts originally equipped with steel safety shield.	1,297.84
	E96695	Slip Clutch Disk Spring, 1000 RPM 467/466, 467/466 Silage or 567/566 models.	201.78
		Driveline Conversions - To 540 RPM from 1000 RPM See Service Parts to confirm application. In case of conflicting information, Service Parts information supersedes that below.	
	A54618	Decal, Warning 540 RPM	6.42
	E82512	Decal, Warning 540 RPM	3.28
	AE59637	Front Yoke with Lockback Collar, 540 RPM Requires Universal Joint (AE73351) ordered separately from Service Parts.	349.18
	AE54321	Output Shaft, 540 RPM If a complete PTO shaft (BE31165) is ordered, only a 540 RPM Output Shaft (AE54321) is required to complete the conversion.	368.87
	AE74610	Output Shaft, 540 RPM If a complete PTO shaft (BE31165) is ordered, only a 540 RPM Output Shaft (AE74610) is required to complete the conversion.	311.45
	AE73356	PTO Driveline, Front Half with Lockback Collar, 540 RPM Requires Plastic Lower Safety Shield (AE73557), ordered separately from Service Parts, to complete installation on PTO shafts originally equipped with steel safety shield.	1,468.82
	AE74294	PTO Driveline, Front Half with Lockback Collar, 540 RPM Requires Plastic Lower Safety Shield (AE73557), ordered separately from Service Parts, to complete installation on PTO shafts originally equipped with steel safety shield.	1,138.30
	E96694	Slip Clutch Disk Spring, 540 RPM	177.06
	TY15133	Fire Extinguisher Fire Extinguisher Mounting Bracket	64.16
	TY25183	Fire Extinguisher, Water Type (United States and Canada) Requires TY15133 Mounting Bracket and (4) 37M7058 Self-Tapping Screws from Parts.	167.86

Attachments for Non-Current Round Balers

Code	Attachment Identifier	Description	List Price Suggested USD (\$)
		ATTACHMENTS FOR FIELD CONVERSIONContinued	
	AE50708	Forming Chamber Buildup reduction Kit Kit attaches to gate to help reduce the amount of crop build up arround the gate area For435/535 or 466/466S models.	687.09
	AE54256	Buildup reduction Kit Kit attaches to gate to help reduce the amount of crop build up arround the gate area - For 456/456S models.	698.25
	AE54257	Buildup reduction Kit Kit attaches to gate to help reduce the amount of crop build up arround the gate area - For 556 models.	996.68
	AE50709	Buildup reduction Kit Kit attaches to gate to help reduce the amount of crop build up arround the gate area - For 535 or 566 models.	727.48
		Harnesses	
	RE17282	7-terminal electrical outlet socket For tractor with no rear electrical outlet for implements.	97.90
	AE50549	Convenience Outlet (3-Pin) For use on tractors that do not have a convenience outlet or do not provide the required voltage for BaleTrak Pro monitors through the tractor's convenience outlet. Wiring harness connects directly to the battery.	98.02
	AA37254	Harness, Convenience Outlet For adapting "5" and "6" Series monitors/displays/controllers with 3-Terminal female connector to 2-Terminal female tractor convenience outlet.	145.72
	AE50531	Harness, Convenience Outlet For adapting "5" and "6" Series monitors/displays/controllers with 2-Terminal male connectors to 3-Terminal female tractor convenience outlet.	110.87
	BE24260	Hitches Safety chain for towed equipment, 4535.924 kg (10,000 lb)	45.10
	SW700-1510	Hydraulic Pickup Lift Fasse Hydraulic Multiplier Valve 1) For tractors with only 1 SCV. 2) Includes ISO hydraulic couplers and switch box. 3) For non ISO tractors, appropriate couplers will need to be ordered through Parts.	475.96
	AE52498	Hydraulics Hydraulic Pressure Reduction Kit for High Flow and High Pressure Tractors 435 or 535 Round Balers.	262.07
	BE24158	Miscellaneous Adjustable twine guide, left side 447/448, 457/458, 457SS/458SS Models	161.70
	BE22696	Bale counter	69.30

Attachments for Non-Current Round Balers

Code	Attachment Identifier	Description	List Price Suggested USD (\$)
	RE20352	ATTACHMENTS FOR FIELD CONVERSIONContinued Exterior Convex Rearview Mirror with Mounting Bracket for John Deere Tractors with Sound-Gard Body	197.06
	BE23893	Gathering wheels "6" or "7" Series models with Regular and MegaTooth Pickup ONLY.	1,994.30
	BE23828	High moisture kit - 1.2192-m (4-ft.) wide 1.21 m (4 ft) Wide.	924.00
	BE23829	High moisture kit - 1.524-m (5-ft.) wide 1.52 m (5 ft) Wide.	924.00
	AE57344	Hitch Kit for 2 In. Thick Tractor Drawbar For adapting baler hitch to 2 In. thick tractor drawbars.	434.77
	BE32182	PTO Driveline, 1-3/4 In. 1000 RPM Telescoping Tractor Hookup with Slip Clutch For 8 Series Models and Older-435, 535, 466, 466 Silage, 566, 467, 467 Silage, 567, 468, 468 Silage, and 568 Models.	1,929.40
	BE32186	PTO Driveline, 1-3/8 In. 1000 RPM Telescoping Tractor Hookup with Slip Clutch For 8 Series Models and Older-435, 535, 466, 466 Silage, 566, 467, 467 Silage, 567, 468, 468 Silage, and 568 Models.	1,712.70
	BE32185	PTO Driveline, 540 RPM Telescoping Tractor Hookup with Slip Clutch For 8 Series Models and Older - 435, 535, 466, 466 Silage, 566, 467, 467Silage, 567, 468, 468 Silage and 568 Balers.	1,712.70
	BE31145	Pickup Gauge Wheels, Right and Left "6" or "7" Series models. Balers with Regular Pickup ONLY.	712.80
	BE24261	Safety chain for towed equipment, 9071.8474 kg (20,000 lb)	93.50
	BE32141	Side-sheet enhancement kit For 467, 467 Silage Special, or 567 Round Balers. Replaceable wear liners made from abrasion resistant steel. Intended for highly abrasive crops such as corn stalks and peanut hay. Includes liners and attaching hardware. Can be used to repair balers with already worn side-sheets.	1,860.10
	BE31183	Silage special kit - 1.2192-m (4-ft.) wide Includes staggered belt roll auger kit and starter roll scraper knife. Recommended for bailing silage hay and very dry britte crops. For 456, 466, 457, 458 and 468 Models.	1,247.40
	BE32241	Pickup Hydraulic pickup lift with down stop	625.90
	BE32271	Power Take-off (Pto) Driveline Power take-off (PTO) driveline, 34.925-mm (1 3/8-in.) 1000 rpm telescoping tractor hookup with slip clutch For 9 Series - 469, 469 Silage, 569 and 559 Silage Balers.	1,811.70
	BE32286	Power take-off (PTO) driveline, 540 rpm telescoping tractor hookup with cam clutch 469, 569 Premium Baler Models.	2,252.80
	BE32270	Power take-off (PTO) driveline, 540 rpm telescoping tractor hookup with slip clutch For 9 Series - 459, 459 Silage, 559, 559 Silage, 469, 469 Silage, 569 and 569 Silage Balers.	1,823.80

Attachments for Non-Current Round Balers

Code	Attachment Identifier	Description	List Price Suggested USD (\$)
		ATTACHMENTS FOR FIELD CONVERSIONContinued	
	BE32101	Side-sheet Enhancements Side-sheet enhancement kit For 468, 468 Silage Special, or 568 Round Balers. Replaceable wear liners made from abrasion resistant steel. Intended for highly abrasive crops such as corn stalks and peanut hay. Includes liners and attaching hardware. Can be used to repair balers with already worn side-sheets.	1,909.60
	BE32449	Surface Wrap CoverEdge Surface Wrap Bundle 567 models with factory equipped BaleTrak Pro or BaleTrak Plus monitors ONLY. Spanish or French Operator Manual and Decal Kit must be ordered separately.	8,930.90
	BE32450	CoverEdge Surface Wrap Bundle 467 models with factory equipped BaleTrak Pro or BaleTrak Plus monitors ONLY. Spanish or French Operator Manual and Decal Kit must be ordered separately.	8,837.40
	BE32451	CoverEdge Surface Wrap Bundle 557 models with factory equipped BaleTrak Pro or BaleTrak Plus monitors ONLY. Spanish or French Operator Manual and Decal Kit must be ordered separately.	8,613.00
	BE32452	CoverEdge Surface Wrap Bundle 457 models with factory equipped BaleTrak Pro or BaleTrak Plus monitors ONLY. Spanish or French Operator Manual and Decal Kit must be ordered separately.	8,047.60
	BE24157	Twine Wrap Adjustable twine guides (includes left and right-hand twine guides) 547, 557/558, 567/568 Models	218.90

Attachments for Non-Current Round Balers Continued THIS PAGE INTENTIONALLY LEFT BLANK

Attachments for 40, 42, 327, 336, 337, 346, 347, 468 Square Balers and Bale Ejectors Equipment for Base Machine

Code	Attachment Identifier	Description	List Price Suggested USD (\$)
		ATTACHMENTS FOR FIELD CONVERSION	
	BE23404	BALE COUNTERS Bale Counter 468 Square Balers.	79.20
	BE32066	BALE EJECTION Bale Ejector (Complete), Electric Distance and Hydraulic Tilt Controls Including Cylinder (English Decals) 327, 336, or 337 Square Balers. U.S. and Canada Only.	11,480.70
	BE32068	Bale Ejector (Complete), Electric Distance and Hydraulic Tilt Controls Including Cylinder (English Decals) 346 or 347 Square Balers.	11,480.70
	BE32224	Bale Ejector (Complete), Electric Distance and Hydraulic Tilt Controls Including Cylinder (No Text Decals) 327, 336, or 337 Square Balers. Export Only.	11,480.70
	BE32234	Bale Ejector (Complete), Electric Distance and Hydraulic Tilt Controls Including Cylinder (No Text Decals) 346 or 347 Square Balers.	11,480.70
	BE32065	Bale Ejector (Complete), Electric Distance and Tilt Controls (English Decals) 327, 336, or 337 Square Balers. U.S. and Canada Only.	12,130.80
	BE32067	Bale Ejector (Complete), Electric Distance and Tilt Controls (English Decals) 346 or 347 Square Balers.	12,130.80
	BE32223	Bale Ejector (Complete), Electric Distance and Tilt Controls (No Text Decals) 327, 336, or 337 Square Balers. Export Only.	12,130.80
	BE32233	Bale Ejector (Complete), Electric Distance and Tilt Controls (No Text Decals) 346 or 347 Square Balers.	12,130.80
	BE21497	Bale Ejection Bale Chute, Regular 468 Square Balers.	144.10
	BE21723	Bale Chute, Side Drop with Guide 468 Square Balers.	636.90
	BE23854	Bale Ejector, Distance Controls with Hydraulic Cylinder Supports 327, 336, 337, 346, 347, or 468 Square Balers. Included in BE32066 or BE32068 Bale Ejector (Complete) Requires BE21036 and BE22060 if ordered separately.	783.20
	BE23853	Bale Ejector, Distance and Tilt Controls 327, 336, 337, 346, 347, or 468 Square Balers. Included in BE32065 or BE32067 Bale Ejector (Complete) To adapt controls to tractor 3-Terminal Convenience Outlet, order AE50531 Harness, Convenience Outlet from Parts.	1,960.20

Attachments for 40, 42, 327, 336, 337, 346, 347, 468 Square Balers and Bale Ejectors Continued

Code	Attachment Identifier	Description	List Price Suggested USD (\$)
	BE21036	ATTACHMENTS FOR FIELD CONVERSIONContinued Bale Ejector, Hydraulic Cylinder for Tilt Control 42 or 40 Bale Ejectors. 327, 336, 337, 346, or 347 Square Balers Included in BE32066 or BE32068 Bale Ejector (Complete)	80.30
	BE22060	Bale Ejector, Hydraulic Cylinder for Tilt Control 42 or 40 Bale Ejectors. 327, 336, 337, 346, or 347 Square Balers Included in BE32066 or BE 32068 Bale Ejector (Complete)	446.60
	BE21023	Bale Ejector, Wheel Extension - Left Side 346 or 347 Square Balers Included in BE32065 or BE32066 Bale Ejector (Complete)	440.00
	BE21502	Bale Ejector, Wheel Extension - Left Side 327, 336, or 337 Square Balers Included in BE32065 or BE32066 Bale Ejector (Complete)	440.00
	BE20120	DENSITY CONTROL Side Hay Resistor 468 Square Balers.	56.10
	AM3118E	Displays Bale Counter	22.31
	A53254	L Mount Bracket 40 Bale Ejectors.	52.81
	AE46600	Electrical Convenience Outlet (2-Pin) For tractor with no convenience outlet.	117.85
	BE24263	HYDRAULIC PICKUP LIFT Hydraulic Pickup Lift 468 Square Balers.	631.40
	BE24273	HYDRAULICS Hydraulic Tongue Positioning Cylinder 468 Square Balers.	504.90
	AE50549	Harnesses Convenience Outlet (3-Pin) For tractor with no convenience outlet.	98.02
	AA37254	Harness, Convenience Outlet	145.72
	AE50531	Harness, Convenience Outlet	110.87

Attachments for 40, 42, 327, 336, 337, 346, 347, 468 Square Balers and Bale Ejectors Continued

Code	Attachment Identifier	Description	List Price Suggested USD (\$)
	BE21895	ATTACHMENTS FOR FIELD CONVERSIONContinued Hitch and Drawbar Wagon Hitch Support 327, 336, 337, 346, 347, or 468 Square Balers. Included in BE32065, BE32066, BE32067, or BE32068 Bale Ejector (Complete)	379.50
	BE21106	LIGHTING Auxiliary Lights - 12 Volt 468 Square Balers.	359.70
	BE24261	Miscellaneous Safety chain for towed equipment, 9071.8474 kg (20,000 lb)	93.50
	AE50718	Monitors/Displays/Controllers Control Mounting Kit 40 Bale Ejectors. For 6000 Series Tractor with Open Operator Station and Comfort Seat. For 7000 Series Tractor with Open Operator Station.	68.75
	AE50719	Control Mounting Kit 40 Bale Ejectors. For 6000 Series Tractor with ComfortGard Cab or Open Operator Station with Super Comfort Seat.	60.25
	BE21437	Twine System Multi-Luber 468 Square Balers.	745.80
	BE22065	WAGON HITCHES Wagon Hitch, Center Telescoping with Bale Chute Extension 468 Square Balers.	865.70
	BE22557	Wagon Hitch, Remote Release 468 Square Balers.	302.50

001111 DIDLINE 1 2011 WEITT
Attachments for 40, 42, 327, 336, 337, 346, 347, 468 Square Balers and Bale Ejectors Continued
THIS PAGE INTENTIONALLY LEFT BLANK

Attachments for Non-Current Mower-Conditioners

Equipment for Base Machine

Code	Attachment Identifier	Description	List Price Suggested USD (\$)
		ATTACHMENTS FOR FIELD CONVERSION	
	AFH200183	Angle Adjustment Cutting Angle Adjustment, Turnbuckle Top Link For 500 Series models.	298.96
	DC200311	Cutting Angle Adjustment, Turnbuckle Top Link For 700 Series models.	211.84
	BE32046	Cutting angle adjustment, hydraulic tilt control 945 or 955 models. Requires separate selective control valve. Three SCVs are required when machine is equipped with Hydraulic Tilt Control.	774.40
	BE32040	Cutting angle adjustment, hydraulic tilt control For 500 Series models. Requires separate selective control valve. Total of three SCVs are required for operation.	766.70
	BE32041	Cutting angle adjustment, hydraulic tilt control For 700 Series models. Requires separate selective control valve. Total of three SCVs are required for operation.	778.80
	BE23921	Cutting angle adjustment, turnbuckle top link 945 or 955 models.	327.80
	CC104769	Gauge Shoe Extension - Four Required For 500 or 700 Series models. Used to increase maximum cutting height. Also requires the following items from Parts for installation: 8-19M7790 Bolts (M12 X 35) 8-14M7401 Lock Nuts	37.30
	BE31182	Rotary stripper bundle For 500 or 700 Series models. Recommended for improved cutting and windrow performance in tall and/or wet crop conditions.	387.20
	AE54912	Conditioner Lower Roll Shield 945 or 955 models. 1) Helps prevent wrapping of lower roll in heavy, viney type crops such as Cali or Star Grass. 2) Also requires the following items from Parts for installation: 2-19M7788 Hex Head Flange Bolt (M12 X 25) 2-E63527 Spinlock Nut (M12) 2-03M7197 Carriage Bolt (M12 X 25)	690.15
	BE23622	Drawbar Rubber Drawbar Shield	60.50

Attachments for Non-Current Mower-Conditioners

Code	Attachment Identifier	Description	List Price Suggested USD (\$)
		ATTACHMENTS FOR FIELD CONVERSIONContinued	
	AE56235	Drivelines Front Yoke with Lockback Collar, 1-3/4 In. 1000 RPM 945 or 955 models. Requires AC15878, U-Joint Assembly from Parts.	565.55
	AE54916	Front Yoke with Lockback Collar, 1-3/8 In. 1000 RPM 945 or 955 models. Requires AC15878, U-Joint Assembly from Parts.	455.92
	TY15133	Fire Extinguisher Fire Extinguisher Mounting Bracket Required for TY15132, TY15815, TY24793 or TY25183. Also order (4) 37M7058 Self-Tapping Screws from Parts.	64.16
	TY25183	Fire Extinguisher, Water Type (United States and Canada) Requires TY15133 Mounting Bracket and (4) 37M7058 Self-Tapping Screws from Parts.	167.86
	RE17282	Harnesses 7-terminal electrical outlet socket For tractor with no rear electrical outlet for implements.	97.90
	BE31176	Hitches Ball-joint hitch and slip-on drawbar extension For 500 Series models. Gearcase must match RPM of tractor hookup. Also requires BE10056, 1000 RPM tractor hookup for Ball-Joint Hitch OR BE10055, 540 RPM tractor hookup for Ball-Joint Hitch. Used to convert standard tongue with Clevis Hitch.	678.70
	BE31153	Clevis hitch For 500 Series models. Gearcase must match RPM of tractor hookup. Also requires BE10058, 1000 RPM tractor hookup for Clevis Hitch OR BE10057, 540 RPM tractor hookup for Clevis Hitch. Used to convert standard tongue with Ball-Joint Hitch and Drawbar Extension.	239.80
	PM03015	Quick Hitch Bushing - Two Required For 500 or 700 Series models. To adapt swivel hitch for use with quik-coupler.	11.60
	BE24260	Safety chain for towed equipment, 4535.924 kg (10,000 lb)	45.10
	BE31086	Turn limiters, narrow For 500 Series models.	228.80
	BE31087	Turn limiters, wide For 500 Series models.	339.90
	BE31141	Miscellaneous Universal Driveshaft, 540 RPM Hookup For 630, 635, 830, 835 Models. For use with 6R tractors that utilize the quick hitch and 2 pt.	855.80

Attachments for Non-Current Mower-Conditioners Continued

Code	Attachment Identifier	Description	List Price Suggested USD (\$)
		ATTACHMENTS FOR FIELD CONVERSION Continued	
	BE10056	Power Take-off (Pto) Driveline Power take-off (PTO) driveline, 34.925-mm (1 3/8-in.) 1000 rpm telescoping tractor hookup for ball-joint hitch For 530 or 535 models. Gearcase must match RPM of tractor hookup. Used to convert standard tongue with 1000 RPM Clevis Hitch.	781.00
	BE10058	Power take-off (PTO) driveline, 34.925-mm (1 3/8-in.) 1000 rpm telescoping tractor hookup for clevis hitch For 530 or 535 models. Gearcase must match RPM of Tractor Hookup. Used to convert standard tongue with 1000 RPM Ball-Joint Hitch and Drawbar Extension.	781.00
	BE32031	Power take-off (PTO) driveline, 34.925-mm (1 3/8-in.) 1000 rpm telescoping tractor hookup for swivel hitch For 530 or 535 models.	682.00
	BE10055	Power take-off (PTO) driveline, 540 rpm telescoping tractor hookup for ball-joint hitch For 525 or 530 models. Gearcase must match RPM of tractor hookup. Used to convert standard tongue with 540 RPM Clevis Hitch.	781.00
	BE10057	Power take-off (PTO) driveline, 540 rpm telescoping tractor hookup for clevis hitch For 525 or 530 models. Gearcase must match RPM of tractor hookup. Used to convert standard tongue with 540 RPM Ball-Joint Hitch and Drawbar Extension.	781.00
	BE32038	Rear PTO Driveline, 540 RPM with Single CV U-Joint For 525 or 530 Side-Pull Mower-Conditioners. Enables platform to be repositioned, under power, for limited amounts of time.	2,167.00
	BE32034	Rear power take-off (PTO) driveline, 1000 rpm with single constant-velocity (CV) u-joint For 530 or 535 models. Enables platform to be repositioned, under power, for limited amounts of time.	1,816.10
	BE32033	Rear power take-off (PTO) driveline, 1000 rpm with standard u-joints for standard tongue For 530 or 535 Side-Pull Mower-Conditioners.	852.50
	BE32035	Rear power take-off (PTO) driveline, 1000 rpm with standard u-joints for swivel tongue For 530 or 535 models.	852.50
	BE32032	Rear power take-off (PTO) driveline, 540 rpm with standard u-joints for standard tongue For 525 or 530 models.	1,192.40
	BE31142	Universal driveshaft, 1000 rpm hookup For 630, 635, 830, 835 Models. For use with 6R tractors that utilize the quick hitch and 2 pt.	855.80

Attachments for Non-Current Mower-Conditioners Continued THIS PAGE INTENTIONALLY LEFT BLANK

Attachments for Non-Current Self-Propelled Windrowers Equipment for Base Machine

Code	Attachment Identifier	Description	List Price Suggested USD (\$)
		ATTACHMENTS FOR FIELD CONVERSION	
	BH71948	Cab and Controls Large Windshield Wiper (3 Blades) 4895/4890 or 4995/4990 models. Order from JD Harvester Works.	794.20
	BE31003	Frame and Chassis Auger Platform Attaching Bundle NOT compatible with R450 Windrower. Required to attach 890/895/896 Auger Platform to 4995/4990 Traction Unit. Also requires BE24183, Auger Platform Forming Shields for all platforms except grass seed specials.	1,540.00
	BE32235	Auger Platform Attaching Bundle Required to attach 890/895/896 Auger Platform to R450 Traction Unit. Also requires BE32236, Auger Platform Forming Shields for all platforms except grass seed specials.	1,540.00
	BE24183	Auger Platform Forming Shields NOT compatible with R450 Windrower. Required for windrow formation when attaching 890/895/896 Auger Platform to 4995/4990 Traction Unit. Also requires BE31003, Auger Platform Attaching Bundle.	1,612.60
	BE32236	Auger Platform Forming Shields Required for windrow formation when attaching 890/895/896 Auger Platform to R450 Traction Unit. Also requires BE32235, Auger Platform Attaching Bundle.	1,612.60
	BE32215	Narrow Axle Wedge Kit, Left Hand Puts left hand rear axle in narrow configuration when using windrow merger.	418.00
	BE31134	Rear Air Screen Cover 4895/4890 or 4995/4990 models.	997.70
	AT22070	Tool Box 4895/4890 or 4995/4990 models. To mount Tool Box on outside of frame rail, also order from PARTS the following: - (1) T23033, Mounting Bracket - (1) T23027, Pin - (2) 14H1039, Nut - (4) 24H1376, Washers - (2) 19H1833, Capscrew Also order AT22073, Toolbox Tray from PARTS if desired.	47.61
	BE23867	Lighting Additional Lighting Kit 4895 or 4995 models. Includes four lights: two lights at rear of cab and two frame rail lights.	576.40

Attachments for Non-Current Self-Propelled Windrowers Continued

Cada	Attachment Identifier	Description	List Price Suggested
Code	identiner	Description	USD (\$)
	BH84202	ATTACHMENTS FOR FIELD CONVERSIONContinued FieldVision Xenon HID Lighting Package 4895 or 4995 models SN320000 and below. Order from JD Harvester Works.	2,366.10
	BH84482	FieldVision Xenon HID Lighting Package 4895 or 4995 models SN320001 and above. Order from JD Harvester Works.	See Parts
	BE32218	Lighting Additional lighting kit for side and rear <i>Includes four lights: two lights at each rear corner of the cab.</i>	354.20
	E94819	Miscellaneous 1000 rpm Impeller Conditioner Parts 990 Rotary Platforms. Must order with E94820.	513.43
	E94820	1000 rpm Impeller Conditioner Parts 990 Rotary Platforms. Must order with E94819.	388.98
	E125066	1000 rpm Roll Conditioner Parts 990 Rotary Platforms. Must order with E98362.	403.13
	E98362	1000 rpm Roll Conditioner Parts 990 Rotary Platforms. Must order with E125066.	166.04
	BE32213	Deere and Delco AM and FM stereo radio with weatherband and clock	573.10
	BE32214	Deere and Delco AM and FM stereo radio with weatherband, single compact disc player and clock	1,009.80
	BH84557	FieldVision Xenon High-Intensity Discharge (HID) Lighting Package 4895 or 4995 models SN320001 and above. Order from JD Harvester Works.	1,116.50
	BE32216	Narrow axle wedge kit, right-hand Puts right hand rear axle in narrow configuration when using windrow merger.	429.00
	BE32220	Receiver hitch for canola roller To only be used for towing a canola roller.	143.00
	BE32217	Two side-mounted rear view mirrors - Electrically adjusted and heated	958.10
	BH84043	Windshield Washer for 60 and 70 Series Combines Order from JD Harvester Works. Also requires AE76837, Windshield Washer Kit from Parts.	240.90
	BE32326	Miscellaneous Third step kit Includes step, flexible mounts, and hardware to add 3rd step to 400 Series Windrower.	158.40

Attachments for 6610, 6650, 6710, 6750, 6810, 6850, 6910, 6950, 7200, 7300, 7400, 7500, 7700, 7800, 7850 Self-Propelled Forage Equipment

Equipment for Base Machine

Code	Attachment Identifier	Description	List Price Suggested USD (\$)
		ATTACHMENTS FOR FIELD CONVERSION	
	BZ13798	Auto Lube System Auto Lube System - Kernel Processor For 7050 or 7000 Series Harvesters. Requires field installed kernel processor AND base machine auto lube system.	1,331.00
	BXE10114	Blower Blower Bundle Update for Wide Body Machines 1) Base Equipment on 2012 7050 Series Wide Body machines and newer. For 7700, 7800 SPFH.	2,714.80
	Z12219	Blower Sheave, 2000 RPM For 6010 Series Harvesters. 1) Will assist in gummy alfalfa conditions. 2) Not recommended for corn. 3) If powered chute or kernel processor is installed, an additional sheave and belt will be necessary to slow down the RPM on these units.	832.98
	Z13078	Blower Sheave, 2000 RPM at 1000 RPM Cutterhead Speed For 7200-7400 or 6050 Series Harvesters. 1) For compatibility, refer to the Cutterhead and Blower Sheave Chart in Agricultural Sales Manual. 2) Will assist in gummy alfalfa conditions. 3) Not recommended for corn. 4) If powered chute or kernel processor is installed, an additional sheave and belt will be necessary to slow down the RPM on these units.	707.28
	Z13077	Blower Sheave, 2000 RPM at 1150 RPM Cutterhead Speed For 7200-7500 or 6050 Series Harvesters. 1) 7200-7400 Harvesters require 1150 RPM Cutterhead Conversion (BZ13111). 2) For compatibility, refer to the Cutterhead and Blower Sheave Chart in Agricultural Sales Manual. 3) Will assist in gummy alfalfa conditions. 4) Not recommended for corn. 5) If powered chute or kernel processor is installed, an additional sheave and belt will be necessary to slow down the RPM on these units.	790.08
	BXE10027	Chute Spout Reinforcement Kit For 7850 SPFH.	1,569.70
	Z78611	Stainless Steel Liner for Standard All Crop Curved Chute 1) For 7200-7500 Harvesters. 2) Increases crop flow efficiency in gummy alfalfa conditions. 3) Not intended to provide increased wear life of crop chute.	219.61
	Z78792	Stainless Steel Liner for Standard All Crop Curved Chute 1) For 7850 or 7700-7800 Harvesters. 2) Increases crop flow efficiency in gummy alfalfa conditions. 3) Not intended to provide increased wear life of crop chute.	209.67

Attachments for 6610, 6650, 6710, 6750, 6810, 6850, 6910, 6950, 7200, 7300, 7400, 7500, 7700, 7800, 7850 Self-Propelled Forage Equipment Continued

Code	Attachment Identifier	Description	List Price Suggested USD (\$)
	BZ13746	ATTACHMENTS FOR FIELD CONVERSIONContinued Standard All Crop Curved Chute For 7200-7500 Harvesters.	821.70
	BZ13748	Standard All Crop Curved Chute For 7850 or 7700-7800 Harvesters.	974.60
	Z81884	Wear Resistant Liner for Standard All Crop Curved Chute For 7200-7500 Harvesters.	141.51
	Z81885	Wear Resistant Liner for Standard All Crop Curved Chute For 7850 or 7700-7800 Harvesters.	199.01
		Combine Heads StalkMaster chopping corn heads are NOT currently compatible.	
	BZ13724	Drive Adapting Parts for 600 Series Combine Header Equipment For 7850 or 7000 Series Harvesters. Required to attach 600 Series Draper Platforms and Corn Heads. Includes driveshaft, hydraulic multi-coupler and relating plumbing, and mounting brackets.	2,523.40
	BZ13401	Ear Corn Cross Drive For 6050 Series Harvesters. Required to drive a combine corn head (RH side). For Ear Corn Harvesting Option: 1) For model year 1997-2002 6000 Series SPFH models with 23 spline gearboxes. 2) Required to drive RH side of ALL combine corn heads. 3) Requires the following to complete installation of model year 2000 and newer combine corn head: - AZ59204 LH Driveshaft - AZ59204 Uring Harness 4) Requires the following to complete installation of model year 1999 and older combine corn head: - BZ12908, BZ12909, BZ12910 or BZ12911 as appropriate for combine head model - AZ46671 RH Slip Clutch - AZ56630 Wiring Harness 5) See ear corn cross drive in Agricultural Sales Manual for more information.	11,369.60
	BZ100216	Ear Corn Cross Drive For 7200-7500 Harvesters. 1) Required to drive RH side of ALL combine corn heads. 2) Requires the following to complete installation of model year 2000 and newer combine corn head: - AZ59204 LH Driveshaft - AZ56631 Wiring Harness 3) Requires the following to complete installation of model year 1999 and older combine corn head: - BZ12908, BZ12909, BZ12910 or BZ12911 as appropriate for combine head model - AZ46671 RH Slip Clutch - AZ56630 Wiring Harness 4) See ear corn cross drive in Agricultural Sales Manual for more information.	10,947.20

Attachments for 6610, 6650, 6710, 6750, 6810, 6850, 6910, 6950, 7200, 7300, 7400, 7500, 7700, 7800, 7850 Self-Propelled Forage Equipment

$\overline{}$							
C	\sim	n	tı	n	11	\sim	М
	.,		ш		u	~	

Code	Attachment Identifier	Description	List Price Suggested USD (\$)
	BZ100217	ATTACHMENTS FOR FIELD CONVERSIONContinued Ear Corn Cross Drive For 7850 or 7700-7800 Harvesters. 1) Required to drive RH side of ALL combine corn heads. 2) Requires the following to complete installation of model year 2000 and newer combine corn head: - AZ59204 LH Driveshaft - AZ56631 Wiring Harness 3) Requires the following to complete installation of model year 1999 and older combine corn head: - BZ12908, BZ12909, BZ12910 or BZ12911 as appropriate for combine head model - AZ46671 RH Slip Clutch - AZ56630 Wiring Harness 4) See ear corn cross drive in Agricultural Sales Manual for more information.	10,543.50
	AZ46671	Slip Clutch For 7850 or 7000 Series Harvesters. Required to drive RH side of model year 1999 and older combine corn heads.	1,522.09
	AZ59204	Telescoping Driveshaft for Combine Corn Heads For 7850 or 7000 Series Harvesters. Required to drive LH side of model year 2000 and newer combine corn heads.	1,134.57
	AZ56630	Wiring Harness For 7850 or 7000 Series Harvesters. Required to complete installation of model year 1999 and older combine corn heads.	266.26
	AZ56631	Wiring Harness For 7850 or 7000 Series Harvesters. Required to complete installation of model year 2000 and newer combine corn heads.	450.25
	BXE10043	Cutterhead Anti-Accumulation Kit Reduces crop buildup around feedrolls.	354.20
	BZ100219	Feed Roll Anti Accumulation Kit For 7200, 7300, 7400, 7500 SPFH.	1,046.10
	BZ13629	Recirculation Screen Installation Parts For 7200-7500 Harvesters. 1) NOT compatible with spiral cutterhead band. 2) Requires conversion to concentric cutterhead band. 3) See Agricultural Sales Manual for more information on recirculation screens.	961.40
	BZ100182	Automatic Spout Positioning For 7850 Harvesters. Allows operator to pre-set up to 8 Spout positions, including height, rotation, and cap position. Also features return to transport position.	1,434.40
	BZ100239	Extension (Long), High Arch Spout 1) For SN509964 (Model Year 2009) 7850 Harvesters with High Arch Spout ONLY (Code 5804 or BZ100202). Installation on older harvesters will likely result in spout structural failure unless ALSO upgraded with BZ100202 High Arch Spout. 2) Recommended when side loading into open top wagon or truck in applications with 10-row harvesting units. 3) BZ13730, Second Working Light for Discharge Spout recommended, ordered separately.	1,736.90

Attachments for 6610, 6650, 6710, 6750, 6810, 6850, 6910, 6950, 7200, 7300, 7400, 7500, 7700, 7800, 7850 Self-Propelled Forage Equipment

$\overline{}$					
	\sim	Դti	n	ue	\sim
١,	UЛ	111		.,	

Code	Attachment Identifier	Description	List Price Suggested USD (\$)
	AZ101239	ATTACHMENTS FOR FIELD CONVERSIONContinued Extension, Flat Spout For 7850 or 7000 Series Harvesters. 1) Converts BZ100013 Short Spout to long spout; recommended for loading towed wagons. 2) Order rod for spout cap control separately through Parts. 3) Engine exhaust extension recommended when loading towed wagons.	1,586.00
	BZ100238	Extension, High Arch Spout For 7850, 7000 Series or 6050 Series Harvesters. 1) For High Arch Spout ONLY. 2) Recommended when side loading into open top wagon or truck in applications with wide harvesting units. 3) BZ13730, Second Working Light for Discharge Spout recommended, ordered separately.	896.50
	BZ13541	Spout Rotation, Two-Speed For 7000 Series Harvesters. Provides faster rotation speed when moving discharge spout side to side while harvesting.	1,052.70
	BZ100177	Spout Rotation, Two-Speed Provides faster rotation speed when moving discharge spout side to side while harvesting. For 7850 SPFH.	1,052.70
	BZ13268	Spout Shock Absorber For 6650, 6750, 6850, 6950 SPFH (Serial Numbers 502864-506137).	290.40
	BZ100202	Spout, High Arch For 7850 or 7000 Series Harvesters. Recommended when side loading into open top wagons or trucks.	6,671.50
	BZ100013	Spout, Short Flat For 7850 or 7000 Series Harvesters. Recommended when side loading into covered wagons or trucks.	5,603.40
	Z79041	Final Drive Wheel Spacer, Heavy-Duty Final Drive - 28 mm (1.1 ln.) For 7850 or 7000 Series Harvesters.	706.11
	Z79040	Wheel Spacer, Standard Final Drive - 28 mm (1.1 ln.) For 7850 or 7000 Series Harvesters.	726.49
	BZ100189	Frame and Chassis Debris Curtain, Retractable 1) For 7000 Series Harvesters; included in base equipment for 7050 Series Harvesters. 2) Reduces accumulation of crop material under operator station.	798.60
	AZ57535	Front End Drive Shaft with 1400 Nm (1032 Ft. Lb.) Slip Clutch For 7200, 7300, 7400, 7500, 7700, 7800, 7850 SPFH.	1,061.12
	BZ100236	Reinforcement for Harvester Frame in Large Harvesting Unit Application 1) Required for 7400-7500 Harvesters equipped with 678, 778, 698, 690, 710, 770 or 692 Harvesting Units; UNLESS Harvester originally ordered with code 6074 Reinforcement. 2) Rear Weight Bracket (AZ54483), Weight Plates (Z48791), and Weights (R51680), ordered separately, required for proper ballasting. 3) See 678, 710, or 770 Harvesting Unit for additional Harvester requirements.	2,703.80

Attachments for 6610, 6650, 6710, 6750, 6810, 6850, 6910, 6950, 7200, 7300, 7400, 7500, 7700, 7800, 7850 Self-Propelled Forage Equipment Continued

Code	Attachment Identifier	Description	List Price Suggested USD (\$)
		ATTACHMENTS FOR FIELD CONVERSIONContinued	
	BZ100193	Guidance Row-Trak 2 Controller for 7000 Series 3-Speed with 6.5t Dana axle For 7000 SPFH.	5,729.90
	BZ13118	Hydraulics Double Acting Hydraulic Outlet 1) Required for all approved 6010 Series or 6050 Series Harvesters to fold 676, 686, 678, 688, 710, or 770 Harvesting Units or optional hydraulically folded gauge wheels on 630C, 640C, or 645C hay pickups 2) Can be used to MANUALLY raise SPFH cutterhead compressor sheet. 3) See harvesting units for Harvester requirements.	1,370.60
	BZ13544	Double Acting Hydraulic Outlet 1) Required for all approved 7000 Series Harvesters to fold 676, 686, 678, 688, 710 harvesting units. 2) NOT compatible with 7050 Series Harvesters. 3) BZ13549, Single Acting Hydraulic Outlet, STILL required to enable hay pickup harvesting unit feature that AUTOMATICALLY raises compressor sheet when cutterhead feedrolls stop. 4) Can be used instead of BZ13549, Single Acting Hydraulic Outlet, to MANUALLY raise hay pickup harvesting unit compressor sheet. 5) See harvesting units for Harvester requirements.	1,441.00
	BZ100176	Double Acting Hydraulic Outlet For 7850 Harvesters. 1) Required to fold 676, 686, 678, 688, 710, or 770 harvesting units or optional hydraulically folded gauge wheels on 630C, 640C, or 645C hay pickups. 2) Code 6020 or BZ100175 Single Acting Hydraulic Outlet STILL required to enable hay pickup harvesting unit feature that AUTOMATICALLY raises compressor sheet when cutterhead feedrolls stop. 3) Can be used in lieu of Code 6020 or BZ100175 Single Acting Hydraulic Outlet to MANUALLY raise compressor sheet. 4) See harvesting units for Harvester requirements.	871.20
	BZ13754	High Flow Rear Hydraulic Outlet For 7850 Harvesters NOT equipped with Advanced Header Height Control, Code 3610, or ALL 7000 Series Harvesters. 1) Maximum Flow - 22 GPM for harvesters equipped with 3 Speed Manual-Shift Transmission 20 GPM for harvesters equipped with ProDrive Transmission. 2) Recommended for dumping wagons. 3) NOT compatible with Advanced Header Height Control, INSTEAD order field installed BZ100203 High Flow Rear Hydraulic Outlet. 4) NOT compatible with field installed BZ100203 High Flow Rear Hydraulic Outlet. 5) Requires aftermarket hydraulic tank bundle ordered separately from RCI Engineering LLC; reference RC042078. See Allied Supplier Information in Attachments - Ordered as Desired section for more information.	5,652.90
	BZ12863	Semi-Automatic Wagon Hitch for 6000 and 7000 Series	779.90
	BZ13549	Single Acting Hydraulic Outlet For 7000 Series Harvesters. Required to enable hay pickup harvesting unit feature that AUTOMATICALLY raises compressor sheet when cutterhead feedrolls stop.	1,193.50

Attachments for 6610, 6650, 6710, 6750, 6810, 6850, 6910, 6950, 7200, 7300, 7400, 7500, 7700, 7800, 7850 Self-Propelled Forage Equipment

$\overline{}$							
C	\sim	n	tı	n	11	\sim	М
	.,		ш		u	~	

Code	Attachment Identifier	Description	List Price Suggested USD (\$)
	BZ13545	ATTACHMENTS FOR FIELD CONVERSIONContinued Standard Flow Rear Hydraulic Outlet For 7000 Series Harvesters. Maximum flow - 9 GPM for harvesters equipped with 3 Speed Manual-Shift Transmission 7 GPM for harvesters equipped with ProDrive Transmission.	2,050.40
	BZ100174	Standard Flow Rear Hydraulic Outlet For 7850 Harvesters. Maximum Flow - 9 GPM for harvesters equipped with 3 Speed Manul-Shift Transmission, Code 2003 7 GPM for harvesters equipped with ProDrive Transmission, Code 2040. NOT compatible with Advanced Header Height Control, Harvester Code 3610.	1,602.70
	BXE10040	Kernel Processor Chain Hoist, Electrically Driven - Kernel Processor For 7850 or 7000 Series Harvesters. Required to complete field installation of kernel processor on machines NOT equipped with factory installed Code 6054, Drive and Hydraulic Parts for Kernel Processor.	2,256.10
	BZ13526	Drive Parts - Common Drive Parts, Kernel Processor For 7000 Series Harvesters. Required to complete field installation of kernel processor on machines NOT equipped with factory installed Code 6054, Drive and Hydraulic Parts for Kernel Processor.	1,249.60
	BXE10042	Electrically Adjustable Roll Clearance Upgrade Kit for Kernel Processor 1) Requires factory or field installed kernel processor. 2) Enables on-the-go roll clearance adjustments from the cab. For 7850 SPFH.	2,343.00
	BZ13555	Hydraulic Parts, Kernel Processor For 7200-7300 Harvesters. 1) Valve for hydraulic belt tensioner. 2) Required to complete field installation of kernel processor on machines NOT equipped with factory installed Code 6054, Drive and Hydraulic Parts for Kernel Processor.	690.80
	BZ13556	Hydraulic Parts, Kernel Processor For 7400-7800 Harvesters. 1) Valve for hydraulic belt tensioner. 2) Required to complete field installation of kernel processor on machines NOT equipped with factory installed Code 6054, Drive and Hydraulic Parts for Kernel Processor.	499.40

Attachments for 6610, 6650, 6710, 6750, 6810, 6850, 6910, 6950, 7200, 7300, 7400, 7500, 7700, 7800, 7850 Self-Propelled Forage Equipment

$\overline{}$							
C	\sim	n	tı	n	11	\sim	М
	.,		ш		u	~	

Code	Attachment Identifier	Description	List Price Suggested USD (\$)
	BZ100160	Kernel Processor (Quick Change), Standard Sawtooth Rolls with Manually Adjustable Roll Clearance For 7200-7500 Harvesters. 1) Standard Sawtooth (107T) Kernel Processor Rolls. 2) Requires the following to complete kernel processor field installation on harvesters EQUIPPED with factory installed Code 6054, Drive and Hydraulic Parts for Kernel Processor: BZ160162 Kernel Processor Rails. BZ13785 Kernel Processor Drive Parts for harvesters with 1800 RPM blower speed. 3) Requires the following to complete kernel processor field installation on harvesters NOT equipped with factory installed Code 6054, Drive and Hydraulic Parts for Kernel Processor: BZ13526 Kernel Processor Common Drive Parts. BZ13785 Kernel Processor Rails. BZ13785 Kernel Processor Drive Parts for harvesters with 1800 RPM blower speed. BZ13555 or BZ13556 Kernel Processor Hydraulic Parts as appropriate for harvester model. BZ13668 Electrically Driven Kernel Processor Chain Hoist. 4) Requires AZ57329 or AZ63827 Kernel Processor Standard or Stainless Steel Adapting Covers to harvest grass or alfalfa crops with kernel processor in RAISED position. See Parts. 5) Not for use in grass or alfalfa.	23,562.00
	BZ100161	Kernel Processor (Quick Change), Standard Sawtooth Rolls with Manually Adjustable Roll Clearance For 7850 or 7700-7800 Harvesters. 1) Standard Sawtooth (118T) Kernel Processor Rolls. 2) Requires the following to complete kernel processor field installation on harvesters EQUIPPED with factory installed Code 6054, Drive and Hydraulic Parts for Kernel Processor: - BZ160162 Kernel Processor Rails. - BZ13789 Kernel Processor Drive Parts for harvesters with 1600 RPM blower speed. 3) Requires the following to complete kernel processor field installation on harvesters NOT equipped with factory installed Code 6054, Drive and Hydraulic Parts for Kernel Processor: - BZ13526 Kernel Processor Common Drive Parts. - BZ160162 Kernel Processor Rails. - BZ13789 Kernel Processor Bydraulic Parts. - BZ13556 Kernel Processor Hydraulic Parts. - BZ13668 Electrically Driven Kernel Processor Chain Hoist. 4) Requires AZ61628 or AZ63979 Kernel Processor Standard or Stainless Steel Adapting Covers to harvest grass or alfalfa crops with kernel processor in RAISED position. See Parts. 5) Not for use in grass or alfalfa. 6) Drive belts NOT included. See Parts if required.	25,746.60
	BZ100162	Kernel Processor Rails For 7850 or 7000 Series Harvesters. 1) Requires BZ100160 or BZ100161, Kernel Processor. 2) Requires Drive and Hydraulic Parts for Kernel Processor to complete field installation. See notes with BZ100160 or BZ100161, Kernel Processor, for additional information.	1,185.80
	BXE10317	KernelStar Kernel Processor- Standard Cutterhead Width 1) For use on 7000, 7050, or 7080 Series narrow body SPFH's equipped with 4-band kernel processor drive belt. 2) Manually Adjustment Roll Clearance.	33,800.80
	BXE10318	KernelStar Kernel Processor- Wide Cutterhead Width 1) For use on 7000, 7050, or 7080 Series wide body SPFH's equipped with 4-band kernel processor drive belt. 2) Manually Adjustment Roll Clearance.	35,976.60

Attachments for 6610, 6650, 6710, 6750, 6810, 6850, 6910, 6950, 7200, 7300, 7400, 7500, 7700, 7800, 7850 Self-Propelled Forage Equipment Continued

		Continued	
Code	Attachment Identifier	Description	List Price Suggested USD (\$)
	BZ100163	ATTACHMENTS FOR FIELD CONVERSIONContinued Milo Kernel Processor (Quick Change) with Manually Adjustable Roll Clearance For 7200-7500 Harvesters. 1) Standard Sawtooth (107T) Kernel Processor Rolls. 2) Requires the following to complete kernel processor field installation on harvesters EQUIPPED with factory installed Code 6054, Drive and Hydraulic Parts for Kernel Processor: - BZ160162 Kernel Processor Rails. - BZ13785 Kernel Processor Drive Parts for harvesters with 1800 RPM blower speed. 3) Requires the following to complete kernel processor field installation on harvesters NOT equipped with factory installed Code 6054, Drive and Hydraulic Parts for Kernel Processor: - BZ13526 Kernel Processor Common Drive Parts BZ13526 Kernel Processor Rails BZ13785 Kernel Processor Drive Parts for harvesters with 1800 RPM blower speed BZ13555 or BZ13556 Kernel Processor Hydraulic Parts as appropriate for harvester model BZ13668 Electrically Driven Kernel Processor Chain Hoist. 4) Requires AZ57329 or AZ63827 Kernel Processor Standard or Stainless Steel Adapting Covers to harvest grass or alfalfa crops with kernel processor in RAISED position. See Parts. 5) Not for use in grass or alfalfa. 6) Drive belts NOT included. See Parts if required.	23,100.00
	BXE10049	Quad-Band Kernel Processor Belt Kit for Wide Body For use in wide body machines only. For 7700, 7800, 7850 SPFH.	1,612.60
	BZ100186	Roll Bearings, Labyrinth Sealing Upgrade Kit 1) For use with: - 7200-7500 (SN508668 or BELOW) Harvesters ONLY ordered with factory installed kernel processors. - Field installed kernel processors (SN7997 or BELOW) on 7200-7500 Harvesters. 2) ROLLS NOT INCLUDED. Requires AZ101800 Sawtooth, AZ102633 Whole Plant, or AZ101376 Chromed Wear Resistant Sawtooth Kernel Processor Rolls ordered separately from Parts.	2,455.20
	BZ100187	Roll Bearings, Labyrinth Sealing Upgrade Kit 1) For use with: - 7700-7800 Harvesters ONLY (SN508668 or BELOW) ordered with factory installed kernel processors Field installed kernel processors (SN7997 or BELOW) on 7700-7800 Harvesters ONLY. 2) ROLLS NOT INCLUDED. Requires AZ102632 Standard, AZ102602 Sawtooth, or AZ101377 Chromed Wear Resistant Sawtooth Kernel Processor Rolls ordered separately from Parts.	2,455.20
	AZ101376	Roll, (107T) Chromed Wear Resistant Sawtooth For 7200-7500, 6050 Series or 6010 Series Harvesters.	1,994.84
	AZ101800	Roll, (107T) Sawtooth For 7200-7500, 6050 Series or 6010 Series Harvesters.	1,483.34
	AZ101377	Roll, (118T) Chromed Wear Resistant Sawtooth For 7850 or 7700-7800 Harvesters.	2,455.19
	AZ102602	Roll, (118T) Sawtooth For 7850 or 7700-7800 Harvesters.	1,739.09

1,739.09

AZ102632

Roll, (118T) Standard

For 7850 or 7700-7800 Harvesters.

Attachments for 6610, 6650, 6710, 6750, 6810, 6850, 6910, 6950, 7200, 7300, 7400, 7500, 7700, 7800, 7850 Self-Propelled Forage Equipment Continued

Code	Attachment Identifier	Description	List Price Suggested USD (\$)
	AZ102633	ATTACHMENTS FOR FIELD CONVERSIONContinued Roll, Whole Plant For 7200-7500, 6050 Series or 6010 Series Harvesters.	1,483.34
	AZ54513	Rolls, (214T Milo) Kernel Processor For 7200-7500 Harvesters. 1) Recommended for processing milo/grain sorghum crops. 2) NOT recommended in corn. Small flutes will plug and become ineffective.	1,450.00
	AZ63827	Top Chute-KP Quick Raise, Stainless Steel For 7200-7500 Harvesters. Required to harvest grass or alfalfa crops with kernel processor in RAISED position.	822.40
	AZ63979	Top Chute-KP Quick Raise, Stainless Steel For 7850 or 7700-7800 Harvesters. Required to harvest grass or alfalfa crops with kernel processor in RAISED position.	702.93
	AZ57329	Top Chute-KP Quick Raise, Standard For 7200-7500 Harvesters. 1) Required to harvest grass or alfalfa crops with kernel processor in RAISED position. 2) Included with BZ13746, Standard All Crop Curved Chute.	241.01
	AZ61628	Top Chute-KP Quick Raise, Standard For 7850 or 7700-7800 Harvesters. 1) Required to harvest grass or alfalfa crops with kernel processor in RAISED position. 2) Included with BZ13748, Standard All Crop Curved Chute.	331.58
	BZ13730	Lighting Work Light for Discharge Spout - (1) Additional For 7000 Series Harvesters.	341.00
	BZ100194	Miscellaneous Self-Propelled Forage Harvester (SPFH) Guidance Base Kit - 7000, 7050 and 7080 Series	7,670.30
	BZ100196	Self-Propelled Forage Harvester (SPFH) Steering System Unit (SSU) Controller - 7000, 7050 and 7080 Series Required for machines serial number 0510448 and above.	941.60
	BZ13547	Operator Environment Inoculant Tank Control and Electrical Harness For 7850 or 7000 Series Harvesters. 1) Recommended if aftermarket inoculant or water tank is installed. 2) Equips machine with armrest control and wiring to tank.	195.80
	AH211698	Radio Adapter Harness For 7850 or 7000 Series Harvesters. Required to complete radio field installations.	36.74
	SWVOSMK2	SPFH Camera System For 7850 or 7000 Series Harvesters. 1) Required bundles: Spout Bracket (SWZ101225) and Two Camera Capable Wiring Harness (SWVOSBHC2) be purchased separately to mount camera kit on Self-Propelled Forage Harvesters. 2) Obtain installation instructions from DTAC solution: 67346. 3) Embedded video system includes an in-cab color LCD display, one camera for spout discharge control, and a second camera for rear drive and hitch control.	1,078.84

Attachments for 6610, 6650, 6710, 6750, 6810, 6850, 6910, 6950, 7200, 7300, 7400, 7500, 7700, 7800, 7850 Self-Propelled Forage Equipment Continued

Code	Attachment Identifier	Description	List Price Suggested USD (\$)
		ATTACHMENTS FOR FIELD CONVERSION Continued	
	SWZ101225	SPFH Spout Bracket for Mounting Camera	94.14
		For 7850 or 7000 Series Harvesters.	
		Required to mount SPFH Camera System on SPFH.	

Attachments for 630A, 630B, 630C, 640A, 640B, 640C, 645A, 645B, 645C, 678, 690, 710, 676, 696, 778, 770, 692, 698, 690 SPFH Harvesting Units

Equipment for Base Machine

Code	Attachment Identifier	Description	List Price Suggested USD (\$)
		ATTACHMENTS FOR FIELD CONVERSION	
	LCA94223	Advanced Header Height Control Sensors, Harvesting Unit - Advanced Header Height Control Compatible with ALL 7050 Series Harvesters equipped with Advance Header Height Control (Code 3610). Not compatible with: - Ridge-till rows - Row spacings under 30 In. Limits minimum crop cut height (stubble height) to NOT less than 6 In.	4,992.76
	LCA104081	Sensors, Harvesting Unit - Advanced Header Height Control Compatible with ALL 7050 Series Harvesters equipped with Advance Header Height Control (Code 3610). Not Compatible with: - Ridge-till rows - Row spacings under 30 In. Limits minimum crop cut height (stubble height) to NOT less than 6 In.	See Parts
	LCA84349	Feeding Enhancements Bolt-on Cleaners and Modified Scrapers For SN103690 and below.	1,180.07
	LCA84348	Bolt-on Cleaners and Modified Scrapers For SN103690 and below.	1,171.10
	LCA84039	Crop Feeding Enhancements Upgrades SN103690 and below with Model Year 2004 enhancements. Contains new drum covers with angle bar, upright center feeding drum extensions, (2) upright and (2) spiral crop deflectors, and hardware.	3,343.64
	LCA84037	Crop Feeding Enhancements Upgrades SN103690 and below with Model Year 2014 enhancements. Contains new drum covers with angle bar, upright center feeding drum extensions, (2) upright and (2) spiral crop deflectors, and hardware.	2,978.47
	LCA84038	Crop Feeding Enhancements Upgrades SN103690 and below with Model Year 2004 enhancements. Contains new drum covers with angle bar, upright center feeding drum extensions, (2) upright and (2) spiral crop deflectors, and hardware.	3,521.92
	LCA86920	Crop Lifters for Small Grains - Fixed Position 1) Short points and stationary knives (Qty 2 & 4 respectively) enhance performance in standing small grain crops. 2) SN103690 and below, ALSO order Bolt-on cleaners and Modified Scrapers (LCA84349).	518.21
	LCA86918	Crop Lifters for Small Grains - Fixed Position 1) Short points (Qty 2) enhance performance in standing small grain crops. 2) SN103690 and below, ALSO order Bolt-on Cleaners and Modified Scrapers (LCA84348).	279.03
	LCA72750	Crop Lifters for Small Grains - Fixed Position Short points (Qty 2) enhance performance in standing small grain crops.	219.68

Attachments for 630A, 630B, 630C, 640A, 640B, 640C, 645A, 645B, 645C, 678, 690, 710, 676, 696, 778, 770, 692, 698, 690 SPFH Harvesting Units Continued

Code	Attachment Identifier	Description	List Price Suggested USD (\$)
	LCA93949	ATTACHMENTS FOR FIELD CONVERSIONContinued Deck Sheets 1) For 640A or 640B Hay Pickups. 2) Install under feed auger to improve crop funneling and to allow for increased harvesting speed. 3) Deck Sheets are standard equipment on Model Year 2008 640B Windrow Pickups.	1,274.10
	LCA94923	Deck Sheets 1) For 630A or 630B Hay Pickups. 2) Install under feed auger to improve crop funneling and to allow for increased harvesting speed. 3) Deck Sheets are standard equipment on Model Year 2007 and later 630B Windrow Pickups.	1,100.00
	LCA100631	Deck Sheets 1) For 645A or 645B Hay Pickups. 2) Install under feed auger to improve crop funneling and to allow for increased harvesting speed. 3) Deck Sheets are standard equipment on Model Year 2008 645B Windrow Pickups.	1,397.84
	LCA76818	Short Point for Wide Rows 1) Recommended for wide row corn crops. 2) Quantity (4) required for 686 or 688 Harvesting Units. 1) Recommended for wide row corn crops. 2) Quantity (6) required for 710 Harvesting Unit.	303.56
	DC204978	Trash Net 1) For 630A, 630B, 630C Hay Pickups. 2) Requires pickup compressor sheet. 3) Requires (1) LCA94924, Mounting Kit, ordered separately from Parts to complete installation.	625.39
	LCA103887	Trash Net 1) For 640C Hay Pickups. 2) Requires pickup compressor sheet. 3) Requires (1) LCA94924, Mounting Kit, ordered separately from Parts to complete installation.	371.79
	LCA103888	Trash Net 1) For 645C Hay Pickups. 2) Requires pickup compressor sheet. 3) Requires (1) LCA94924, Mounting Kit, ordered separately from Parts to complete installation.	408.24
	LCA79243	Frame and Chassis Liquid-Cooled Clutch Conversion	3,732.80
	LCA93831	Liquid-Cooled Clutch Conversion	3,548.06
	LCA80105	Mounting Frame, Lateral Tilt - All John Deere 6000 Series or 7200-7500 Harvesters	9,262.72
	BZ100236	Reinforcement for Harvester Frame in Large Harvesting Unit Application Required for 7550 or 7500 Harvesters equipped with 710, 690, 692 Harvesting Units; UNLESS Harvester originally ordered with Code 6074 Reinforcement. Required for 7450-7550 or 7400-7500 Harvesters equipped with 678, 710, 690 Harvesting Units; UNLESS Harvester originally ordered with Code 6074 Reinforcement. Required for 7550 or 7500 Harvesters equipped with 710 Harvesting Units; UNLESS Harvester originally ordered with Code 6074 Reinforcement. Required for 7450-7550 or 7400-7500 Harvesters equipped with 678 Harvesting Units; UNLESS Harvester originally ordered with Code 6074 Reinforcement.	2,703.80

Attachments for 630A, 630B, 630C, 640A, 640B, 640C, 645A, 645B, 645C, 678, 690, 710, 676, 696, 778, 770, 692, 698, 690 SPFH Harvesting Units

\sim							
С	\sim	വ	ш	n	11	\sim	~
٠,	v		ш			.	

Code	Attachment Identifier	Description	List Price Suggested USD (\$)
		ATTACHMENTS FOR FIELD CONVERSION Continued	
	BZ13118	Hydraulics Double Acting Hydraulic Outlet 1) Required for all approved 6010 Series or 6050 Series Harvesters to fold 676, 686, 678, 688, 710, 698, 690 Harvesting Units. 2) Can be used to MANUALLY raise hay pickup harvesting unit compressor sheet. 3) See harvesting units for Harvester requirements.	1,370.60
	BZ13544	Double Acting Hydraulic Outlet 1) Required for all approved 7000 Series Harvesters to fold 676, 686, 678, 688, 710, 698, 690 harvesting units. 2) NOT compatible with 7050 Series Harvesters. 3) BZ13549, Single Acting Hydraulic Outlet, STILL required to enable hay pickup harvesting unit feature that AUTOMATICALLY raises compressor sheet when cutterhead feedrolls stop. 4) Can be used instead of BZ13549, Single Acting Hydraulic Outlet, to MANUALLY raise hay pickup harvesting unit compressor sheet. 5) See harvesting units for Harvester requirements.	1,441.00
	BZ100176	Double Acting Hydraulic Outlet 1) Required for all approved 7050 Series Harvesters NOT already equipped with Code 6021 to fold 676, 686, 678, 688, 710, 698, 690, 692, 770 harvesting units. 2) Harvester Code 6020 or BZ100175 Single Acting Hydraulic Outlet STILL required to enable hay pickup harvesting unit feature that AUTOMATICALLY raises compressor sheet when cutterhead feedrolls stop. 3) Can be used in lieu of Harvester Code 6020 or BZ100175 Single Acting Hydraulic Outlet to MANUALLY raise compressor sheet. 4) See harvesting units for Harvester requirements.	871.20
	AZ101924	Large Bore Lift Cylinder - 2.5 In. (63 mm) Quantity (2) are recommended for: - ALL 7400 Harvesters OR 7500-7800 Harvesters BELOW SN508100 in 678, 688, 698 Harvesting Unit applications 7500-7800 Harvesters BELOW SN508100 in 710, 690 Harvesting Unit applications.	912.15
	LCA107634	Miscellaneous Advanced Header Control SPFH 8000 Series Compatible with 8000 series Forage Harvesters with Advanced Header Height Control: Not Compatible with: - Ridge-till rows - Row spacings under 30 In. Limits minimum crop cut height (stubble height) to NOT less than 6 In.	2,417.24
	LCA98587	Down Crop Kit Fits all 678 Rotary Harvesting Units.	3,195.45
	LCA106105	Header equipment for automatical steering system for SPFH Required for small drum harvesting units. 696, 698, 690, 692 models and large drum harvesting units 778 and 770 when paired with 8000 series SPFH.	2,011.62

Attachments for 630A, 630B, 630C, 640A, 640B, 640C, 645A, 645B, 645C, 678, 690, 710, 676, 696, 778, 770, 692, 698, 690 SPFH Harvesting Units Continued

Code	Attachment Identifier	Description	List Price Suggested USD (\$)
	LCA69196	ATTACHMENTS FOR FIELD CONVERSIONContinued Stalk Lifters for Down Corn - Fixed Position 1) Enhance performance in downed corn. 2) Quantity (2) required. 3) Limited Complete Goods inventory. Order from Service Parts once inventory is depleted. 1) Enhance performance in downed corn. 2) Quantity (1) required. 3) Limited Completed Goods Inventory. Order from Service Parts once inventory is depleted. 1) Enhance performance in downed corn. 2) Quantity (3) required. 3) Limited Completed Goods Inventory. Order from Service Parts once inventory is depleted. 1) Enhance performance in downed corn. 2) Quantity (4) required. 3) Limited Complete Goods inventory. Order from Service Parts once inventory is depleted. 3) Limited Complete Goods inventory. Order from Service Parts once inventory is depleted.	297.54
	LCA67244	Stalk Lifters for Down Corn - Floating Enhance performance in downed corn (Qty 2 per set); order (1) set. Can be used in combination with Code 9355 or LCA69196; dealer installed in lieu of (2) lifters in either case. Enhance performance in downed corn (Qty 2 per set); order (2) sets. Can be used in combination with Code 9355 or LCA69196; dealer installed in lieu of (4) lifters in either case.	756.46
	LCA103611	RowSense Guidance System (Reichard Yellow Feeler) Sensors, Harvesting Unit - RowSense Required for small drum Plus Series heads 696, 698, 690, 692 and large drum harvesting unit 778 and 770 when paired with 7000 series SPFH.	2,651.08
	LCA103610	Sensors, Harvesting Unit - RowSense Required for small drum harvesting units 686, 688, 710 and large drum harvesting units 678 when paired with MY11 and newer SPFH.	2,597.26
	LCA105080	Sensors, Harvesting Unit - RowSense Required for large drum harvesting unit 676 when paired with 7000 series SPFH.	2,276.10

Attachments for 3940, 3950, 3960, 3970 Pull-Type Forage Equipment Equipment for Base Machine

Code	Attachment Identifier	Description	List Price Suggested USD (\$)
		ATTACHMENTS FOR FIELD CONVERSION	
	AE37435	Cutterhead Lower Feed Roll Pan 3940, 3950, 3960 or 3970 Harvesters.	279.91
	AE37439	Lower Feed Roll Pan 3940, 3950, 3960 or 3970 Harvesters.	269.51
	E69877	Upper Feed Roll Fillers for Machines WITH IntelliGuard Metal Detector 3950 or 3970 Harvesters.	32.02
	E62946	Upper Feed Roll Fillers for Machines WITHOUT IntelliGuard Metal Detector 3940, 3950, 3960 or 3970 Harvesters.	44.23
	E62945	Upper Feed Roll Fillers for Machines WITHOUT Iron-Gard Metal Detector 3940, 3950, 3960 or 3970 Harvesters.	34.87
	E69878	Upper Feed Roll Fillers for machines WITH Iron-Gard Metal Detector 3950 or 3970 Harvesters.	70.25
	AFH210360	Electrical Convenience Outlet (3-Pin) For tractor with no convenience outlet.	102.47
	BE24225	Frame and Chassis Cantilever Cross Auger 3950 or 3970 Harvesters. For use with longer cut materials, particularly in grassy crops. Recommended when using less than standard number of knives with long length of cut.	1,555.40
	AE55160	Float Lockout Parts for Row-Crop Heads 3950 and 3970 Harvesters.	412.28
	AE38859	Sprocket, Speed Up Drive for Harvesting Unit 3940, 3950, 3955, 3960, 3970 or 3975 Harvesters.	116.24
	BE24137	Tongue, Long 3950 or 3970 Harvesters. Compatible with all Harvesting Units. REQUIRED for 3-Row Row-Crop.	3,342.90
	BE24136	Tongue, Short 3950 or 3970 Harvesters. Compatible with all Harvesting Units EXCEPT 3-Row Row-Crop.	2,842.40
	AE73318	Wheel Extensions, 13 In. (Kernel Processor) 1) See Agricultural Sales Manual for recommended usage. 2) Compatible with all PTFH models.	1,159.74

Attachments for 3940, 3950, 3960, 3970 Pull-Type Forage Equipment Continued

Code	Attachment Identifier	Description	List Price Suggested USD (\$)
	AE37443	ATTACHMENTS FOR FIELD CONVERSIONContinued Wheel Extensions, 13 In. (Non-Kernel Processor) 1) See Agricultural Sales Manual for recommended usage. 2) Not compatible with PTFH's equipped with kernel processors.	802.17
	BE21820	Wheel Extensions, 13 In. (Non-Kernel Processor) For 3950, 3970 Pull Type Forage Harvester.	333.30
	AE73319	Wheel Extensions, 6 In. (Kernel Processor) 1) See Agricultural Sales Manual for recommended usage. 2) Compatible with all PTFH models.	722.25
	AE37288	Wheel Extensions, 6 In. (Non-Kernel Processor) 1) See Agricultural Sales Manual for recommended usage. 2) Not compatible with PTFH's equipped with kernel processors.	712.96
	BE21819	Wheel Extensions, 6 In. (Non-Kernel Processor) For 3950, 3970 Pull Type Forage Harvester.	291.50
	RE17282	Harnesses 7-terminal electrical outlet socket For tractor with no rear electrical outlet for implements.	97.90
	AA37254	Harness, Convenience Outlet For 3950, 3970 Harvester.	145.72
	AE50531	Harness, Convenience Outlet For 3940, 3950, 3960, 3970 Harvesters.	110.87
	BE24140	Hydraulics Unloader Valve Required for PT Harvesters used on tractors with open-center hydraulic systems.	565.40
	E82575	Kernel Processor Decal, Warning (French) 3970 Harvesters. For field conversions, order decals from Parts.	16.88
	E82508	Decal, Warning (Spanish) 3970 Harvesters. For field conversions, order decals from Parts.	14.55
	BE30003	Kernel Processor 3970 Harvesters. For any machine configuration, a minimum of at least a 6 In. right-hand wheel extension is required. AE37288, 6 In. wheel extension, is available through Parts.	17,329.40
	BE24262	Miscellaneous Safety Chain for Towed Equipment, 30,000 Lb. (135 kN)	102.30
	E125780	Operator Environment Decal, Operating (French) For field conversions, order decals from Parts. Requires three.	19.04

Attachments for 3940, 3950, 3960, 3970 Pull-Type Forage Equipment Continued

Code	Attachment Identifier	Description	List Price Suggested USD (\$)
	E125781	ATTACHMENTS FOR FIELD CONVERSIONContinued Decal, Operating (Spanish) For field conversions, order decals from Parts. Requires three.	17.18
	BE21794	SPOUT Extension, 1,016 mm (40 ln.) Vertical 3950 or 3970 Harvesters.	655.60
	BE21796	Extension, 1,372 mm (54 ln.) Horizontal 3950 or 3970 Harvesters.	633.60
	BE21792	Extension, 254 mm (10 In.) Vertical 3950 or 3970 Harvesters.	501.60
	BE21793	Extension, 508 mm (20 In.) Vertical 3950 or 3970 Harvesters.	575.30
	BE21795	Extension, 610 mm (24 In.) Horizontal 3950 or 3970 Harvesters.	147.40
	BE21559	WAGON HITCH Wagon Disconnect, Rope Controlled 3950 or 3970 Harvesters.	304.70

Attachments for 3940, 3950, 3960, 3970 Pull-Type Forage Equipment
Continued

THIS PAGE INTENTIONALLY LEFT BLANK